ISSN: 2799-1059

Vol: 03, No. 02, Feb-Mar 2023

http://journal.hmjournals.com/index.php/JCFMBS **DOI:** https://doi.org/10.55529/jcfmbs.32.9.15



A Brief Overview of the Development on the Foreign Exchange Market in China: From 2018 to 2022

He Junlin^{1*}, Wen Baoyu², Du Yulun³

^{1*,2,3}School of Business and Economics, University Putra Malaysia

Email: ²GS62696@student.upm.edu.my, ³GS63407@student.upm.edu.my Corresponding Email: ^{1*}GS61993@student.upm.edu.my

Received: 19 October 2022 Accepted: 02 January 2023 Published: 04 February 2023

Abstract: Transactions in the foreign exchange market determine the value of one currency relative to another, and in the present day of globalization, the foreign exchange market in each country has been the focus of scholars. However, few scholars seem to have combed through the development of Chinese foreign exchange market and the hot spots and directions of research in the last five years. Therefore, this study uses keyword co-occurrence and clustering analysis of 177 literature from Scopus and Web of Science were conducted using Citiespace software. The results show that the topics that scholars have focused on in the last five years include "exchange rate," "market," "China," etc. In addition, this study considers that the research directions of scholars are mainly divided into three categories.

Keywords: Foreign Exchange Market, China, Literature, Co-Occurrence, Clustering Analysis.

1. INTRODUCTION

The foreign exchange market, which operates on an Over-The-Counter (OTC) basis globally, determines what one currency is worth to another. These marketplaces let users to buy, sell, trade, and speculatively determine the relative exchange rates of various currency pairs. They are made up of banks, retail foreign currency dealers, commercial businesses, central banks, hedge funds, investment management firms, and investors.

With globalization, China's increasing position in the international trading system, China is gradually acquiring existing financial instruments commensurate with its size and market presence. Since China's reform and opening-up in 1978, the foreign exchange market has made great strides in many areas, including infrastructure, products, and services. According to Wang & Lin [1], the development of the foreign exchange market in China may be split into three time periods. the foreign exchange swap market, the foreign exchange open swap market and the national unified foreign exchange market. In 2005, when China launched its exchange rate

ISSN: 2799-1059

Vol: 03, No. 02, Feb-Mar 2023

http://journal.hmjournals.com/index.php/JCFMBS **DOI:** https://doi.org/10.55529/jcfmbs.32.9.15



reform, more scholars focused on Chinese foreign exchange market and the RMB exchange rate, with some believing that this market has a specificity due to the intervention of the central bank [2]–[4].

Facing the development of Chinese foreign exchange market, in reviewing literature since 1979, Guijun & Schramm [5] considered the past Chinese foreign exchange regime as a gradual transformation process from centrally planned to market-led, and capital account liberalization would be the focus of future research. Meanwhile, Kwan [6] analyzed the foreign exchange market policy and news since 2005, and he claimed that through intervening in the foreign exchange market, the Chinese government has been preventing the RMB from rising to the USD. However, in the last five years, although the literature on Chinese foreign exchange market has increased year by year, scholars seem to lack a systematic review of the development of Chinese foreign exchange market in recent years.

Therefore, the purpose of this essay is to sort out the literature on the Chinese foreign exchange market from 2018 to 2022. This study collected 177 pieces of literature using Web of Science and Scopus databases. Using Citespace 6.1.R3 software to conduct a bibliometric analysis of the literature, this study attempts to summarise the direction of scholarly research on the Chinese foreign exchange market over the past five years and discusses the results.

The following are the study's remaining sections, in the next section, the data for this study is described, as well as the research methodology. The third section presents the bibliometric analysis results. The final section includes a conclusion and discussion

Research Elaborations

A. Data Sources

The data sources for this study are with Scopus and Web of Science databases, this study was conducted by setting the option "Keywords, Topic, Title" to "Chinese foreign exchange market" and the search condition "Year" to "2018 to 2022" in both databases, and restricting the scope to "research articles", a total of 256 articles were obtained, including 116 items from the Scopus database and 140 items from the WOS database.

After importing the data into Citespace 6.1.R3 select the Remove Duplicate Literature operation to export valid data 177 literature. The literature and year of publication are reported in Fig 1 for this study.

ISSN: 2799-1059

Vol: 03, No. 02, Feb-Mar 2023

http://journal.hmjournals.com/index.php/JCFMBS **DOI:** https://doi.org/10.55529/jcfmbs.32.9.15



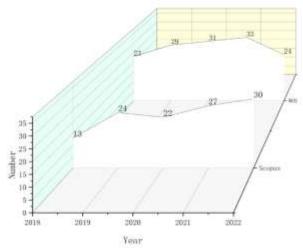


Fig 1 Annual trend of Related Literature Publication

2. RESEARCH METHODOLOGY

CiteSpace is a literature visualization tool that groups research accomplishments in a topic or field of study across time in accordance with a predetermined pattern, making them accessible for visual analysis [7]–[9]. Thus, this study refers to He et al. [10], and sets the basis of Citespace 6.1.R3 as in Table 1.

Settings	7	Values	Description
Time	From Jan 2	2018 to Nov 2022	Years of Slicing 1
Slicing			
Node	Based on the objective set for each		
Type	analysis		
Links	Strength:	Cosine	
	Scope:	Within slices	
Sections Criteria	g-index		The selection uses a modified g-index in each slice $g2 \le k\sum i \le gci$, $k \in \mathbb{Z}+$ To include more or fewer nodes, increase or decrease the scale factor $k=25$
Pruning	Pathfinder, pruning sliced networks & pruning the merged network		

Table 1: Basic Parameter Settings

3. RESULTS

Keywords are a high-level overview subtab the topic of the research area of the paper, and high frequency keywords often represent hot issues in that research area. The link between the research content, research lineage and research hotspots under the research theme of "Chinese foreign exchange market", this study ran CiteSpace using the base settings in Table 1 and

ISSN: 2799-1059

Vol: 03, No. 02, Feb-Mar 2023

http://journal.hmjournals.com/index.php/JCFMBS **DOI:** https://doi.org/10.55529/jcfmbs.32.9.15



setting the "node type" to "keyword". Through merging and calculation, numerous keywords appeared in the keyword co-occurrence knowledge graph were observed, as shown in Figure 2. The most frequent keyword was 'exchange rate', which appeared 31 times in 177 papers, and the top 20 keywords listed in this study are shown in Table 2.

Table 2: Keywords and Frequency

No.	Freq	Keyword	No.	Freq	Keyword
1	31	exchange rate	11	10	financial market
2	29	market	12	10	risk
3	17	China	13	10	firm
4	16	return	14	9	investment
5	14	stock market	15	9	foreign exchange
6	14	price	16	9	volatility
7	12	performance	17	9	corporate governance
8	12	volatility spillover	18	7	foreign exchange market
9	12	impact	19	7	foreign direct investment
10	10	model	20	6	dynamics

The analysis of the keyword co-occurrence results revealed that the top 13 keywords all appeared more than 10 times. This indicates that they are well discussed in the field of Chinese foreign exchange market and that they are the focus and hotspot of research in the field. "Exchange rate" and "market" are clearly surrounded by thick lines. Indicating that they appear together with high frequency and that most scholars are focusing on them. Thus, these keywords show a clear network structure.

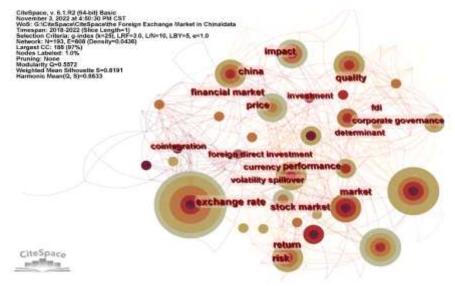


Fig 2. Keyword Co-occurrence Knowledge Graph

ISSN: 2799-1059

Vol: 03, No. 02, Feb-Mar 2023

http://journal.hmjournals.com/index.php/JCFMBS

DOI: https://doi.org/10.55529/jcfmbs.32.9.15



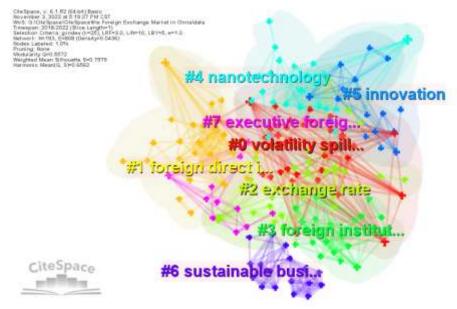


Fig 3. Keyword Clustering Knowledge Graph

This study uses the Latent Semantic Indexing (LSI) Algorithm for cluster analysis based on keyword co-occurrence knowledge maps, which group similar research objects together and focus on the structural features between clusters. This reflects the research hotspots. After clustering the keywords in Fig 2, we obtained Fig 3, where the Modularity Q = 0.5572 > 0.3000, the Weighted Mean Silhouette S = 0.7979 > 0.7 and the Harmonic Mean (Q, S) = 0.6562 indicate that the clustering structure is significant and convincing, and this study filtered out the top 8 clusters, which are illustrated in Table 3.

Table 3, Co-occurrence clustering of literature Keywords Based on LSI Algorithm

Cl	S	Sil	Label (LSI)		
ust	i	ho			
er	Z	uet			
ID	e	te			
	3 6	0.6 83	volatility connectedness (76.27, 1.0E-4); market dependence (40.82, 1.0E-		
#0			4); major financial market (40.82, 1.0E-4); China economy (40.82, 1.0E-4);		
			13hinese commodity market (37.64, 1.0E-4)		
	2 9	0.8 56	spillover effect (37.82, 1.0E-4); foreign direct investment inflow (37.82,		
#1			1.0E-4); banking industry (37.82, 1.0E-4); foreign direct investment (33.57,		
			1.0E-4); structural change (33.57, 1.0E-4)		
	2 6	0.8 85	sustainable financial resource (69.44, 1.0E-4); artificial intelligence UKF		
#2			method (69.44, 1.0E-4); exchange rate (68.26, 1.0E-4); offshore RMB		
			exchange (41.26, 1.0E-4); long-term volatility (41.26, 1.0E-4)		
#3	2 5	0.8 35	financial performance (68.32, 1.0E-4); shanghai stock exchange (68.32,		
			1.0E-4); corporate governance (68.32, 1.0E-4); Chinese firm (41.27, 1.0E-4);		
			foreign institutional investor (35.76, 1.0E-4)		

ISSN: 2799-1059

Vol: 03, No. 02, Feb-Mar 2023

http://journal.hmjournals.com/index.php/JCFMBS **DOI:** https://doi.org/10.55529/jcfmbs.32.9.15



	2	0.8 02	stock return (42.03, 1.0E-4) ; financial reporting quality (42.03, 1.0E-4);
#4			Chinese a-b twin share (42.03, 1.0E-4); patent analysis perspective (37.72,
	4		1.0E-4); comparing nanotechnology landscape (37.72, 1.0E-4)
	1	0.8 34	Chinese stock market sector (32.6, 1.0E-4); information flow network
#5	0		(32.6, 1.0E-4); market integration (32.23, 1.0E-4); renminbi onshore (32.23,
	ð		1.0E-4); dynamic relation (32.23, 1.0E-4)
	1 7	0.9 29	innovation performance (32.43, 1.0E-4); mediating effect (32.43, 1.0E-4);
#6			business environment distance (32.43, 1.0E-4); d internationalization (32.43,
			1.0E-4); Chinese companies (16.02, 1.0E-4)
			internationalization motives parenting style (33.47, 1.0E-4); Indian mne
щ	1 3	0.8	subsidiaries (33.47, 1.0E-4); conceptual framework (33.47, 1.0E-4); human
#7		18	resource management practice (33.47, 1.0E-4); China-Asian free trade area
			(26.68, 1.0E-4)

Notes: the bolded keywords are the names of the clustering groups.

4. CONCLUSIONS

To study the development of Chinese foreign exchange market, and the research hotspots and research directions in the last five years. This study conducts a bibliometric analysis of 177 documents in Scopus database and WOS database using extant literature and Citespace 6.1.R3. Through keyword co-occurrence analysis and cluster analysis, this study has obtained the following conclusions:

- 1) In the period 2018 to 2022, the topics that have been widely followed by scholars include "exchange rate", "market", "China" etc.
- 2) The research direction of the literature in the past five years has mainly focused on three directions: Chinese foreign exchange market and the international market; Chinese foreign exchange market and domestic financial market; and the innovative research of Chinese foreign exchange market.

This study can provide scholars with directional references for future research; however, due to the limitations of the literature number, future studies may need to further expand the literature to verify the validity of the findings of this study.

For future research directions, this study argues that scholars may do more to discuss the Chinese foreign exchange market as a normal market, such as discussions about market efficiency [11]–[13], and the impact of certain events on the market [14]–[16]. The research on the nature and characteristics of the market will be reduced accordingly, because the third stage of the reform of the Chinese foreign exchange market has been associated with a gradual shift from state control.

5. REFERENCES

1. G. Wang and N. Lin, "70 years of China's foreign exchange market development: history and experience," China Polit. Econ., 2020.

ISSN: 2799-1059

Vol: 03, No. 02, Feb-Mar 2023

http://journal.hmjournals.com/index.php/JCFMBS **DOI:** https://doi.org/10.55529/jcfmbs.32.9.15



- 2. H. Jin and E. K. Choi, "Profits and losses from currency intervention," Int. Rev. Econ. Finance, vol. 27, pp. 14–20, 2013.
- 3. H. Li, Z. Yu, C. Zhang, and Z. Zhang, "Determination of China's foreign exchange intervention: evidence from the Yuan/Dollar market," Stud. Econ. Finance, 2017.
- 4. Y. Ning, Y. Wang, and C. Su, "How did China's foreign exchange reform affect the efficiency of foreign exchange market?," Phys. Stat. Mech. Its Appl., vol. 483, pp. 219–226, 2017.
- 5. L. Guijun and R. M. Schramm, "China's foreign exchange policies since 1979: A review of developments and an assessment," China Econ. Rev., vol. 14, no. 3, pp. 246–280, 2003.
- 6. C. H. Kwan, "Reform of China's Foreign Exchange Rate System: How the Newly Adopted Managed Floating System Actually Works," Nomura Cap. Mark. Rev., vol. 8, no. 4, pp. 38–42, 2005.
- 7. C. Chen, "Searching for intellectual turning points: Progressive knowledge domain visualization," Proc. Natl. Acad. Sci., vol. 101, no. suppl 1, pp. 5303–5310, 2004.
- 8. C. Chen, R. Dubin, and M. C. Kim, "Orphan drugs and rare diseases: A scientometric review (2000–2014)," Expert Opin. Orphan Drugs, vol. 2, no. 7, pp. 709–724, 2014.
- 9. C. Chen and M. Song, "Visualizing a field of research: A methodology of systematic scientometric reviews," PloS One, vol. 14, no. 10, p. e0223994, 2019.
- 10. J. He, Y. Yang, S. Wang, Y. Qi, and H. Li, "A Review of Islamic Finance Development in China-Bibliometric Analysis Based on CiteSpace," World Sci. Res. J., vol. 8, no. 8, pp. 525–540, 2022.
- 11. S.-Y. Choi, "Analysis of stock market efficiency during crisis periods in the US stock market: Differences between the global financial crisis and COVID-19 pandemic," Phys. Stat. Mech. Its Appl., vol. 574, p. 125988, 2021.
- 12. N. Diniz-Maganini, A. A. Rasheed, and H. H. Sheng, "Exchange rate regimes and price efficiency: Empirical examination of the impact of financial crisis," J. Int. Financ. Mark. Inst. Money, vol. 73, p. 101361, 2021.
- 13. R. B. Palazzi, G. de S. R. Júnior, and M. C. Klotzle, "The dynamic relationship between bitcoin and the foreign exchange market: A nonlinear approach to test causality between bitcoin and currencies," Finance Res. Lett., vol. 42, p. 101893, 2021.
- 14. C.-O. Cepoi, B. A. Dumitrescu, G.-C. Georgescu, R. Gherghina, and M. Iacob, "Investigating the impact of monetary policy on foreign exchange market in Europe during COVID-19 pandemic," Appl. Econ. Lett., pp. 1–6, 2022.
- 15. I. Shaikh and T. L. D. Huynh, "Does disease outbreak news impact equity, commodity and foreign exchange market? Investors' fear of the pandemic COVID-19," J. Econ. Stud., 2021.
- 16. E. Yamani, "Foreign exchange market efficiency and the global financial crisis: Fundamental versus technical information," Q. Rev. Econ. Finance, vol. 79, pp. 74–89, 2021.