

RECEIVED: November 2, 2011 ACCEPTED: January 31, 2012 Published: February 20, 2012

A-polynomial, B-model, and quantization

Sergei Gukov a,b and Piotr Sułkowski a,c

- ^a Division of Physics, Mathematics and Astronomy, California Institute of Technology, 1200 E. California Blvd., Pasadena, 91125 CA, U.S.A.
- ^b Max-Planck-Institut für Mathematik, Vivatsgasse 7, D-53111 Bonn, Germany

E-mail: gukov@theory.caltech.edu, psulkows@theory.caltech.edu

ABSTRACT: Exact solution to many problems in mathematical physics and quantum field theory often can be expressed in terms of an algebraic curve equipped with a meromorphic differential. Typically, the geometry of the curve can be seen most clearly in a suitable semi-classical limit, as $\hbar \to 0$, and becomes non-commutative or "quantum" away from this limit. For a classical curve defined by the zero locus of a polynomial A(x,y), we provide a construction of its non-commutative counterpart $\widehat{A}(\widehat{x},\widehat{y})$ using the technique of the topological recursion. This leads to a powerful and systematic algorithm for computing \widehat{A} that, surprisingly, turns out to be much simpler than any of the existent methods. In particular, as a bonus feature of our approach comes a curious observation that, for all curves that come from knots or topological strings, their non-commutative counterparts can be determined just from the first few steps of the topological recursion. We also propose a K-theory criterion for a curve to be "quantizable," and then apply our construction to many examples that come from applications to knots, strings, instantons, and random matrices.

Keywords: Matrix Models, Non-Commutative Geometry, Chern-Simons Theories, Topological Strings

^cFaculty of Physics, University of Warsaw, ul. Hoża 69, 00-681 Warsaw, Poland

Contents

1	Introduction		
2	Topological recursion versus quantum curves		
	2.1 Topological recursion	7	
	2.2 Quantum curves and differential hierarchies	12	
	2.3 Parametrizations and polarizations	13	
	2.4 Relation to algebraic K-theory	15	
	2.5 The first quantum correction	18	
3	Quantum curves and knots	20	
	3.1 Punctured torus bundle $-L^2R^2$	20	
	3.2 Figure-8 knot	22	
	3.3 Torus knots and generalizations	24	
4	Examples with $\hat{A} = A_{\text{classical}}$	25	
	4.1 Quantum Airy curve	27	
	4.1.1 Differential hierarchy	27	
	4.1.2 Topological recursion	28	
5	c = 1 model	29	
	5.1 Differential hierarchy	31	
	5.2 Topological recursion	32	
6	Tetrahedron or framed \mathbb{C}^3	33	
	6.1 General framing	34	
	6.2 Framing $f = 2$	38	
	6.2.1 Topological recursion	39	
	6.2.2 Quantum curves	40	
	6.3 Framing $f = 0, 1$	42	
7	Conifold and generalizations	44	
	7.1 Conifold in $f = 2$ framing	46	
	7.1.1 Topological recursion	47	
	7.1.2 Quantum curves	49	
A	A hierarchy of differential equations		
	A.1 Hierarchy in the \mathbb{C}^* case: q -difference equation	50	
	A.2 Hierarchy in the $\mathbb C$ case: differential equation	52	

1 Introduction

In recent years, it has been realized that a solution to a variety of different problems in theoretical and mathematical physics — matrix models, four-dimensional supersymmetric gauge theory, quantum invariants of knots and 3-manifolds, and topological strings — leads to what sometimes is referred to as the "quantization of an algebraic curve."

To be more precise, the classical phase space which is quantized in this problem is the two-dimensional complex plane parametrized by the coordinates u and v

$$(u,v) \in \mathbb{C} \times \mathbb{C}, \tag{1.1}$$

and equipped with the canonical holomorphic symplectic form

$$\omega = \frac{i}{\hbar} du \wedge dv \,. \tag{1.2}$$

In this space, a polynomial A(u, v) defines an algebraic curve

$$C: \quad A(u,v) = 0, \tag{1.3}$$

which is automatically Lagrangian with respect to the holomorphic symplectic form (1.2). A close cousin of this problem (that we consider in parallel) is obtained by taking A to be a polynomial in the \mathbb{C}^* -valued variables

$$x = e^u, y = e^v. (1.4)$$

In either case, the problem is to quantize the classical phase space $\mathbb{C} \times \mathbb{C}$ (resp. $\mathbb{C}^* \times \mathbb{C}^*$) with the symplectic form (1.2) and a classical "state" defined by the zero locus of the polynomial A.

Classically, u and v have the Poisson bracket $\{v, u\} = \hbar$ that follows directly from (1.2). Quantization turns u and v into operators, \hat{u} and \hat{v} , which satisfy the commutation relation

$$[\widehat{v}, \widehat{u}] = \hbar. \tag{1.5}$$

Therefore, quantization deforms the algebra of functions on the phase space into a non-commutative algebra of operators. In particular, it maps a polynomial function A(u, v) (resp. A(x, y)) into an operator \widehat{A} :

$$\widehat{A} = \widehat{A}_0 + \hbar \widehat{A}_1 + \hbar^2 \widehat{A}_2 + \dots, \qquad (1.6)$$

where $\widehat{A}_0 \equiv A$. Since \widehat{u} and \widehat{v} (resp. \widehat{x} and \widehat{y}) do not commute, there is no unique way to write the perturbative expansion (1.6). After all, changing the order of operators changes the powers of \hbar . In practice, however, one often makes a choice of polarization, i.e. a choice

Model	Classical curve	Quantum operator
Airy	$v^2 - u$	$\widehat{v}^2 - \widehat{u}$
tetrahedron	$1 + y + xy^f$	$1 + q^{-1/2}\widehat{y} + q^{(f+1)/2}\widehat{x}\widehat{y}^f$
c = 1 model	$u^2 - v^2 + 2t$	$\widehat{u}^2 - \widehat{v}^2 + 2t + \hbar$
conifold	$1 + x + y + e^t x y^{-1}$	$1 + q^{1/2}\widehat{x} + q^{-1/2}\widehat{y} + e^t\widehat{x}\widehat{y}^{-1}$
(p,q) minimal	$v^p - u^q$?
model		
figure-8	$(1-x^2-2x^4-x^6+x^8)y$	$(1-q^4\widehat{x}^4)(1-q^2\widehat{x}^2-(q^2+q^6)\widehat{x}^4-q^6\widehat{x}^6+q^8\widehat{x}^8)\widehat{y}$
knot	$-x^4 - x^4 y^2$	$-q^{3}(1-q^{6}\widehat{x}^{4})\widehat{x}^{4}-q^{5}(1-q^{2}\widehat{x}^{4})\widehat{x}^{4}\widehat{y}^{2}$

Table 1. Classical A-polynomial and its quantization in prominent examples.

of what one regards as canonical coordinates and conjugate momenta. For example, in most of the present paper we make a simple choice consistent with (1.5):

$$\widehat{u} = u, \qquad \widehat{v} = \hbar \partial_u \equiv \hbar \frac{\partial}{\partial u}, \qquad (1.7)$$

where u plays the role of a "coordinate" and v is the "momentum." With this or any other choice, one has a natural ordering of operators in (1.6), such that in every term momenta appear to the right of the coordinates. This leads to a "canonical" form of the perturbative expansion (1.6) that we will try to follow in the present paper.

Starting with the classical curve (1.3) defined by the zero locus of A(u, v) or A(x, y), our goal will be to construct the quantum operator \widehat{A} , in particular, to study the structure of its perturbative expansion (1.6). A priori, it is not even clear if a solution to this problem exists and, if it does, whether it is unique. We will answer these questions in affirmative and describe a systematic method to produce "quantum corrections" \widehat{A}_k , for $k \geq 1$, solely from the data of A(u, v) (resp. A(x, y)) by drawing important lessons from applications where this problem naturally appears:

- 1. SUSY gauge theory. In $\mathcal{N}=2$ supersymmetric gauge theory, the curve (1.3) is known as the Seiberg-Witten curve [1], and \hbar is related to the Ω -deformation [2].
- **2.** Chern-Simons theory. In $SL(2,\mathbb{C})$ Chern-Simons theory with a Wilson loop, the polynomial A(x,y) is a topological invariant called the A-polynomial and plays a role similar to that of the Seiberg-Witten curve in $\mathcal{N}=2$ gauge theory [3]. The parameter \hbar is the coupling constant of Chern-Simons theory.
- **3.** Matrix models. In matrix models, the curve (1.3) is called the spectral curve, and $\hbar = 1/N$ controls the expansion in (inverse) matrix size [4].
- **4.** Topological strings. In topological string theory [5, 6], every curve of the form (1.3) defines a (non-compact) Calabi-Yau 3-fold geometry in which strings propagate, namely

a hypersurface in $(\mathbb{C}^*)^2 \times \mathbb{C}^2$: $A(x,y) = zw. \tag{1.8}$

The parameter \hbar is the string coupling constant.

5. \mathcal{D} -modules. There is also a mathematical theory of \mathcal{D} -modules [7–9], which studies modules over rings of differential operators, and in particular operators with properties analogous to those which we expect from \widehat{A} . Some connections of this theory to the above mentioned physics systems were analyzed in [6, 10, 11].

In all these applications, the primary object of interest is the partition function, Z(u), or, to be more precise, a collection of functions $Z^{(\alpha)}(u)$ labeled by a choice of root $v^{(\alpha)} = v^{(\alpha)}(u)$ to the equation (1.3):

$$Z^{(\alpha)}(u) = Z(u, v^{(\alpha)}(u)).$$
 (1.9)

The right-hand side of this expression is the partition function Z(u, v), which is a globally defined function¹ on the Riemann surface (1.3) and which does *not* depend on the choice of α . The existence of such a globally defined partition function is less obvious in some of the above mentioned applications compared to others. In our discussion below, we find it more convenient and often more illuminating to work with Z(u, v) rather than with a collection of functions $Z^{(\alpha)}(u)$.

From the viewpoint of quantization, the partition function Z is simply the wavefunction associated to a classical state (1.3). It obeys a Schrödinger-like equation

$$\widehat{A}Z = 0, (1.10)$$

and has a perturbative expansion of the form

$$Z = \exp\left(\frac{1}{\hbar}S_0 + \sum_{n=0}^{\infty} S_{n+1} \hbar^n\right).$$
 (1.11)

The quantum operator \widehat{A} in (1.10) is precisely the operator obtained by a quantization of A(u, v) or A(x, y), and the Schrödinger-like equation (1.10) will be our link relating its perturbative expansion (1.6) to that of the partition function (1.11).

Indeed, recently a number of powerful methods have been developed that allow to compute perturbative terms S_n in the \hbar -expansion. In particular, insights from matrix models suggest that the perturbative expansion of the partition function (1.11) should be thought of as a large N expansion of the determinant expectation value in random matrix theory

$$Z = \left\langle \det(u - M) \right\rangle. \tag{1.12}$$

¹To avoid any potential confusion, we should clarify that even though we write Z(u, v) as a function of u and v, it is meant to be a globally defined function on the Riemann surface (perhaps with a few points removed). A better way to write it would be Z(p), where p denotes a point on C, a notation that we shall use later in section 2.1, cf. (2.3). As such Z(p) = Z(u, v) does not depend on α , which labels the choice of sheet in the covering of the u-plane by C.

This expectation value is computed in some ensemble of matrices M of size $N = \hbar^{-1}$, with respect to the matrix measure $\mathcal{D}M e^{-\text{Tr}V(M)/\hbar}$, where V(M) is a potential of a matrix model. Then, by exploring the relation between perturbative expansions of \widehat{A} and Z, we argue that having a systematic procedure for computing one is essentially equivalent to having a similar procedure for the other. In particular, by shifting the focus to \widehat{A} , we obtain the following universal formula for the first quantum correction \widehat{A}_1 :

$$\widehat{A}_1 = \frac{1}{2} \left(\frac{\partial_u A}{\partial_v A} \partial_v^2 + \frac{\partial_u T}{T} \partial_v \right) A, \qquad (1.13)$$

expressed in terms of the classical A-polynomial and the "torsion" T(u) that determines the subleading term in the perturbative expansion (1.11) of the partition function:

$$S_1 = -\frac{1}{2}\log T(u). {(1.14)}$$

Usually, the torsion is relatively easy to compute, even without detailed knowledge of the higher-order quantum corrections to (1.6) or (1.11) which typically require more powerful techniques. For instance, in the examples coming from knot theory the torsion T(u) is a close cousin of the "classical" knot invariant called the Alexander polynomial.

Furthermore, it is curious to note that, generically,² for curves in $\mathbb{C}^* \times \mathbb{C}^*$ the leading quantum correction (1.13) completely determines the entire quantum operator \widehat{A} when all \hbar -corrections can be summed up to powers³ of $q = e^{\hbar}$:

$$\widehat{A} = \sum_{(m,n)\in\mathcal{D}} a_{m,n} q^{c_{m,n}} \widehat{x}^m \widehat{y}^n, \qquad (1.15)$$

in other words, when \widehat{A} can be written as a (Laurent) polynomial in \widehat{x} , \widehat{y} , and q. Here, \mathcal{D} is a two-dimensional lattice polytope; in many examples \mathcal{D} is simply the Newton polygon of A(x,y). Indeed, the coefficients $a_{m,n}$ are simply the coefficients of the classical polynomial, $A = \sum a_{m,n}x^my^n$, which is obtained from (1.15) in the limit $q \to 1$. On the other hand, the exponents $c_{m,n}$ can be determined by requiring that (1.13) holds for all values of x and y (such that A(x,y) = 0):

$$\sum_{(m,n)\in\mathcal{D}} a_{m,n} c_{m,n} x^m y^n = \frac{1}{2} \left(\frac{\partial_u A}{\partial_v A} \partial_v^2 + \frac{\partial_u T}{T} \partial_v \right) A.$$
 (1.16)

²By this we mean a polynomial $A = \sum a_{m,n} x^m y^n$ whose coefficients $a_{m,n}$ satisfy the quantizability condition of section 2.4 and are generic otherwise, i.e. have no other symmetries or special relations. Put simply, a randomly picked quantizable polynomial A(x,y) is generic. This is the same sense in which a generic system of N linear equations in N variables has a solution. In the present case, this linear system of equations is (1.16). Generically, it has a solution for $c_{m,n}$, and the only case when it does not happen is precisely when the coefficients $a_{m,n}$ are finely tuned, so that the system of linear equations (1.16) has vanishing determinant. In such cases, \hat{A} can not be determined from the leading quantum correction (1.13) and one needs to proceed to the next level(s) in the topological recursion. Conceptually, this behavior is similar to a degeneracy of, say, energy levels in quantum mechanics and is certainly a non-generic, fine-tuning phenomenon.

³It seems that all polynomials A(x,y) that come from geometry have this property. Why this happens is a mystery.

For curves of low genus this formula takes even a more elementary form (3.3) which, as we explain, is very convenient for calculations of \widehat{A} . In section 3 we will illustrate how this works in some simple knot theory examples, and in sections 6 and 7 in several examples from the topological string theory.

We should emphasize that, although we mainly consider simple examples, our framework is aimed to be completely general and not limited to curves of any particular class. Naturally, as in any good textbook, we illustrate our general methods with simple examples, where explicit expressions take less space and can be written in a fairly compact form. This, however, is only done for convenience and should not be viewed as a limitation of the method.⁴

For example, as practitioners of the topological recursion know very well, the complexity of a given example is actually determined by the arithmetic genus of the curve A(x,y) = 0, rather than by the topological genus. And, in this paper we do consider quantization of curves of arbitrarily high arithmetic genus.

Also, as we mentioned earlier, in some cases one can supplement our method based on the topological recursion with additional shortcuts, which certainly should not be interpreted as shortcomings of the method itself. For instance, while in examples coming from knots one can determine (1.14) from the twisted Alexander polynomial, even when this extra data is not available one can always follow the most direct approach and use the technique of topological recursion to systematically compute each term \widehat{A}_n in (1.6). Depending on the details, explicit computations may be harder in some examples (see e.g. section 2.5), but these are merely technical problems and there is absolutely nothing conceptually that prevents computation of S_n 's and \widehat{A}_n 's for curves of arbitrary genus (arithmetic or topological).

More importantly, as we illustrate in many examples⁵ as soon as one knows the first few A_n 's, the rest can be determined from (1.16) or its cousins. It would be interesting to investigate further why this phenomenon happens, in which examples, and what determines the degree in the perturbative \hbar -expansion (1.6) that one needs to know in order to determine the rest. We hope to return to these questions in the future work, which will also contain an example of the mirror curve for the local Calabi-Yau geometry $\mathcal{O}(-K) \to \mathbb{C}\mathbf{P}^2$.

2 Topological recursion versus quantum curves

In this section, we collect the necessary facts about the perturbative structure of the partition function (1.11) and the Schrödinger-like equation (1.10) that, when combined together, can tell us how the polynomial A(u, v) or A(x, y) gets quantized,

$$A \rightsquigarrow \widehat{A}$$
. (2.1)

⁴For example, the fact that only knots were considered in [12] does *not* imply that the symplectic reduction formalism works only for links with one component. Or, a more delicate statement along these lines — that would be harder to refute — is that the formalism of [12] applies only to H-thin knots. Despite the fact that all of the examples in [12] belong to this very simple class of knots, we hope it is clear that the symplectic reduction approach aims to be more general, even if future studies reveal important subtleties for more complicated knots that were missed in the original framework of [12].

⁵Of topological genus up to 3 and arbitrary arithmetic genus.

To the leading order in the \hbar -expansion, \widehat{A} is obtained from A simply by replacing u and v by the quantum operators \widehat{u} and \widehat{v} . Then, with the choice of polarization as in (1.7) the Schrödinger-like equation (1.10) implies the following leading behavior of the wavefunction (1.11):

$$S_0 = \int v du \qquad \text{for curves in } \mathbb{C} \times \mathbb{C},$$

$$= \int \log y \frac{dx}{x} \qquad \text{for curves in } \mathbb{C}^* \times \mathbb{C}^*.$$
(2.2)

In fact, in any approach to quantization this should be the leading behavior of the semiclassical wave function associated to the classical state A = 0. What about the higher-order terms S_n with $n \ge 1$?

In the introduction we mentioned several recent developments that shed light on the perturbative (and, in some cases, even non-perturbative) structure of the partition function (1.11). One of such recent developments is the topological recursion of Eynard-Orantin [13] and its extension to curves in $\mathbb{C}^* \times \mathbb{C}^*$ called the "remodeling conjecture" [14, 15]. These techniques are ideally suited for understanding the analytic structure of the quantization (2.1).

2.1 Topological recursion

The starting point of the topological recursion [13] is the choice⁶ of a parametrization, i.e. a choice of two functions of a local variable p,

$$\begin{cases} u = u(p) \\ v = v(p) \end{cases}$$
 (2.3)

where u(p) is assumed to have non-degenerate critical points. (In particular, for curves of genus zero, both u(p) and v(p) can be rational functions. We are not going to assume this, however, and, unless noted otherwise, much of our discussion below applies to curves of arbitrary genus.) Then, from this data alone one can recursively determine the perturbative coefficients S_n of the partition function (1.11) via a systematic procedure that we explain below.

For example, as we already noted in (2.2) the leading term S_0 is obtained by integrating a 1-form differential $\phi = vdu$ along a path on the curve A(u, v) = 0. When expressed in terms of the local coordinate p, this integral looks like

$$S_0 = \int^p \phi = \int^p v(p)du(p),$$
 (2.4)

and sometimes is also referred to as the anti-derivative of ϕ . Then, the next-to-the-leading term S_1 is determined by the two-point function, or the so-called annulus amplitude. For a curve \mathcal{C} of genus zero it can be expressed in terms of the parametrization data (2.3) by

⁶As will be explained in section 2.3, this choice is related to the choice of polarization.

the following formula⁷

$$S_1 = -\frac{1}{2} \log \frac{du}{dp}, \qquad (2.5)$$

whose origin and generalization to curves of arbitrary genus will be discussed in section 2.5. We recall that, according to (1.14), the term S_1 contains information about the "torsion" T(u) and generically⁸ is all one needs in order to determine the quantum curve \widehat{A} when it has a nice polynomial form (1.15).

In a similar manner, the topological recursion of Eynard-Orantin [13] can be used to determine all the other higher-order terms S_n , $n \geq 2$. Starting with the parametrization (2.3), one first defines a set of symmetric degree-n meromorphic differential forms $W_n^g = W_n^g(p_1, p_2, \ldots, p_n)$ on \mathcal{C}^n via a systematic procedure that we shall review in a moment. Then, by taking suitable integrals and residues one obtains respectively the desired S_n 's, as well as their "closed string" analogs known as the genus-g free energies F_g :

$$u(p)$$
 and $v(p) \longrightarrow W_n^g \longrightarrow S_n$ and F_q (2.6)

Specifically, motivated by the form of a determinant in (1.12), or a definition of the Baker-Akhiezer function in [13, 17, 18], we construct S_n 's as the following linear combinations of the integrated multilinear meromorphic differentials:

$$S_n(p) = \sum_{2g-1+k=n} \frac{1}{k!} \underbrace{\int_{\tilde{p}}^p \cdots \int_{\tilde{p}}^p}_{k \text{ times}} W_k^g(p_1', \dots, p_k'), \qquad (2.7)$$

where each differential form W_k^g of degree k is integrated k times.⁹ The base point of integration \tilde{p} is chosen such that $u(\tilde{p}) \to \infty$ [18]. In turn, the multilinear differentials W_n^g are obtained by taking certain residues around critical points of the "Morse function" u(p), i.e. solutions to the equations

$$du(p)|_{p_i^*} = 0 \qquad \Leftrightarrow \qquad \partial_v A|_{p_i^*} = 0, \qquad (2.8)$$

where the standard shorthand notation $\partial_v \equiv \frac{\partial}{\partial v}$ is used. Following [13], we shall refer to these points as the "branch points" of the curve \mathcal{C} in parametrization (2.3). We assume that all branch points are simple (or, as sometimes referred to, regular), i.e. for each point p in the neighborhood of a branch point p_i^* there is a unique, conjugate point \bar{p} , such that

$$u(p) = u(\bar{p}). \tag{2.9}$$

⁷Notice, our prescription here and also in eq. (2.7) differs from that in [16]. As will be explained below, these differences are important for overcoming the obstacles in [16] and reproducing the "quantum" *q*-corrections in the quantization of the *A*-polynomial (2.1).

⁸See footnote 2.

⁹For curves of genus one or higher one should consider more general Baker-Akhiezer function, which in addition includes non-perturbative corrections represented by certain θ -functions [17]. As the examples which we consider concern mostly curves of genus zero, we do not analyse such corrections explicitly.

The next essential ingredient for the topological recursion is the differential 1-form 10 called the "vertex":

$$\omega(p) = (v(\bar{p}) - v(p)) du(p) \qquad \text{for curves in } \mathbb{C} \times \mathbb{C},$$

$$= (\log y(\bar{p}) - \log y(p)) \frac{dx(p)}{x(p)} \qquad \text{for curves in } \mathbb{C}^* \times \mathbb{C}^*,$$
(2.10)

and the 2-form B(p,q) known as the Bergman kernel. The Bergman kernel B(p,q) is defined as the unique meromorphic differential with exactly one pole, which is a double pole at p=q with no residue, and with vanishing integral over A_I -cycles $\oint_{A_I} B(p,q) = 0$ (in a canonical basis of cycles (A_I, B^I) for C). Thus, for curves of genus zero the Bergman kernel takes a particularly simple form

$$B(p,q) = \frac{dp \, dq}{(p-q)^2}, \tag{2.11}$$

and its form for curves of higher genus is presented in section 2.5. A closely related quantity is a 1-form, defined in a neighborhood of a branch point q_i^*

$$dE_q(p) = \frac{1}{2} \int_q^{\bar{q}} B(\xi, p) .$$

Finally, the last important ingredient is the recursion kernel K(q, p),

$$K(q,p) = \frac{dE_q(p)}{\omega(q)}. {2.12}$$

Having defined the above ingredients we can present the recursion itself. When expressed in variables (u, v), the recursion has the same form for curves in $\mathbb{C} \times \mathbb{C}$ as it does for curves in $\mathbb{C}^* \times \mathbb{C}^*$. It determines higher-degree meromorphic differentials $W_n^g(p_1, \ldots, p_n)$ from those of lower degree. The initial data for the recursion are one- and two-point correlators of genus zero, the former vanishing by definition and the latter given by the Bergman kernel:

$$W_1^0(p) = 0, (2.13)$$

$$W_2^0(p_1, p_2) = B(p_1, p_2). (2.14)$$

It is also understood that $W_n^{g<0}=0$.

The other differentials are defined recursively as follows. For a set of indices J denote $\vec{p}_J = \{p_i\}_{i \in J}$. Then, for $N = \{1, ..., n\}$ and the corresponding set of points $\vec{p}_N = \{p_1, ..., p_n\}$ define

$$W_{n+1}^{g}(p,\vec{p}_{N}) = \sum_{q_{i}^{*}} \operatorname{Res}_{q \to q_{i}^{*}} K(q,p) \Big(W_{n+2}^{g-1}(q,\bar{q},\vec{p}_{N}) + \sum_{m=0}^{g} \sum_{J \subset N} W_{|J|+1}^{m}(q,\vec{p}_{J}) W_{n-|J|+1}^{g-m}(\bar{q},\vec{p}_{N/J}), \quad (2.15)$$

¹⁰For reasons that will become clear later, we choose a sign opposite to the conventions of [13].

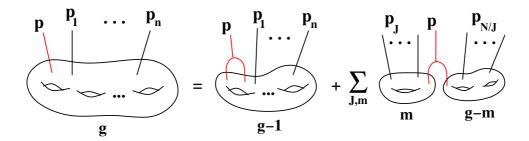


Figure 1. A graphical representation of the Eynard-Orantin topological recursion.

where $\sum_{J\subset N}$ denotes a sum over all subsets J of N, cf. figure 1. These correlators have many interesting properties. For example, any $W_n^g(p_1,\ldots,p_n)$ is a symmetric function of p_i . Furthermore, apart from the special case of g=0 and n=2, the poles of $W_n^g(p_1,\ldots,p_n)$ in variables p_i appear only at the branch points. In addition, the A_I -cycle integrals with respect to any p_i vanish, $\oint_{p_i\in A_I}W_n^g(p_1,\ldots,p_n)=0$. For a detailed discussion of these and many other features of W_n^g see [13].

Let us briefly illustrate how the recursion procedure works. First, from the recursion kernel (2.12) and from the Bergman kernel (2.14) one finds the genus-1 one-point correlator

$$W_1^1(p) = \sum_{q_i^*} \operatorname{Res}_{q \to q_i^*} K(q, p) W_2^0(q, \bar{q}).$$
 (2.16)

Then, the following series (with g + n = 3) is determined

$$W_{3}^{0}(p, p_{1}, p_{2}) = \underbrace{\sum_{q_{i}^{*}} \operatorname{Res}_{q \to q_{i}^{*}} K(q, p) \Big(W_{2}^{0}(q, p_{1}) W_{2}^{0}(\bar{q}, p_{2}) + W_{2}^{0}(\bar{q}, p_{1}) W_{2}^{0}(q, p_{2}) \Big)},$$

$$W_{2}^{1}(p, p_{1}) = \underbrace{\sum_{q_{i}^{*}} \operatorname{Res}_{q \to q_{i}^{*}} K(q, p) \Big(W_{3}^{0}(q, \bar{q}, p_{1}) + 2W_{1}^{1}(q) W_{2}^{0}(\bar{q}, p_{1}) \Big)}, (2.18)$$

$$W_{1}^{2}(p) = \underbrace{\sum_{q_{i}^{*}} \operatorname{Res}_{q \to q_{i}^{*}} K(q, p) \Big(W_{2}^{1}(q, \bar{q}) + W_{1}^{1}(q) W_{1}^{1}(\bar{q}) \Big)}.$$

$$(2.17)$$

Next, one finds a series $W_4^0, W_3^1, W_2^2, W_1^3$ with g + n = 4, and so on. In the end, from each such series one can determine one more S_n using (2.7). For example, as will be discussed in section 2.5, S_1 is obtained by integrating the Bergman kernel:

$$S_1(p) = \frac{1}{2} \lim_{p_1 \to p_2 = p} \int \left(B(p_1, p_2) - \frac{du(p_1) du(p_2)}{(u(p_1) - u(p_2))^2} \right), \qquad (2.20)$$

and for curves of genus zero this formula reproduces the expression (2.5) proposed earlier. At the next step, from the series of the multilinear differentials (2.17)–(2.19) one finds the next term in the perturbative series (1.11):

$$S_2(p) = \int_{\tilde{p}}^p W_1^1(p_1) + \frac{1}{3!} \int_{\tilde{p}}^p \int_{\tilde{p}}^p \int_{\tilde{p}}^p W_3^0(p_1, p_2, p_3), \qquad (2.21)$$

and so on. As noted before, the base point of integration \tilde{p} is chosen such that $u(\tilde{p}) \to \infty$ [18].

While not of our immediate concern in this paper, for completeness we also recall a definition of genus-g free energies F_q . For $g \geq 2$ they come¹¹ from the corresponding W_1^g :

$$F_g = \frac{1}{2g - 2} \sum_{q_i^*} \text{Res}_{q \to q_i^*} S_0(q) W_1^g(q) , \qquad (2.22)$$

where $S_0(q) = \int^q v(p)du(p)$, while F_0 and F_1 are defined independently in a more intricate way presented in [13]. Among various interesting properties of F_g the most important one is their invariance under symplectic transformations of the spectral curve.

Finally, since the relation between S_n and W_k^g will be crucial for computing \widehat{A} from the classical curve A=0 and its parametrization, let us briefly explain our motivation behind (2.7). Recall, that the correlators $W_k^g(p_1,\ldots,p_k)$ in (2.7) were originally introduced [13] in a way which generalizes and, when an underlying matrix model exists, reproduces connected contributions to the matrix model expectation value

$$\left\langle \operatorname{Tr}\left(\frac{1}{u(p_1)-M}\right) \cdots \operatorname{Tr}\left(\frac{1}{u(p_k)-M}\right) \right\rangle_{\text{conn}} = \sum_{g=0}^{\infty} \hbar^{2g-2+k} \frac{W_k^g(p_1,\dots,p_k)}{du(p_1)\dots du(p_k)}$$

in an ensemble of matrices M of size $N = \hbar^{-1}$. Integrating both sides with respect to all variables and then setting $p_1 = \ldots = p_k = p$, we get

$$\left\langle \left(\operatorname{Tr} \log \left(u(p) - M \right) \right)^k \right\rangle_{\text{conn}} = \sum_{g=0}^{\infty} \hbar^{2g-2+k} \int^p \cdots \int^p W_k^g(p_1', \dots, p_k').$$

Dividing both sides by k! and summing over k we get

$$\left\langle \det(u-M) \right\rangle_{\text{conn}} = \sum_{n=0}^{\infty} \hbar^{n-1} S_n(p),$$

with $S_n(p)$ defined in (2.7). Whereas the left hand side represents the connected expectation value, the right hand side plays the role of the free energy, so that

$$Z = \left\langle \det(u - M) \right\rangle = e^{\frac{1}{\hbar} \sum_{g=0}^{\infty} \hbar^n S_n(p)}.$$

This result is in agreement with (1.11) and (1.12) and provides the motivation for the definition (2.7). From the matrix model point of view, the free energies F_g defined in (2.22) encode the total partition function

$$\langle 1 \rangle = \int \mathcal{D}M e^{-\frac{1}{\hbar} \operatorname{Tr}V(M)} = e^{\sum_{g=0}^{\infty} \hbar^{2g-2} F_g}. \tag{2.23}$$

From a string theory viewpoint, this partition function would correspond to closed string amplitudes. In fact, in many instances relevant to Seiberg-Witten theory or topological strings, matrix models which encode corresponding partition functions (2.23) have been explicitly constructed in [19–25].

¹¹Notice, compared to the conventions of [13] we introduce an extra minus sign in our definition of F_g in order to account for the sign of W_1^g originating from the sign in (2.10).

¹²Strictly speaking, this equation holds for k > 2 and there are some corrections to the lowest order terms with k = 1 and k = 2 [13].

2.2 Quantum curves and differential hierarchies

Our next goal is to compare the results of the topological recursion to the structure of the "quantum curve"

$$\widehat{A} \simeq 0, \tag{2.24}$$

where we used a shorthand notation " \simeq " to write (1.10) in a form that makes a connection with its classical limit A(x,y)=0 manifest, cf. [12]. In general, the Schrödinger-like equation (1.10) and its abbreviated form (2.24) is either a q-difference equation (for curves in $\mathbb{C}^* \times \mathbb{C}^*$) or an ordinary differential equation (for curves in $\mathbb{C} \times \mathbb{C}$). In either case, we need to write it as a power series in \hbar , which was the expansion parameter in the topological recursion.

In practice, one needs to substitute the perturbative expansions (1.6) and (1.11) into the Schrödinger-like equation (1.10),

$$\left(\widehat{A}_0 + \hbar \widehat{A}_1 + \hbar^2 \widehat{A}_2 + \ldots\right) \exp\left(\frac{1}{\hbar} \sum_{n=0}^{\infty} S_n \, \hbar^n\right) = 0, \qquad (2.25)$$

and collect all terms of the same order in \hbar -expansion. This requires some algebra (see [26] and appendix A), but after the dust settles one finds¹³ a nice hierarchy of differential equations

$$\sum_{r=0}^{n} \mathfrak{D}_r A_{n-r} = 0, (2.26)$$

expressed in terms of symbols A_{n-r} of the operators \widehat{A}_{n-r} and in terms of differential operators \mathfrak{D}_r . Specifically, each \mathfrak{D}_r is a differential operator of degree 2r; it can be written as a degree-2r polynomial in $\partial_v \equiv \frac{\partial}{\partial v}$, whose coefficients are polynomial expressions in functions $S_k(u)$ and their derivatives. For example, the first few differential operators look like

$$\mathfrak{D}_0 = 1, \tag{2.27a}$$

$$\mathfrak{D}_1 = \frac{S_0''}{2} \partial_v^2 + S_1' \partial_v \,, \tag{2.27b}$$

$$\mathfrak{D}_{2} = \frac{(S_{0}'')^{2}}{8} \partial_{v}^{4} + \frac{1}{6} \left(S_{0}''' + 3S_{0}''S_{1}' \right) \partial_{v}^{3} + \frac{1}{2} \left(S_{1}'' + (S_{1}')^{2} \right) \partial_{v}^{2} + S_{2}' \partial_{v} , \qquad (2.27c)$$
:

and yield the corresponding equations, at each order \hbar^n in (2.26):

$$hbar^0: A = 0,$$
(2.28)

¹³Once again, we point out that, when expressed in terms of variables u and v, most of our formulas have the same form on *any* complex symplectic 2-fold with the holomorphic symplectic 2-form (1.2). In particular, the hierarchy of differential equations (2.26) written in variables (u, v) looks identical for curves in $\mathbb{C} \times \mathbb{C}$ and in $\mathbb{C}^* \times \mathbb{C}^*$. Of course, the reason is simple: it is not the algebraic structure, but, rather, the symplectic structure that matters in the quantization problem. For this reason, throughout the paper we write most of our general formulas in variables (u, v) with understanding that, unless noted otherwise, they apply to curves in arbitrary complex symplectic 2-fold with the holomorphic symplectic 2-form (1.2).

$$\hbar^{1}: \qquad \left(\frac{S_{0}''}{2}\partial_{v}^{2} + S_{1}'\partial_{v}\right)A + A_{1} = 0,$$
(2.29)

:

$$hbar^n : \mathfrak{D}_n A + \mathfrak{D}_{n-1} A_1 + \ldots + A_n = 0,$$
: (2.30)

The first equation is equivalent to the classical curve equation (1.3), provided $S'_0 \equiv \frac{dS_0}{du} = v$ which, in turn, leads to the expression (2.2) for $S_0(u)$. The second equation (2.29) is also familiar from (1.13) and (1.16), where the second order differential operator \mathfrak{D}_1 acting on $A_0 \equiv A$ was expressed in terms of the "torsion" T(u). If we know the partition function Z, then, at each order \hbar^n , the above equations uniquely determine the correction \widehat{A}_n ; or vice versa: from the knowledge of the total \widehat{A} , at each order order \hbar^n , we can determine S_n (up to an irrelevant normalization constant).

More generally, the operators \mathfrak{D}_r are defined via the generating function

$$\sum_{r=0}^{\infty} \hbar^r \mathfrak{D}_r = \exp\left(\sum_{n=1}^{\infty} \hbar^n \mathfrak{d}_n\right), \qquad (2.31)$$

where

$$\mathfrak{d}_n = \sum_{r=1}^{n+1} \frac{S_{n+1-r}^{(r)}}{r!} (\partial_v)^r.$$
 (2.32)

For example, the explicit expressions for small values of n

$$\begin{split} \mathfrak{d}_1 &= \frac{1}{2} S_0'' \partial_v^2 + S_1' \partial_v \,, \\ \mathfrak{d}_2 &= \frac{1}{6} S_0''' \partial_v^3 + \frac{1}{2} S_1'' \partial_v^2 + S_2' \partial_v \,, \\ \mathfrak{d}_3 &= \frac{1}{4!} S_0^{(4)} \partial_v^4 + \frac{1}{3!} S_1''' \partial_v^3 + \frac{1}{2} S_2'' \partial_v^2 + S_3' \partial_v \,, \end{split}$$

lead to the formulas (2.27). More details and a derivation of the above hierarchy are given in appendix A.

Our goal in the rest of the paper is to combine the steps in sections 2.1 and 2.2 into a single technique that can produce a quantum operator \widehat{A} starting with a parametrization of the classical curve (1.3), much as in the topological recursion:

$$u(p)$$
 and $v(p) \longrightarrow \widehat{A}$. (2.33)

Basically, one can use the output of (2.6) as an input for (2.28)–(2.30) (written more compactly in (2.26)) to produce a perturbative expansion (1.6).

2.3 Parametrizations and polarizations

The quantization procedure (2.1) on one hand, and the topological recursion (2.6) on the other come with certain inherent ambiguities which are not unrelated.

In quantization, one needs to split the coordinates on the phase space into "configuration space coordinates" and "conjugate momenta." This choice, called the choice of polarization, means that one needs to pick a foliation of the phase space by Lagrangian submanifolds parametrized by a maximal set of mutually commuting "coordinates" (with the remaining variables understood as their conjugate momenta). In the problem at hand, the (complex) phase space is 2-dimensional, with the symplectic form (1.2),

$$\omega = \frac{i}{\hbar} du \wedge dv \,, \tag{2.34}$$

so that the ambiguity associated with the choice of polarization is described by one functional degree of freedom, say, a choice of function f(u, v) that one regards as a "coordinate." Thus, in most of the present paper we make a natural the choice (1.7) treating u as the "coordinate" and v as the momentum. Any other choice is related to this one by a canonical transformation

$$v = \frac{\partial \mathcal{W}}{\partial u}, \qquad V = -\frac{\partial \mathcal{W}}{\partial U}$$
 (2.35)

that depends on a single function W(u, U). By definition, the transformation $(u, v) \mapsto (U, V)$ preserves the symplectic form ω . For example, U = v and V = -u corresponds to W(u, U) = uU.

Similarly, as we reviewed in section 2.1, the ambiguity in the topological recursion is also described by a single function u(p) that enters the choice of parametrization (2.3). (The functional dependence of v(p) is then determined, up to a discrete action of the Galois group permuting branches $v^{(\alpha)}$, by the condition A(u,v)=0.) Indeed, starting with different parametrizations of the same classical curve (1.3) and following (2.33) one arrives at different expressions for \widehat{A} . To make a contact with the choice of polarization, let us point out that part of its ambiguity is already fixed in the topological recursion (since u(p) is a function of a single variable, whereas $\mathcal{W}(u,U)$ in (2.35) is a function of two variables). However, a transformation from u(p) to U(p) can be understood as a particular symplectic transformation $(u,v) \mapsto (U,V)$, such that U=f(u) and V=v/f'(u). For example, a simple choice of f(u)=u+c with a constant c corresponds to

$$U = u + c, \qquad V = v, \tag{2.36}$$

and does not affect \widehat{A} . On the other hand, a similar "shift transformation" of the momentum v,

$$\widehat{v} = \hbar \partial_u \to \widehat{v} = \hbar \partial_u + c\hbar \tag{2.37}$$

is equivalent to $Z(u) \to e^{cu}Z(u)$ and, therefore, transforms the quantum operator \widehat{A} as

$$\widehat{A}(\widehat{x},\widehat{y}) \rightarrow \widehat{A}(\widehat{x},q^c\widehat{y}).$$
 (2.38)

This transformation plays an important role in our applications since it controls a (somewhat ambiguous) constant term in S'_1 .

¹⁴In most applications.

We also note that, with the choice of uniformization (2.3) and in the polarization where p is the "coordinate" the quantum curve factorizes to the leading order in \hbar

$$\widehat{A} = \prod_{\alpha} \left(\hbar \partial_p + f^{(\alpha)}(p) \right) + \mathcal{O}(\hbar). \tag{2.39}$$

Then, to the leading order in \hbar , various branches of the partition function (1.9) are annihilated by the first order operators $(\hbar \partial_p + f^{(\alpha)}(p))$, so that

$$Z^{(\alpha)} = e^{-\frac{1}{\hbar} \int f^{(\alpha)}(p) dp} \Big(1 + \mathcal{O}(\hbar) \Big).$$

2.4 Relation to algebraic K-theory

Now we come to a very important point, which could already have been emphasized much earlier in the paper:

Not every curve C defined by the zero-locus of a polynomial A is "quantizable"!

Namely, one can always produce a non-commutative deformation of the ring of functions on $\mathbb{C} \times \mathbb{C}$ or $\mathbb{C}^* \times \mathbb{C}^*$, which obeys (1.5) with \hbar as a formal parameter and, therefore, at least formally gives (2.1). However, in physics, one is usually interested in the actual (not formal) deformation of the algebra of functions with a parameter \hbar and, furthermore, it is important to know whether a state associated with a particular Lagrangian submanifold in the classical phase space exists in the Hilbert space of the quantum theory.

In the present case, this means that not every Lagrangian submanifold defined by the zero locus of A(x,y) corresponds to an actual state in the Hilbert space of the quantum theory; the ones which do we call¹⁵ "quantizable." Specifically, whether the solution to the quantization problem exists or not depends on the complex structure¹⁶ of the curve C, i.e. on the coefficients of the polynomial A(x,y) that defines it.

Following [3], we explain this important point in a simple example of, say, the figure-8 knot. Relegating further details to the next section, let us take a quick look at the classical curve

$$C: x^4 - (1 - x^2 - 2x^4 - x^6 + x^8)y + x^4y^2 = 0$$
 (2.40)

¹⁵Notice, a priori this definition of "quantizability" has nothing to do with the nice property (1.15) exhibited by many quantum operators \widehat{A} that come from physical problems; one can imagine a perfectly quantizable polynomial A(x,y) in the sense described here, for which the quantum corrections (1.6) can not be summed up into a finite polynomial of x, y, and q. We plan to elucidate the relation between these two properties in the future work.

 $^{^{16}}$ At first, this may seem a little surprising, because the quantization problem is about symplectic geometry and not about complex geometry of \mathcal{C} . (Figuratively speaking, quantization aims to replace all classical objects in symplectic geometry by the corresponding quantum analogs.) However, our "phase space," be it $\mathbb{C} \times \mathbb{C}$ or $\mathbb{C}^* \times \mathbb{C}^*$, is very special in a sense that it comes equipped with a whole $\mathbb{C}\mathbf{P}^1$ worth of complex and symplectic structures, so that each aspect of the geometry can be looked at in several different ways, depending on which complex or symplectic structure we choose. This hyper-Kähler nature of our geometry is responsible, for example, for the fact that a curve \mathcal{C} "appears" to be holomorphic (or algebraic). We put the word "appears" in quotes because this property of \mathcal{C} is merely an accident, caused by the hyper-Kähler structure on the ambient space, and is completely irrelevant from the viewpoint of quantization. What is important to the quantization problem is that \mathcal{C} is Lagrangian with respect to the symplectic form (1.2).

defined by the zero locus of the A-polynomial of the figure-8 knot (see table 1). This polynomial equation has a number of special properties, including integrality of coefficients, symmetries (with respect to $x \to 1/x$ and $y \to 1/y$), and so on. More importantly, the classical curve (2.40) is quantizable.

Preserving most of the nice properties of (2.40) we can make a tiny change to the polynomial A(x, y) to obtain a close cousin of C:

$$C': x^4 - (x^{-2} - x^2 - 2x^4 - x^6 + x^{10})y + x^4y^2 = 0 (2.41)$$

To a naked eye, there is almost no difference between the curves C and C'; indeed, every obvious property of one is manifest in the other and vice versa. Nevertheless, the curve (2.40) defined by the true A-polynomial of the figure-8 knot is quantizable, whereas the counterfeit (2.41) is not. Why?

The reason, as explained in [3] for Chern-Simons theory and in [25, 27–29] for topological strings, is that all periods of the 1-form Im ϕ must vanish

$$\oint_{\gamma} \left(\log |x| d(\arg y) - \log |y| d(\arg x) \right) = 0, \qquad (2.42)$$

and, furthermore, the periods of the 1-form Re ϕ should be integer (or, at least, rational) multiples of $2\pi i$ or, equivalently,

$$\frac{1}{4\pi^2} \oint_{\gamma} \left(\log|x| d\log|y| + (\arg y) d(\arg x) \right) \in \mathbb{Q}$$
 (2.43)

for all closed paths γ on the curve \mathcal{C} , from which the zeros or poles of x and y are removed. Indeed, these two conditions guarantee that $Z = \exp\left(\frac{1}{\hbar}S_0 + \ldots\right) = \exp\left(\frac{1}{\hbar}\int^p \phi + \ldots\right)$ is well-defined and, therefore, they represent the necessary conditions for A(x,y) = 0 to be quantizable.¹⁷ It is not difficult to verify that these conditions are met for the curve (2.40) but not for the curve (2.41).

Notice, the constraints (2.42)–(2.43) are especially severe for curves of high genus. Moreover, these constraints have an elegant interpretation in terms of algebraic K-theory and the Bloch group of $\overline{\mathbb{Q}}$. To explain where this beautiful connection comes from, we start with the observation that the left-hand side of (2.42) is the image of the symbol $\{x,y\} \in K_2(\mathcal{C})$ under the regulator map¹⁸

$$r: K_2(\mathcal{C}) \to H^1(\mathcal{C}, \mathbb{R})$$
 (2.44)
 $\{x, y\} \mapsto \eta(x, y)$

evaluated on the homology class of a closed path γ that avoids all zeros and poles of x and y. Indeed, the left-hand side of (2.42) is the integral of the real differential 1-form on C (with zeros and poles of x and y excluded),

$$\eta(x,y) = \log|x|d(\arg y) - \log|y|d(\arg x), \qquad (2.45)$$

¹⁷Notice, various choices discussed in section 2.3 lead to expressions for ϕ which differ by (non-holomorphic) exact terms. For more details on change of polarization see e.g. [30].

¹⁸Defined by Beilinson [31] after Bloch [32].

which, by definition, is anti-symmetric,

$$\eta(y,x) = -\eta(x,y), \qquad (2.46)$$

obeys the "Leibniz rule,"

$$\eta(x_1 x_2, y) = \eta(x_1, y) + \eta(x_2, y), \qquad (2.47)$$

and, more importantly, is closed

$$d\eta(x,y) = \operatorname{Im}\left(\frac{dx}{x} \wedge \frac{dy}{y}\right) = 0.$$
 (2.48)

For curves, the latter condition is almost trivial and immediately follows from dimensional considerations, which is another manifestation of the "accidental" extra structure discussed in the footnote 16. In higher dimensions, however, the condition (2.48) is very non-trivial and holds precisely when $\mathcal C$ is Lagrangian with respect to (real / imaginary part of) the symplectic form (1.2).

We have learnt that the differential 1-form $\eta(x,y)$ is closed. However, to meet the condition (2.42) and, ultimately, to reformulate this condition in terms of algebraic K-theory we actually want $\eta(x,y)$ to be exact. In order to understand when this happens, it is important to describe $\eta(x,y)$ near those points on \mathcal{C} where rational functions $x,y \in \mathbb{C}(\mathcal{C})^*$ have zeros or poles. Let p be one of such points and let $\operatorname{ord}_p(x)$ (resp. $\operatorname{ord}_p(y)$) be the order of x (resp. y) at p. Then, we have

$$\frac{1}{2\pi} \oint \eta(x,y) = \log |(x,y)_p|$$
 (2.49)

where the integral is over a small circle centered at p and

$$(x,y)_p = (-1)^{\operatorname{ord}_p(x)\operatorname{ord}_p(y)} \frac{x^{\operatorname{ord}_p(y)}}{y^{\operatorname{ord}_p(x)}} \Big|_p$$
(2.50)

is the tame symbol at $p \in \mathcal{C}$.

One general condition that guarantees vanishing of (2.49) is to have $\{x,y\} = 0$ in $K_2(\mathbb{C}(\mathcal{C})) \otimes \mathbb{Q}$. Then, all tame symbols (2.50) are automatically torsion and $\eta(x,y)$ is actually exact, see e.g. [33]. Motivated by this, we propose the following criterion for quantizability:

$$\mathcal{C}$$
 is quantizable \iff $\{x,y\} \in K_2(\mathbb{C}(\mathcal{C}))$ is a torsion class (2.51)

This criterion is equivalent [34] to having

$$x \wedge y = \sum_{i} r_i z_i \wedge (1 - z_i)$$
 in $\wedge^2 (\mathbb{C}(\mathcal{C})^*) \otimes \mathbb{Q}$ (2.52)

for some $z_i \in \mathbb{C}(\mathcal{C})^*$ and $r_i \in \mathbb{Q}$. When this happens, one can write

$$\eta(x,y) = d\left(\sum_{i} r_i D(z_i)\right) = dD\left(\sum_{i} r_i [z_i]\right)$$
(2.53)

in terms of the Bloch-Wigner dilogarithm function,

$$D(z) := \log |z| \arg(1-z) + \operatorname{Im}(\operatorname{Li}_2(z)),$$
 (2.54)

which obeys the famous 5-term relation

$$D(x) + D(y) + D(1 - xy) + D\left(\frac{1 - x}{1 - xy}\right) + D\left(\frac{1 - y}{1 - xy}\right) = 0$$
 (2.55)

and $dD(z) = \eta(z, 1-z)$. Note, the exactness of $\eta(x, y)$ is manifest in (2.53), which makes it clear that our proposed condition (2.51) incorporates (2.42). (The check that (2.51) also incorporates (2.43) is similar and we leave it as an exercise to the reader.)

In our example of the A-polynomial for the figure-8 knot, we already claimed that the curve (2.40) is quantizable. Indeed, the condition (2.52) in this example reads

$$x \wedge y = z_1 \wedge (1 - z_1) - z_2 \wedge (1 - z_2) \tag{2.56}$$

where

$$x^2 = z_1 z_2, y = \frac{z_1^2}{1 - z_1} = \frac{1 - z_2}{z_2^2}, (2.57)$$

so that z_1 and z_2 satisfy the "gluing condition" $(z_1 - 1)(z_2 - 1) = z_1^2 z_2^2$.

In practice, the condition (2.52) is much easier to deal with and, of course, the appearance of the dilogarithm is not an accident. Its role in the quantization problem and the interpretation of (2.51) based on Morse theory will be discussed elsewhere [35].

2.5 The first quantum correction

As we emphasized earlier, the subleading term S_1 contains a lot more information than meets the eye; e.g. generically it determines much of the structure of the quantum curve, if not all of it. Therefore, we devote an entire subsection to the discussion of S_1 and the first quantum correction to \widehat{A} that it determines via (2.29).

In general, the correction S_1 is defined as the integrated two-point function with equal arguments

$$S_1(p) = \frac{1}{2} \int^p \int^p \omega_2(p_1, p_2) .$$

The two-point function can be expressed in terms of the Bergman kernel with a double pole removed [13]

$$\omega_2(p_1, p_2) = B(p_1, p_2) - \frac{du(p_1)du(p_2)}{(u(p_1) - u(p_2))^2}.$$

Generally, for curves of arbitrary genus, the Bergman kernel is given by a derivative of a logarithm of the theta function of odd characteristic θ_{odd} associated to the classical curve \mathcal{C} [13, 14]

$$B(p_1, p_2) = \partial_{p_1} \partial_{p_2} \log \theta_{odd} (u(p_1) - u(p_2)),$$

and it has only one (second-order) pole at equal values of the arguments. For curves of genus zero this pole is the only ingredient of the Bergman kernel, see (2.11), and in that case the above two-point function was used in (2.20) to get (2.5).

Let us discuss now how this result is modified for curves of higher genus. For curves of genus one the Bergman kernel can be expressed as ¹⁹

$$B(p_1, p_2) = \left(\wp(p_1 - p_2; \tau) + \frac{\pi}{\text{Im }\tau}\right) dp_1 dp_2.$$
 (2.58)

The Weierstrass function \wp has the expansion

$$\wp(z;\tau) = \frac{1}{z^2} + \frac{g_2}{20}z^2 + \frac{g_3}{28}z^4 + \mathcal{O}(z^6), \qquad (2.59)$$

where τ and g_2, g_3 denote, respectively, the modulus and the standard invariants of an elliptic curve. Using this expansion we get

$$\int^{p_1} \int^{p_2} \omega_2(p_1, p_2) = -\log \frac{u(p_1) - u(p_2)}{p_1 - p_2} + \frac{\pi}{\operatorname{Im} \tau} p_1 p_2 - \frac{g_2}{240} (p_1 - p_2)^4 + \mathcal{O}((p_1 - p_2)^6).$$

In the limit $p_1 \to p_2 = p$ the first term reproduces the genus zero result (2.5), while the other contributions in the expansion of the function $\wp(p_1 - p_2; \tau)$ vanish. In consequence, we are left with the quadratic correction to the genus zero result

$$S_1(p) = \frac{1}{2} \int_{-\infty}^{p_1} \int_{-\infty}^{p_2} \omega_2(p_1, p_2) = -\frac{1}{2} \log \frac{du}{dp} + \frac{\pi}{2 \operatorname{Im} \tau} p^2.$$
 (2.60)

As we already mentioned, for curves of higher genus the Bergman kernel also has only one double pole at coinciding arguments. This implies that S_1 for any genus will have similar structure as we found for genus one, i.e. it will include the term (2.5) plus some corrections.

The Bergman kernel, or the two-point function, are expressed above in terms of uniformizing parameters p. Sometimes it is convenient to express them in terms of the coordinate u which enters the algebraic equation (1.3) and the branch points $a_i = u(p_i^*)$ determined in (2.8). For a curve of genus one there are four branchpoints a_1, \ldots, a_4 , and the corresponding two-point function has been found, using matrix model techniques, in [36]. This result can also be obtained, see [37], using properties of elliptic functions and rewriting the Bergman kernel given above, so that²⁰

$$B(u_1, u_2) = \frac{1}{2(u_1 - u_2)^2} + \frac{(a_3 - a_1)(a_4 - a_2)}{4\sqrt{\sigma(u_1)}\sqrt{\sigma(u_2)}} \frac{E(k)}{K(k)} + \frac{1}{4(u_1 - u_2)^2} \left(\sqrt{\frac{(u_1 - a_1)(u_1 - a_4)(u_2 - a_2)(u_2 - a_3)}{(u_1 - a_2)(u_1 - a_3)(u_2 - a_1)(u_2 - a_4)}} + \sqrt{\frac{(u_1 - a_2)(u_1 - a_3)(u_2 - a_1)(u_2 - a_4)}{(u_1 - a_1)(u_1 - a_4)(u_2 - a_2)(u_2 - a_3)}} \right),$$

¹⁹More generally, one can consider a generalized Bergman kernel [13], which differes from an ordinary Bergman kernel by a dependence on an additional parameter κ . In most applications, including matrix models, one can set $\kappa = 0$, which leads to the ordinary Bergman kernel given above.

²⁰Taking the common denominator of the two square roots, the dependence on branch points in numerator can be expressed in terms of symmetric functions of a_i , which leads to the formula presented in [16]. Note that this expression, contrary to (2.58), is manifestly holomorphic in the elliptic modulus τ . One can adjust holomorphic dependence on τ by appropriate choice of the parameter κ mentioned in the footnote above, see [13].

where

$$\sigma(u) = (u - a_1)(u - a_2)(u - a_3)(u - a_4)$$

and

$$k^{2} = \frac{(a_{1} - a_{4})(a_{2} - a_{3})}{(a_{1} - a_{3})(a_{2} - a_{4})}$$

is the modulus of the complete elliptic functions of the first and second kind, K(k) and E(k), related to the parameter of the torus in (2.59) as $\tau = i K(1-k)/K(k)$.

In particular, the above expression for Bergman kernel was used in [14, 15] to determine several terms in the u-expansion of the two-point function, as well as a few lower order correlators W_n^g for mirror curves of genus one, for local \mathbb{P}^2 and local $\mathbb{P}^1 \times \mathbb{P}^1$. Nonetheless, these results are not sufficient to determine corrections \widehat{A}_1 or \widehat{A}_2 to the corresponding putative quantum curves, as the hierarchy of equations (2.26) requires the knowledge of the exact dependence of S_k on both u and v. We plan to elucidate this point in future work.

3 Quantum curves and knots

As we already mentioned in the introduction, in applications to knots and 3-manifolds the polynomial A(x,y) is a classical topological invariant called the A-polynomial. (For this reason, we decided to keep the name in other examples as well and, for balance, changed the variables to those used in the literature on matrix models and topological strings.) In this context, the quantum operator \hat{A} is usually hard to construct (see [38, 39] for first indirect calculations and [12] for the most recent and systematic ones); therefore, any insight offered by an alternative method is highly desirable.

The study of such an alternative approach was pioneered in a recent work [16], which focused on the computation of the perturbative partition function (1.11) using the topological recursion of Eynard and Orantin [13]. Starting with a rather natural²¹ prescription for the perturbative coefficients S_n in terms of W_n^g , the authors of [16] were able to match the perturbative expansion of the Chern-Simons partition function e.g. for the figure-8 knot complement [26] up to order n=4, provided certain ad hoc renormalizations are made. It was also pointed out in [16] that such renormalizations are non-universal, i.e. knot-dependent. Motivated by these observations, we start with a different prescription for the S_n 's described in section 2.1, which appears to avoid the difficulties encountered in [16] and to reproduce the $SL(2, \mathbb{C})$ Chern-Simons partition function in all examples that we checked. In addition, we shift the focus to the A-polynomial itself, and describe how its quantization (2.1) can be achieved in the framework of the topological recursion.

3.1 Punctured torus bundle $-L^2R^2$

We start with a simple example of a hyperbolic 3-manifold M that can be represented as a punctured torus bundle over S^1 with monodromy $\varphi = -L^2R^2$, where

$$L = \begin{pmatrix} 1 & 0 \\ 1 & 1 \end{pmatrix}, \qquad R = \begin{pmatrix} 1 & 1 \\ 0 & 1 \end{pmatrix} \tag{3.1}$$

The choice of the prescription in [16] automatically incorporates the symmetries of the $SL(2, \mathbb{C})$ character variety, in particular, the symmetry of the A-polynomial under the Weyl reflection $x \mapsto x^{-1}$ and $y \mapsto y^{-1}$.

are the standard generators of the mapping class group of a punctured torus, $\Gamma \cong \mathrm{PSL}(2,\mathbb{Z})$. This 3-manifold has a number of nice properties. For example, it was considered in [40] as an example of a hyperbolic 3-manifold whose $\mathrm{SL}(2,\mathbb{C})$ character variety has ideal points for which the associated roots of unity are not ± 1 .

For this 3-manifold M, the A-polynomial has a very simple form²²

$$A(x,y) = 1 + ix + iy + xy, (3.2)$$

and its zero locus, A(x,y) = 0, defines a curve of genus zero. According to our criterion (2.51), this curve should be quantizable. Indeed, this can be shown either directly by verifying that all tame symbols $(x,y)_p$ are roots of unity or, alternatively [41], by noting that the polynomial A(x,y) is tempered, which means that all of its face polynomials have roots at roots of unity. Either way, we conclude that the genus zero curve defined by the zero locus of (3.2) is quantizable in the sense of section 2.4.

Therefore, we can apply the formula (2.5) from section 2.1 to compute the one-loop correction $S_1(u)$ or, equivalently, the torsion T(u). In fact, we can combine (1.16) and (2.5) to produce the following general formula

$$\sum_{(m,n)\in\mathcal{D}} a_{m,n} c_{m,n} x^m y^n = \frac{1}{2} \left(\frac{du}{dp}\right)^{-2} \left(\frac{d^2u}{dp^2} \partial_v - \frac{du}{dp} \frac{dv}{dp} \partial_v^2\right) A$$
 (3.3)

that allows to determine the exponents $c_{m,n}$ of the q-deformation (1.15) directly from the data of the classical A-polynomial $A = \sum a_{m,n} x^m y^n$ and a parametrization (2.3).

In our present example, we can choose the following parametrization:

$$x(p) = -\frac{1+ip}{i+p},$$
 $y(p) = p,$ (3.4)

suggested by the form of (3.2). Substituting it into (3.3) uniquely determines the values of the q-exponents $c_{m,n}$ and, therefore, the quantum operator (1.15):

$$\widehat{A} = 1 + iq^{1/2}\widehat{x} + iq^{-1/2}\widehat{y} + q\widehat{x}\widehat{y}.$$
 (3.5)

In order to fully appreciate how simple this derivation of \widehat{A} is (compared to the existent methods and to the full-fledged topological recursion) it is instructive to follow through the steps of sections 2.1 and 2.2 that, eventually, lead to the same result (3.5).

First, one needs to go through all the steps of the topological recursion. Relegating most of the details to section 7, where (3.2) will be embedded in a larger class of similar

 $^{^{22}}$ In fact, this polynomial occurs as a geometric factor in the moduli space of flat $SL(2,\mathbb{C})$ connections for infinitely many distinct incommensurable 3-manifolds [40] that can be constructed e.g. by Dehn surgery on one of the two cusps of the Neumann-Reid manifold (= the unique 2-cover of m135 with $H_1 = \mathbb{Z}/2 + \mathbb{Z}/2 + \mathbb{Z} + \mathbb{Z}$). Indeed, the latter is a two cusped manifold with strong geometric isolation, which means that Dehn surgery on one cusp does not affect the shape of the other and, in particular, does not affect the A-polynomial. As a result, all such Dehn surgeries have the same A-polynomial A(x,y) = 1 + ix + iy + xy as the manifold m135.

examples (and dealing with various singular limits as presented in section 6), we summarize here only the output of (2.6):

$$S'_{0} = \log \frac{x - i}{ix - 1},$$

$$S'_{1} = \frac{i - x}{2x + 2i},$$

$$S'_{2} = \frac{x(5i - 12x - 5ix^{2})}{12(1 + x^{2})^{2}},$$
:

which should be used as an input for (2.26). Indeed, from the first few equations in (2.28)–(2.30) one finds the perturbative expansion (1.6) of the quantum operator \widehat{A} :

$$\widehat{A}_{1} = \frac{1}{2} (i\widehat{x} - i\widehat{y} + 2\widehat{x}\widehat{y}),$$

$$\widehat{A}_{2} = \frac{1}{8} (i\widehat{x} + i\widehat{y} + 4\widehat{x}\widehat{y}),$$

$$\widehat{A}_{3} = \frac{1}{48} (i\widehat{x} - i\widehat{y} + 8\widehat{x}\widehat{y}),$$
:

It does not take long to realize that the perturbative terms \widehat{A}_n come from the \hbar -expansion of the "quantum polynomial" (3.5) with $q = e^{\hbar}$. Pursuing the topological recursion further, one can verify this to arbitrary order in the perturbative \hbar -expansion, thus, justifying that \widehat{A} can be written in a nice compact form (1.15).

Hence, our present example provides a good illustration of how all these steps can be streamlined in a simple computational technique (2.33) which, for curves of genus zero, can be summarized in a single general formula (3.3).

3.2 Figure-8 knot

The lesson in our previous example extends to more interesting knots and 3-manifolds, sometimes in a rather trivial and straightforward manner and, in some cases, with small new twists. The main conceptual point is always the same, though: at least in all examples considered in this paper and elsewhere that come from knots and topological strings, the full quantum curve \hat{A} is completely determined by the first few terms in the \hbar -expansion, which can be easily obtained using the tools of the topological recursion.

For example, let us consider the figure-8 knot complement, $M = \mathbf{S}^3 \setminus K$, for which the story is a little less trivial. The figure-8 knot is shown in figure 2. Much like our first example in this section, M is a hyperbolic 3-manifold that also can be represented as a punctured torus bundle with the monodromy

$$\varphi = RL = \begin{pmatrix} 2 & 1 \\ 1 & 1 \end{pmatrix} \,,$$

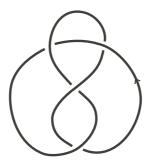


Figure 2. Figure-8 knot.

where L and R are defined in (3.1). Even though the classical curve (2.40) for the figure-8 knot is hyper-elliptic, one can still easily find the torsion T(u) needed for (1.16). In fact, for curves associated²³ with knots and 3-manifolds the torsion T(u) is exactly what low-dimensional topologists call the Ray-Singer (or Reidemeister) torsion of a 3-manifold M. To be more precise, the function T(u) is the torsion of M twisted by a flat $SL(2, \mathbb{C})$ bundle $E_{\rho} \to M$ determined by the representation $\rho : \pi_1(M) \to SL(2, \mathbb{C})$ or, at a practical level, by the point $\rho = (x, y)$ on the classical curve C.

In particular, T(u) is a topological invariant of $M = \mathbf{S}^3 \setminus K$ and, therefore, can be computed by the standard tools. For instance, when ρ is Abelian, the torsion T(u) is related to the Alexander-Conway polynomial $\nabla(K;z)$ [42, 43]:

$$\sqrt{T} = \frac{\nabla(K; x - x^{-1})}{x - x^{-1}} \tag{3.6}$$

that, for every knot K, can be computed by recursively applying a simple skein relation²⁴

$$\nabla(\nearrow) - \nabla(\nearrow) = z \nabla() (), \qquad (3.7)$$

and the normalization $\nabla(\bigcirc) = 1$. Similarly, when ρ is non-Abelian (and irreducible) the torsion looks like

$$T(x) = \sqrt{\Delta(x)}, \qquad (3.8)$$

where $\Delta(x)$ is the Alexander polynomial of M twisted by the flat $SL(2,\mathbb{C})$ bundle E_{ρ} , cf. [44]. For example, for the figure-8 knot that we are interested in here, it has the form [30, 45]:

$$\Delta_{\mathbf{4}_1}(x) = -x^{-4} + 2x^{-2} + 1 + 2x^2 - x^4. \tag{3.9}$$

Now we are ready to plug this data into our universal formula (1.16) and compute the quantum operator \widehat{A} or, at least, its first-order approximation. The computation is fairly straightforward; indeed, from (3.8) and (3.9) we find

$$\frac{\partial_u T}{T} = \frac{2(-1+x^2-x^6+x^8)}{1-2x^2-x^4-2x^6+x^8}$$
 (3.10)

²³I.e. defined by the zero locus of the A-polynomial.

²⁴For example, $\nabla_{\mathbf{3}_1}(z) = 1 + z^2$ for the trefoil knot and $\nabla_{\mathbf{4}_1}(z) = 1 - z^2$ for the figure-8 knot. Note, that our definition of T(u) is actually the inverse of the Ray-Singer torsion, as defined in the mathematical literature. This unconventional choice turns out to be convenient in other applications, beyond knots and 3-manifolds.

and, by solving (2.40) we get $y^{(\alpha)}(x) = \frac{1-x^2-2x^4-x^6+x^8}{2x^4} \pm \frac{1-x^4}{2x^2} \sqrt{-\Delta(x)}$ which immediately gives the second part of the input data for (1.16), namely

$$\frac{\partial_u A}{\partial_v A} = -\frac{dv}{du} = \frac{2(2x^{-2} - 1 + 2x^2)}{\sqrt{-\Delta(x)}}.$$
(3.11)

Then, once we plug these ingredients into (1.16) we come to our first surprise: we find that there is no way to satisfy (1.16) with constant real numbers $c_{m,n}$ if for \mathcal{D} we simply take the Newton polygon of the classical curve (2.40). In other words, the figure-8 knot is a good illustration of the following phenomenon (that rarely happens in simple examples, but seems to be fairly generic in more complicated ones): one may need to enlarge the domain \mathcal{D} in order to solve (1.16). For the figure-8 knot, the minimal choice is

$$A(x,y) = (1-x^4)x^4 - (1-x^4)(1-x^2-2x^4-x^6+x^8)y + (1-x^4)x^4y^2$$
 (3.12)

and differs from (2.40) by an extra factor $1-x^4$. Now, with this A(x, y), the formula (1.13) produces the set of coefficients $c_{m,n}$ or, equivalently, their "generating function"

$$\widehat{A}_1 = (3 - 9\widehat{x}^4)\widehat{x}^4 - (-2\widehat{x}^2 - 12\widehat{x}^4 + 24\widehat{x}^8 + 10\widehat{x}^{10} - 12\widehat{x}^{12})\widehat{y} + (5 - 7\widehat{x}^4)\widehat{x}^4\widehat{y}^2, \quad (3.13)$$

which almost uniquely determines the full quantum A-polynomial for the figure-8 knot in table 1:

$$\widehat{A} \ = \ q^3(1-q^6\widehat{x}^4)\widehat{x}^4 - (1-q^4\widehat{x}^4)(1-q^2\widehat{x}^2 - (q^2+q^6)\widehat{x}^4 - q^6\widehat{x}^6 + q^8\widehat{x}^8)\widehat{y} + q^5(1-q^2\widehat{x}^4)\widehat{x}^4\widehat{y}^2 \,.$$

Indeed, if one knows that \widehat{A} is in the general form (1.15), then the above expression for \widehat{A}_1 determines almost all of the coefficients in \widehat{A} , except for the factor $q^2 + q^6$ which is easily fixed by going to the next order in the recursion.

3.3 Torus knots and generalizations

For a (m, n) torus knot, the classical curve (1.3) is defined by a very simple polynomial [46]:

$$A(x,y) = y - x^{mn} \,. (3.14)$$

In fact, this curve is a little "too simple" to be an interesting example for quantization since it has only two monomial terms, whose relative coefficient in the quantum version

$$\widehat{A}(\widehat{x},\widehat{y}) = \widehat{y} - q^c \widehat{x}^{mn} \tag{3.15}$$

can be made arbitrary by a suitable canonical transformation, as discussed in section 2.3. (Indeed, one can attain arbitrary values of c even with the simple shift transformation (2.37).) Another drawback of (3.14) is that, for general m and n, it describes a singular curve.

Both of these problems can be rectified by passing to a more general class of examples,

$$A(x,y) = y + P(x),$$
 (3.16)

where P(x) can be either a polynomial or, more generally, an arbitrary function of x. Then, the A-polynomial (3.14) of (m, n) torus knots (and its quantization (3.15)) can be recovered as a limiting case of this larger family, $P(x) \to -x^{mn}$. Another important advantage of choosing generic P(x) is that we can use (3.3) to find \widehat{A} .

In practice, in order to implement the algorithm summarized in (2.33) and (3.3), it is convenient to exchange the role of x and y. Hence, we will work with the "mirror" version of (3.16):

$$A(x,y) = x + P(y), \qquad (3.17)$$

where P(y) can be an arbitrary function of y. In general, the curve defined by the zero locus of this function is a multiple cover of the x-plane. It admits different parametrizations which, therefore, lead to different expressions for \widehat{A} (related by canonical transformations discussed in section 2.3). However, one can always make a natural choice of parametrization with

$$\begin{cases} x(p) = -P(p) \\ y(p) = p \end{cases}$$
 (3.18)

Substituting this into (1.16) (or, equivalently, into (3.3)) we find

$$\sum_{(m,n)\in\mathcal{D}} a_{m,n} c_{m,n} x^m y^n = \frac{x}{2} - \frac{y}{2} \frac{dP(y)}{dy}$$
(3.19)

which, for generic P(y), immediately determines the quantization of (3.17):

$$\widehat{A} = q^{1/2}\widehat{x} + P(q^{-1/2}\widehat{y}).$$
 (3.20)

Notice, in spite of the suggestive notation, P(y) does not need to be a polynomial in this class of examples. For instance, choosing P(y) to be a rational function,

$$P(y) = \frac{1+iy}{i+y} \tag{3.21}$$

from (3.20) we find the quantum curve,

$$q^{1/2}\widehat{x} + \frac{q^{1/2} + i\widehat{y}}{iq^{1/2} + \widehat{y}} \simeq 0, \qquad (3.22)$$

which, after multiplying by $iq^{1/2} + \hat{y}$ on the left and using the commutation relation $\hat{y}\hat{x} = q\hat{x}\hat{y}$, agrees with the earlier result (3.5).

4 Examples with $\hat{A} = A_{\text{classical}}$

In certain examples, it turns out that the quantum curve can be obtained from the classical one simply by replacing u and v by \widehat{u} and \widehat{v} with no additional \hbar corrections (and with our standard ordering conventions, cf. section 1). There are examples of such special curves in $\mathbb{C} \times \mathbb{C}$ as well as in $\mathbb{C}^* \times \mathbb{C}^*$; e.g. from (3.20) it is easy to see that A(x,y) = x + 1/y is one

example. In this section, for balance, we consider curves with this property defined by a polynomial equation A(u,v)=0 in $\mathbb{C}\times\mathbb{C}$. In particular, we discuss in detail a family of examples related to the Airy function,²⁵ in order to explain how our formalism works for curves embedded in $\mathbb{C}\times\mathbb{C}$.

The Airy function (and its cousins) can be defined by a contour integral,

$$Z_{\rm Ai}(u) = \int_{\gamma} \frac{dz}{2\pi i} e^{-\frac{1}{\hbar}S(z)}, \qquad S(z) = -uz + \frac{z^3}{3}$$
 (4.1)

over a contour γ that connects two asymptotic regions in the complex z-plane where the "action" S behaves as $\text{Re } S(z) \to +\infty$. For such a contour γ , we have the following Ward identity:

$$0 = \frac{1}{2\pi i} \int_{\gamma} d\left[e^{-\frac{1}{\hbar}S(z)}\right] = \frac{1}{\hbar} \int_{\gamma} \frac{dz}{2\pi i} \left(u - z^2\right) e^{-\frac{1}{\hbar}S(z)}$$

which we can write in the form of the differential equation

$$\left(\widehat{v}^2 - u\right) Z_{Ai}(u) = 0 \tag{4.2}$$

where we used the definition of $Z_{Ai}(x)$ and

$$\widehat{v}^2 Z_{Ai}(x) = (\hbar \partial_u)^2 \int_{\gamma} \frac{dz}{2\pi i} e^{-\frac{1}{\hbar}S(z)} = \int_{\gamma} \frac{dz}{2\pi i} z^2 e^{-\frac{1}{\hbar}S(z)}. \tag{4.3}$$

This simple, yet instructive, example is a prototype for a large class of models where quantum curves are identical to the classical ones, i.e. $\widehat{A} = A(u, v)$. Indeed, let us consider a contour integral,

$$Z(u) = \int_{\gamma} \frac{dz}{2\pi i} e^{-\frac{1}{\hbar}S(z)}, \qquad S(z) = -uz + P(z)$$

where γ is a suitable contour in the complex z-plane, and P(z) is a Laurent polynomial. Then, following the same arguments as in the example of the Airy function, we obtain the following Ward identity

$$\int_{\gamma} \frac{dz}{2\pi i} \left(u - P'(z) \right) e^{-\frac{1}{\hbar}S(z)} = 0$$

which translates into a differential equation $\widehat{A}Z(u) = 0$ with

$$\widehat{A} = P'(\widehat{v}) - \widehat{u}. \tag{4.4}$$

The special choice of $P'(z) = z^p$ gives rise to (p, 1) minimal model coupled to gravity. In this case, the corresponding partition function has an interpretation of the amplitude of the FZZT brane [47], and in the dual matrix model this partition function is indeed computed as the expectation value of the determinant (1.12). Recall, that a double scaling limit of hermitian matrix models with polynomial potentials describes (p,q) minimal models coupled to gravity, characterized by singular spectral curves [48]:

$$A(u,v) = v^p - u^q = 0. (4.5)$$

²⁵In this model, computation of W_n^g and their generating functions are also presented in [13].

In the simpler case of q=1 discussed here the classical Riemann surface P'(v)-u=0, given by the $\hbar \to 0$ limit of the quantum curve (4.4), represents the semi-classical target space of the minimal string theory. Below we discuss in detail how the above \widehat{A} arises from our formalism in the Airy case, p=2.

4.1 Quantum Airy curve

For a minimal model with (p,q)=(2,1) the classical curve (4.5) looks like

$$A(u,v) = v^2 - u = 0. (4.6)$$

It has two branches labeled by $\alpha = \pm$,

$$v = S_0' = \pm \sqrt{u} = v^{(\pm)}, \tag{4.7}$$

and exchanged by the Galois transformation 26

$$v \to -v$$
.

This model provides an excellent example for illustrating how the hierarchy of differential equations (section 2.2) and the topological recursion (section 2.1) work. Because we already know the form of the quantum curve in this example, we start by deriving the \hbar expansion of the Airy function using the hierarchy (2.26). Then, we will show that this expansion is indeed reproduced by the topological recursion. In examples considered later we will also illustrate the reverse process: from the knowledge of S_k (computed from the topological recursion) we will determine the form of the quantum curve.

In our calculations, we will use global coordinates, such as v or p, and avoid using the coordinate u (that involves a choice of branch of the square root) except for writing the final result. In particular, from the equation of the Airy curve (4.6) we find the relation

$$v' = \frac{dv}{du} = -\frac{\partial_u A(u, v)}{\partial_v A(u, v)} = \frac{1}{2v}$$

$$\tag{4.8}$$

that will be useful below.

4.1.1 Differential hierarchy

First, we solve the hierarchy of equations that follow from the quantum curve (4.2):

$$\widehat{A}Z_{Ai} = (\hbar^2 \partial_u^2 - u)Z_{Ai} = 0.$$
(4.9)

To solve this equation in variable u, already in the first step one would have to make a choice of the branch (4.7). This would influence then all higher order equations in the differential hierarchy, and eventually lead to two well-known variants of the Airy function. Instead, we express the coefficients S_k in a universal way in terms of v, so that a particular solution in terms of u can be obtained by evaluating v in the final expression on either branch (4.7).

²⁶By definition, the action of the Galois group preserves the form of the curve (4.6).

The first equation in the differential hierarchy is already given in (4.7), i.e. $v = S'_0$. The second equation (2.29) takes form

$$S_1' \partial_v A(u, v) + \frac{1}{2} S_0'' \partial_v^2 A(u, v) = 0$$

and implies

$$S_1' = -\frac{v'}{2v} = -\frac{1}{4v^2}.$$

Solving further equations (2.26) we find

$$S_2' = \frac{-1 - 8vv'}{32v^5} = -\frac{5}{32v^5}, \qquad S_3' = -\frac{5(1 + 10vv')}{128v^8} = -\frac{15}{64v^8}, \qquad S_4' = -\frac{1105}{2048v^{11}}.$$

We can integrate these results taking advantage of (4.8) to find

$$S_k = \int \frac{S_k'}{v'} dv \,. \tag{4.10}$$

In particular, the first few terms look like

$$S_0 = \frac{2}{3}v^3$$
, $S_1 = -\frac{1}{2}\log v$, $S_2 = \frac{5}{48v^3}$, $S_3 = \frac{5}{64v^6}$, $S_4 = \frac{1105}{9216v^9}$. (4.11)

Finally, using (4.7) we can evaluate these expressions on either of the two branches $v^{(\pm)} = \pm \sqrt{u}$ to find two asymptotic expansions of the Airy function (4.1) (often denoted Bi and Ai),

$$Z_{\text{Ai}}^{(\pm)}(u) = \frac{1}{u^{1/4}} \exp\left(\pm \frac{2u^{3/2}}{3\hbar} \pm \frac{5\hbar}{48u^{3/2}} + \frac{5\hbar^2}{64u^3} \pm \frac{1105\hbar^3}{9216u^{9/2}} + \dots\right),\tag{4.12}$$

which indeed satisfy the second order equation (4.9).

4.1.2 Topological recursion

Now we reconsider the Airy curve from the topological recursion viewpoint. The classical curve can be parametrized as

$$\begin{cases} u(p) = p^2 \\ v(p) = p \end{cases}$$

The conjugate point is simply $\bar{p} = -p$, and there is one branch-point at p = 0. All ingredients of the recursion can be found in the exact form, in particular the anti-derivative and the recursion kernel take the following form

$$S_0(p) = \int^p \phi = \frac{2}{3}p^3, \qquad K(q,p) = \frac{1}{4q(p^2 - q^2)}.$$

The annulus amplitude gives

$$S_1 = -\frac{1}{2}\log\frac{du}{dp} = -\frac{1}{2}\log(2v)$$
,

which correctly reproduces S_1 found in (4.11) (up to an irrelevant constant).

Now we apply the topological recursion to find the higher order terms S_k with $k \geq 2$. These terms are computed as functions on the curve, i.e. as functions of the parameter p, and can be expressed as rational functions of u and v. In particular we find

$$W_1^1(p) = -\frac{1}{16p^4},$$
 $W_3^0(p_1, p_2, p_3) = -\frac{1}{2p_1^2 p_2^2 p_3^2},$

which implies

$$S_2 = \int^p W_1^1(p)dp + \frac{1}{6} \iiint^p W_3^0(p_1, p_2, p_3)dp_1dp_2dp_3 = \frac{5}{48v^3}.$$

In higher orders, we get

$$S_3 = \frac{5}{64v^6}$$
, $S_4 = \frac{1105}{9216v^9}$.

These results agree with the expansion (4.11) obtained from the differential hierarchy. It is clear that, had we not known the form of the quantum curve to start with, we could compute the coefficients S_k using the topological recursion and then apply the hierarchy of differential equations (2.26). This would reveal that all quantum corrections \widehat{A}_k vanish, and the quantum curve indeed takes the form (4.9) and coincides with the classical curve.

Let us also illustrate the factorization of the quantum curve (2.39) to the leading order in \hbar . In the polarization where p is the "coordinate," the curve (4.9) takes the form

$$\widehat{A} = (\hbar \partial_p - 2p^2)(\hbar \partial_p + 2p^2) + \mathcal{O}(\hbar).$$

Then, to the leading order, the two branches of the partition function are annihilated by the operators $(\hbar \partial_p \mp 2^2 p)$ and the solutions to these equations represent the two variants of the Airy function (4.12):

$$Z = e^{\pm \frac{2p^3}{3\hbar}} (1 + \mathcal{O}(\hbar)) = e^{\pm \frac{2u^{3/2}}{3\hbar}} (1 + \mathcal{O}(\hbar)).$$

$5 \quad c = 1 \text{ model}$

The aim of this section is to analyze the so-called c=1 model. As in the previous section, however, it is instructive to start with a more a general class of models associated with the contour integral

$$Z(u) \; = \; \int_{\gamma} rac{dz}{2\pi i} \, z^{rac{t}{\hbar}} \, e^{-rac{1}{\hbar}S(z)} \,, \qquad S(z) = -uz + rac{z^{n+1}}{n+1} \,.$$

This integral satisfies the following Ward identity

$$\int_{\gamma} \frac{dz}{2\pi i} \left(\frac{t}{z} + u - z^n \right) z^{\frac{t}{\hbar}} e^{-\frac{1}{\hbar}S(z)} = 0$$

that leads to the quantum curve

$$\widehat{A} = t + \widehat{v} \left(\widehat{u} - \widehat{v}^n \right) .$$

In the special case n=1 this reproduces the quantum curve of the c=1 model:

$$\widehat{A} = t + \widehat{v}\widehat{u}$$

where we used the freedom of shifting u by an arbitraty function of v to implement a change of polarization $\hat{u} \to \hat{u} + \hat{v}$, cf. section 2.3. (Note that this shift does not affect the commutation relations of \hat{u} and \hat{v} .) Another convenient choice of polarization is implemented by a canonical transformation

$$\widehat{u} \to \frac{1}{\sqrt{2}} (\widehat{u} - \widehat{v}) , \qquad \widehat{v} \to \frac{1}{\sqrt{2}} (\widehat{u} + \widehat{v})$$

and leads to a perhaps more familiar representation of the quantum curve for the c=1 model:

$$\widehat{A} = (\widehat{u} + \widehat{v})(\widehat{u} - \widehat{v}) + 2t = \widehat{u}^2 - \widehat{v}^2 + 2t + \hbar. \tag{5.1}$$

In what follows we consider this last form of the quantum curve. Note, in this case the underlying classical curve is embedded in $\mathbb{C} \times \mathbb{C}$ by the equation

$$A(u,v) = u^2 - v^2 + 2t = 0, (5.2)$$

and has two branches $v^{(\alpha)}$ labeled by $\alpha = \pm$,

$$v^{(\pm)}(u) = \pm \sqrt{u^2 + 2t} \,. \tag{5.3}$$

These branches are mapped to each other by a Galois transformation

$$v \to -v$$

that does not change the form of the curve (5.2). We also note that

$$v' = \frac{dv}{du} = -\frac{\partial_u A(u, v)}{\partial_v A(u, v)} = \frac{u}{v}.$$
 (5.4)

The solution of the c=1 model is well known. In particular, the associated closed string free energies, for $g \geq 2$, are given by

$$F_g = \frac{B_{2g}}{2g(2g-2)} \frac{1}{t^{2g-2}}. (5.5)$$

Below we reexamine this model in the new formalism, in particular from the viewpoint of open (rather than closed) string invariants. Since the quantum curve (5.1) has only the first order quantum correction $\widehat{A}_1 = 1$, we start by verifying that it is indeed correctly reproduced by the annulus amplitude (2.5) in our formalism. Then, we follow the strategy employed in the previous section and show that higher order amplitudes S_k , determined by the quantum curve equation, agree with those given by the topological recursion. Equivalently, this guarantees that, had we computed S_k first by applying the topological recursion to the classical curve (5.2) and then determined the quantum curve using the hierarchy (2.26), we would indeed find \widehat{A} given in (5.1).

5.1 Differential hierarchy

The differential hierarchy (2.26) starts with the equation which, as usual, specifies the disk amplitude; integrating (5.3) we find that it takes the form

$$S_0 = \pm \left(\frac{1}{2}u\sqrt{u^2 + 2t} + t\log(u + \sqrt{u^2 + 2t})\right). \tag{5.6}$$

The second equation in the differential hierarchy (2.29) implies that

$$S_1' = \frac{A_1 - v'}{2v} = \frac{A_1 v - u}{2v^2}, \tag{5.7}$$

with $A_1 = 1$. The first (and the only) quantum correction $A_1 = 1$ follows directly from (5.1) as well as from the annulus amplitude which we compute below in (5.10).

To find the higher order amplitudes S_k we take advantage of the fact that all higher order corrections to the quantum curve (5.1) vanish. Therefore, using the fact that the first correction $A_1 = 1$ is annihilated by all $\mathfrak{D}_{r>0}$, all higher order equations in the hierarchy (2.26) take a simple form $\mathfrak{D}_n A = 0$. Moreover, noting that the classical curve is quadratic in v, the hierarchy of differential equations reduces to

$$0 = S_2' \partial_v A + \frac{1}{2} ((S_1')^2 + S_1'') \partial_v^2 A,$$

$$0 = S_3' \partial_v A + \left(\frac{S_2''}{2} + S_1' S_2' \right) \partial_v^2 A,$$

$$0 = S_4' \partial_v A + \frac{1}{2} ((S_2')^2 + S_3'' + 2S_1' S_3') \partial_v^2 A,$$

$$\vdots$$

and solving these equations we get

$$S'_{1} = \frac{v - u}{2v^{2}},$$

$$S'_{2} = \frac{-5u^{2} + 4uv + v^{2}}{8v^{5}},$$

$$S'_{3} = -\frac{(u - v)(3u - v)(2u + v)}{16v^{8}},$$

$$S'_{4} = -\frac{(u - v)(1105u^{3} + 145u^{2}v - 389uv^{2} - 21v^{3})}{128v^{11}}.$$
(5.8)

We stress that given here are global solutions; in order to restrict to a particular branch one needs to substitute $v = v^{(\pm)}$ using (5.3). Making such a choice of branch and expanding in u we find

$$S'_{1,\pm} = \pm \frac{1}{2\sqrt{2t}} - \frac{u}{4t} \mp \frac{u^2}{4(2t)^{3/2}} + \frac{u^3}{8t^2} \pm \frac{3u^4}{16(2t)^{5/2}} - \frac{u^5}{16t^3} + \dots$$

$$S'_{2,\pm} = \pm \frac{1}{8(2t)^{3/2}} + \frac{u}{8t^2} \mp \frac{13u^2}{16(2t)^{5/2}} - \frac{u^3}{8t^3} \pm \frac{115u^4}{64(2t)^{7/2}} + \frac{3u^5}{32t^4} + \dots$$

$$S'_{3,\pm} = \mp \frac{5}{16(2t)^{5/2}} + \frac{5u}{64t^3} \pm \frac{75u^2}{32(2t)^{7/2}} - \frac{15u^3}{64t^4} \mp \frac{875u^4}{128(2t)^{9/2}} + \frac{45u^5}{128t^5} + \dots$$

$$S'_{4,\pm} = \mp \frac{21}{128(2t)^{7/2}} - \frac{23u}{128t^4} \pm \frac{1215u^2}{256(2t)^{9/2}} + \frac{19u^3}{32t^5} \mp \frac{29387u^4}{1024(2t)^{11/2}} - \frac{265u^5}{256t^6} + \dots$$

Integrating these results term by term gives the u expansion of S_k . One can also find the global representation of S_k in terms of u and v using the integral (4.10) and the result (5.4); we determine such a global representation below.

5.2 Topological recursion

Now we show how the above results can be reproduced using the topological recursion. The curve (5.2) can be parametrized as

$$\begin{cases} u(p) = 2pt - \frac{1}{4p} \\ v(p) = 2pt + \frac{1}{4p} \end{cases}$$
 (5.9)

Note, this implies that a local parameter p can be expressed as

$$p = \frac{u+v}{4t}.$$

Having fixed the parametrization, we can compute the annulus amplitude (2.5) and find that its derivative in this case is

$$S_1' = \frac{v - u}{2v^2} \,. \tag{5.10}$$

Comparing this with (5.7) we confirm that the first quantum correction to the A-polynomial indeed reads

$$A_1 = 1$$
,

in complete agreement with (5.1).

The other ingredients of the topological recursion are as follows. There are two branch points $du(p_*) = 0$ at

$$p_* = \pm \frac{i}{2\sqrt{2t}} \,. \tag{5.11}$$

Conveniently, there is a global expression for the conjugate point

$$\overline{p} = -\frac{1}{8tp}, \qquad (5.12)$$

and the recursion kernel reads

$$K(q,z) = \frac{4q^3}{(1 - 8q^2t)(q - z)(1 - 8qtz)}. (5.13)$$

The correlators contributing to (2.7) take form

$$W_1^1(p) = \frac{64p^3t}{(1+8p^2t)^4},$$

$$\begin{split} W_1^2(p) &= \frac{86016t(p^7 - 24p^9t + 64p^{11}t^2)}{(1 + 8p^2t)^{10}} \,, \\ W_1^3(p) &= \frac{2883584p^{11}t(135 - 8784p^2t + 133376p^4t^2 - 562176p^6t^3 + 552960p^8t^4)}{(1 + 8p^2t)^{16}} \,, \end{split}$$

and so on. Hence, using (2.7) we get the global representation

$$S_2 = \frac{2t(2t - 9(u+v)^2)}{6(2t + (u+v)^2)^3}, \qquad S_3 = \frac{20t(u+v)^4(2t - (u+v)^2)}{(2t + (u+v)^2)^6},$$

and derivatives of these functions with respect to u indeed agree with our earlier results (5.8). Therefore, the results of the topological recursion are in excellent agreement with (5.1). Again, had we not known the quantum curve to start with, we could reverse the order of the computation and from the knowledge of the coefficients S_k determine

$$\widehat{A} = u^2 - (\hbar \partial_u)^2 + 2t + \hbar. \tag{5.14}$$

Finally, we illustrate the factorization property (2.39) of the quantum curve in p-polarization. In this polarization, the curve (5.1) gives rise to first order differential operators $(\hbar \partial_p \mp \frac{(1+8tp^2)^2}{16p^3})$ which (to the leading order in \hbar) annihilate the two branches of the partition function:

$$Z^{(\alpha)} = e^{\pm \frac{1}{\hbar} \left(-\frac{1}{32p^2} + 2t^2 p^2 + t \log p \right)} \left(1 + \mathcal{O}(\hbar) \right).$$

After substituting p = (u + v)/4t and v given by (5.3) we indeed reproduce the leading behavior (5.6).

Let us also mention that from W_1^2 and W_1^3 computed here one can determine the "closed string" free energies (2.22). This computation reveals that

$$F_2 = -\frac{1}{240t^2}, \qquad F_3 = \frac{1}{1008t^4}$$

in excellent agreement with the expected result (5.5), thereby, providing yet another nice check of the topological recursion formalism.

6 Tetrahedron or framed \mathbb{C}^3

In this section we consider quantization of a classical curve that plays a very important role simultaneously in two different areas: in low-dimensional topology and in topological string theory.

One of the problems in low-dimensional topology is to associate quantum group invariants to 3-manifolds (possibly with boundary). Topological string theory, on the other hand, computes various enumerative invariants of Calabi-Yau 3-folds (possibly with extra branes). In both cases, the computation is usually done by decomposing a 3-manifold (resp. a Calabi-Yau 3-fold) into elementary pieces, for which the invariants are readily available. As basic building blocks, one can take e.g. tetrahedra and patches of \mathbb{C}^3 , respectively.

Indeed, just like 3-manifolds can be built out of tetrahedra, Calabi-Yau 3-folds can be constructed by gluing local patches of the \mathbb{C}^3 geometry. For this reason, a tetrahedron might be called the "simplest 3-manifold," whereas \mathbb{C}^3 might be called "the simplest Calabi-Yau."

Furthermore, in both cases the invariants associated to these basic building blocks involve dilogarithm functions (classical and quantum). In quantum topology, the quantum dilogarithm is the SL(2) invariant associated to an ideal tetrahedron, from which one can construct partition function of SL(2) Chern-Simons theory on a generic 3-manifold [12, 26]. Similarly, the partition function of a local toric Calabi-Yau 3-fold (with branes) can be computed by gluing several copies of the *topological vertex* associated to each \mathbb{C}^3 patch [49] and, in the most basic case, the answer reduces to the quantum dilogarithm function.

As in many other examples discussed in this paper, the exact solution to both of these problems is determined by a quantization of a classical algebraic curve. The complex curve associated to an ideal tetrahedron is simply the zero locus of the A-polynomial A(x,y) = 1 + x + y, cf. section 3. In topological string theory, this is the mirror curve for the \mathbb{C}^3 geometry. More precisely, there is a whole family of such curves labeled by the so-called framing parameter f, such that²⁷

$$A(x,y) = 1 + y + xy^f, (6.1)$$

where $x, y \in \mathbb{C}^*$ and, as usual, $x = e^u$ and $y = e^v$. The curve (6.1) can be visualized by thickening the edges of the toric diagram of \mathbb{C}^3 , as shown in figure 3. Various choices of framing are related by symplectic transformations $(x, y) \mapsto (xy^f, y)$, under which closed string amplitudes F_g are invariant, while W_n^g and S_k transform as discussed in section 2.3.

For integer values of f, the curve (6.1) is an f-sheeted cover of the x-plane. There are various possible choice of parametrization of this curve, which can be related by Galois transformations. In following subsections, we find the corresponding quantum curves from several perspectives. First, in subsection 6.1, we choose one very natural parametrization and determine the corresponding quantum curve for arbitrary f. Then, in subsection 6.2 we set f=2 and demonstrate how the form of the quantum curve changes under a change of parametrization. Finally, in subsection 6.3, we discuss some special choices of framing, f=0 and f=1, for which the topological recursion cannot be applied directly, but the answer can nevertheless be obtained by treating f as a continuous parameter and considering limits of our results for generic f.

6.1 General framing

We wish to find a quantum version of the curve defined by the zero locus of (6.1),

$$C: 1 + y + xy^f = 0. (6.2)$$

²⁷One can invert the curve equation [15, 50] to find the expansion $y(x) = -1 + \sum_{k=1}^{\infty} (-1)^{k(f+1)} \frac{(-kf+k-2)!}{(-kf-1)!k!} x^k$ (where the factorial function with negative argument is understood as the appropriate Γ-function).

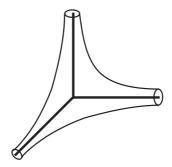


Figure 3. Mirror curve for \mathbb{C}^3 geometry.

As we explained earlier, the answer depends on the choice of parametrization. Here we make the most convenient choice

$$\begin{cases} u(p) = \log \frac{-1-p}{p^f} \\ v(p) = \log p \end{cases}$$

$$(6.3)$$

such that x(p) and y(p) are rational functions. As one can easily verify, these rational functions have trivial tame symbols (2.50) at all points $p \in \mathcal{C}$, which means [51] that our K-theory criterion (2.51) is automatically satisfied and the curve (6.2) should be quantizable for all values of f.

In fact, we can immediately make a prediction for what the form of the quantum curve should be, by writing the classical curve (6.1) in the form A(x,y) = x + P(y), with $P(y) = (1+y)y^{-f}$. This is the same form as we considered in (3.17), and the parametrization (6.3) is consistent with the one in (3.18). Therefore, (3.20) implies that the quantization of (6.1) is

$$\widehat{A} = 1 + q^{-1/2}\widehat{y} + q^{(f+1)/2}\widehat{x}\widehat{y}^f$$
. (6.4)

This result, however, is based only on the first quantum correction (2.5) and the assumption that all higher-other corrections can be summed up into factors of q. Now we wish to show that this is indeed the case by a direct analysis of the higher order corrections.

Our first task is to determine the subleading terms S_n in the wave-function (1.11) associated to the curve (6.2). In order to use the topological recursion, we first need to find the branch points. Solving the equation (2.8) we find a single branch point at

$$x_* = -\frac{f^f}{(1-f)^{1-f}}, y_* = p_* = \frac{f}{1-f}.$$
 (6.5)

Note, this result is our first hint that special values of framing f = 0, 1 require extra care: one can not simply set f = 0 or f = 1 from the start since for those values (6.5) gives $y_* \notin \mathbb{C}^*$. In these exceptional cases, our strategy will be to carry out all computations with f generic, and then set f = 0 or f = 1 only in the final expressions.

The next ingredient we need is the location of the conjugate point \bar{p} introduced in (2.9). For the above curve, the value of \bar{p} cannot be found in closed form. However, if we write

$$p = p_* + r \,, \tag{6.6}$$

we can find the conjugate point as a power series expansion in a local coordinate r

$$\overline{p} = p_* - r + \frac{2(1 - f^2)r^2}{3f} - \frac{4(1 - f^2)^2r^3}{9f^2} + \frac{2(1 - f)^3(22 + 57f + 57f^2 + 22f^3)r^4}{135f^3} + \mathcal{O}(r^5).$$

The remaining ingredients of the recursion are the following. Because the curve (6.2) has genus zero, the Bergman kernel is given by a simple formula (2.11). We also find ω and $dE_q(p)$ and hence determine the recursion kernel (2.12). Using local coordinates q and r centered at the branch point (6.6), the recursion kernel has a q-expansion that starts with

$$K(q,r) = \frac{f^2}{2(1-f)^4 r^2 q} + \frac{f(1+f)}{2(1-f)^3 r^2} + \frac{f(2f^2 r(-1+2r) + 2r(1+2r) + f(3-8r^2)) q}{6(1-f)^4 r^4} + \mathcal{O}(q^2).$$

Even though we do not make much use of the anti-derivative, we mention that it can be found in the exact form,

$$S_0(r) = -\frac{f}{2}\log\left(r + \frac{f}{1-f}\right)^2 + \log\left(r + \frac{f}{1-f}\right)\log\left(\frac{1 + (1-f)r}{1-f}\right) + \text{Li}_2\left(\frac{f + (1-f)r}{-1+f}\right),$$

expressed in a local coordinate r, cf. (6.6).

Using all these ingredients, the topological recursion leads to the following results for the amplitudes (2.7):

$$S_{2} = -\frac{f^{2}(-3 + (-1+f)f) + (-1+f)f(3 + f(-3+2f))y + (-1+f)^{4}y^{2}}{24(-1+f)(f + (-1+f)y)^{3}},$$

$$S_{3} = \frac{fy(1+y)(-2+8f^{2} - (-1+f)(1+y)(2-2y+f(2+7y+f(2-7y+2f(1+y)))))}{48(f + (-1+f)y)^{6}},$$

and so on. We again stress that we obtain these amplitudes in a closed form, defined globally on the curve. Now, in turn, we can apply the hierarchy of equations (2.26) to determine corrections \widehat{A}_k to the curve (6.1). To this end, we also need the following derivatives

$$\frac{dy}{dx} = -\frac{y^{1+f}}{y + fxy^f},$$

$$\frac{d^2y}{dx^2} = \frac{fy^{(1+2f)}(2y + (1+f)xy^f)}{(y+fxy^f)^3},$$

etc. Substituting the leading (2.4) and the subleading (2.5) terms

$$x\partial_x S_0 = \log y$$
,

$$S_1 = -\frac{1}{2}\log \frac{y - f - fy}{y(y+1)}$$
,

into the hierarchy (2.26) we find the first few quantum corrections

$$\widehat{A}_1 = -\frac{1}{2}(1 + f + 2\widehat{y} + f\widehat{y}),$$

$$\widehat{A}_2 = \frac{1}{8} ((1+f)^2 + (2+f)^2 \widehat{y}),$$

$$\widehat{A}_3 = -\frac{1}{48} ((1+f)^3 + (2+f)^3 \widehat{y}).$$

These corrections clearly arise from the \hbar -expansion of $e^{-(f+1)\hbar/2} + e^{-(1+f/2)\hbar}y + xy^f$. Equivalently, choosing a slightly different overall normalization constant, the quantum curve reads

$$\widehat{A} = 1 + q^{-1/2} \widehat{y} + q^{(f+1)/2} \widehat{x} \widehat{y}^f$$

in perfect agreement with the original prediction (6.4).

Let us mention that one can also compute from the topological recursion the coefficients F_g defined in (2.22). As shown in [50], for the mirror \mathbb{C}^3 curve this leads to the \hbar -expansion of the square root of the MacMahon function, in agreement with the closed topological string free energy. For more complicated toric manifolds (like generalized conifolds analyzed in section 7) the corresponding constant contributions to the (closed) partition functions turn out to be given by multiplicities of the MacMahon function. They are also reproduced by the topological recursion computation, which in this case can be interpreted in terms of a pant decomposition of the mirror curve, and mirrors A-model localization computation [50].

We can also demonstrate that the form of the above quantum curve is consistent with, and annihilates the B-brane partition function in the topological string theory, if conventions are adjusted appropriately. The B-brane partition function, in arbitrary framing f, in the topological vertex formalism, can be represented as²⁸

$$\psi_{f}(x \, q^{f}) := \sum_{\mu} (-1)^{f|\mu|} e^{\frac{f}{2}\hbar\kappa(\mu^{t})} s_{\mu^{t}}(x \, q^{f}) \, C_{\phi\phi\mu}(e^{\hbar}, e^{\hbar})$$

$$= \sum_{\mu=0}^{\infty} \frac{(-1)^{(f+1)\mu} e^{\frac{f}{2}\hbar\mu(\mu-1)} e^{\hbar\mu(f+1/2)} x^{\mu}}{(1-e^{\hbar})\cdots(1-e^{\mu\hbar})} = \sum_{\mu=0}^{\infty} \frac{(-1)^{(f+1)\mu} q^{\frac{\mu}{2} + \frac{f}{2}\mu(\mu+1)} x^{\mu}}{(1-q)\cdots(1-q^{\mu})}, \quad (6.7)$$

where $|\mu|$ is the total number of boxes in the partition μ . As the Schur function $s_{\mu t}$ with a single argument forces partitions involved to be effectively one-dimensional, in the second line we changed the domain of summation to integers. Also note that a general expression

$$\kappa(\mu) = |\mu| + \sum_{i} (\mu_i^2 - 2i\mu_i)$$
(6.8)

in our case gives

$$\kappa(\mu) = \mu + \sum_{i=1}^{\mu} (1 - 2i) = -\mu(\mu - 1)$$
(6.9)

$$\langle \operatorname{Tr} U^m \rangle = \frac{[m + fm - 1]!}{m[fm]![m]!},$$

where $[x] = q^{x/2} - q^{-x/2}$ is the q-number. Notice that for f = 0 it reduces to $\frac{1}{m[m]}$, which is the answer for zero framing leading to the dilogarithm. We do not know a product formula for

$$\sum_{m=1}^{\infty} \frac{[m+fm-1]!}{m[fm]![m]!} x^{m} .$$

²⁸We shifted the argument x by q^f to match our conventions with the topological vertex ones. Also note, that for framing f, one has

and $\kappa(\mu^t) = \mu(\mu - 1)$. The function ψ_f can be interpreted as a framed invariant of the unknot on the three-sphere. Let us now write $\psi_f(x q^f) = \sum_{\mu=0}^{\infty} a_{\mu}$, with

$$a_{\mu} = \frac{(-1)^{(f+1)\mu} q^{\frac{\mu}{2} + \frac{f}{2}\mu(\mu+1)} x^{\mu}}{(1-q)\cdots(1-q^{\mu})}.$$
 (6.10)

Then,

$$\frac{a_{\mu+1}}{a_{\mu}} = -x \frac{(-1)^f q^{\frac{1}{2} + f(\mu+1)}}{(1 - q^{\mu+1})}, \tag{6.11}$$

so that

$$(1 - q^{\mu+1})a_{\mu+1} = -x(-1)^f q^{\frac{1}{2} + f(\mu+1)} a_{\mu}$$
(6.12)

Summing over μ , we get

$$\left(1 - \widehat{y} + q^{f+1/2}\widehat{x}(-\widehat{y})^f\right)\psi_f(x\,q^f) = 0.$$

As we stressed before, there is a freedom of shifting the subleading S_1 term in the partition function by a linear term in u. To match to our conventions we define $Z_f(x) = x^{1/2}\psi_f(x\,q^f)$, and commuting the additional $x^{1/2}$ in the above equation we find that

$$\left(1 + q^{-1/2}(-\widehat{y}) + q^{(f+1)/2}\widehat{x}(-\widehat{y})^f\right) Z_f(x) = 0.$$

Therefore, up to a sign of \hat{y} which also is a matter of convention, we reproduce the quantum curve which we found in (6.4) in our formalism.

6.2 Framing f = 2

So far we discussed mirror curve for \mathbb{C}^3 geometry in an arbitrary framing f, but with a special choice of parametrization. Now we do roughly the opposite, and discuss how the form of the quantum curve depends on the choice of parametrization, but with a particular choice of framing f = 2,

$$A(x,y) = 1 + y + xy^{2}. (6.13)$$

This curve has two branches $y^{(\alpha)}$ labeled by $\alpha = \pm$, such that

$$y^{(\pm)} = \frac{-1 \pm \sqrt{1 - 4x}}{2x} \,.$$

We note that these two branches are mapped to each other by the Galois transformation

$$x \mapsto x, \qquad y \mapsto \frac{1}{xy} \tag{6.14}$$

that preserves the form of the curve (6.13). From the equation of the curve we also have

$$\frac{dy}{dx} = -\frac{A_x}{A_y} = -\frac{y^2}{1+2xy},$$

$$\frac{d^2y}{dx^2} = 2\frac{A_x A_{xy}}{A_y^2} - \frac{A_{xx}}{A_y} - \frac{A_x^2 A_{yy}}{A_y^3} = \frac{2y^3(2+3xy)}{(1+2xy)^3},$$

$$\frac{d^3y}{dx^3} = -\frac{6y^4(5+14xy+10x^2y^2)}{(1+2xy)^5}.$$
(6.15)

6.2.1 Topological recursion

Let us apply the topological recursion to the curve (6.13). We will consider two different parametrizations related by the symplectic transformation (6.14). The first parametrization which we consider is the natural one

$$\begin{cases} u(p) = \log x(p) = \log \frac{-1-p}{p^2} \\ v(p) = \log y(p) = \log p \end{cases}$$

$$(6.16)$$

It leads to a single branch point $dx(p_*) = 0$ with $p_* = -2$. The conjugate of a point p is

$$\overline{p} = -\frac{p}{1+p} \,.$$

The recursion kernel (2.12) and the anti-derivative (2.4) can be found in the closed form (here we use a local parameters q, r, defined such that $p = p_* + q$):

$$K(q,r) = \frac{(2-q)^2(q-1)}{2(q^2(-1+r)+r^2-qr^2)\log(1-q)},$$

$$S_0(q) = \log(q-2)\log\left(\frac{q-1}{q-2}\right) + \text{Li}_2(2-q).$$

Computing the annulus amplitude and solving the topological hierarchy we find

$$S_{1} = -\frac{1}{2} \log \frac{2+y}{xy^{3}},$$

$$S_{2} = \frac{4-10y-y^{2}}{24(2+y)^{3}},$$

$$S_{3} = -\frac{5y^{2}(1+y)}{4(2+y)^{6}},$$

$$S_{4} = \frac{y(1+y)(4096+y(8448+y(-22592+y(-25344+y(5122+y(162+7y))))))}{5760(2+y)^{9}}.$$
(6.17)

Computing derivatives and using the results (6.15), we get

$$S'_{1} = \frac{1}{2} - \frac{xy(3+y)}{(2+y)(1+2xy)},$$

$$S'_{2} = -\frac{xy^{2}(-32+16y+y^{2})}{24(2+y)^{4}(1+2xy)},$$

$$S'_{3} = -\frac{(5xy^{3}(-4-2y+3y^{2})}{4(2+y)^{7}(1+2xy)},$$

$$S'_{4} = -\frac{xy^{2}(8192+17408y-172672y^{2}-298624y^{3}+37460y^{4}+144296y^{5}-13486y^{6}-226y^{7}-7y^{8})}{5760(2+y)^{10}(1+2xy)}.$$
(6.18)

Now, let us consider another parametrization, which is related to (6.16) by the transformation $y \to (xy)^{-1}$ given in (6.14), so that

$$\begin{cases} u(p) = \log x(p) = \log \frac{-1-p}{p^2} \\ v(p) = \log y(p) = \log \frac{-p}{p+1} \end{cases}$$
 (6.19)

In this parametrization the equation (6.13) is also satisfied. Since we did not redefine x, the expressions for the branch point $p_* = -2$ and for the conjugate $\bar{p} = -p/(1+p)$ of a point p are still the same as in the previous parametrization. The recursion kernel and the anti-derivative in the present case read (again, using local coordinates q and r vanishing at the branch point):

$$K(q,r) = \frac{(2-q)^2(1-q)}{2(q^2(-1+r)+r^2-qr^2)\log(1-q)},$$

$$S_0(q) = -(\log(q-2))^2 + \frac{1}{2}\log(q-1)\log\left(\frac{(q-2)^2}{q-1}\right) - \text{Li}_2(2-q).$$

Using the new parametrization we compute the annulus amplitude and solve topological hierarchy to find

$$S_{1} = -\frac{1}{2} \log \frac{-(1+y)^{2}(2+y)}{xy^{3}},$$

$$S_{2} = -\frac{(1+y)(4+18y+13y^{2})}{24(2+y)^{3}},$$

$$S_{3} = -\frac{5y^{2}(1+y)^{3}}{4(2+y)^{6}},$$

$$S_{4} = \frac{y(1+y)(4096+y(16128+y(-3392+y(-67584+y(-77438+13y(-1686+259y))))))}{5760(2+y)^{9}}.$$
(6.20)

Finally, computing derivatives we get

$$S'_{1} = -\frac{xy(3+2y)}{(2+3y+y^{2})(1+2xy)},$$

$$S'_{2} = \frac{xy^{2}(32+80y+47y^{2})}{24(2+y)^{4}(1+2xy)},$$

$$S'_{3} = \frac{5xy^{3}(1+y)^{2}(4+6y-y^{2})}{4(2+y)^{7}(1+2xy)},$$

$$S'_{4} = \frac{xy^{2}f_{4}(x,y)}{5760(2+y)^{10}(1+2xy)},$$
where $f_{4}(x,y) = -8192 - 48128y + 65152y^{2} + 644224y^{3} + 1095340y^{4} + +612184y^{5} - 38354y^{6} - 90974y^{7} + 3367y^{8}.$

$$(6.21)$$

Not surprisingly, the perturbative coefficients (6.17) and (6.20) are different in two different parametrizations that we have considered. However, one can immediately check that they are, in fact, related by the transformation (6.14). Therefore, as expected, the entire partition function Z also enjoys the action of (6.14).

6.2.2 Quantum curves

Once we found the coefficients S'_k of the perturbative expansion, we can plug our results into the hierarchy (2.26) to produce the quantum corrections \widehat{A}_k and, hence, the entire quantum curve \widehat{A} . As usual, we start with the leading term

$$S_0' = \log y, \tag{6.22}$$

which is the same in both parametrizations, and then use higher order amplitudes computed above. We start with the first parametrization (6.16), in which the derivatives of S_k summarized in (6.18). From the hierarchy of equations (2.26) we get

$$\widehat{A}_{1} = -\left(\frac{S_{0}''}{2}\partial_{v}^{2} + S_{1}'\partial_{v}\right)A_{0} = -\frac{3}{2} - 2\widehat{y},$$

$$\widehat{A}_{2} = \frac{9}{8} + 2\widehat{y},$$

$$\widehat{A}_{3} = -\frac{9}{16} - \frac{4}{3}\widehat{y}.$$

These coefficients arise from the \hbar -expansion of $e^{-3\hbar/2} + e^{-2\hbar}\hat{y} + \hat{x}\hat{y}^2$ and, therefore, up to an overall normalization, the quantum curve (1.6) in this case reads

$$\widehat{A}(\widehat{x}, \widehat{y}) = 1 + q^{-1/2}\widehat{y} + q^{3/2}\widehat{x}\widehat{y}^2,$$
(6.23)

in agreement with (6.4) for f = 2.

We can also consider the second parametrization (6.19). The leading term S'_0 is the same as (6.22), and the higher order perturbative corrections are given by (6.21). This time, the hierarchy (2.26) leads to

$$\hat{A}_{1} = -\frac{3}{2} - \hat{y},$$

$$\hat{A}_{2} = \frac{9}{8} + \frac{\hat{y}}{2},$$

$$\hat{A}_{3} = -\frac{9}{16} - \frac{\hat{y}}{6}.$$

These terms (up to an overall normalization) arise from the expansion of the quantum curve

$$\widehat{A}(\widehat{x}, \widehat{y}) = 1 + q^{1/2}\widehat{y} + q^{3/2}\widehat{x}\widehat{y}^2,$$
(6.24)

which is different from (6.23).

Finally, the present example gives us a good opportunity to illustrate how the factorization (2.39) works for curves in $\mathbb{C}^* \times \mathbb{C}^*$. Indeed, it is easy to see that to the leading order in \hbar the quantum curve factorizes as

$$\widehat{A} = 1 + \widehat{w} - \frac{p+1}{p^2} \widehat{w}^2 + \mathcal{O}(\hbar) = (p - \widehat{w})(p + (p+1)\widehat{w}) + \mathcal{O}(\hbar), \qquad (6.25)$$

where we used (6.16) and also introduced $\widehat{w} = e^{-\frac{p(p+1)}{p+2}\hbar\partial_p}$. In this factorized expression, the first factor $(p-\widehat{w})$ annihilates the wave function

$$Z = e^{-\frac{1}{\hbar} \int dp \frac{p+2}{p(p+1)} \log p} \left(1 + \mathcal{O}(\hbar) \right) = e^{\frac{1}{\hbar} \left(\text{Li}_2(-p) + \log p \cdot \log(1+p^{-1}) \right)} \left(1 + \mathcal{O}(\hbar) \right).$$

The exponent here indeed reproduces the leading order term in the partition function, $S_0 = \int v(p)du(p)$, in the parametrization (6.16). On the other hand, from the second factor $p + (p+1)\widehat{w}$ in (6.25) one finds S_0 in the second parametrization (6.19).

6.3 Framing f = 0, 1

In the preceding subsections, we found the quantum curves for a tetrahedron (or \mathbb{C}^3) model with a generic framing, and also analyzed in excruciating detail the case f=2. The situation becomes more delicate for special values of framing f=0,1 because in these cases the branch point (6.5) escapes "to infinity" and the topological recursion can no longer be directly applied. However, as also stressed in [50], one can still obtain meaningful results by treating f as a continuous parameter, and taking the limit $f \to 0, 1$ in the end of the computation.

Let us analyze the case f = 0 from this viewpoint first. From the general result (6.4) we conclude that for f = 0 the quantum curve should take the form

$$\widehat{A}_{f=0} = 1 + q^{-1/2}\widehat{y} + q^{1/2}\widehat{x}. \tag{6.26}$$

The partition function Z associated to this operator is given by a version of the quantum dilogarithm (B.1) and can be written as

$$Z_{f=0} = c \cdot x^{1/2} \psi(-x) , \qquad (6.27)$$

where c is some multiplicative factor which is not fixed by the q-difference equation (1.10). This form of the partition function follows from the application of the differential hierarchy (2.26) to the quantum curve (6.26), or can be seen directly as follows. Assuming that the constant normalization factor c contains $\prod_k (-1) = (-1)^{\zeta(0)}$ and changing the signs in each factor of the product (B.1) we see that

$$\widehat{y}Z_{f=0} = q^{1/2}x^{1/2} \prod_{k=1}^{\infty} \frac{1}{-1 - xq^{k+1/2}} = q^{1/2}(-1 - xq^{1/2})Z_{f=0}, \qquad (6.28)$$

which is equivalent to the statement $\widehat{A}_{f=0}Z_{f=0}=0$.

Now, let us compare the perturbative \hbar -expansion of the partition function (6.27) with what one might find from the topological recursion. The leading term is

$$S_0 = \int \frac{\log(-1-x)}{x} dx = i\pi \log x - \text{Li}_2(-x),$$

where the dilogarithm properly reproduces the leading term in (B.1). The next, subleading contribution given by the annulus amplitudes is

$$S_1 = \frac{i\pi}{2} + \frac{1}{2}\log x \,,$$

and, again, it reproduces the corresponding factor $x^{1/2}$ in (6.27). The higher order terms S_k arise from the topological recursion as follows. First, notice that all W_n^g with $n \neq 1$ vanish for f = 0. This immediately implies that all $S_{2k+1} = 0$ because only W_n^g with even values of n contribute to S_{2k+1} . On the other hand, the correlators with n = 1, which remain non-zero in the $f \to 0$ limit, read

$$W_1^1(p) = \frac{1}{24p^2} \,,$$

$$W_1^2(p) = -\frac{7(6+6p+p^2)}{5760p^4},$$

$$W_1^3(p) = \frac{31(120+240p+150p^2+30p^3+p^4)}{967680p^6}.$$

Integrating these correlators (and including an appropriate integration constant in S_2) we find the following functions of x,

$$S_2 = \frac{1}{24} \text{Li}_0(-x) ,$$

$$S_4 = -\frac{7}{5760} \text{Li}_{-2}(-x) ,$$

$$S_4 = -\frac{31}{967680} \text{Li}_{-4}(-x) ,$$

which, as expected, agree with the expansion (B.2). In topological string theory, this partition function represents a B-brane amplitude in the \mathbb{C}^3 geometry.

In the second special limit, $f \to 1$, the situation is a little more subtle due to the divergence of the correlators W_{2k}^g . This, however, does not affect the leading terms S_0 and S_1 which still can be computed by direct methods. The higher-order terms, on the other hand, can be obtained from the hierarchy of equations (2.26) applied to the quantum curve (6.4) with f = 1:

$$\widehat{A}_{f=1} = 1 + q^{-1/2}\widehat{y} + q\widehat{x}\widehat{y}. \tag{6.29}$$

From the topological string point of view, this choice of framing corresponds to an anti-B-brane, whose partition function should be roughly the inverse of that for a B-brane. Curiously, however, the hierarchy (2.26) applied to the above quantum curve reveals that the \hbar -expansion of the free energy contains not only polylogarithms of even order, but also polylogarithms of odd order. This expansion starts with

$$S_0 = \text{Li}_2(-x)$$
, $S_1 = \log x^{1/2} + \text{Li}_1(-x)$, $S_2 = \frac{11}{24}\text{Li}_0(-x)$, $S_3 = \frac{1}{8}\text{Li}_{-1}(-x)$,

and can be summed up to a generating function

$$Z_{f=1} = \frac{c \cdot x^{1/2}}{\psi(-x)} e^{\sum_{k=0}^{\infty} \frac{\hbar^k}{2^k k!} \operatorname{Li}_{1-k}(-x)} = \frac{c \cdot x^{1/2}}{\psi(-x)} e^{-\log(1+xe^{\hbar/2})} = c \cdot x^{1/2} \prod_{k=1}^{\infty} \left(1 + xe^{\hbar(k+1/2)}\right).$$

As a check of this result we make an observation analogous to (6.28):

$$\widehat{y}Z_{f=1} = q^{1/2}x^{1/2} \prod_{k=1}^{\infty} \left(-1 - xq^{k+3/2}\right) = q^{1/2} \frac{Z_{f=1}}{-1 - xq^{3/2}},$$

where we also identified the multiplicative factor c with $\prod_k (-1) = (-1)^{\zeta(0)}$. After multiplying both sides of this expression by the denominator $1 + xq^{3/2}$ we recover the quantum curve equation (6.29).

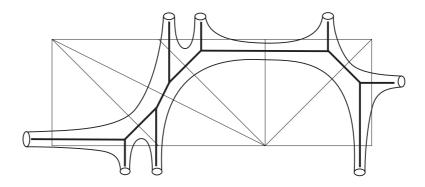


Figure 4. An example of mirror curve for a generalized conifold.

7 Conifold and generalizations

There is a large class of toric Calabi-Yau manifolds, known as the generalized conifolds, whose mirror curves have genus zero. They provide especially simple and attractive examples, for which the corresponding quantum curves can be easily determined using our technique. Toric diagrams for this class of manifolds arise from a triangulation of a "strip," as shown in figure 4. The corresponding mirror curves are always linear in one of the variables. Therefore, up to a coordinate change, they can be put in the form

$$A(x,y) = B(x) + yC(x)$$
. (7.1)

With a suitable choice of framing, B(x) and C(x) can be written in a simple product form $B(x) = \prod_i (1 + Q_i x)$ and $C(x) = \prod_j (1 + \widetilde{Q}_j x)$, where Q_i and \widetilde{Q}_j encode the Kähler parameters of the toric Calabi-Yau 3-fold. For this choice of framing the partition function of generalized conifolds is always a product of quantum dilogarithms, which can be easily recognized from the leading behavior

$$S_0 = \int \log y \frac{dx}{x} = \left(\sum_i \operatorname{Li}_2(-\widetilde{Q}_j x)\right) - \left(\sum_i \operatorname{Li}_2(-Q_i x)\right).$$

The higher-order \hbar -corrections complete the dilogarithms here to quantum dilogarithms in the full partition function, generalizing the expansion (B.2) in an obvious way. With this particularly nice choice of framing, it is also easy to extend the computation (6.28) to find corresponding quantum curves.

For general framing, however, a derivation of the quantum curve along these lines is by far non-obvious. It is this point where our results turn out to be very powerful and allow to determine quantum curves in any framing in a straightforward and systematic manner. Writing the equation (7.1) with x and y interchanged, as

$$A(x,y) = B(y) + xC(y), \qquad (7.2)$$

essentially represents the same toric geometry and the same algebraic curve. Equivalently, the curve A(x,y) = 0 can be described as the zero locus of (3.17) with P(y) = B(y)/C(y),

and from (3.20) we immediately obtain

$$\widehat{A} = B(q^{-1/2}\widehat{y}) + q^{1/2}\widehat{x} C(q^{1/2}\widehat{y}). \tag{7.3}$$

Because the latter choice of the generalized conifold equation (linear in x) differs from (7.1) by the exchange of x and y, the corresponding partition functions are related by a Fourier transform. In particular, we mentioned earlier that for a specific choice of framing²⁹ the partition function Z is built out of quantum dilogarithms. Since the quantum dilogarithm is self-similar under Fourier transform, it follows that the convolution of a product of quantum dilogarithms is again a product of quantum dilogarithms. Hence, the Fourier transform of the partition function should also be a product of quantum dilogarithms. This can be verified directly using the form of the quantum curve (7.3) and the hierarchy of equations (2.26).

As a check of our result (7.3), we note that for B(y) = 1 + y and $C(y) = y^f$ we get

$$\widehat{A}_{\mathbb{C}^3} = 1 + q^{-1/2}\widehat{y} + q^{(f+1)/2}\widehat{x}\widehat{y}^f$$

which correctly reproduces the quantum curve (6.4) of the \mathbb{C}^3 geometry discussed earlier in section 6. As another example one can consider an ordinary conifold, whose mirror curve in zero framing f = 0 reads

$$A_{f=0}(x,y) = 1 + x + y + Q\frac{x}{y},$$

where, as usual, Q is the (exponentiated) Kähler parameter. Similarly, for general value of framing f, the mirror curve of the conifold is given by the zero locus of a degree-f polynomial

$$A_f(x,y) = 1 + xy^f + y + Qxy^{f-1}, (7.4)$$

which is manifestly in the form (7.2) with B(y) = 1 + y and $C(y) = y^f + Qy^{f-1}$. Therefore, from (7.3) we conclude that the quantization of this A-polynomial is

$$\widehat{A}_f = 1 + q^{-1/2}\widehat{y} + q^{(f+1)/2}\widehat{x}\widehat{y}^f + Qq^{f/2}\widehat{x}\widehat{y}^{f-1}. \tag{7.5}$$

Another special choice of framing f = 2 leads to the quantum curve (7.11) which will be analyzed next to high order in topological recursion. Before we proceed to this example, however, let us remind the reader that a particular form of the quantum curve depends not only on the classical equation but also on the choice of parametrization, as discussed in sections 2.3 and 6.2, and as will be also discussed below. For example, the quantum curves (7.3), (7.5), and (7.11) all come from the choice of parametrization (3.18).

Quantum curves for generalized conifolds were also studied recently in [52, 53]. In particular, in [52] a different quantization of the classical curve A(x,y)=0 was related to the Nekrasov-Shatashvili limit [54] of the *refined* topological string partition function, where $\epsilon_1=0$ and $\epsilon_2=\hbar$ (see also [55]). In that framework, the classical curves for generalized conifolds and even more general examples are quantized³⁰ by simply replacing

²⁹In which B(x) and C(x) have a product form $B(x) = \prod_i (1 + Q_i x)$ and $C(x) = \prod_i (1 + \widetilde{Q}_i x)$.

 $^{^{30}}$ We thank Mina Aganagic and Robbert Dijkgraaf for clarifying discussions on this

x and y with \widehat{x} and \widehat{y} (where all q-factors in \widehat{A} can be absorbed in a normalization of \widehat{x} , \widehat{y} , or Kähler parameters). In particular, the new interesting phenomena where the numerical coefficients "split" into several powers of q, as in

$$A = 3x^5 + \dots \quad \leadsto \quad \widehat{A} = (q + q^3 + q^5)x^5 + \dots$$

or where completely new terms appear upon quantization (as in $\widehat{A} = (1 - q^3)x^3 + \ldots$) never happen in the framework of [52]. It is tempting to speculate that such phenomena — that one encounters e.g. in quantization of A-polynomials for some simple knots — can be accounted for by going from the Nekrasov-Shatashvili limit $\epsilon_1 = 0$, $\epsilon_2 = \hbar$ to the limit $\epsilon_1 = -\epsilon_2 = \hbar$.

7.1 Conifold in f = 2 framing

In this section we analyze the ordinary conifold, whose mirror curve is shown in figure 5. As in the case of \mathbb{C}^3 geometry, we wish to discuss a special choice of framing (namely, f=2) and study how a choice of parametrization affects the form of the quantum curve.

For f = 2, the conifold mirror curve (7.4) takes the form

$$A(x,y) \equiv A_{f=2}(x,y) = 1 + y + xy^2 + Qxy, \qquad (7.6)$$

and in the limit $Q \to 0$ reduces to the \mathbb{C}^3 mirror curve (6.13) in the same framing. In fact, the relation between these two models goes much further. For example, the curve defined by the zero locus of (7.6) has two branches $y^{(\alpha)}$ labeled by $\alpha = \pm$,

$$y^{(\pm)} = \frac{-1 - Qx \pm \sqrt{(1 + Qx)^2 - 4x}}{2x},$$
(7.7)

which, as in the \mathbb{C}^3 model, are exchanged by the Galois transformation (6.14):

$$(x,y) \mapsto \left(x, \frac{1}{xy}\right)$$
 (7.8)

From the equation of the curve we also find the following formulae

$$\frac{dy}{dx} = -\frac{A_x}{A_y} = -\frac{Qy + y^2}{1 + Qx + 2xy},$$

$$\frac{d^2y}{dx^2} = 2\frac{A_x A_{xy}}{A_y^2} - \frac{A_{xx}}{A_y} - \frac{A_x^2 A_{yy}}{A_y^3} = \frac{2y(Q+y)(Q+Q^2x + (2+3Qx)y + 3xy^2)}{(1+Qx+2xy)^3},$$

$$\frac{d^3y}{dx^3} = -\frac{6y(Q+y)}{(1+Qx+2xy)^5} \left(Q^2(1+Qx)^2 + Q(5+11Qx+6Q^2x^2)y + (5+21Qx+16Q^2x^2)y^2 + 2x(7+10Qx)y^3 + 10x^2y^4\right).$$

which will be useful to us later.

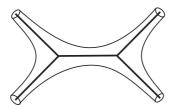


Figure 5. Mirror curve for the conifold geometry.

7.1.1 Topological recursion

The curve (7.6) is quadratic and, therefore, is a double cover of the x-plane. We introduce two parametrizations of this curve which, just like the two branches (7.7), are permuted by the Galois transformation (7.8).

The first parametrization is the obvious one

$$\begin{cases} u(p) = \log x(p) = \log \frac{-1-p}{p(p+Q)} \\ v(p) = \log y(p) = \log p \end{cases}$$

$$(7.10)$$

and is motivated by writing (7.6) in the form (3.17) with $P(y) = (1+y)/(Qy+y^2)$. Indeed, applying our general result (3.20) to this particular model we immediately obtain

$$\widehat{A} = 1 + q^{-1/2}\widehat{y} + q^{3/2}\widehat{x}\widehat{y}^2 + qQ\widehat{x}\widehat{y}, \tag{7.11}$$

which is also consistent with (7.5). As we pointed out earlier, however, this result is based only on the elementary computation of the annulus amplitude S_1 , and now we wish to verify that computing S_n and \widehat{A}_n to higher order does not lead to any modifications and merely confirms the result (7.11).

The conifold curve (7.10) has two branch points

$$p_* = -1 \mp \sqrt{1 - Q} \,. \tag{7.12}$$

Notice, in the $Q \to 0$ limit, the branch point with the minus sign reduces to the \mathbb{C}^3 branch point $p_* = -2$, whereas the other branch point runs away to $p_* = 0 \notin \mathbb{C}^*$.

The conjugate of a generic point p is given in a global form (the same around both branch points)

$$\overline{p} = \frac{-p - Q}{1 + p} \,.$$

The recursion kernel and the anti-derivative can be found in the closed form

$$K(q,z) = \frac{q(1+q)(q+Q)}{2(z-q)(q+Q+z+qz)\log\left(\frac{-q-Q}{q(1+q)}\right)},$$

$$S_0(q) = -\frac{1}{2}\log q\left(\log q + 2\log\left(\frac{q+Q}{Q(1+q)}\right)\right) + \text{Li}_2(-q) - \text{Li}_2(-q/Q),$$

from which we can compute the annulus amplitude and solve the topological hierarchy. We find

$$S_{1} = -\frac{1}{2} \log \left(\frac{Q + y(2 + y)}{xy^{2}(Q + y)^{2}} \right),$$

$$S_{2} = \frac{y(1 - Q) \left(11Q^{2} + 2Q(7 - 5y)y - y^{2}(-4 + y(10 + y)) \right)}{24(Q + y(2 + y))^{3}},$$

$$S_{3} = \frac{(Q - 1)y(1 + y)(Q + y)(Q - y^{2})(Q^{3} - 10y^{4} - 6Q^{2}y(1 + 3y) + Qy^{2}(y^{2} - 26y - 6))}{8(Q + y(2 + y))^{6}}.$$

$$(7.13)$$

Now, let us consider another parametrization of the classical curve (7.6), related to (7.10) by the transformation (7.8):

$$\begin{cases} u(p) = \log x(p) = \log \frac{-1-p}{p(p+Q)} \\ v(p) = \log y(p) = \log \frac{-p-Q}{p+1} \end{cases}$$
 (7.14)

Since x is not affected by the transformation (7.8), we find the same two branch points (7.12):

$$p_* = -1 \mp \sqrt{1 - Q} \,,$$

whose behavior in the $Q \to 0$ limit was discussed below eq. (7.12).

In the new parametrization (7.14), the conjugate of a point p is given by the same formula as in the previous parametrization (7.10):

$$\overline{p} = \frac{-p - Q}{1 + p} \,.$$

The recursion kernel and the anti-derivative can be also found in the closed form. The kernel differs by a sign from the kernel in previous parametrization

$$K(q,z) = \frac{q(1+q)(q+Q)}{2(q-z)(q+Q+z+qz)\log(\frac{-q-Q}{q(1+q)})},$$

and, as everything else, in the $Q \to 0$ limit reduces to the recursion kernel of the \mathbb{C}^3 model. The formula for S_0 can be also written explicitly, even though its form is a little involved. Computing the annulus amplitude and solving the topological hierarchy we now find

$$S_{1} = -\frac{1}{2} \log \left(\frac{(1+y)^{2}(Q+y(2+y))}{xy^{2}(Q+y)^{2}(Q-1)} \right),$$

$$S_{2} = \frac{(1+y)(Q+y)(Q^{3}+Q^{2}(1+2y(7+5y))+y^{2}(4+y(18+13y))-Qy(6+y(2+y(10+11y))))}{24(Q-1)(Q+y(2+y))^{3}},$$
(7.15)

which should be compared to the analogous formulae (7.13) obtained in a different parametrization / polarization.

7.1.2 Quantum curves

Once we found the perturbative amplitudes S_k , we can compute their derivatives and determine the form of the quantum curve from the hierarchy of equations (2.26). With the first choice of parametrization (7.10), we get

$$\widehat{A}_1 = -\frac{\widehat{y}}{2} + Q\widehat{x}\widehat{y} + \frac{3}{2}\widehat{x}\widehat{y}^2,$$

$$\widehat{A}_2 = \frac{1}{8}(\widehat{y} + 4Q\widehat{x}\widehat{y} + 9\widehat{x}\widehat{y}^2),$$

$$\widehat{A}_3 = \frac{1}{48}(-\widehat{y} + 8Q\widehat{x}\widehat{y} + 27\widehat{x}\widehat{y}^2).$$

It is easy to see that these are precisely the coefficients which arise from the perturbative \hbar -expansion of the curve (7.11):

$$\widehat{A}(\widehat{x},\widehat{y}) = 1 + q^{-1/2}\widehat{y} + q^{3/2}\widehat{x}\widehat{y}^2 + qQ\widehat{x}\widehat{y}, \qquad (7.16)$$

which, in the $Q \to 0$ limit, reduces to the quantum curve (6.23) of the \mathbb{C}^3 model (in a similar parametrization).

In the second parametrization (7.14), computing the derivatives of S_k from (7.15) and substituting the result into the hierarchy of loop equations (2.26) gives

$$\widehat{A}_{1} = -1 - \frac{\widehat{y}}{2} + \frac{1}{2}\widehat{x}\widehat{y}^{2},$$

$$\widehat{A}_{2} = \frac{1}{2} + \frac{\widehat{y}}{8} + \frac{1}{8}\widehat{x}\widehat{y}^{2},$$

etc. Up to an overall normalization, these coefficients arise from the \hbar -expansion of the quantum curve

$$\widehat{A}(\widehat{x},\widehat{y}) = 1 + q^{1/2}\widehat{y} + q^{3/2}\widehat{x}\widehat{y}^2 + qQ\widehat{x}\widehat{y}. \tag{7.17}$$

As expected, in the limit $Q \to 0$ this expression reduces to (6.24).

Acknowledgments

It is pleasure to thank Vincent Bouchard, Tudor Dimofte, Nathan Dunfield, Bertrand Eynard, Maxim Kontsevich, and Don Zagier for helpful discussions and correspondence. The work of S.G. is supported in part by DOE Grant DE-FG03-92-ER40701FG-02 and in part by NSF Grant PHY-0757647. The research of P.S. is supported by the DOE grant DE-FG03-92-ER40701FG-02 and the European Commission under the Marie-Curie International Outgoing Fellowship Programme. Opinions and conclusions expressed here are those of the authors and do not necessarily reflect the views of funding agencies.

A A hierarchy of differential equations

In this appendix we provide more details on the hierarchy of differential equations (2.26) arising from the quantum curve equation $\widehat{A}Z = 0$. This hierarchy allows to determine the

quantum operator \widehat{A} , order by order in \hbar , from the knowledge of the partition function Z it annihilates, or vice versa. We stress that the hierarchy (2.26) takes the same form for curves embedded in $\mathbb{C} \times \mathbb{C}$ or $\mathbb{C}^* \times \mathbb{C}^*$, even though its derivation in both cases is much different.

We recall that, in the classical limit, we consider curves embedded either in $\mathbb{C} \times \mathbb{C}$ with coordinates (u, v), or in $\mathbb{C}^* \times \mathbb{C}^*$ with coordinates $(x = e^u, y = e^v)$. The classical curve is given by the polynomial equation

$$0 = A \equiv A_0. \tag{A.1}$$

In the quantum regime we introduce the commutation relation $[\widehat{v}, \widehat{u}] = \hbar$ and use the representation $\widehat{u} = u, \widehat{v} = \hbar \partial_u$. For \mathbb{C}^* coordinates we then have $\widehat{x} = x = e^u, \widehat{y} = e^{\widehat{v}} = e^{\hbar \partial_u}$ and $\widehat{y}\widehat{x} = q\widehat{x}\widehat{y}$, where $q = e^{\hbar}$. In what follows we denote derivatives w.r.t. u by $' = \partial_u = x \partial_x$.

To represent the quantum curves corresponding to (A.1) we use the following expansions, respectively in $\mathbb{C} \times \mathbb{C}$ and $\mathbb{C}^* \times \mathbb{C}^*$ case

$$\widehat{A} = \sum_{j=0}^{d} a_j(u, \hbar) \widehat{v}^j, \qquad \widehat{A} = \sum_{j=0}^{d} a_j(x, \hbar) \widehat{y}^j,$$

where, respectively,

$$a_j(u,\hbar) = \sum_{l=0}^{\infty} a_{j,l}(u)\hbar^l, \qquad \quad a_j(x,\hbar) = \sum_{l=0}^{\infty} a_{j,l}(x)\hbar^l.$$

We also reassemble contributions of fixed \hbar order into, respectively,

$$A_l = A_l(u, v) = \sum_{j=0}^d a_{j,l}(u)v^j, \qquad A_l = A_l(x, y) = \sum_{j=0}^d a_{j,l}(x)y^j.$$
 (A.2)

Replacing classical variables in these expansions by quantum operators \widehat{u}, \widehat{v} or \widehat{x}, \widehat{y} , ordered such that \widehat{v} or \widehat{y} appear to the right of \widehat{u} or \widehat{x} , defines corrections \widehat{A}_l to the quantum curve (1.6). Using the above notation, the quantum curve equation can be written, respectively in $\mathbb{C} \times \mathbb{C}$ and $\mathbb{C}^* \times \mathbb{C}^*$ case, as

$$\widehat{A}Z(u) = \left(\sum_{j=0}^{d} a_j(u,\hbar)\widehat{v}^j\right)Z(u) = 0, \qquad \widehat{A}Z(x) = \left(\sum_{j=0}^{d} a_j(x,\hbar)\widehat{y}^j\right)Z(x) = 0, \quad (A.3)$$

where

$$Z = \exp\left(\frac{1}{\hbar} \sum_{k=0}^{\infty} \hbar^k S_k\right). \tag{A.4}$$

A.1 Hierarchy in the \mathbb{C}^* case: q-difference equation

The quantum curve equation gives rise to a hierarchy of differential equations which arise as follows. Substituting the partition function (A.4) into (A.3) and dividing by $e^{\hbar^{-1}S_0}$ results in

$$0 = \sum_{i,l=0}^{\infty} a_{j,l} \hbar^l e^{jS_0'} \exp\left(\sum_{n=1}^{\infty} \hbar^n \mathfrak{d}_n(j)\right), \tag{A.5}$$

where $\mathfrak{d}_n(j)$ combine terms with a fixed power of \hbar in the expansion of $\sum_k \hbar^k S_k(e^{u+j\hbar})$

$$\mathfrak{d}_n(j) = \sum_{r=1}^{n+1} \frac{j^r}{r!} S_{n+1-r}^{(r)}(x). \tag{A.6}$$

For example

$$\begin{split} \mathfrak{d}_1(j) &= \frac{j^2}{2} S_0'' + j S_1', \\ \mathfrak{d}_2(j) &= \frac{j^3}{6} S_0''' + \frac{j^2}{2} S_1'' + j S_2', \\ \mathfrak{d}_3(j) &= \frac{j^4}{4!} S_0^{(4)} + \frac{j^3}{3!} S_1''' + \frac{j^2}{2} S_2'' + j S_3', \end{split}$$

and note that for each n we have $\mathfrak{d}_n(0) = 0$. Let us now expand the exponent in (A.5) and collect terms with fixed power of \hbar

$$\exp\left(\sum_{n=1}^{\infty} \hbar^n \mathfrak{d}_n(j)\right) = \sum_{r=0}^{\infty} \hbar^r \mathfrak{D}_r(j), \tag{A.7}$$

so that, for example,

$$\begin{split} \mathfrak{D}_0(j) &= 1, \\ \mathfrak{D}_1(j) &= \mathfrak{d}_1(j) = \frac{S_0''}{2} j^2 + S_1' j, \\ \mathfrak{D}_2(j) &= \mathfrak{d}_2(j) + \frac{1}{2} \mathfrak{d}_1(j)^2 = \frac{(S_0'')^2}{8} j^4 + \frac{1}{6} \left(S_0''' + 3 S_0'' S_1' \right) j^3 + \frac{1}{2} \left(S_1'' + (S_1')^2 \right) j^2 + S_2' j, \\ \mathfrak{D}_3(j) &= \mathfrak{d}_3(j) + \mathfrak{d}_1(j) \mathfrak{d}_2(j) + \frac{1}{6} \mathfrak{d}_1(j)^3 = \\ &= \frac{(S_0'')^3}{48} j^6 + \left(\frac{S_0'' S_0'''}{12} + \frac{(S_0'')^2 S_1'}{8} \right) j^5 + \frac{1}{24} \left(S_0'''' + 6 S_0'' S_1'' + 4 S_0''' S_1' + 6 S_0'' (S_1')^2 \right) j^4 + \\ &\quad + \frac{1}{6} \left(3 S_1'' S_1' + (S_1')^3 + S_1''' + 3 S_0'' S_2' \right) j^3 + \left(\frac{S_2''}{2} + S_1' S_2' \right) j^2 + S_3' j, \\ \mathfrak{D}_4(j) &= \mathfrak{d}_4(j) + \mathfrak{d}_1(j) \mathfrak{d}_3(j) + \frac{1}{2} \mathfrak{d}_2(j)^2 + \frac{1}{2} \mathfrak{d}_1(j)^2 \mathfrak{d}_2(j) + \frac{1}{4!} \mathfrak{d}_1(j)^4 = \\ &= \frac{(S_0'')^4}{384} j^8 + \frac{1}{48} \left((S_0'')^2 S_0''' + (S_0'')^3 S_1' \right) j^7 + \ldots + \frac{1}{2} \left((S_2')^2 + S_3'' + 2 S_1' S_3' \right) j^2 + S_4' j. \end{split}$$

Finally, expanding (A.5) in total power of \hbar and collecting terms with a fixed such power \hbar^n , gives rise to a hierarchy of differential equations

$$0 = \sum_{j} e^{jS_0'} \sum_{r=0}^{n} a_{j,r} \mathfrak{D}_{n-r}(j).$$
 (A.8)

Now we use the fact that the disk amplitude in $\mathbb{C}^* \times \mathbb{C}^*$ case is $S_0 = \int \log(y) \frac{dx}{x}$, so $S_0' = \log(y)$. Therefore $e^{jS_0'} = y^j$ and we can write (A.8) in terms of corrections A_k to the quantum curve (A.2). In particular the first equation in the hierarchy 0 = 1

 $\sum_{j=0}^{d} a_{j,0} y^j = A_0(x,y)$ coincides with the classical curve equation (A.1). Now, writing $\mathfrak{D}_{n-r}(j) = \sum_{m} \mathfrak{D}_{n-r,m} j^m$, we can rewrite (A.8) as

$$0 = \sum_{r=0}^{n} \sum_{j,m} a_{j,r} \mathfrak{D}_{n-r,m} j^m y^j = \sum_{r=0}^{n} \sum_{j,m} a_{j,r} \mathfrak{D}_{n-r,m} (y \partial_y)^m y^j = \sum_{r=0}^{n} \left(\sum_{m} \mathfrak{D}_{n-r,m} (y \partial_y)^m \right) A_r.$$

The expression in the last bracket is nothing but the operator $\mathfrak{D}_{n-r}(j)$ from (A.7) with all j replaced by $y\partial_y = \partial_v$. Therefore we denote this operators by $\mathfrak{D}_{n-r}(\partial_v)$, or simply \mathfrak{D}_{n-r} ; for example

$$\mathfrak{D}_1 = \frac{S_0''}{2} (y \partial_y)^2 + S_1'(y \partial_y),$$

etc. In terms of these new operators, the hierarchy of equations (A.8) takes a particularly simple form

$$0 = \sum_{r=0}^{n} \mathfrak{D}_{n-r} A_r, \tag{A.9}$$

as advertised in (2.26), and with \mathfrak{D}_{n-r} defined as in (A.7) with j replaced by ∂_v .

A.2 Hierarchy in the \mathbb{C} case: differential equation

Now we show that the hierarchy of equations which arises for curves in $\mathbb{C} \times \mathbb{C}$ takes the same form (2.26) as in $\mathbb{C}^* \times \mathbb{C}^*$ case, even though the explicit derivation of this hierarchy is much different. Now the equation (A.3) takes a form

$$0 = \widehat{A}Z(u) = \sum_{j=0}^{d} \sum_{l=0}^{\infty} a_{j,l} \hbar^{l+j} \partial_u^j Z(u),$$

and by induction we find that the last term can be written as $\partial_u^j Z = Z(\partial_u + S')^j S'$. Then the factor of Z can be factored out of an entire expression, which results in

$$0 = \sum_{l=0}^{\infty} \left[a_{0,l} \hbar^l + \sum_{j=0}^{d-1} a_{j+1,l} \hbar^l \left(\hbar \partial_u + \sum_{k=0}^{\infty} \hbar^k S_k' \right)^j \sum_{r=0}^{\infty} \hbar^r S_r' \right].$$
 (A.10)

Recalling that $S'_0 = v$, an explicit computation reveals that the last term in this expression can be written as

$$\left(\hbar\partial_{u} + \hbar S'\right)^{j} \hbar S' = v^{j+1} + \hbar \left(S''_{0} \frac{j(j+1)}{2} v^{j-1} + S'_{1}(j+1)v^{j}\right) +$$

$$+ \hbar^{2} \left(\left(S''_{0}\right)^{2} \frac{(j-2)(j-1)j(j+1)}{8} v^{j-3} + \left(S'''_{0} + 3S''_{0}S'_{1}\right) \frac{(j-1)j(j+1)}{6} v^{j-2} +$$

$$+ \left(S''_{1} + (S'_{1})^{2}\right) \frac{j(j+1)}{2} v^{j-1} + S'_{2}(j+1)v^{j}\right) + \mathcal{O}(\hbar^{3}) =$$

$$= \left[1 + \hbar \left(\frac{S''_{0}}{2} \partial_{v}^{2} + S'_{1} \partial_{v}\right) + \hbar^{2} \left(\frac{\left(S''_{0}\right)^{2}}{8} \partial_{v}^{4} + \frac{S'''_{0} + 3S''_{0}S'_{1}}{6} \partial_{v}^{3} + \frac{S''_{1} + \left(S'_{1}\right)^{2}}{2} \partial_{v}^{2} + S'_{2} \partial_{v}\right) + \mathcal{O}(\hbar^{3})\right] v^{j+1}.$$

$$(A.11)$$

We see that a coefficient at each power \hbar^r above is nothing but \mathfrak{D}_r introduced in (A.9), i.e. the operator defined in (A.7) with j replaced by ∂_v . Therefore

$$(\hbar \partial_u + \hbar S')^j \hbar S' = \sum_{r=0}^{\infty} \hbar^r \mathfrak{D}_r.$$

Using a definition A_r from (A.2) we find that (A.10) takes form

$$0 = \sum_{r,l=0} \sum_{j=0}^{d} a_{j,l} \hbar^l \hbar^r \mathfrak{D}_r v^j = \sum_{r,l} \hbar^{r+l} \mathfrak{D}_r A_l = \sum_{n=0}^{\infty} \hbar^n \left(\sum_{r=0}^n \mathfrak{D}_{n-r} A_r \right).$$

Therefore at order \hbar^n we get

$$0 = \sum_{r=0}^{n} \mathfrak{D}_{n-r} A_r, \tag{A.12}$$

with \mathfrak{D}_{n-r} defined as in (A.7) with j replaced by ∂_v . This is the same equation as in $\mathbb{C}^* \times \mathbb{C}^*$ case (A.9), and as already advertised in (2.26).

B Quantum dilogarithm

In literature several representations of quantum dilogarithm can be found. We use the following one

$$\psi(x) = \prod_{k=1}^{\infty} (1 - xe^{\hbar(k-1/2)})^{-1} =$$

$$= \exp\left(-\sum_{k=1}^{\infty} \frac{x^k}{k(e^{\hbar k/2} - e^{-\hbar k/2})}\right) =$$

$$= \sum_{k=0}^{\infty} x^k e^{\frac{\hbar k}{2}} \prod_{i=1}^{k} \frac{1}{1 - e^{i\hbar}},$$
(B.1)

which has the following "genus expansion"

$$\log \psi(x) = \frac{1}{\hbar} S_0(x) + S_1(x) + \hbar S_2(x) + \hbar^2 S_3(x) + \hbar^3 S_4(x) + \hbar^4 S_5(x) + \dots$$

$$\equiv -\frac{1}{\hbar} \text{Li}_2(x) + \frac{\hbar}{24} \text{Li}_0(x) - \frac{7\hbar^3}{5760} \text{Li}_{-2}(x) + \frac{31\hbar^5}{967680} \text{Li}_{-4}(x) + \dots = (B.2)$$

$$= \sum_{k=0}^{\infty} \hbar^{k-1} (1 - 2^{1-k}) \frac{B_k}{k!} \text{Li}_{2-k}(x).$$
(B.3)

Note, all terms with even power of \hbar vanish. For terms $\sim \hbar^{k-1}B_k$ with $k=3,5,7,\ldots$ this is so, because $B_3=B_5=B_7=\ldots=0$. On the other hand, the term with k=1 is proportional to $(1-2^{1-1})=0$, hence it vanishes as well. Further details can be found e.g. in [26].

Open Access. This article is distributed under the terms of the Creative Commons Attribution License which permits any use, distribution and reproduction in any medium, provided the original author(s) and source are credited.

References

[1] N. Seiberg and E. Witten, Electric-magnetic duality, monopole condensation and confinement in N = 2 supersymmetric Yang-Mills theory, Nucl. Phys. B 426 (1994) 19 [Erratum ibid. B 430 (1994) 485-486] [hep-th/9407087] [INSPIRE].

- [2] N.A. Nekrasov, Seiberg-Witten prepotential from instanton counting, Adv. Theor. Math. Phys. 7 (2004) 831 [hep-th/0206161] [INSPIRE].
- [3] S. Gukov, Three-dimensional quantum gravity, Chern-Simons theory and the A-polynomial, Commun. Math. Phys. 255 (2005) 577 [hep-th/0306165] [INSPIRE].
- [4] E. Brézin, C. Itzykson, G. Parisi and J. Zuber, *Planar diagrams*, *Commun. Math. Phys.* **59** (1978) 35 [INSPIRE].
- [5] M. Aganagic, R. Dijkgraaf, A. Klemm, M. Mariño and C. Vafa, *Topological strings and integrable hierarchies*, Commun. Math. Phys. **261** (2006) 451 [hep-th/0312085] [INSPIRE].
- [6] R. Dijkgraaf, L. Hollands, P. Sułkowski and C. Vafa, Supersymmetric gauge theories, intersecting branes and free fermions, JHEP 02 (2008) 106 [arXiv:0709.4446] [INSPIRE].
- [7] M. Kashiwara, *D-modules and microlocal calculus*, Translation of Mathematical Monographs **217**, American Mathematical Society, Providence U.S.A. (2003).
- [8] M. Kashiwara and P. Schapira, Modules over deformation quantization algebroids: an overview, Lett. Math. Phys. 88 (2009) 79.
- [9] M. Kontsevich, Holonomic D-modules and positive characteristic, Japan. J. Math. 4 (2009) 1 [arXiv:1010.2908].
- [10] R. Dijkgraaf, L. Hollands and P. Sułkowski, Quantum curves and D-modules, JHEP 11 (2009) 047 [arXiv:0810.4157] [INSPIRE].
- [11] R. Dijkgraaf and H. Fuji, The volume conjecture and topological strings, Fortsch. Phys. 57 (2009) 825 [arXiv:0903.2084] [INSPIRE].
- [12] T. Dimofte, Quantum Riemann surfaces in Chern-Simons theory, arXiv:1102.4847 [INSPIRE].
- [13] B. Eynard and N. Orantin, *Invariants of algebraic curves and topological expansion*, math-ph/0702045 [INSPIRE].
- [14] M. Mariño, Open string amplitudes and large order behavior in topological string theory, JHEP 03 (2008) 060 [hep-th/0612127] [INSPIRE].
- [15] V. Bouchard, A. Klemm, M. Mariño and S. Pasquetti, Remodeling the B-model, Commun. Math. Phys. 287 (2009) 117 [arXiv:0709.1453] [INSPIRE].
- [16] R. Dijkgraaf, H. Fuji and M. Manabe, The volume conjecture, perturbative knot invariants and recursion relations for topological strings, Nucl. Phys. B 849 (2011) 166 [arXiv:1010.4542] [INSPIRE].
- [17] B. Eynard and M. Mariño, A holomorphic and background independent partition function for matrix models and topological strings, J. Geom. Phys. 61 (2011) 1181 [arXiv:0810.4273] [INSPIRE].
- [18] G. Borot and B. Eynard, Geometry of spectral curves and all order dispersive integrable system, arXiv:1110.4936.
- [19] M. Aganagic, A. Klemm, M. Mariño and C. Vafa, Matrix model as a mirror of Chern-Simons theory, JHEP 02 (2004) 010 [hep-th/0211098] [INSPIRE].
- [20] B. Eynard, All orders asymptotic expansion of large partitions, J. Stat. Mech. (2008) P07023 [arXiv:0804.0381] [INSPIRE].

- [21] A. Klemm and P. Sułkowski, Seiberg-Witten theory and matrix models, Nucl. Phys. B 819 (2009) 400 [arXiv:0810.4944] [INSPIRE].
- [22] P. Sułkowski, Matrix models for 2* theories, Phys. Rev. D 80 (2009) 086006 [arXiv:0904.3064] [INSPIRE].
- [23] B. Eynard, A.-K. Kashani-Poor and O. Marchal, A matrix model for the topological string I. Deriving the matrix model, arXiv:1003.1737 [INSPIRE].
- [24] B. Eynard, A.-K. Kashani-Poor and O. Marchal, A matrix model for the topological string II.

 The spectral curve and mirror geometry, arXiv:1007.2194 [INSPIRE].
- [25] H. Ooguri, A. Strominger and C. Vafa, Black hole attractors and the topological string, Phys. Rev. D 70 (2004) 106007 [hep-th/0405146] [INSPIRE].
- [26] T. Dimofte, S. Gukov, J. Lenells and D. Zagier, Exact results for perturbative Chern-Simons theory with complex gauge group, Commun. Num. Theor. Phys. 3 (2009) 363 [arXiv:0903.2472] [INSPIRE].
- [27] H. Ooguri, C. Vafa and E.P. Verlinde, *Hartle-Hawking wave-function for flux compactifications*, *Lett. Math. Phys.* **74** (2005) 311 [hep-th/0502211] [INSPIRE].
- [28] J. Evslin and R. Minasian, Topological strings live on attractive manifolds, arXiv:0804.0750 [INSPIRE].
- [29] M. Mariño, S. Pasquetti and P. Putrov, Large-N duality beyond the genus expansion, JHEP 07 (2010) 074 [arXiv:0911.4692] [INSPIRE].
- [30] S. Gukov and H. Murakami, SL(2, \mathbb{C}) Chern-Simons theory and the asymptotic behavior of the colored Jones polynomial, Lett. Math. Phys. 86 (2008) 79 [math/0608324] [INSPIRE].
- [31] A. Beilinson, Higher regulators and values of L-functions of curves, Funktsional. Anal. i Prilozhen. 14 (1980) 46 [Funct. Anal. Appl. 14 (1980) 116].
- [32] S. Bloch, The dilogarithm and extensions of lie algebras, in Algebraic K-theory, Evanston 1980, Lect. Notes Math. 854, Springer, Berlin Heidelberg Germany and New York U.S.A. (1981), pg. 1.
- [33] W. Li and Q. Wang, On the generalized volume conjecture and regulator, math.GT/0610745.
- [34] D.W. Boyd, F. Rodriguez-Villegas and N.M. Dunfield, Mahler's measure and the dilogarithm (II), math.NT/0308041.
- [35] T. Dimofte, S. Gukov, P. Sułkowski and D. Zagier, Quantum curves and algebraic K-theory, to appear (2011).
- [36] G. Akemann, Higher genus correlators for the Hermitian matrix model with multiple cuts, Nucl. Phys. B 482 (1996) 403 [hep-th/9606004] [INSPIRE].
- [37] G. Bonnet, F. David and B. Eynard, Breakdown of universality in multicut matrix models, J. Phys. A 33 (2000) 6739 [cond-mat/0003324] [INSPIRE].
- [38] C. Frohman, R. Gelca and W. Lofaro, The A-polynomial from the noncommutative viewpoint, Trans. Amer. Math. Soc. 354 (2002) 735 [math.QA/9812048].
- [39] S. Garoufalidis, On the characteristic and deformation varieties of a knot, Geom. Topol. Monographs 7 (2004) 291 [math.GT/0306230].
- [40] N. Dunfield, Examples of non-trivial roots of unity at ideal points of hyperbolic 3-manifolds, Topology 38 (1999) 457 [math.GT/9801064].

- [41] F.R. Villegas, Modular Mahler measures I, in Topics in Number Theory, S.D. Ahlgren, G.E. Andrews and K. Ono eds., Kluwer, Dordrecht The Netherlands (1999), pg. 17.
- [42] J. Milnor, A duality theorem for Reidemeister torsion, Ann. Math. 76 (1962) 137.
- [43] V. Turaev, Reidemeister torsion in knot theory, Russ. Math. Surveys 41 (1986) 119.
- [44] S. Friedl and S. Vidussi, A survey of twisted Alexander polynomials, in Proceedings of the conference 'The mathematics of knots: theory and application', Heidelberg Germany December 2008 [arXiv:0905.0591].
- [45] J. Porti, Torsion de Reidemesiter poir les variétés hyperboliques (in French), Mem. Amer. Math. Soc. 128 no. 612 (1997) 1.
- [46] D. Cooper, M. Culler, H. Gillet and D. Long, Plane curves associated to character varieties of 3-manifolds, Invent. Math. 118 (1994) 47.
- [47] J.M. Maldacena, G.W. Moore, N. Seiberg and D. Shih, Exact vs. semiclassical target space of the minimal string, JHEP 10 (2004) 020 [hep-th/0408039] [INSPIRE].
- [48] P. Di Francesco, P.H. Ginsparg and J. Zinn-Justin, 2D gravity and random matrices, Phys. Rept. 254 (1995) 1 [hep-th/9306153] [INSPIRE].
- [49] M. Aganagic, A. Klemm, M. Mariño and C. Vafa, *The topological vertex*, Commun. Math. Phys. **254** (2005) 425 [hep-th/0305132] [INSPIRE].
- [50] V. Bouchard and P. Sułkowski, Topological recursion and mirror curves, arXiv:1105.2052 [INSPIRE].
- [51] J. Milnor, Algebraic K-theory and quadratic forms, Invent. Math. 9 (1970) 318.
- [52] M. Aganagic, M.C. Cheng, R. Dijkgraaf, D. Krefl and C. Vafa, Quantum geometry of refined topological strings, arXiv:1105.0630 [INSPIRE].
- [53] C. Beem, T. Dimofte and L. Hollands, private communication (2011).
- [54] N.A. Nekrasov and S.L. Shatashvili, Quantization of integrable systems and four dimensional gauge theories, arXiv:0908.4052 [INSPIRE].
- [55] T. Dimofte, S. Gukov and L. Hollands, *Vortex counting and Lagrangian 3-manifolds*, *Lett. Math. Phys.* **98** (2011) 225 [arXiv:1006.0977] [INSPIRE].