## **ORIGINAL ARTICLE**



# A relationship of sorts: gender and auditory hallucinations in schizophrenia spectrum disorders

Stefanie Suessenbacher-Kessler 1 • Andrea Gmeiner 1 • Tamara Diendorfer 1 • Beate Schrank 2 • Annemarie Unger 1 • Michaela Amering 1

Received: 26 October 2020 / Accepted: 25 January 2021 / Published online: 20 March 2021 © The Author(s) 2021

#### Abstract

Voice hearing has been conceptualized as an interrelational framework, where the interaction between voice and voice hearer is reciprocal and resembles "real-life interpersonal interactions." Although gender influences social functioning in "real-life situations," little is known about respective effects of gender in the voice hearing experience. One hundred seventeen participants with a schizophrenia spectrum disorder took part in a semi-structured interview about the phenomenology of their voices and completed standardized self-rating questionnaires on their beliefs about their most dominant male and female voices and the power differentials in their respective voice-voice hearer interactions. Additionally, the voice hearers' individual masculine/feminine traits were recorded. Men heard significantly more male than female dominant voices, while the gender ratio of dominant voices was balanced in women. Although basic phenomenological characteristics of voices were similar in both genders, women showed greater amounts of distress caused by the voices and reported a persistence of voices for longer time periods. Command hallucinations that encouraged participants to harm others were predominantly male. Regarding voice appraisals, high levels of traits associated with masculinity (=instrumentality/agency) correlated with favorable voice appraisals and balanced power perceptions between voice and voice hearer. These positive effects seem to be more pronounced in women. The gender of both voice and voice hearer shapes the voice hearing experience in manifold ways. Due to possible favorable effects on clinical outcomes, therapeutic concepts that strengthen instrumental/agentic traits could be a feasible target for psychotherapeutic interventions in voice hearing, especially in women.

**Keywords** Voice hearing · Verbal auditory hallucinations · Schizophrenia spectrum disorders · Gender

## Introduction

Verbal auditory hallucinations (VAH) are a core symptom of schizophrenia spectrum disorders and constitute a major source of disease-related distress (Badcock et al. 2011; Kumari et al. 2013) as well as a substantial risk factor for suicidal or otherwise harmful behavior in many affected individuals (DeVylder and Hilimire 2015; Fujita et al. 2015). In

- Department of Psychiatry and Psychotherapy, Division for Social Psychiatry, Medical University of Vienna, Währinger Gürtel 18-20, 1090 Vienna, Austria
- Department of Psychiatry, Karl Landsteiner University of Health Sciences, Dr.-Karl-Dorrek-Straße 30, 3500 Krems an der Donau, Austria

recent years, scientists have come to conceptualize voice hearing under an interrelational framework that views the interaction between voice and voice hearer as reciprocal and resembling "real-life interactions" in a number of key characteristics such as social complexity, attachment style, effects of social rank, subordination, and perceptions of power (Benjamin 1989; Birchwood et al. 2000; Hayward 2003; Hayward et al. 2011; Paulik 2012; Robson and Mason 2015; McCarthy-Jones et al. 2015; Upthegrove et al. 2016). Furthermore, seminal research has highlighted that affective responses to voices such as anxiety, distress, and depressive symptoms are strongly influenced by the voice hearers' appraisals of the voice (Sorrell et al. 2010; Peters et al. 2012; Paulik 2012; van Oosterhout et al. 2013; León-Palacios et al. 2015) and that power differentials between voice and voice hearer play a substantial role in the compliance with command hallucinations (Barrowcliff and Haddock 2006; Reynolds and Scragg 2010). Though gender and perceptions of masculinity/



femininity are known factors influencing various aspects of social interaction including power differentials and social appraisals (Eagly 1987; Maccoby, 1990; Rudman and Glick 2008; Ridgeway 2008), little is known about respective gender differences in the voice hearing experience. The only study explicitly investigating gender differences in voice appraisals and interrelating with voices in a quantitative design found more powerful emotional reactions to voices as well as a tendency to respond to them in a more resistant manner in women (Hayward et al. 2016b). Furthermore, the study found that women appraised their voices as being more omnipotent, malevolent, and dominant compared to men (Hayward et al. 2016b). However, the study had a number of methodical limitations, and although gendered relating styles are not stable but depend strongly on the gender category membership of each interaction partner (Jacklin and Maccoby 1978), they did not account for differences due to variations in the interactional constellations, e.g., male voice hearer on male voice vs. male voice hearer on female voice, etc.

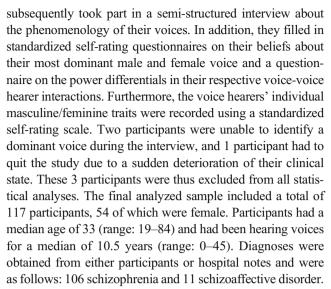
The present study aims to:

- Replicate the aforementioned findings of gender differences in voice appraisals
- 2.) Give a comprehensive account of gender-specific differences in the phenomenology of voices
- 3.) Investigate gender differences in the perception of dangerous command hallucinations
- Investigate gender differences in appraisals of power differentials and beliefs about voices in different constellations of voice-voice hearer dyads
- 5.) Explore the role of stereotyped masculine and feminine traits in the perception of voices and power differentials between voice and voice hearer both in men and women

## Method

# Participants and procedure

Study participants were recruited from psychiatric in- and outpatient services as well as day care units in and around Vienna (Department of Psychiatry and Psychotherapy of the Medical University of Vienna, Department of Psychiatry and Psychotherapy of the University Hospital Tulln, Social Psychiatric Center of the Caritas Vienna, PSD - Psychosocial Services Vienna). Eligible patients with schizophrenia spectrum disorder were informed about the study by their clinical teams and subsequently referred to the research team, where they were provided with the details and requirements of the study. Out of 148 potential study participants, 28 (F: 12, M: 16) declined to take part in the study. One hundred twenty participants provided informed consent and



Inclusion criteria included being aged 18 or over, having a diagnosis of a schizophrenia spectrum disorder according to ICD-10, and having experienced verbal acoustic hallucinations within the last month of recruitment in order to control for recall bias. Exclusion criteria were the inability to provide informed consent and a lack of proficiency in German language. The authors assert that all procedures contributing to this work comply with the ethical standards of the relevant national and institutional committees on human experimentation and with the Helsinki Declaration of 1975, as revised in 2008. All procedures involving human subjects/patients were approved by the Ethics Committee of the Medical University of Vienna (Ref: 1342/2013) and the Ethics Committee of Lower Austria (Ref: 316/2015). Written informed consent was obtained from all subjects/patients.

## Measures

## Demographic and clinical variables

Demographic and clinical variables including age, sex, family status, social network, education, job status, living arrangements, age at manifestation of disease, number of inpatient stays and current medical treatment were assessed using a self-report questionnaire.

## Symptom severity and clinical impression

The Clinical Global Impression-Schizophrenia Scale (Busner and Targum 2007) (CGI-SCH) was used to assess symptom severity on the dimensions positive symptoms (CGI-pos), negative symptoms (CGI-neg), depressive symptoms (CGI-dep), cognitive symptoms (CGI-cog), and overall severity (CGI-total). The CGI-SCH is a brief and valid clinical assessment, used both in daily clinical practice as well as in clinical research (Haro et al. 2003; Busner and Targum 2007).



## Phenomenology and characteristics of voices

The auditory hallucination scale of the Psychotic Symptom Rating Scale (PSYRATS-AH) (Haddock et al. 1999) and additional items assessing the number of voices, their gender and age, the voices' form of address, possible familiarity of the most prominent voices, and the gender of dangerous commanding voices (i.e., voices that commanded voice hearers to harm themselves or others) were used to assess phenomenology and characteristics of VAH. The PSYRATS-AH is a semi-structured interview comprising of 11 items covering the dimensions frequency, duration, location, loudness, beliefs of origin of voices, amount of negative content of voices, amount and intensity of distress, and disruption to life caused by voices as well as controllability of voices.

The auditory hallucination scale of the PSYRATS is a widely used and valid measure with a strong interrater reliability (Drake et al. 2007; Kronmüller et al. 2011) and an adequate test-retest reliability (Drake et al. 2007).

## Beliefs about voices

The Beliefs about Voices Questionnaire-Revised (BAVQ-R) (Chadwick et al. 2000) was used to assess beliefs about auditory hallucinations as well as participants' emotional and behavioral responses to them on 5 dimensions, i.e., malevolence, benevolence, omnipotence, resistance, and engagement. In total, the BAVO-R contains 35 items that are self-rated on a on a 4-point scale ranging from disagree to strongly agree. High internal consistencies of the subscales and adequate construct validity have been reported (Chadwick et al. 2000; Hacker et al. 2008). Participants were asked to rate the BAVQ-R for their most prominent voice (male or female) and for their most prominent voice of the respective other gender. For the present study, the original BAVQ-R was translated to German according to WHO guidelines (Sartorius and Janca 1996) and validated. It showed high internal consistencies for the subscales malevolence (a = 0.83), benevolence (a = 0.91), resistance (a = 0.85), and engagement (a = 0.87), but a low internal consistency for the subscale omnipotence (a = 0.62). Test-retest reliability was satisfactory.

## Power differentials between voice and voice hearer

Power differentials between voice and voice hearer were measured using the Voice Power Differential Scale (Birchwood et al. 2000; Birchwood et al. 2004) (VPD), a brief and reliable self-report measure assessing voice hearers' perception of disparity of power between themselves and their voices. Voice hearers compare themselves and their voices on six dimensions: strength, confidence, respect, ability to inflict harm, superiority, and knowledge. Participants were asked to rate the VPD for their most prominent voice (male or female)

and their most prominent voice of the respective other gender. For the present study, the original VPD was translated according to WHO guidelines (Sartorius and Janca 1996) and validated. It showed favorable psychometric properties with an internal consistency of a = 0.833 and a test-retest reliability of r = 0.858.

#### Feminine and masculine traits

We measured "feminine" (expressive/communal) and "masculine" (instrumental/agentic) traits using the German Version of the Extended Personal Attribute Questionnaire (Runge et al. 1981) (GEPAQ). The GEPAQ is a self-report scale measuring "masculine" and "feminine" traits on 5 subscales (F+, positive stereotyped female attributes; M+, positive stereotyped male attributes; F-, negative stereotyped female attributes; M-, negative stereotyped male attributes; and M-F, mixed attributes) and is rated on a 6-point scale. The GEPAQ shows good reliability in all subscales except F-(Runge et al. 1981; Athenstaedt et al. 2008). For the present study, only the scales F+ and M+ were used due to findings of a tendency to answer items from the M- scale in accordance with social acceptance and findings of the afore mentioned limited validity of the F- score (Sieverding & Alfermann 1992). The F+ scale (=expressivity scale) contains 8 items rating communal traits that are typically associated with femininity (being kind, being helpful to others, being emotional, being devoted to others, being warm in relation to others, being aware of the feelings of others, being understanding, being gentle). The M+ scale (=instrumentality scale) contains 7 items rating agentic traits that are typically associated with masculinity (being self-confident, feeling superior, making decisions easily, being active, being independent, withstanding pressure, not giving up easily). Hereinafter, the term "instrumentality" or "instrumental traits" will be used for stereotyped masculine agentic traits, and the term "expressivity" or "expressive traits" will be used for stereotyped feminine communal traits.

# **Data analysis**

Data on overall demographic and clinical characteristics were calculated and presented descriptively using frequency analysis with absolute numbers and percentages. Depending on data distribution, means with standard deviations or medians with range are reported. Comparisons between males and females were calculated using Mann-Whitney U tests or chisquare tests, depending on the respective data characteristics. Gender differences of the gender of the dominant voice and gender of dangerous voices were calculated with crosstabs and chi-square tests. To evaluate phenomenological differences between men and women as well as male and female voices and to investigate gender differences in beliefs about



voices and power differentials, the ordinal scaled results from the respective measures (PSYRATS, BAVQ-R, VPD) were calculated using Mann-Whitney U tests. Correlation analysis was used to evaluate associations between feminine/masculine traits and BAVQ subscores as well as VPD full and item scores. All analyses were performed using two-tailed tests with  $\alpha = 0.05$ . In order to control for multiple testing, results from hypothesis testing were corrected using Benjamini-Hochberg procedure (Benjamini and Hochberg 1995).

# **Results**

Male and female voice hearers did not differ in overall sociodemographic and clinical characteristics except for "living arrangements" (p = 0.019). No significant gender differences were found for clinical impression and severity of disease as measured by the CGI overall and subscores (Table 1). The investigated sample showed a mean overall CGI score of 3.97 (Table 1), which equals a moderately ill sample according to Haro et al. [25]. CGI overall and subscores did not correlate with numbers of voices heard and were not significantly associated with the gender of the dominant voice or any of the BAVQR or VPD domains. At the time of the investigation, our sample had heard voices for a median of 10.5 years (range: 0-45). Chronicity of voice hearing (i.e. years since onset of voice hearing) did not differ between the genders and was not significantly associated with any BAVQR or VPD domains. Furthermore, no association between voice gender and chronicity could be detected.

# Gender differences in the phenomenology of voices

Men heard significantly more male than female dominant voices (female dominant voice: n = 13, 20.6%; male dominant voice: n = 47, 74.6%;  $p \le 0.001$ ), whereas the gender ratio of dominant voices was balanced in women (female dominant voice: n = 23, 42.6%; male dominant voice: n = 26, 48.1%; p = 0.668). Analyzing the full sample, a significant preponderance of male dominant voices (female dominant voice: n = 36, 30.8%; male dominant voice: n = 73, 62.4%;  $p \le 0.001$ ) was found. Only 8 participants (f: n = 5, 9.3%; m: n = 3, 4.8%) heard undifferentiated voices that were perceived as neither male nor female.

While men and women did not differ in the intensity of distress or disruption of life caused by their voices, women had a significantly greater amount of distress caused by their voices (F: mean = 2.74, SD = 1.306; M: mean = 2, SD = 1.320; p = 0.001), and when voices were heard, they persisted for significantly longer periods of time (F: mean = 2.69, SD = 1.301; M: mean = 2.03, SD = 1.307; p = 0.007). Furthermore, women perceived their voices as coming from a place

significantly closer to their heads than did men (F: mean = 2.06, SD = 1.309; M: mean = 2.73, SD = 1.461; p = 0.011). No gender differences were found for frequency, loudness, controllability, voices' form of address, attribution of voices to real-life acquaintances, negative voice content, or delusional attribution of voices (Table 2).

## Gender differences in command hallucinations

We did not detect any gender differences in the frequency of hallucinations that commanded patients to either harm themselves (F: n=26, 48.1%; M: n=28, 44.4%; p=0.748) or others (F: n=13, 24.5%; M: n=18, 27.7%; p=0.587), nor did we find gender differences in the frequency of attempted suicides (F: n=13, 32.5%; M: n=15, 33.3%; p=0.935) or self-harming behavior (F: n=17, 42.5%; M: n=19, 42.2%; p=0.979). Furthermore, we did not find any significant differences in the gender of voices encouraging self-harm (p=0.684). Voices that encouraged participants to harm others, however, were predominantly male (n=18, 60%; p=0.022) (Fig. 1).

## **Beliefs about voices**

We did not find any significant gender differences in the appraisals of voices in the domains malevolence (F: mean = 1.552, SD = 0.970; M: mean = 1.514, SD = 1.018; p = 0.752), benevolence (F: mean = 1.111, SD = 1.079; M: mean: 1.116, SD = 1.097; p = 0.916), and omnipotence (F: mean = 0.819, SD = 0.745; M: mean = 1.618, SD = 0.772; p = 0.118) of voices. Furthermore, there were no significant gender differences in the emotional or behavioral responses to voices. When investigating effects of the gender of the dominant voice in relation to the gender of the voice hearer, however, we found that men perceive male dominant voices significantly more malevolent than female dominant voices (female voices: mean = 0.847, SD = 0.842; male voices: mean = 1.681, SD = 0.930; p = 0.007). In women, no such effects of voice gender were found.

Significant negative correlations were found between instrumental traits in women and the perception of omnipotence of voices (r = -0.368, p = 0.007), i.e., high levels of women's instrumental traits correlated with low levels of perceived voice omnipotence. Effects of instrumentality in men could be shown for male voice hearer on male dominant voice dyads, where we found positive correlations with the perception of benevolence of voices (r = 0.382, p = 0.009) and emotional engagement with voices (r = 0.473, p = 0.001), but not for other constellations, i.e., high levels of instrumentality correlated with high levels of perceived benevolence of voices as well as high levels of emotional engagement with voices. Expressive traits did not show any significant correlations with any of the domains of voice appraisal.



 Table 1
 Sociodemographic and basic clinical data of the overall study sample as well as the female and male participants (N = 117)

Variable	Overall sample $(n = 117)$		Female participants $(N = 54)$		Male participants $(N = 63)$		p value
	Median	Range	Median	Range	Median	Range	
Age in years	33	19–84	35,5	19–84	33	19–59	n.s.
Age in years at illness onset	21	4-48	21	5-48	21	4-45	n.s.
Years of hearing voices	10,5	0-45	11	0-45	10	0-45	n.s.
Number of friends	3	0-300	3	0-20	3	0-300	n.s
Gender	N	%	N	%	N	%	
Female	54	46.2%	_	_	_	_	
Male	63	53.8%	_	_	_	_	
Family status			n.s				
Single	90	76.9%	37	68.5%	53	84.1%	
Married/in partnership	15	12.8%	10	18.5%	5	7.9%	
Divorced or separated	12	10.3%	7	13.0%	5	7.9%	
Social network			n.s				
None or little	27	23.1%	13	24.1%	14	22.2%	
Short-term acquaintance	21	17.9%	9	16.7%	12	19.0%	
Few friends	29	24.8%	11	20.4%	18	28.6%	
Sufficient	40	34.2%	21	38.9%	19	30.2%	
Living arrangements			0.019			2.7.2	
With parents	21	18.1%	7	13%	14	22.6%	
Own household (with partner, etc.)	24	20.7%	18	33.3%	6	9.7%	
Own household alone	56	48.3%	24	44.4%	32	51.6%	
Shared accommodation	9	7.8%	4	7.4%	5	8.1%	
Supervised living	6	5.2%	1	1.9%	5	8.1%	
Working status in current or last job	Ü	3.270	n.s	1.5 %	J	0.170	
Apprentice	8	7%	1	1.9%	7	11.5%	
Unskilled worker	21	18.3%	9	16.7%	12	19.7%	
Skilled worker	13	11.3%	4	7.4%	9	14.8%	
Employee/public official	39	33.9%	22	40.7%	17	27.8%	
Self-employed	1	0.9%	0	0%	1	1.6%	
Freelance	3	2.6%	1	1.9%	2	3.3%	
Other	30	26.1%	17	31.5%	13	21,3%	
Current working situation	30	20.170		31.5%	13	21,3%	
	4	3.4%	n.s.	1.9%	2	4.8%	
Employed/sick leave	4 14		1		3 8		
Unemployed/sick leave Retired	49	12.1% 42.2%	6 23	11.1% 42.6%	26	12.9% 41.9%	
Homemaker	2	1.7%	1	1.9%	1	1,6%	
Student	6	5.2%	5	9.3%	1	1,6%	
Minimum income	16	13.8%	6	11.1%	10	16.1%	
Unemployment benefit	12	10.3%	4	7.4%	8	12.9%	
Other	13	11.2%	8	14.8%	5	8.1%	
Highest education	4	2 407	n.s.	1.00	2	4.00	
Special needs school	4	3.4%	1	1.9%	3	4.8%	
Compulsory school	15	12.8%	7	13%	8	12.7%	
Vocational school	39	33.3%	16	29.6%	23	36.5%	
Middle school	34	29.1%	14	25.9%	20	31.7%	
University	24	20.5%	15	27.8%	9	14.3%	
Other	1	0.9%	1	1.9%	0	0%	
Clinical global Impression	Mean	SD	Mean	SD	Mean	SD	



714 S. Suessenbacher-Kessler et al.

Table 1 (continued)

Variable	Overall sampl	Overall sample $(n = 117)$		Female participants $(N = 54)$		Male participants $(N = 63)$	
	Median	Range	Median	Range	Median	Range	
CGI positive symptoms	4.29	0.938	4.42	0.992	4.18	0.885	n.s
CGI negative symptoms	3.70	0.959	3.84	0.969	3.59	0.938	n.s
CGI depressive symptoms	3.42	1.108	3.58	1.230	3.30	0.989	n.s
CGI cognitive symptoms	3.51	1.227	3.56	1.343	3.48	1.134	n.s
CGI overall severity	3.97	0.879	4.12	0.913	3.85	0.833	n.s

## Power differentials between voice and voice hearer

Although we did not detect any differences in the perception of power differentials according to the gender of the voice hearer, all domains of the VPD, except the domain knowledge, were significantly correlated with masculine traits (instrumentality) in the overall sample, i.e., high levels of instrumental traits correlated significantly with high levels of perceived power, strength, self-confidence, respect, superiority, and ability to harm in relation to the voice. Furthermore, there was a significant correlation between instrumentality and VPD overall scores (Table 3). When male and female voice hearers were analyzed separately, a significant correlation between the VPD domain superiority and instrumental traits was detected in men. In females, significant correlations were found for the VPD full score as well as all VPD subdomains except the domain harm, i.e., high levels of instrumental traits in females correlated significantly with high levels of perceived power in relation to the voice (Table 3). Expressivity did not show any significant effects on perceptions of power differentials in the overall sample or in males. In females, however, expressivity showed a significant correlation with low levels of perceived power in relation to the voice (Table 3).

If participants heard a male dominant voice, perceptions of power differentials in the domains power, strength, superiority, self-confidence, and total VPD correlated significantly with participants' instrumentality scores (Table 3). No effects of instrumentality were found in participants that heard a female dominant voice (Table 3).

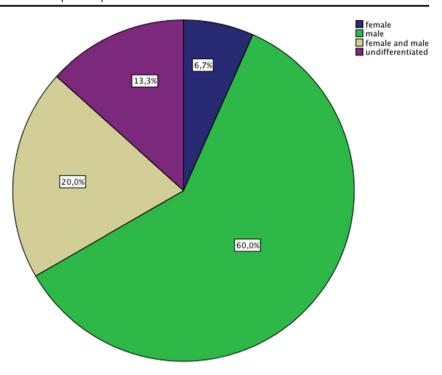
When we calculated effects of instrumentality in male on male/male on female and female on male/female on female voice-voice hearer dyads, we found a significant negative correlation between instrumentality and perceptions of superiority in male voice hearers with a male voice (Table 3); i.e., in men, high levels of instrumental traits correlated significantly with high levels of perceived superiority if voices were male, but not if voices were female. Furthermore, we detected significant negative correlations between instrumentality and the VPD domain strength as well as the VPD full score in female on male dyads. No significant correlations were detected for other dyadic constellations (Table 3).

**Table 2** Single items of PSYRATS for the overall population as well as for female and male participants (mean ± SD)

	Overall sample Mean $\pm$ SD ( $N = 117$ )	Female Mean±SD (N = 54)	Male Mean±SD (N =63)	p value
Frequency	$2.22 \pm 1.293$	$2.4 \pm 1.321$	$2.08 \pm 1.261$	0.181
Duration	$2.33 \pm 1.339$	$2.69 \pm 1.301$	$2.03 \pm 1.307$	0.007
Location	$2.42 \pm 1.428$	$2.06 \pm 1.309$	$2.73 \pm 1.461$	0.011
Loudness	$1.88 \pm 0.836$	$2.02 \pm 0.866$	$1.76\pm0.797$	0.101
Beliefs (origin of voices)	$2.44 \pm 1.284$	$2.30 \pm 1.298$	$2.56 \pm 1.272$	0.299
Amount of negative content	$2.50 \pm 1.311$	$2.70 \pm 1.312$	$2.33 \pm 1.295$	0.087
Degree of negative content	$2.07 \pm 1.335$	$2.31 \pm 1.322$	$1.87 \pm 1.324$	0.083
Amount of distress	$2.34 \pm 1.359$	$2.74 \pm 1.306$	$2.00 \pm 1.320$	0.001
Intensity of distress	$1.98 \pm 1.246$	$2.26 \pm 1.277$	$1.75 \pm 1.177$	0.019
Disruption to life caused by voices	$1.76 \pm 1.018$	$1.96 \pm 0.980$	$1.59 \pm 1.026$	0.039
Controllability of voices	$2.97 \pm 1.239$	$2.96 \pm 1.176$	$2.98 \pm 1.299$	0.538



**Fig. 1** Gender of hallucinations commanding to harm others



## Discussion

This study aimed to give a comprehensive account on gender differences in the phenomenology and appraisals of VAH and to investigate the impact of gender on power differentials between voice and voice hearer.

In line with a body of evidence suggesting that VAH are typically experienced as a male's voice (Nayani and David 1996; Legg and Gilbert 2006; McCarthy-Jones et al. 2014), we found a significant preponderance of male dominant voices in our sample. However, when we investigated the gender of the dominant voice in male and female voice hearers separately, we found that, while men did hear significantly more male than female dominant voices, the gender ratio of dominant voices in women was balanced. This is in contrast to a previous study by Nayani and David (1996) that found a preponderance of male dominant voices not only in male but also in female voice hearers. Due to the conflicting evidence, the question whether male and female voice hearers differ in terms of the gender of their dominant voices cannot be conclusively answered and is in need of further replication. Nevertheless, the consideration of our findings in conjunction with etiological models of voice hearing suggesting auditory hallucinations (AH) to be caused by dysfunctional self-monitoring of inner speech (Badcock 2016) poses some interesting questions for respective neurobiological models and is in line with recent findings that a large majority of inner speech (i.e., inner reading voices) resembles the characteristics of the reader's own speaking voice (Vilhauer 2017). In this context, a tendency towards perceiving verbal hallucinations as congruent with one's own gender

seems plausible and could account for the findings of a preponderance of male dominant voices in males; however, at the same time, it raises some questions concerning the lack of a respective preponderance of female dominant voices in females. In her seminal paper of 2010, Johanna Badcock (2010) put forward a potential neurobiological explanation for the preponderance of male voices in AH that suggested abnormal functioning in the anterior auditory pathway and, more specifically, the right anterior superior temporal gyrus, which is distinctively activated when a female voice is processed in the male brain (Sokhi et al. 2005). Alternative explanations could arise from findings that suggest that female voices have more complex vocal characteristics and require greater integration compared with male voices (Waters and Badcock 2009), leading to a perceptional bias and male misattribution of voices. For example, Chhabra et al. (2012) showed that differences between schizophrenic patients and controls exist in the ability to use timbre-based cues in a voice discrimination task. Since timbre, along with pitch, is a key variable in the discrimination of the gender identity of voices (Ko et al. 2006; Baumann and Belin 2010; Pisanski and Rendall 2011; Latinus and Taylor 2012), such deviations in basic sensory processing could play a role in the attribution of the gender of hallucinated voices (Badcock and Chhabra 2013).

Another fruitful strand of research has focused on the effects of trauma and early sexual abuse on the development and embodiment of AH. As demonstrated by Corstens and Longden (2013), the content of 94% of the voices heard by patients diagnosed with schizophrenia was related to earlier emotionally overwhelming events. In many cases, voices and



Table 3 Significant correlations between masculinity and VPD scores for the dominant voice

GEPAQ_Mpos	Pearson's r	p value
- Full sample VPD power dynamic	-0.252	0.007
VPD strength	-0.286	0.007
VPD self-confidence	-0.350	0.002
VPD respect	-0,213	0,025
VPD harm	-0.250	0.009
VPD superiority	-0.330	0.000
VPD total	-0.362	0.000
VI D total	0.502	0.000
GEPAQ_Mpos - Males	Pearson's r	p value
VPD Superiority	-0.353	0.005
GEPAQ_Mpos - Females	Pearson's r	p value
VPD power dynamic	-0.284	0,043
VPD strength	-0.354	0.010
VPD self-confidence	-0.382	0.006
VPD respect	-0.351	0.012
VPD knowledge	-0.340	0.016
VPD superiority	-0.283	0.044
VPD total	-0.466	0.001
GEPAQ_Fpos	Pearson's r	p value
- Females	0.202	0.004
VPD power dynamic	0.392	0.004
GEPAQ_Mpos	Pearson's r	p value
- Participants with male dominant voice	0.202	0.012
VPD power dynamic	-0.292	0.013
VPD strength	-0.359	0.002
VPD self-confidence	-0.389	0.001
VPD superiority	-0.406	0.000
VPD total	-0.420	0.000
GEPAQ_Mpos	Pearson's r	p value
- Male participants with male dominant voice VPD superiority	-0.439	0.002
GEPAQ_Mpos	Pearson's r	p value
- Female participants with male dominant voice VPD strength	-0.493	0.012
Č		
VPD total	-0.525	0.007

adverse events shared common emotions such as anger, shame, or guilt as well as common protagonists, e.g., a past abuser. If we consider etiological models of voice hearing proposing that AH result from intrusions from memory in conjunction with the finding that a vast majority of abusers are men (Dubé and Hébert 1988; Cortoni et al. 2017), it seems consistent that their voices may be over-represented in voice hearing.

Although basic phenomenological characteristics of voices such as loudness, frequency, controllability, and amount of negative content were very similar in men and women, women showed greater amounts of distress caused by

the voices as well as a persistence of voices for longer periods of time, irrespective of the gender of the voice heard. To date, the body of evidence on gender differences in stress responsivity is conflicting, and both increased and decreased emotional reactivity/stress sensitivity have been reported in women (Riecher-Rössler et al. 2018). As pointed out by Riecher-Rössler (2018), these inconsistencies may arise from methodological differences, type of stress stimulus, and possibly also women's estradiol level fluctuations during the menstrual cycle, which are known to effect stress response. To our knowledge, our study is the only study testing gender differences with regard to distress and life disruption for AH specifically, and therefore, findings are in need for replication. Confounding factors such as reporting biases (i.e., men's tendency to underreport symptoms), as depicted for other psychiatric disorders (Sigmon et al. 2005), were not accounted for in our study and should be considered in future studies.

Furthermore, our data suggests that women perceive their voices more frequently from inside and/or closer to their head than men. This contrasts findings of McCarthy-Jones et al. (2015) and also requires further replication. Underlying factors influencing the suggested gender differences in the externalization of voices remain unclear.

We report, for the first time, that one of the most distressing and dangerous subgroups of voices, AH that command the voice hearer to harm others (Shawyer et al. 2003; Birchwood et al. 2014), is predominantly male. This is in line with the findings from a large body of evidence that investigated gender differences in aggressive behavior and suggests stronger tendencies for the externalization of aggression as well as more direct aggressive behaviors in men (Denson et al. 2018; Zaroff and D'Amato, 2015). Considering the role of possible top-down mechanisms and the role of prior expectations in voice identity processing (Clark 2013; Badcock 2016), stereotypes of masculinity (i.e., the aggressive male) may inform voice gender attribution in aggressive hallucinations with a tendency to perceive them as male entities.

Investigating gender differences in voice appraisals in different constellations of voice-voice hearer dyads, we found that male voice hearers experience male voices as significantly more malevolent than female voices, while female voice hearers rated their voices high in malevolence irrespective of their gender (female voices: mean = 1.520, SD = 0.894; male voices: mean = 1.576, SD = 1.095). Numerous studies have pointed towards higher general rates of emotional reactivity as well as higher levels of hostile attributional bias in women (Mathieson et al. 2011), which is in line with the aforementioned finding of women's high ratings for perceived



malevolence independent of voice gender. Though there is some evidence that gender-specific emotional reactivity to social cues is influenced not only by the gender of the perceiver but also the gender of the expresser (Wiggert et al. 2015), respective studies on the specifics of verbal social content (as delivered in VAH) are lacking and pose an interesting field for future studies.

Stereotypical masculine traits (i.e., instrumentality) correlated significantly with various aspects of perceptions of power between voice and voice hearer; i.e., participants with high instrumentality scores perceived themselves as more powerful compared to their most dominant voice. Furthermore, instrumentality correlated positively with perceptions of benevolence as well as emotional engagement in male voice hearers that perceived a male dominant voice. High levels of instrumentality in women were associated with perceiving their dominant voice as less omnipotent, irrespective of the voice's gender. Stereotypical feminine traits (i.e., expressivity) had limited impact on perceptions of power or voice appraisals and seem to be of negligible relevance for these aspects of voice hearing.

Considering the extensive evidence for positive clinical outcomes associated with voice hearers' perceived relative power (Birchwood et al. 2000; Barrowcliff and Haddock 2006; Paulik 2012) and the strong association between perceptions of power and instrumentality in our study, we suggest the integration of therapeutic components that strengthen instrumental traits (e.g., assertiveness training or self-esteem work) into overall therapeutic concepts for voice hearing to be feasible targets for therapeutic interventions. In this context, relating therapy, a therapeutic intervention that targets voice hearers' interpersonal relating and assertiveness strategies, has been tested in a pilot randomized controlled trial and was shown to be effective in reducing auditory hallucination distress (Hayward et al. 2016a). AVATAR therapy, a novel therapeutic method where voice hearers engage in face-to-face dialogue with a digital representation (avatar) of their persecutory voice, also targets the development of instrumental traits in terms of helping voice hearers to reclaim power within the relationship and work on self-esteem and negative selfattributions (Ward et al. 2020). In a typical AVATAR therapy session, the voice hearer is exposed to verbatim critical or hostile hallucinatory content via the digital voice representation (avatar) while being supported by the therapist to respond assertively, e.g., make a self-affirming statement or call the avatar out on exaggerating its power (Ward et al. 2020). A randomized controlled trial investigating the effect of AVATAR therapy on verbal hallucinations compared with a supportive counseling control group showed a reduction in the severity of verbal hallucinations with a large effect size (Craig et al. 2018). To our knowledge, there has been no research on effects of CBT manuals for psychosis on instrumental traits specifically. One study by Hall and Tarrier (2003), however,

found that a cognitive behavioral intervention specifically targeted to improve self-esteem, as an adjunct to treatment as usual, resulted in clinical benefits in terms of increased self-esteem, decreased psychotic symptomatology, and improved social functioning.

One limitation of the present study was the relatively low statistical power to detect gender differences with small or even medium effect sizes in comparisons that involved specific subgroups of our sample, e.g., the gender-wise evaluation of different dyadic voice-voice hearer constellations. This may have led to type 2 error, especially in calculations in the "male voice hearer on female dominant voice" subgroup, where case numbers were particularly low.

Furthermore, due to the nature of the sample, our findings cannot be generalized to non-schizophrenic groups of voice hearers.

# **Conclusion**

In summary, the current study contributes to a deeper understanding of gender differences and the role of "masculine" and "feminine" traits in the voice hearing experience. It is the first study to investigate different constellations of gender membership within interactional voice-voice hearer dyads and suggest respective effects of specific gendered voice-voice hearer constellations.

Our findings have a number of interesting implications for etiological models of voice hearing as well as clinical implications. It should be highlighted that, even though we found similar basic phenomenological voice characteristics in both genders, women experienced significantly more subjective distress caused by the voices. This adds an additional risk factor for unfavorable clinical outcomes in women. Furthermore, we found that instrumentality correlated significantly with the perception of power differentials between voice and voice hearer; i.e., high levels of instrumental traits correlated with high levels of perceived power, strength, self-confidence, etc. in relation to the voice. This effect was particularly pronounced in women. Considering the extensive evidence for positive clinical outcomes associated with voice hearers' perceived relative power (Birchwood et al. 2000; Barrowcliff and Haddock 2006; Paulik 2012), we suggest the integration of therapeutic components that strengthen instrumental traits (e.g., assertiveness training or self-esteem work) into overall therapeutic concepts and psychotherapeutic/psychological interventions for voice hearing. This should be considered especially in the treatment of women.



Acknowledgements The authors thank all individuals who participated in the study. Furthermore, we thank the Social Psychiatric Services of the Caritas Vienna, the Social Psychiatric Services of Vienna (PSD), and the Department of Psychiatry of the University Hospital Tulln for their dedicated help in participant recruitment. Last, but not least, we thank Ingrid Sibitz for her commitment and valuable input during the early stages of the project.

Author contribution Stefanie Suessenbacher: Study design, data collection, data analysis, data interpretation, and manuscript preparation

Andrea Gmeiner: Data collection, data analysis, data interpretation, and manuscript preparation

Tamara Diendorfer: Data analysis, data interpretation, and manuscript preparation

Beate Schrank: Study design, data interpretation, and manuscript preparation

Annemarie Unger: Data collection, data interpretation, and manuscript preparation

Michaela Amering: Study design, statistical analysis, data interpretation, and manuscript preparation

**Funding** Open access funding provided by the Medical University of Vienna. This work has been supported by the Anniversary Fund of the Oesterreichische Nationalbank (M.A., Ref. 16390).

Data availability The data that support the findings of this study are available from the corresponding author (S.SK) upon reasonable request.

Code availability Not applicable

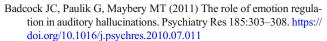
## **Declarations**

**Conflict of interest** The authors declare no competing interests.

Open Access This article is licensed under a Creative Commons Attribution 4.0 International License, which permits use, sharing, adaptation, distribution and reproduction in any medium or format, as long as you give appropriate credit to the original author(s) and the source, provide a link to the Creative Commons licence, and indicate if changes were made. The images or other third party material in this article are included in the article's Creative Commons licence, unless indicated otherwise in a credit line to the material. If material is not included in the article's Creative Commons licence and your intended use is not permitted by statutory regulation or exceeds the permitted use, you will need to obtain permission directly from the copyright holder. To view a copy of this licence, visit <a href="https://creativecommons.org/licenses/by/4.0/">https://creativecommons.org/licenses/by/4.0/</a>.

# References

- Athenstaedt U, Heinzle C, Lerchbaumer G (2008) Gender subgroup self-categorization and gender role self-concept. Sex Roles 58:266–278. https://doi.org/10.1007/s11199-007-9288-z
- Badcock JC (2010) The cognitive neuropsychology of auditory hallucinations: a parallel auditory pathways framework. Schizophr Bull 36: 576–584. https://doi.org/10.1093/schbul/sbn128
- Badcock JC (2016) A neuropsychological approach to auditory verbal hallucinations and thought insertion - grounded in normal voice perception. Rev Philos Psychol 7:631–652. https://doi.org/10. 1007/s13164-015-0270-3
- Badcock JC, Chhabra S (2013) Voices to reckon with: perceptions of voice identity in clinical and non-clinical voice hearers. Front Hum Neurosci 7:114. https://doi.org/10.3389/finhum.2013.00114



- Barrowcliff AL, Haddock G (2006) The relationship between command hallucinations and factors of compliance: a critical review of the literature. J Forens Psychiatry Psychol 17:266–298. https://doi.org/ 10.1080/14789940500485078
- Baumann O, Belin P (2010) Perceptual scaling of voice identity: common dimensions for different vowels and speakers. Psychol Res Psychol Forsch 74:110–120. https://doi.org/10.1007/s00426-008-0185-z
- Benjamin LS (1989) Is chronicity a function of the relationship between the person and the auditory hallucination? Schizophr Bull 15:291– 310
- Benjamini Y, Hochberg Y (1995) Controlling the false discovery rate: a practical and powerful approach to multiple testing. J R Stat Soc Ser B 57:289–300
- Birchwood M, Meaden A, Trower P et al (2000) The power and omnipotence of voices: subordination and entrapment by voices and significant others. Psychol Med 30:337–344
- Birchwood M, Gilbert P, Gilbert J et al (2004) Interpersonal and rolerelated schema influence the relationship with the dominant 'voice' in schizophrenia: a comparison of three models. Psychol Med 34: 1571–1580. https://doi.org/10.1017/S0033291704002636
- Birchwood M, Michail M, Meaden A, Tarrier N, Lewis S, Wykes T, Davies L, Dunn G, Peters E (2014) Cognitive behaviour therapy to prevent harmful compliance with COMMAND hallucinations (COMMAND): a randomised controlled trial. Lancet Psychiatry 1: 23–33. https://doi.org/10.1016/S2215-0366(14)70247-0
- Busner J, Targum SD (2007) The clinical global impressions scale: applying a research tool in clinical practice. Psychiatry (Edgmont) 4: 28–37
- Chadwick P, Lees S, Birchwood M (2000) The revised beliefs about voices questionnaire (BAVQ-R). Br J Psychiatry 177:229–232
- Chhabra S, Badcock JC, Maybery MT, Leung D (2012) Voice identity discrimination in schizophrenia. Neuropsychologia 50:2730–2735. https://doi.org/10.1016/J.NEUROPSYCHOLOGIA.2012.08.006
- Clark A (2013) Whatever next? Predictive brains, situated agents, and the future of cognitive science. Behav Brain Sci 36:181–204. https:// doi.org/10.1017/S0140525X12000477
- Cortoni F, Babchishin KM, Rat C (2017) The proportion of sexual offenders who are female is higher than thought. Crim Justice Behav 44:145–162. https://doi.org/10.1177/0093854816658923
- Craig TK, Rus-Calafell M, Ward T et al (2018) AVATAR therapy for auditory verbal hallucinations in people with psychosis: a singleblind, randomised controlled trial. Lancet Psychiatry 5:31–40. https://doi.org/10.1016/S2215-0366(17)30427-3
- Denson TF, O'Dean SM, Blake KR, Beames JR (2018) Aggression in women: behavior, brain and hormones. Front Behav Neurosci 12: 81. https://doi.org/10.3389/fnbeh.2018.00081
- DeVylder JE, Hilimire MR (2015) Suicide risk, stress sensitivity, and self-esteem among young adults reporting auditory hallucinations. Health Soc Work 40:175–181
- Drake R, Haddock G, Tarrier N, Bentall R, Lewis S (2007) The psychotic symptom rating scales (PSYRATS): their usefulness and properties in first episode psychosis. Schizophr Res 89:119–122. https://doi.org/10.1016/j.schres.2006.04.024
- Dubé R, Hébert M (1988) Sexual abuse of children under 12 years of age: a review of 511 cases. Child Abuse Negl 12:321–330
- Eagly AH (1987) Sex differences in social behavior: a social-role interpretation. L. Erlbaum Associates
- Fujita J, Takahashi Y, Nishida A, Okumura Y, Ando S, Kawano M, Toyohara K, Sho N, Minami T, Arai T (2015) Auditory verbal hallucinations increase the risk for suicide attempts in adolescents with suicidal ideation. Schizophr Res 168:209–212. https://doi.org/ 10.1016/j.schres.2015.07.028



- Hacker D, Birchwood M, Tudway J, Meaden A, Amphlett C (2008) Acting on voices: omnipotence, sources of threat, and safety-seeking behaviours. Br J Clin Psychol 47:201–213. https://doi.org/10.1348/014466507X249093
- Haddock G, McCarron J, Tarrier N, Faragher EB (1999) Scales to measure dimensions of hallucinations and delusions: the psychotic symptom rating scales (PSYRATS). Psychol Med 29:879–889
- Hall PL, Tarrier N (2003) The cognitive-behavioural treatment of low self-esteem in psychotic patients: a pilot study. Behav Res Ther 41:317–332. https://doi.org/10.1016/S0005-7967(02)00013-X
- Haro JM, Kamath SA, Ochoa S, Novick D, Rele K, Fargas A, Rodríguez MJ, Rele R, Orta J, Kharbeng A, Araya S, Gervin M, Alonso J, Mavreas V, Lavrentzou E, Liontos N, Gregor K, Jones PB, on behalf of the SOHO Study Group (2003) The clinical global impression-schizophrenia scale: a simple instrument to measure the diversity of symptoms present in schizophrenia. Acta Psychiatr Scand Suppl 107:16–23
- Hayward M (2003) Interpersonal relating and voice hearing: to what extent does relating to the voice reflect social relating? Psychol Psychother Theory Res Pract 76:369–383. https://doi.org/10.1348/ 147608303770584737
- Hayward M, Berry K, Ashton A (2011) Applying interpersonal theories to the understanding of and therapy for auditory hallucinations: a review of the literature and directions for further research. Clin Psychol Rev 31:1313–1323. https://doi.org/10.1016/j.cpr.2011.09. 001
- Hayward M, Jones A-M, Bogen-Johnston L, Thomas N, Strauss C (2016a) Relating therapy for distressing auditory hallucinations: a pilot randomized controlled trial. Schizophr Res 183:137–142. https://doi.org/10.1016/j.schres.2016.11.019
- Hayward M, Slater L, Berry K, Perona-Garcelán S (2016b) Establishing the "fit" between the patient and the therapy: the role of patient gender in selecting psychological therapy for distressing voices. Front Psychol 7:424. https://doi.org/10.3389/fpsyg.2016.00424
- Jacklin CN, Maccoby EE (1978) Social behavior at thirty-three months in same-sex and mixed-sex dyads. Child Dev 49:557. https://doi.org/ 10.2307/1128222
- Ko SJ, Judd CM, Blair IV (2006) What the voice reveals: within- and between-category stereotyping on the basis of voice. Personal Soc Psychol Bull 32:806–819. https://doi.org/10.1177/ 0146167206286627
- Kronmüller K-T, von Bock A, Grupe S, Büche L, Gentner NC, Rückl S, Marx J, Joest K, Kaiser S, Vedder H, Mundt C (2011) Psychometric evaluation of the psychotic symptom rating scales. Compr Psychiatry 52:102–108. https://doi.org/10.1016/j.comppsych.2010. 04.014
- Kumari R, Chaudhury S, Kumar S et al (2013) Dimensions of hallucinations and delusions in affective and nonaffective illnesses. ISRN Psychiatry 2013:616304–616310. https://doi.org/10.1155/2013/616304
- Latinus M, Taylor MJ (2012) Discriminating male and female voices: differentiating pitch and gender. Brain Topogr 25:194–204. https://doi.org/10.1007/s10548-011-0207-9
- Legg L, Gilbert P (2006) A pilot study of gender of voice and gender of voice hearer in psychotic voice hearers. Psychol Psychother 79:517– 527
- León-Palacios Mde G , Úbeda-Gómez J, Escudero-Pérez S, Barros-Albarán MD, López-Jiménez AM, Perona-Garcelán S (2015) Auditory verbal hallucinations: can beliefs about voices mediate the relationship patients establish with them and negative affect? Span J Psychol 18:E76. https://doi.org/10.1017/sjp.2015.77
- Maccoby EE (1990) Gender and relationships: a developmental account. Am Psychol 45:513–520. https://doi.org/10.1037/0003-066X.45.4.
- Mathieson LC, Murray-Close D, Crick NR, Woods KE, Zimmer-Gembeck M, Geiger TC, Morales JR (2011) Hostile intent

- attributions and relational aggression: the moderating roles of emotional sensitivity, gender, and victimization. J Abnorm Child Psychol 39:977–987. https://doi.org/10.1007/s10802-011-9515-5
- McCarthy-Jones S, Trauer T, Mackinnon A, Sims E, Thomas N, Copolov DL (2014) A new phenomenological survey of auditory hallucinations: evidence for subtypes and implications for theory and practice. Schizophr Bull 40:231–235. https://doi.org/10.1093/schbul/sbs156
- McCarthy-Jones S, Castro Romero M, McCarthy-Jones R, Dillon J, Cooper-Rompato C, Kieran K, Kaufman M, Blackman L (2015) Hearing the unheard: an interdisciplinary, mixed methodology study of women's experiences of hearing voices (auditory verbal hallucinations). Front Psychiatry 6:181. https://doi.org/10.3389/fpsyt. 2015.00181
- Nayani TH, David AS (1996) The auditory hallucination: a phenomenological survey. Psychol Med 26:177–189
- Paulik G (2012) The role of social schema in the experience of auditory hallucinations: a systematic review and a proposal for the inclusion of social schema in a cognitive Behavioural model of voice hearing. Clin Psychol Psychother 19:459–472. https://doi.org/10.1002/cpp. 768
- Peters ER, Williams SL, Cooke MA, Kuipers E (2012) It's not what you hear, it's the way you think about it: appraisals as determinants of affect and behaviour in voice hearers. Psychol Med 42:1507–1514. https://doi.org/10.1017/S0033291711002650
- Pisanski K, Rendall D (2011) The prioritization of voice fundamental frequency or formants in listeners' assessments of speaker size, masculinity, and attractiveness. J Acoust Soc Am 129:2201–2212. https://doi.org/10.1121/1.3552866
- Reynolds N, Scragg P (2010) Compliance with command hallucinations: the role of power in relation to the voice, and social rank in relation to the voice and others. J Forens Psychiatry Psychol 21:121–138. https://doi.org/10.1080/14789940903194111
- Ridgeway CL (2008) Framed before we know it: how gender shapes social relations. Gend Soc 23:145–160. https://doi.org/10.1177/0891243208330313
- Riecher-Rössler A, Butler S, Kulkarni J (2018) Sex and gender differences in schizophrenic psychoses a critical review. Arch od Women's Ment Heal 21:627–648. https://doi.org/10.1007/s00737-018-0847-9
- Robson G, Mason O (2015) Interpersonal processes and attachment in voice-hearers. Behav Cogn Psychother 43:655–668. https://doi.org/10.1017/S1352465814000125
- Rudman LA, Glick P (2008) The social psychology of gender: how power and intimacy shape gender relations. The Guilford Press, New York
- Runge TE, Frey D, Gollwitzer PM, Helmreich RL, Spence JT (1981) Masculine (instrumental) and feminine (expressive) traits. J Cross-Cult Psychol 12:142–162. https://doi.org/10.1177/0022022181122002
- Sartorius N, Janca A (1996) Psychiatric assessment instruments developed by the World Health Organization. Soc Psychiatry Psychiatr Epidemiol 31:55–69
- Shawyer F, Mackinnon A, Farhall J, Trauer T, Copolov D (2003) Command hallucinations and violence: implications for detention and treatment. Psychiatry Psychol Law 10:97–107. https://doi.org/ 10.1375/pplt.2003.10.1.97
- Sieverding M, Alfermann D (1992) Geschlechtsrollen und Geschlechtsstereotype Instrumentelles (maskulines) und expressives (feminines) Selbstkonzept: ihre Bedeutung für die Geschlechtsrollenforschung. Zeitschrift für Sozialpsychiatrie 23:6– 15
- Sigmon ST, Pells JJ, Boulard NE, Whitcomb-Smith S, Edenfield TM, Hermann BA, LaMattina SM, Schartel JG, Kubik E (2005) Gender differences in self-reports of depression: the response bias



720 S. Suessenbacher-Kessler et al.

hypothesis revisited. Sex Roles 53:401–411. https://doi.org/10. 1007/s11199-005-6762-3

- Sokhi DS, Hunter MD, Wilkinson ID, Woodruff PWR (2005) Male and female voices activate distinct regions in the male brain. Neuroimage 27:572–578. https://doi.org/10.1016/j.neuroimage. 2005.04.023
- Sorrell E, Hayward M, Meddings S (2010) Interpersonal processes and hearing voices: a study of the association between relating to voices and distress in clinical and non-clinical hearers. Behav Cogn Psychother 38:127–140. https://doi.org/10.1017/S1352465809990506
- Upthegrove R, Ives J, Broome MR, Caldwell K, Wood SJ, Oyebode F (2016) Auditory verbal hallucinations in first-episode psychosis: a phenomenological investigation. Br J Psychiatry Open 2:88–95. https://doi.org/10.1192/bjpo.bp.115.002303
- van Oosterhout B, Krabbendam L, Smeets G, van der Gaag M (2013) Metacognitive beliefs, beliefs about voices and affective symptoms in patients with severe auditory verbal hallucinations. Br J Clin Psychol 52:235–248. https://doi.org/10.1111/bjc.12011
- Vilhauer RP (2017) Characteristics of inner reading voices. Scand J Psychol 58:269–274. https://doi.org/10.1111/sjop.12368

- Ward T, Rus-Calafell M, Ramadhan Z, Soumelidou O, Fornells-Ambrojo M, Garety P, Craig TKJ (2020) AVATAR therapy for distressing voices: a comprehensive account of therapeutic targets. Schizophr Bull 46:1038–1044. https://doi.org/10.1093/schbul/sbaa061
- Waters FAV, Badcock JC (2009) Memory for speech and voice identity in schizophrenia. J Nerv Ment Dis 197:887–891. https://doi.org/10. 1097/NMD.0b013e3181c29a76
- Wiggert N, Wilhelm FH, Derntl B, Blechert J (2015) Gender differences in experiential and facial reactivity to approval and disapproval during emotional social interactions. Front Psychol 6:1372. https://doi. org/10.3389/fpsyg.2015.01372
- Zaroff CM, D'Amato RC (2015) The neuropsychology of men: a developmental perspective from theory to evidence-based practice. Springer Science+Business Media, New York
- Corstens D, Longden E (2013) The origins of voices: links between life history and voice hearing in a survey of 100 cases. Psychosis 5(3): 270-285. https://doi.org/10.1080/17522439.2013.816337

**Publisher's note** Springer Nature remains neutral with regard to jurisdictional claims in published maps and institutional affiliations.

