REVIEW



Ancestral self-compatibility facilitates the establishment of allopolyploids in Brassicaceae

Polina Yu. Novikova¹ · Uliana K. Kolesnikova¹ · Alison Dawn Scott¹

Received: 29 June 2022 / Accepted: 20 September 2022 / Published online: 25 October 2022 © The Author(s) 2022

Abstract

Self-incompatibility systems based on self-recognition evolved in hermaphroditic plants to maintain genetic variation of offspring and mitigate inbreeding depression. Despite these benefits in diploid plants, for polyploids who often face a scarcity of mating partners, self-incompatibility can thwart reproduction. In contrast, self-*compatibility* provides an immediate advantage: a route to reproductive viability. Thus, diploid selfing lineages may facilitate the formation of new allopolyploid species. Here, we describe the mechanism of establishment of at least four allopolyploid species in Brassicaceae (*Arabidopsis suecica, Arabidopsis kamchatica, Capsella bursa-pastoris,* and *Brassica napus*), in a manner dependent on the prior loss of the self-incompatibility mechanism in one of the ancestors. In each case, the degraded *S*-locus from one parental lineage was dominant over the functional *S*-locus of the outcrossing parental lineage. Such dominant loss-of-function mutations promote an immediate transition to selfing in allopolyploids and may facilitate their establishment.

Keywords Self-incompatibility · Polyploidy · S-locus · Brassicaceae

Links between selfing and polyploidy

Polyploids are organisms with more than two complete sets of chromosomes, resulting from whole-genome duplication within one lineage (autopolyploids) or between different lineages (allopolyploids). All extant diploid plants are ancient polyploids (Masterson 1994), and about 30% of flowering plants are recent polyploids (neopolyploids) with relatively equal contributions of auto- and allo-origins (Wood et al. 2009; Barker et al. 2016). Despite the ubiquity of this phenomenon, newly formed polyploids are rarely successful over evolutionary timescales (Mayrose et al. 2011), as many factors can impede their survival.

The first reproductive challenge of new polyploids is faithful segregation of doubled chromosomes during meiosis (Bomblies et al. 2015, 2016), which may require genetic

This article is part of a special collection "Plant meiosis: A fertile field".

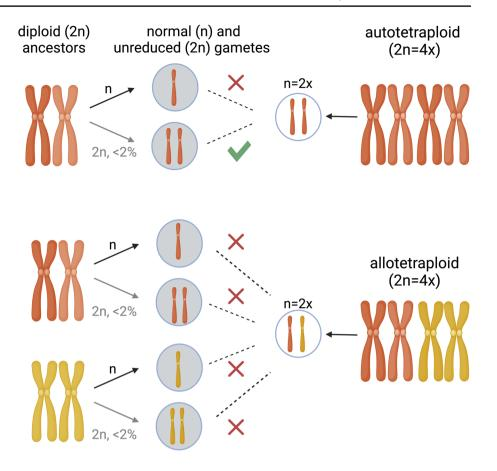
Polina Yu. Novikova pnovikova@mpipz.mpg.de

adaptation in both auto- and allopolyploids. Specific variants in genes mediating synapsis (which reduce recombination between homologous chromosomes) seem to be under strong selection in autopolyploids (Yant et al. 2013; Bray et al. 2020; Morgan et al. 2020; Seear et al. 2020; Bohutínská et al. 2021), while genes reducing homoeologous exchanges are selected for in allopolyploids (Riley and Chapman 1958; Sears 1977; Jenczewski et al. 2003; Henry et al. 2014; Burns et al. 2021).

The scarcity or complete absence of mating partners with compatible karyotypes is another challenge for emerging polyploids (Levin 1975). While new autopolyploid individuals are compatible with the 2n gametes of their diploid progenitors, new allopolyploids may require self-compatibility to propagate sexually (Fig. 1). Additionally, reproductive competition with diploids, which are present in larger numbers, can limit the availability of mating partners for new polyploids (Levin 1975). Although the overall association between selfing and polyploidy is relatively weak (Mable 2004), there are stronger correlations between specific types of genetically based self-incompatibilities and different types of polyploids (Mable 2004; Barringer 2007; Husband et al. 2008). The formation of a stably reproducing population from newly originated rare polyploids can be promoted by a transition to self-fertilization (Shimizu et al. 2004). While

¹ Department of Chromosome Biology, Max Planck Institute for Plant Breeding Research, Carl-von-Linne-Weg 10, 50829 Cologne, Germany

Fig. 1 Newly formed polyploids often lack mating partners with compatible karyotypes. While autotetraploids are compatible with rare (<2% in Brassicaceae on average (Kreiner et al. 2017b)) unreduced gametes from the diploid ancestral populations, allotetraploids are not. Immediate transition to self-compatibility in allotetraploids could facilitate their establishment



a transition to selfing in diploids often leads to inbreeding depression when deleterious recessive mutations are exposed in homozygotes, in polyploids the negative impacts of selfing may be alleviated by additional allelic copies that mask recessive mutations and maintain high fitness (Lande and Schemske 1985; Comai 2005; Rosche et al. 2017).

Any polyploid originates from a cell cycle abnormality, either meiotic, leading to unreduced gametes, or mitotic, leading to somatic doubling. A polyploid individual can directly form as a result of two unreduced gametes merging, or in following generations via a so-called "triploid bridge" after the merging of an unreduced gamete with a haploid gamete. A diploid plant with a somatically doubled meristem can also form 2n (or higher ploidy) gametes or even give rise to polyploid seeds if the plant is self-compatible. Various transitions from diploidy to polyploidy were reviewed by Comai (2005). While unreduced gametes are considered the primary cause of polyploidy (Thompson and Lumaret 1992; Bretagnolle and Thompson 1995; Kreiner et al. 2017a) and the evidence for somatic doubling is scarce (Newton and Pellew 1929; Nasrallah et al. 2007; Bachmann et al. 2021), the relative contribution of each route to polyploid formation is unknown.

Apart from aiding the establishment of polyploids, selfing can also have a direct effect on their formation by promoting unreduced (2n) gamete formation (Kreiner et al. 2017b), which complicates inference of the causality between selfcompatibility and whole-genome duplications. In natural plant populations, the rate of 2n gamete formation is usually lower than 2%, but is highly variable, with many factors affecting the rate (e.g. reproductive mode and life history) (Kreiner et al. 2017b). For example, selfing plants experience lower selection pressure on correct meiotic outcomes and thus have higher rates of unreduced gametes (Kreiner et al. 2017b), which suggests yet another way selfing can promote the origin of polyploids. At the same time, 2n gametes are experimentally inducible under stress conditions (De Storme et al. 2012; Mason and Pires 2015; Zhou et al. 2015), such as extreme temperature (Mason et al. 2011; Mason and Pires 2015; Zhou et al. 2015). This may explain the association of natural polyploids with harsh environments (Vanneste et al. 2014; Lohaus and Van de Peer 2016; Van de Peer et al. 2017; Novikova et al. 2018), although a putative adaptive advantage of polyploids could drive this association.

Types of genetic self-incompatibility and association with polyploidy

One way to classify self-incompatibility in plants is based on the genetics underlying pollen phenotype. In the so-called gametophytic self-incompatibility type, the phenotype of pollen is determined by its own haploid genome. In the sporophytic self-incompatibility type, the phenotype of pollen is determined by the diploid anther genome. The prevailing "gametophytic type" is an umbrella term for at least two mechanistically different systems, one characteristic of Solanaceae, Rosaceae, and Scrophulariaceae, based on the S-RNase degradation of pollen tubes, the other found in Papaveraceae, where pollen tube growth is inhibited by Ca^{2+} influx. For comprehensive reviews of the evolution and mechanisms of different self-incompatibility types, please see (Silva and Goring 2001; Takayama and Isogai 2005; Charlesworth et al. 2005).

Interestingly, in the Solanaceae-like gametophytic selfincompatibility system, polyploidization itself can automatically lead to selfing (Entani et al. 1999; Takayama and Isogai 2005; Robertson et al. 2011; Zenil-Ferguson et al. 2019). In this case, self-incompatibility in diploids is based on a heterozygous (S_1S_2) pistil expressing S_1 and S_2 cytotoxic S-RNases which are both taken up by haploid pollen (S_1 or S₂) that are only able to inhibit non-self S-RNases. In tetraploids $(S_1S_1S_2S_2)$, homozygous pollen $(S_1S_1 \text{ or } S_2S_2)$ is also rejected, while a heterozygous pollen (S_1S_2) can inhibit both types of S-RNases and is therefore compatible (McClure 2009). In the other gametophytic Papaveraceaelike systems, the association between polyploidy and selfing is not as strong and there is no evidence that whole-genome duplications can cause self-incompatibility loss (Mable 2004; Paape et al. 2011). Families with sporophytic selfincompatibility system also did not show a strong association between polyploidy and selfing (Mable 2004). Based on the few known examples from the Brassicaceae family it seems that while autopolyploids can maintain an ancestral outcrossing mating type (Dart et al. 2004; Hollister et al. 2012; Hohmann et al. 2014; Novikova et al. 2016, 2018; Melichárková et al. 2020), a transition to selfing is more common in allopolyploids and probably aids their establishment (Okamoto et al. 2007; Tsuchimatsu et al. 2012; Kitashiba and Nasrallah 2014; Novikova et al. 2017; Akiyama et al. 2020; Bachmann et al. 2021; Kolesnikova et al. 2022). The majority of polyploid Brassicaceae are lacking either information on origin (allo vs auto) and/or mating system (self-compatible vs self-incompatible), not to mention the genotypes underlying mating types. We thus focus our review on the few allotetraploid Brassicaceae species with known S-locus genotypes and draw parallels in the genetic mechanism of their transition to selfing.

Sporophytic self-incompatibility in Brassicaceae

Sporophytic self-incompatibility in Brassicaceae is based on the recognition between the pistil receptor (SRK, S receptor kinase) and pollen ligand (SP11/SCR, S-locus protein 11/S-locus cysteine-rich protein), which initiates a kinase cascade inhibiting pollen tube growth involving autophagy (Fig. 2) (Suzuki et al. 1999; Schopfer et al. 1999; Takayama et al. 2000; Takasaki et al. 2000; Kusaba et al. 2001; Macgregor et al. 2022). SRK/SCR based self-incompatibility is ancient and most probably ancestral to all Brassicaceae (Fobis-Loisy et al. 2004). SRK is a membrane protein with the extracellular domain reacting with short SCR ligand, the trans-membrane domain passing the signal, and the cytoplasmic domain with protein kinase activity (Stein et al. 1991; Takayama et al. 2001). Both SCR and SRK proteins have conserved cysteines which are structurally important and for recognition function (Watanabe et al. 1994; Kusaba et al. 2001; Mishima et al. 2003); loss of function in either SCR or SRK leads to the breakdown of self-incompatibility (Goring et al. 1993; Nasrallah et al. 1994; Tsuchimatsu et al. 2010). The term sporophytic means that both SCR and SRK genes are expressed in the sporophytic (2n) cells: the SRK gene is expressed in the same papilla cell where the protein is localized, while SCR (or SCR/SP11) is expressed in tapetum cells of anthers, and the protein is secreted and then embedded into the pollen coat (Schopfer et al. 1999; Takayama et al. 2000).

Self-recognition genes are multiallelic and extremely diverse, sharing high proportion of polymorphism between species and even between genera (Schierup et al. 2001; Castric and Vekemans 2007). S-alleles are trans-specifically shared between the genera Arabidopsis, Crucihimalaya and Capsella (Schierup et al. 1998; Paetsch et al. 2006; Castric and Vekemans 2007; Busch et al. 2008; Tedder et al. 2011; Guo et al. 2011; Leducq et al. 2014; Zhang et al. 2019), which had a common ancestor about 11-14 million years ago (Hohmann et al. 2015; Mandáková et al. 2017). However, while Leavenworthia alabamica evolved a secondary non-syntenic S-locus (Busch et al. 2008, 2011; Chantha et al. 2013, 2017), its close relative from the same tribe, Cardamine hirsuta, has a colinear S-locus to Arabidopsis and Brassica and the S-haplogroup of selfing C. hirsuta is orthologous to A. halleri and A. lyrata S-allele from S-haplogroup 1 (Gan et al. 2016). This suggests that S-alleles are probably shared even between Arabidopsis and Cardamine, which have diverged about 18-22 Mya (Hohmann et al. 2015; Mandáková et al. 2017).

The reason for such long-standing shared variation is the active maintenance of *S*-allele diversity in outcrossing populations by frequency-dependent balancing selection (Wright

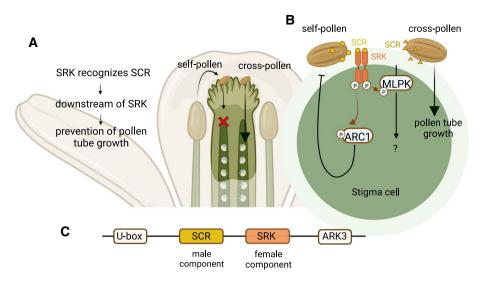


Fig. 2 The mechanism of the sporophytic self-incompatibility system, typical for the Brassicaceae family. **a** In a self-pollination attempt, the SRK receptor on the surface of the pistil will recognize the SCR ligand on the surface of pollen which will switch on a downstream signalling cascade leading to the prevention of pollen tube growth. **b** Recognition of SCR ligand by SRK receptor results in formation of a heterotetrameric structure (Ma et al. 2016) and induces autophosphorylation of SRK. ARC1 (arm repeat containing 1) and MLPK (M-locus protein kinase) interact with SRK and positively regulate the downstream reaction, as knockout of these genes can also lead to self-compatibility (Chen et al. 2019). ARC1 is an E3 ubiquitin ligase which activates proteasomal protein degradation (Stone et al. 2003;

1939: Vekemans and Slatkin 1994: Mable et al. 2003: Castric and Vekemans 2004; Kamau and Charlesworth 2005; Castric et al. 2008; Llaurens et al. 2008; Roux et al. 2013): a rare allele has more chances to propagate, while a more common allele has a higher risk to be falsely recognized as "self". Both SRK and SCR genes are linked by suppressed recombination in the S-locus which leads to their co-evolution in highly divergent S-haplotypes (Nasrallah 2005; Guo et al. 2011; Goubet et al. 2012). Outcrossing populations typically have 10-35 segregating S-alleles (Castric and Vekemans 2004) which ensures their reproductive success. Outstanding diversity of S-alleles complicates studying of self-incompatibility (Mable et al. 2018) and new S-locus alleles are still being discovered with increased availability of sequencing data and improved analytical tools (Genete et al. 2020). Several excellent reviews describe our current understanding of the sporophytic self-incompatibility mechanism (Takayama and Isogai 2005; Fujii and Takayama 2018; Jany et al. 2019; Nasrallah 2019; Durand et al. 2020); here, we only highlight the relevant features known to play a role in immediate breakdown of self-incompatibility in allotetraploids.

Samuel et al. 2008). Although *Arabidopsis/Capsella* and *Brassica* self-incompatibility systems share the same major players, some differences also exist (Yamamoto and Nishio 2014). For example, in *Brassica* SLG (S-locus glycoprotein) protein is also present in stigma, which enhances the self-incompatibility reaction upon SCR-SRK recognition (Takayama et al. 2001). c A schematic representation of the *S*-locus: genes coding for male (*SCR* in Arabidopsis or *SCR/SP11* in Brassica) and female (*SRK*) components are strongly linked together, forming a haplotype typically flanked by *U-box* (*U-box/ARM repeat protein* or *B80*) and *ARK3* (*receptor kinase 3*) genes (Kusaba et al. 2001; Hagenblad et al. 2006). *SCR* will be recognized as "self" by *SRK* from the same haplotype

Dominance mediated self-compatibility in Brassicaceae hybrids.

S-alleles can be dominant, co-dominant, or recessive and the dominance relationships can differ in pollen and stigma (Bateman 1954). SRK alleles in Brassicaceae are often codominant, so in heterozygous individuals both alleles of SRK are expressed (Hatakeyama et al. 2001; Kusaba et al. 2002; Prigoda et al. 2005; Okamoto et al. 2007), while in SCR/ SP11 co-dominance is rare and usually only one allele is expressed (Llaurens et al. 2008; Schoen and Busch 2009; Fujii and Takayama 2018). Pollen-based (SCR) dominance is more well-characterized than pistil-based (SRK) dominance, and is based on a trans-acting silencing mechanism (Tarutani et al. 2010; Durand et al. 2014). Comparison of a few dominant and recessive alleles demonstrated that a dominant S-allele produces microRNAs which can silence expression of SCR on a recessive S-allele, which possess specific targets for the microRNAs (Tarutani et al. 2010; Durand et al. 2014; Fujii and Takayama 2018). Silencing is achieved through methylation of a 5' promoter sequence of SCR on a recessive S-allele (Kusaba et al. 2002; Shiba et al. 2006). Such dominance is gradual: the more recessive the S-allele, the more targets for microRNAs from different S-alleles it has (Durand et al. 2014), meaning more opportunity to be silenced. The dominance hierarchy of *S*-alleles also appears to be shared between species, as precursors of microRNAs and their targets are tightly linked to specific S-haplotypes by suppressed recombination (Tarutani et al. 2010; Durand et al. 2014).

Although the genetics underlying the self-recognition function and the described dominance/recessiveness characteristics are both linked to the S-locus, they are uncoupled from each other. For example, an S-allele can lose self-recognition function but remain dominant. Therefore, heterozygous individuals with one non-functional S-allele can remain self-incompatible if the S-allele is recessive or co-dominant, or can become self-compatible if the S-allele with broken self-recognition is dominant (Fig. 3). As S-alleles are shared between species and the dominance mechanism acts in *trans* (Mable et al. 2004; Tarutani et al. 2010; Durand et al. 2014), S-alleles appear to interact similarly in heterozygous diploids, interspecific hybrids, and natural allopolyploids (Nasrallah et al. 2007; Okamoto et al. 2007; Tsuchimatsu et al. 2012; Kitashiba and Nasrallah 2014; Novikova et al. 2017; Bachmann et al. 2021) (Fig. 3).

The epigenetic mechanism of self-incompatibility breakdown in interspecific hybrids has been shown in the F_1 progeny of *A. thaliana* x *A. lyrata* and *C. rubella* x *C. grandiflora* crosses (Nasrallah et al. 2007). *A. thaliana* and *C. rubella* are selfing species, while *A. lyrata* and *C. grandiflora* are outcrossing. Stigmas of the F_1 hybrids resulted from a *A. thaliana* x *A. lyrata* cross were functional but failed to recognize parental *A. lyrata* pollen in a backcross, thus allowing pollen tube growth. The loss of self-incompatibility on stigmas of *A. thaliana* x *A. lyrata* hybrids was linked to aberrant splicing of *SRK* gene transcripts (Nasrallah et al. 2007). In these experiments, $F_1 A$. *thaliana* x *A. lyrata* hybrids failed to produce pollen and were effectively male-sterile due to unmatched chromosome numbers in parental genomes (n=5 and n=8 respectively). However, somatic mutation on one of the F₁ A. *thaliana* x A. *lyrata* hybrids produced neo-allopolyploids, which restored normal meiosis, produced functional pollen, and were self-fertile (Nasrallah et al. 2007).

In contrast to *A. thaliana* \times *A. lyrata* crosses, the cross between *C. rubella* and *C. grandiflora* produced fertile F₁ hybrids, as parental species have the same numbers of chromosomes (*n*=8). In the F₂ population of selfed F₁ hybrids, self-compatibility segregated as a single-locus, dominant trait: plants homozygous for the *S*-allele inherited from *C. rubella* were self-compatible; homozygous plants from *C. grandiflora* were self-incompatible, and heterozygous plants were self-compatible. However, in this case, selfcompatibility was linked to the loss of expression of *SCR* and ultimately pollen-driven (Nasrallah et al. 2007). Thus, at least two epigenetic mechanisms can lead to loss of selfincompatibility in hybrids: splicing errors of *SRK* transcripts in stigmas and downregulation of *SCR* in anthers.

Immediate transition to self-compatibility in Brassicaceae allotetraploids.

In allopolyploid species, *S*-locus homeologs on different subgenomes interact in the same manner as S-alleles in heterozygous diploids and previously described amphidiploid hybrids (Nasrallah et al. 2007; Okamoto et al. 2007; Tsuchimatsu et al. 2012; Kitashiba and Nasrallah 2014; Novikova et al. 2017; Bachmann et al. 2021) (Fig. 3). If a de novo mutation leading to a loss of the self-recognition function occurs on a dominant *S*-locus homeolog, or such a mutation inherited from a selfing progenitor with a dominant *S*-allele, this will lead to an immediate transition to selfing (Fig. 3).

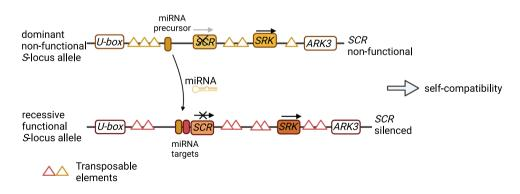


Fig. 3 Schematic representation of an immediate transition to selfing in a heterozygous individual with a loss-of-function *S*-allele dominant in anthers. Dominant *S*-alleles carry precursors that produce microR-NAs with targets on the recessive *S*-alleles. Such cross talk allows the dominant *S*-allele to silence *SCR* expression on the recessive *S*-allele, regardless of the functionality of the *SCR* on the dominant *S*-allele. Same mechanism applies for allotetraploids with non-allelic (homoeologous) *S*-loci on different subgenomes. When a dominant *S*-locus homeolog in the allotetraploid is inherited from a selfing species, it is non-functional in terms of self-recognition but can silence a functional *S*-locus homeolog inherited from outcrossing species, leading to immediate self-incompatibility breakdown To our knowledge, there are no described natural allotetraploid species in Brassicaceae that are obligate outcrossers with a fully retained self-incompatibility system. Immediate transition to selfing after an interspecific cross where one parent carries a dominant loss-of-function mutation in the S-locus can mitigate one of the first challenges on the path to allotetraploid establishment, i.e. a lack of the compatible mating partners (Fig. 1). Below, we describe four known cases where such a mechanism led to the transition to selfing in allopolyploids, thus facilitating their establishment (Table 1).

Arabidopsis suecica

Allotetraploid species A. suecica (2n = 4x = 26) originated ~16 Kya from a hybridization between maternal plant A. thaliana (2n = 10) and paternal A. arenosa (2n = 16 or)2n = 4x = 32), likely arising in Central Europe but with a current distribution in the Fennoscandian region (Hylander 1957; Price et al. 1994; Mummenhoff 1995; Sall et al. 2003; Säll et al. 2004; Jakobsson et al. 2006; Novikova et al. 2017). Based on chloroplast divergence estimations, the two parental lineages (A. arenosa and A. thaliana) diverged roughly 6 Mya (Hohmann et al. 2015; Mandáková et al. 2017). Demographic inferences based on whole genome population genetics (The 1001 Genomes Consortium 2016; Durvasula et al. 2017; Fulgione et al. 2018; Fulgione and Hancock 2018) and divergence times at S-alleles (Bechsgaard et al. 2006; Shimizu et al. 2008) concur and together suggest that the A. thaliana lineage migrated to North Africa ~ 1 Mya, where it transitioned to selfing and experienced a karyotypic change from eight chromosomes (2n = 16) to five (2n = 10)around 500 Kya. Subsequently, A. thaliana spread all over the Northern Hemisphere after the last glaciation maximum peaked at 20Kya (Beck et al. 2008; François et al. 2008; The 1001 Genomes Consortium 2016; Lee et al. 2017; Hsu et al. 2019).

To date, it is unclear whether a diploid or autotetraploid lineage of A. arenosa gave rise to allopolyploid A. suecica. Both diploid and autotetraploid lineages of A. arenosa are obligate outcrossers, suggesting that A. suecica inherited a functional S-allele from A. arenosa. The diversity of S-alleles in A. thaliana has been reduced to four non-functional haplogroups (A, B, C, and a recombinant one between A and C), which co-occur all together only in North Africa (Durvasula et al. 2017). Although A. suecica originated from multiple individual crosses, it inherited only one S-allele from A. thaliana and one from A. arenosa (Novikova et al. 2017). From A. thaliana, A. suecica inherited S-allele from S-haplogroup A where an ancestral 213-bp inversion in the SCR gene led to the loss of self-recognition in ancestral species (Tsuchimatsu et al. 2010). This A. thaliana S-allele is orthologous to A. halleri S-allele 4 (AhS4). The A. suecica

S-allele that *A. suecica* inherited from *A. arenosa* is orthologous to *A. halleri S*-allele 2 (AhS2) (Novikova et al. 2017). Using a series of controlled crosses in *A. halleri*, it was shown that AhS4 allele is dominant over AhS2 in pollen and co-dominant in pistil (Llaurens et al. 2008). The pollenbased dominance is explained by expression of mir867 from AhS4 which is able to target the first exon of AhS2 *SCR* gene (Durand et al. 2014). Both the microRNA precursor (mir867) and its target were shown to be conserved in *A. suecica S*-alleles inherited from *A. thaliana* and *A. arenosa* respectively (Novikova et al. 2017). Together this suggests that *A. suecica* could transition to self-compatibility immediately after the cross between *A. thaliana* with a dominant but non-functional *S*-allele (AhS4 with broken *SCR* gene) and *A. arenosa* with a recessive but functional *S*-allele (AhS2).

Arabidopsis kamchatica

A. kamchatica is an allotetraploid species that originated from hybridization between A. lyrata and A. halleri in East Asia (Shimizu et al. 2005; Shimizu-Inatsugi et al. 2009). Multiple haplotypes in A. kamchatica chloroplasts and S-loci suggest multiple founding hybridization events in this lineage. All of the four different chloroplast haplotypes were A. halleri-derived, suggesting that A. halleri, and not A. lyrata, always served as a maternal lineage (Shimizu-Inatsugi et al. 2009; Tsuchimatsu et al. 2012). A. halleri is an obligate outcrosser with a fragmented geographical range in Europe and in East Asia (Al-Shehbaz and O'Kane 2002). A. lyrata is predominantly outcrossing with two independently originated selfing lineages: an older one in Siberia (~140 Kya) with a wide distribution from Taymir to Chukotka (Paape et al. 2018; Kolesnikova et al. 2022), and a younger one (~10 Kya) in North America occurring around the Great Lakes region (Mable et al. 2005; Foxe et al. 2010; Griffin and Willi 2014; Carleial et al. 2017). A. halleri subsp. gemmifera from East Asia and Siberian selfing A. lyrata are genetically the closest lineages to A. kamchatica (Shimizu et al. 2005; Shimizu-Inatsugi et al. 2009; Paape et al. 2018; Kolesnikova et al. 2022). Demographic modelling based on spectra of neutral variants from the two A. kamchatica subgenomes estimated the divergence time of the hybrid species from the ancestral A. halleri in the range of ~87-105 Kya and A. lyrata in the range of 121–145 Kya (Paape et al. 2018).

The transition to selfing in Siberian A. lyrata is most probably associated with a self-incompatibility breakdown in a single individual as all of the found selfing populations in Siberia shared the same S-allele closest to A. halleri allele S12 (Kolesnikova et al. 2022). Three S-alleles segregate in the A. halleri-derived subgenome (AkS-A, AkS-B and AkS-C) and two S-alleles segregate in the A. lyrataderived subgenome (AkS-D and AkS-E) of A. kamchatica,

Allotetraploid	Maternal species, S-alleles	S-alleles	Paternal species, S-alleles		Dominance hierarchy in known S-allele combinations	Source
A. suecica	A. thaliana (SC)	A. thaliana (SC) AthS-A (AhS4), SCR non- functional	A. arenosa (SI)	AarS17 (AhS2)	AhS4 > AhS2 (anther based)	Novikova et al. (2017)
A. kamchatica	A. halleri (SI)	AkS-A (AhS26), AkS-B (AhS47), AkS-C (AhS1)	A. lyrata (SI/SC)	AkS-D (AhS12), SCR non-functional; AkS-E (AhS2)	AhS12> AhS1 (anther based); AhS26=/? AhS12 (codomi- nant in pistil); AhS47 ? AhS12; AhS47 > AhS2 (anther based)	Tsuchimatsu et al. (2012), Kolesnikova et al. (2022)
C. bursa-pastoris	C. orientalis (SC)	C. bursa-pastoris C. orientalis (SC) CbpS-B (AhS12), SCR non-functional; CbpS-? (SRR8904462)	A common ancestor of <i>C</i> . <i>rubella</i> and <i>C</i> . <i>grandiflora</i> (SI)	CbpS-A (AhS64/AhS62)	AhS 12 > AhS64/AhS62 (anther based)	Bachmann et al. (2019, 2021)
B. napus	B. rapa (SI)	class I: BnS-1 (BrS-47, SCR/ SP11 non-functional), BnS2 (BrS-21), BnS-3 (BrS-8), BnS-4 (BoS-13), BnS-5 (BrS-32); class II: BnS-7(BrS-29)	B. oleracea (SI)	BnS-6 (class II, BoS-15)	BnS-1>BnS-6 (anther based); Okamoto et al. (2007), BnS-2>BnS-6 (pistil Kitashiba and Nasrall based); BnS-3>BnS-6 (2014) (pistil based)	Okamoto et al. (2007), Kitashiba and Nasrallah (2014)
For easier compar <i>SI</i> self-incompatit alleles, and "?" sig	ison, we show A. ht ble; SC self-compat gn in cases where dc	For easier comparison, we show A. halleri orthologs of S-alleles for Arabidopsis and Capsella species in brackets SI self-incompatible; SC self-compatible. For known combinations of S-alleles in the allotetraploids, we use "alleles, and "?" sign in cases where dominance hierarchy is not known	rabidopsis and Capsella specie: of S-alleles in the allotetraploid	s in brackets ls, we use ">" sign to shov	For easier comparison, we show A. halleri orthologs of S-alleles for Arabidopsis and Capsella species in brackets SI self-incompatible; SC self-compatible. For known combinations of S-alleles in the allotetraploids, we use ">" sign to show more dominant allele on the left, "=" to show co-dominant alleles, and "?" sign in cases where dominance hierarchy is not known	eft, "=" to show co-dominant

Table 1 Examples of Brassicaceae allotetraploid species where selfing is determined by a loss-of-function mutation in the dominant S-allele

among which the AkS-D (orthologous to A. halleri S12), inherited from the Siberian selfing A. lyrata (Kolesnikova et al. 2022), is the most frequently observed (Tsuchimatsu et al. 2012). Some of the A. kamchatica accessions bearing AkS-D (AhS12) S-alleles showed incompatible reactions in pistils when crossed with pollen from A. halleri with orthologous S-alleles, suggesting that SRK gene on the AkS-D (AhS12) is functional (Tsuchimatsu et al. 2012). Siberian selfing A. lyrata accessions either completely lost SCR gene or lost one of the conserved cysteines important for structural integrity of the SCR protein (Kolesnikova et al. 2022). Together this suggests that the loss of self-incompatibility in Siberian selfing A. lyrata is most probably male-driven and one of the S-alleles that A. kamchatica inherited from A. lyrata (AkS-D/AhS12) had unfunctional SCR. All three combinations of homeologs with AkS-D/AhS12 S-allele on the A. lyrata subgenome and AkS-A/AhS26, AkS-B/ AhS47 or AkS-C/AhS1 on A. halleri subgenome of A. kamchatica are possible and have been shown in the population data (Tsuchimatsu et al. 2012). A. halleri S-allele S12 is predicted to be pistil-dominant over S1 allele as S12 contains the microRNA precursor sequence *mirS3*, which may silence SCR gene expression on S1 allele (Llaurens et al. 2008; Durand et al. 2014). The S-locus of selfing Siberian A. lyrata also contains mirS3 sequence (Kolesnikova et al. 2022). This suggests that in the combination with A. halleri S1 homeolog (AkSRK-C) in A. kamchatica, A. lyrata homeolog will silence SCR expression of A. halleri homeolog and turn A. kamchatica with this combination of S-alleles into a self-compatible plant in the first generation (Table 1). The potential mechanism of self-incompatibility breakdown in A. kamchatica with other combinations of S-locus homeologs is less clear (Table 1).

Although geographic distributions of *A. halleri* and *A. lyrata*, close relatives of *A. kamchatica* progenitors, also overlap in Europe (Clauss and Koch 2006; Schmickl et al. 2010) and crosses between *A. halleri* and *A. lyrata* in Europe do not display any obvious genetic incompatibilities (Sarret et al. 2009), the allotetraploid *A. kamchatica* formed only in East Asia. As selfing *A. lyrata* populations were found only in Siberia and North America and not in Europe (Mable et al. 2005; Foxe et al. 2010; Hu et al. 2011; Griffin and Willi 2014; Kolesnikova et al. 2022), this suggests that the possibility of forming a self-compatible hybrid in East Asia facilitated the establishment of allopolyploid *A. kamchatica* in this region.

Capsella bursa-pastoris

Capsella and *Arabidopsis* diverged 8–10 Mya and belong to the same lineage I clade of Brassicaceae (Hohmann et al. 2015; Mandáková et al. 2017). Of the three diploid species in *Capsella*, two are self-compatible (*C. rubella* and *C.* *orientalis*) and one is an obligate outcrosser (*C. grandiflora*) (Guo et al. 2009; Hurka et al. 2012). Currently, *C. orientalis* is distributed in central Asia, while *C. rubella* and *C. grandiflora* are generally restricted to the European continent. Despite their present distribution, their ranges overlapped in the past, as they hybridized to form an allotetraploid *Capsella bursa-pastoris* about 200–300 Kya via hybridization between selfing *C. orientalis* and a common ancestor of *C. rubella* and *C. grandiflora* (Douglas et al. 2015; Kasianov et al. 2017). Speciation of *C. rubella* from the obligate outcrosser *C. grandiflora* is more recent, about 30–50 Kya, and associated with a transition to self-compatibility in a single individual (Guo et al. 2009; Slotte et al. 2013; Koenig et al. 2019).

Analysis of chloroplast sequences of Capsella genus showed that maternal contribution to the allotetraploid C. bursa-pastoris came from C. orientalis (Hurka et al. 2012; Omelchenko et al. 2020). Extensive haplotype sharing between C. orientalis and C. bursa-pastoris suggested that ancestral C. orientalis was highly homozygous and therefore already selfing when it contributed to C. bursa-pastoris (Douglas et al. 2015). Transition to selfing in *C. orientalis* is associated with a single frame-shift deletion in the SCR gene, which was found to be fixed across 32 C. orientalis samples from 18 populations (Bachmann et al. 2019). All the C. orientalis samples shared the same S-allele. Because selfing in C. orientalis is associated with a single S-allele, the timing of the transition could be estimated based on accumulated polymorphisms in the S-locus since then. The time boundaries for the self-incompatibility loss in C. orientalis was estimated by calculating time to the most recent common ancestor between orthologous S-alleles of C. orientalis and C. bursa-pastoris for the lower boundary which amounted to 70 Kya and between C. orientalis and C. grandiflora for the upper boundary which amounted to 2.6 Mya (Bachmann et al. 2019), which is much older compared to C. rubella. In crosses between C. orientalis and C. grandiflora, self-compatibility mapped to the S-locus as a dominant trait (Bachmann et al. 2019). Similarly, orthologous to C. orientalis S-allele, A. halleri allele S12 in crosses between different A. halleri accessions was dominant (Llaurens et al. 2008). This shows once again that not only are S-alleles trans-specifically shared, but also their dominance hierarchy appears to be conserved across Arabidopsis and even Capsella.

The population structure of *C. bursa-pastoris* suggests that its multiple origins span distinct geographical regions, such as Europe, the Middle East, and Asia (Cornille et al. 2016; Kryvokhyzha et al. 2016; Wesse et al. 2021). However, in the subgenome inherited from *C. orientalis*, all but one *C. bursa-pastoris* accession from putatively distinct origins share the same frameshift deletion in *SCR* with *C. orientalis* (Bachmann et al. 2019, 2021), consistent with the

notion that C. orientalis was probably selfing long before it contributed to the allotetraploid C. bursa-pastoris (Douglas et al. 2015). The only C. bursa-pastoris accession with a different S-allele in the C. orientalis subgenome was sampled in Central Asia (Cbp_DUB-RUS9, accession number SRR8904462 (Kryvokhyzha et al. 2019)). In the other subgenome (inherited from an ancestor of C. rubella and C. grandiflora) all the C. bursa-pastoris accessions shared the same S-allele, orthologous to A. lyrata S38 and S30 (Bachmann et al. 2021). Importantly, the S-locus homeolog in the C. orientalis subgenome of C. bursa-pastoris (orthologous to A. halleri S12) retained the microRNA precursor mirS3 with target on the S-locus homeolog in the other subgenome (Durand et al. 2014; Burghgraeve et al. 2020; Bachmann et al. 2021). Due to the challenges of SCR annotation (in part because of its small size, structure, and high diversity), it was not possible to assess the impact of mirS3 on SCR expression from the C. rubella/C. grandiflora subgenome of C. bursa-pastoris. However, it is likely that a dominant S-locus allele with a non-functional SCR inherited from C. orientalis can downregulate a functional SCR S-locus allele inherited from C. rubella/C. grandiflora and render the hybrid immediately self-compatible.

Brassica napus

In *Brassica*, roughly 50 different trans-specifically shared *S*-alleles were identified (Nou et al. 1993; Ockendon 2000) and classified as either class I or class II based on their dominance levels (Nasrallah et al. 1991; Nasrallah and Nasrallah 1993). In heterozygous individuals with class I and class II alleles, only class I alleles are expressed (Hatakeyama et al. 1998). A separate dominance hierarchy also exists within class II (Kakizaki et al. 2003; Shiba et al. 2006). A single mutation in a dominant *S*-allele can induce self-compatibility in agriculturally important *Brassica* crops, as demonstrated in *B. napus* (Goring et al. 1993; Silva et al. 2001; Okamoto et al. 2007).

All the diploid Brassica species from the Triangle of U—B. rapa (AA, 2n = 20), B. nigra (BB, 2n = 16) and B. oleracea (CC, 2n = 18)—are self-incompatible, while the natural allotetraploids, B. juncea (AABB, 2n = 4x = 36), B. napus (AACC, 2n = 4x = 38), and B. carinata (BBCC, 2n = 4x = 34), are all self-compatible species (Nagaharu 1935). Natural allotetraploid B. napus originated about 7.5 Kya in the Mediterranean region (Chalhoub et al. 2014). Chloroplast analysis found three different haplotypes suggesting multiple origin of B. napus with B. rapa as a maternal parent in a cross with B. oleracea (Allender and King 2010). The parental species, B. rapa and B. oleracea, are highly diverse at the S-locus with 30 and 50 S-alleles, respectively (Nou et al. 1993; Ockendon 2000), while the allotetraploid B. napus has only seven S-alleles (Okamoto

et al. 2007): five from dominant class I (BnS-1–5) and two from recessive class II (BnS-6–7). The parental origin of some S-alleles is unclear, but genotyping and segregation analysis of F_2 populations suggested that *B. napus* is fixed for the *B. oleracea*-inherited recessive BnS-6 allele and the remainder of the S-alleles segregate in the *B. rapa*-inherited subgenome (Okamoto et al. 2007). The fact that *B. napus* has inherited only one allele from *B. oleracea* does not contradict the possibility of multiple origins, as recessive alleles are usually most frequent. This is because recessive alleles are effectively hiding from being recognized and rejected which leads to their higher frequency in the population (Schierup et al. 1997; Billiard et al. 2007; Genete et al. 2020).

The most frequent S-allele combination in B. napus is B. rapa-derived BnS-1 and B. oleracea-derived BnS-6. BnS-1 was shown to be pollen-dominant, meaning it can suppress the SCR/SP11 gene expression on BnS-6 allele. At the same time, BnS-1 exhibits a disruptive insertion in the promoter region of its own SCR/SP11 gene, so self-compatibility in B. napus with BnS-1/BnS-6 S-alleles is explained by the fact that it does not express any SCR/SP11 (Okamoto et al. 2007). For B. napus individuals with two additional combinations of S-alleles (BnS-2/BnS-6 and BnS-3/BnS-6), self-compatibility was explained by disruptive mutations in SRK of the stigma-dominant (BnS2 and BnS3) alleles (Okamoto et al. 2007).

In contrast to the natural allotetraploid *B. napus*, lab crosses between the diploid *B. rapa* and *B. oleracea* did not result in self-compatible progeny (Nishi 1968; Tsunoda et al. 1980; Beschorner et al. 1995). Moreover, such resynthesized *B. napus* allopolyploids often show genomic instability resulting from homoeologous exchanges during meiosis (Xiong et al. 2021; Ferreira de Carvalho et al. 2021). There is a growing interest in the production of fertile and stable allopolyploid Brassica hybrids to enrich the gene pool of existent crops and create new allopolyploid crops (Xiao et al. 2019; Hu et al. 2019; Zhang et al. 2021). Identifying *S*-alleles that can ensure immediate self-compatibility in such neo-allopolyploids can contribute to the production of fertile and agronomically important genetic combinations.

Conclusion

The origin and establishment of an allopolyploid species requires a whole series of happy coincidences, which we describe as its evolutionary history. These requisites include geographical overlap between parental species and appropriate environmental conditions for hybridization and subsequent survival of the new hybrid. In Brassicaceae, the right combinations of *S*-alleles leading to an immediately self-fertile hybrid progeny also seem to be a crucial condition on the road to establishing an allopolyploid. Transition to selfing at the very origin of the allotetraploids can be achieved if one of the parental species is already selfing and this loss of selfcompatibility is associated with a mutation in the dominant *S*-allele. This is a tight constraint given considerable negative genomic consequences of selfing in diploid (potential ancestral) populations and the fact that dominant *S*-alleles are relatively rare. Together, this may explain why allotetraploid origins are often limited to dozens of events even when parental species are sympatric or parapatric. Understanding the details of the evolutionary history of polyploids may facilitate monitoring and prediction of the dynamics of natural populations and species diversity as well as manipulation of the genetic diversity of agriculturally important crops.

Funding Open Access funding enabled and organized by Projekt DEAL.

Open Access This article is licensed under a Creative Commons Attribution 4.0 International License, which permits use, sharing, adaptation, distribution and reproduction in any medium or format, as long as you give appropriate credit to the original author(s) and the source, provide a link to the Creative Commons licence, and indicate if changes were made. The images or other third party material in this article are included in the article's Creative Commons licence, unless indicated otherwise in a credit line to the material. If material is not included in the article's Creative Commons licence and your intended use is not permitted by statutory regulation or exceeds the permitted use, you will need to obtain permission directly from the copyright holder. To view a copy of this licence, visit http://creativecommons.org/licenses/by/4.0/.

References

- Akiyama R, Milosavljevic S, Leutenegger M, Shimizu-Inatsugi R (2020) Trait-dependent resemblance of the flowering phenology and floral morphology of the allopolyploid Cardamine flexuosa to those of the parental diploids in natural habitats. J Plant Res 133:147–155
- Allender CJ, King GJ (2010) Origins of the amphiploid species Brassica napus L. investigated by chloroplast and nuclear molecular markers. BMC Plant Biol 10:54
- Al-Shehbaz IA, O'Kane SL Jr (2002) Taxonomy and phylogeny of Arabidopsis (Brassicaceae). Arabidopsis Book 1:e0001. https:// doi.org/10.1199/tab.0001
- Bachmann JA, Tedder A, Laenen B et al (2019) Genetic basis and timing of a major mating system shift in Capsella. New Phytol 224:505–517
- Bachmann JA, Tedder A, Fracassetti M et al (2021) On the origin of the widespread self-compatible allotetraploid Capsella bursapastoris (Brassicaceae). Heredity. https://doi.org/10.1038/ s41437-021-00434-9
- Barker MS, Arrigo N, Baniaga AE et al (2016) On the relative abundance of autopolyploids and allopolyploids. New Phytol 210:391–398
- Barringer BC (2007) Polyploidy and self-fertilization in flowering plants. Am J Bot 94:1527–1533
- Bateman AJ (1954) Self-incompatibility systems in angiosperms II. Iberis Amara. Heredity 8:305–332

- Bechsgaard JS, Castric V, Charlesworth D et al (2006) The transition to self-compatibility in Arabidopsis thaliana and evolution within S-haplotypes over 10 Myr. Mol Biol Evol 23:1741–1750
- Beck JB, Schmuths H, Schaal BA (2008) Native range genetic variation in Arabidopsis thaliana is strongly geographically structured and reflects Pleistocene glacial dynamics. Mol Ecol 17:902–915
- Beschorner M, Plümper B, Odenbach W (1995) Analysis of selfincompatibility interactions in 30 resynthesized Brassica napus lines. I. Fluorescence Microscopic Studies. Theor Appl Genet 90:665–670
- Billiard S, Castric V, Vekemans X (2007) A general model to explore complex dominance patterns in plant sporophytic self-incompatibility systems. Genetics 175:1351–1369
- Bohutínská M, Alston M, Monnahan P et al (2021) Novelty and convergence in adaptation to whole genome duplication. Mol Biol Evol. https://doi.org/10.1093/molbev/msab096
- Bomblies K, Higgins JD, Yant L (2015) Meiosis evolves: adaptation to external and internal environments. New Phytol 208:306–323
- Bomblies K, Jones G, Franklin C et al (2016) The challenge of evolving stable polyploidy: could an increase in "crossover interference distance" play a central role? Chromosoma 125:287–300
- Bray SM, Wolf EM, Zhou M et al (2020) Convergence and novelty in adaptation to whole genome duplication in three independent polyploids. bioRxiv 2020.03.31.017939
- Bretagnolle F, Thompson JD (1995) Gametes with the somatic chromosome number: mechanisms of their formation and role in the evolution of autopolyploid plants. New Phytol 129:1–22
- Burghgraeve N, Simon S, Barral S et al (2020) Base-pairing requirements for small RNA-mediated gene silencing of recessive self-incompatibility alleles in Arabidopsis halleri. Genetics 215:653–664
- Burns R, Mandáková T, Gunis J et al (2021) Gradual evolution of allopolyploidy in Arabidopsis suecica. Nat Ecol Evol. https:// doi.org/10.1038/s41559-021-01525-w
- Busch JW, Sharma J, Schoen DJ (2008) Molecular characterization of Lal2, an SRK-like gene linked to the S-locus in the wild mustard Leavenworthia alabamica. Genetics 178:2055–2067
- Busch JW, Joly S, Schoen DJ (2011) Demographic signatures accompanying the evolution of selfing in Leavenworthia alabamica. Mol Biol Evol 28:1717–1729
- Carleial S, van Kleunen M, Stift M (2017) Small reductions in corolla size and pollen: ovule ratio, but no changes in flower shape in selfing populations of the North American Arabidopsis lyrata. Oecologia 183:401–413
- Castric V, Vekemans X (2004) Plant self-incompatibility in natural populations: a critical assessment of recent theoretical and empirical advances. Mol Ecol 13:2873–2889
- Castric V, Vekemans X (2007) Evolution under strong balancing selection: how many codons determine specificity at the female self-incompatibility gene SRK in Brassicaceae? BMC Evol Biol 7:132
- Castric V, Bechsgaard J, Schierup MH, Vekemans X (2008) Repeated adaptive introgression at a gene under multiallelic balancing selection. PLoS Genet 4:e1000168
- Chalhoub B, Denoeud F, Liu S et al (2014) Plant genetics. Early allopolyploid evolution in the post-Neolithic Brassica napus oilseed genome. Science 345:950–953
- Chantha S-C, Herman AC, Platts AE et al (2013) Secondary evolution of a self-incompatibility locus in the Brassicaceae genus Leavenworthia. PLoS Biol 11:e1001560
- Chantha S-C, Herman AC, Castric V et al (2017) The unusual S locus of Leavenworthia is composed of two sets of paralogous loci. New Phytol 216:1247–1255
- Charlesworth D, Vekemans X, Castric V, Glémin S (2005) Plant selfincompatibility systems: a molecular evolutionary perspective. New Phytol 168:61–69

- Chen F, Yang Y, Li B et al (2019) functional analysis of m-locus protein kinase revealed a novel regulatory mechanism of selfincompatibility in Brassica napus L. Int J Mol Sci 20.: https:// doi.org/10.3390/ijms20133303
- Clauss MJ, Koch MA (2006) Poorly known relatives of Arabidopsis thaliana. Trends Plant Sci 11:449–459
- Comai L (2005) The advantages and disadvantages of being polyploid. Nat Rev Genet 6:836–846
- Cornille A, Salcedo A, Kryvokhyzha D et al (2016) Genomic signature of successful colonization of Eurasia by the allopolyploid shepherd's purse (Capsella bursa-pastoris). Mol Ecol 25:616–629
- Dart S, Kron P, Mable BK (2004) Characterizing polyploidy in Arabidopsis lyrata using chromosome counts and flow cytometry. Can J Bot 82:185–197
- De Storme N, Copenhaver GP, Geelen D (2012) Production of diploid male gametes in Arabidopsis by cold-induced destabilization of postmeiotic radial microtubule arrays. Plant Physiol 160:1808–1826
- Douglas GM, Gos G, Steige KA et al (2015) Hybrid origins and the earliest stages of diploidization in the highly successful recent polyploid Capsella bursa-pastoris. Proc Natl Acad Sci U S A 112:2806–2811
- Durand E, Méheust R, Soucaze M et al (2014) Dominance hierarchy arising from the evolution of a complex small RNA regulatory network. Science 346:1200–1205
- Durand E, Chantreau M, Le Veve A et al (2020) Evolution of selfincompatibility in the Brassicaceae: Lessons from a textbook example of natural selection. Evol Appl 13:1279–1297
- Durvasula A, Fulgione A, Gutaker RM et al (2017) African genomes illuminate the early history and transition to selfing in Arabidopsis thaliana. Proc Natl Acad Sci U S A 114:5213–5218
- Entani T, Takayama S, Iwano M et al (1999) Relationship between polyploidy and pollen self-incompatibility phenotype in Petunia hybrida Vilm. Biosci Biotechnol Biochem 63:1882–1888
- Ferreira de Carvalho J, Stoeckel S, Eber F et al (2021) Untangling structural factors driving genome stabilization in nascent Brassica napus allopolyploids. New Phytol 230:2072–2084
- Fobis-Loisy I, Miege C, Gaude T (2004) Molecular evolution of the s locus controlling mating in the brassicaceae. Plant Biol 6:109–118
- Foxe JP, Stift M, Tedder A et al (2010) Reconstructing origins of loss of self-incompatibility and selfing in North American Arabidopsis lyrata: a population genetic context. Evolution 64:3495–3510
- François O, Blum MGB, Jakobsson M, Rosenberg NA (2008) Demographic history of european populations of Arabidopsis thaliana. PLoS Genet 4:e1000075
- Fujii S, Takayama S (2018) Multilayered dominance hierarchy in plant self-incompatibility. Plant Reprod 31:15–19
- Fulgione A, Hancock AM (2018) Archaic lineages broaden our view on the history of Arabidopsis thaliana. New Phytol 219:1194–1198
- Fulgione A, Koornneef M, Roux F et al (2018) Madeiran Arabidopsis thaliana reveals ancient long-range colonization and clarifies demography in Eurasia. Mol Biol Evol 35:564–574
- Gan X, Hay A, Kwantes M et al (2016) The Cardamine hirsuta genome offers insight into the evolution of morphological diversity. Nat Plants 2:16167
- Genete M, Castric V, Vekemans X (2020) Genotyping and de novo discovery of allelic variants at the Brassicaceae self-incompatibility locus from short-read sequencing data. Mol Biol Evol 37:1193–1201
- Goring DR, Glavin TL, Schafer U, Rothstein SJ (1993) An S receptor kinase gene in self-compatible Brassica napus has a 1-bp deletion. Plant Cell 5:531–539
- Goubet PM, Berges H, Bellec A et al (2012) Contrasted patterns of molecular evolution in dominant and recessive self-incompatibility haplotypes in Arabidopsis. PLoS Genet 8:e1002495

- Griffin PC, Willi Y (2014) Evolutionary shifts to self-fertilisation restricted to geographic range margins in North American Arabidopsis lyrata. Ecol Lett 17:484–490
- Guo Y-L, Bechsgaard JS, Slotte T et al (2009) Recent speciation of Capsella rubella from Capsella grandiflora, associated with loss of self-incompatibility and an extreme bottleneck. Proc Natl Acad Sci U S A 106:5246–5251
- Guo YL, Zhao X, Lanz C, Weigel D (2011) Evolution of the S-locus region in Arabidopsis relatives. Plant Physiol 157:937–946
- Hagenblad J, Bechsgaard J, Charlesworth D (2006) Linkage disequilibrium between incompatibility locus region genes in the plant Arabidopsis lyrata. Genetics 173:1057–1073
- Hatakeyama K, Watanabe M, Takasaki T et al (1998) Dominance relationships between S-alleles in self-incompatible Brassica campestris L. Heredity 80:241–247
- Hatakeyama K, Takasaki T, Suzuki G et al (2001) The S receptor kinase gene determines dominance relationships in stigma expression of self-incompatibility in Brassica. Plant J 26:69–76
- Henry IM, Dilkes BP, Tyagi A et al (2014) The BOY NAMED SUE quantitative trait locus confers increased meiotic stability to an adapted natural allopolyploid of Arabidopsis. Plant Cell 26:181–194
- Hohmann N, Schmickl R, Chiang T-Y et al (2014) Taming the wild: resolving the gene pools of non-model Arabidopsis lineages. BMC Evol Biol 14:224
- Hohmann N, Wolf EM, Lysak MA, Koch MA (2015) A time-calibrated road map of Brassicaceae species radiation and evolutionary history. Plant Cell 27:2770–2784
- Hollister JD, Arnold BJ, Svedin E et al (2012) Genetic adaptation associated with genome-doubling in autotetraploid Arabidopsis arenosa. PLoS Genet 8:e1003093
- Hsu C-W, Lo C-Y, Lee C-R (2019) On the postglacial spread of human commensal Arabidopsis thaliana: journey to the East. New Phytol 222:1447–1457
- Hu TT, Pattyn P, Bakker EG et al (2011) The Arabidopsis lyrata genome sequence and the basis of rapid genome size change. Nat Genet 43:476–481
- Hu D, Zhang W, Zhang Y et al (2019) Reconstituting the genome of a young allopolyploid crop, Brassica napus, with its related species. Plant Biotechnol J 17:1106–1118
- Hurka H, Friesen N, German DA et al (2012) "Missing link" species Capsella orientalis and Capsella thracica elucidate evolution of model plant genus Capsella (Brassicaceae). Mol Ecol 21:1223–1238
- Husband B, Ozimec B, Martin Sl, Pollock L (2008) Mating consequences of polyploid evolution in flowering plants: current trends and insights from synthetic polyploids. Int J Plant Sci 169:195–206
- Hylander N (1957) Cardaminopsis suecica (Fr.) Hiit., A northern amphidiploid species. Bull Jard Bot État Bruxelles 271:591–604
- Jakobsson M, Hagenblad J, Tavaré S et al (2006) A unique recent origin of the allotetraploid species Arabidopsis suecica: evidence from nuclear DNA markers. Mol Biol Evol 23:1217–1231
- Jany E, Nelles H, Goring DR (2019) The molecular and cellular regulation of Brassicaceae self-incompatibility and self-pollen rejection. Int Rev Cell Mol Biol 343:1–35
- Jenczewski E, Eber F, Grimaud A et al (2003) PrBn, a major gene controlling homeologous pairing in oilseed rape (Brassica napus) haploids. Genetics 164:645–653
- Kakizaki T, Takada Y, Ito A et al (2003) Linear dominance relationship among four class-II S haplotypes in pollen is determined by the expression of SP11 in Brassica self-incompatibility. Plant Cell Physiol 44:70–75
- Kamau E, Charlesworth D (2005) Balancing selection and low recombination affect diversity near the self-incompatibility loci of the plant Arabidopsis lyrata. Curr Biol 15:1773–1778

- Kasianov AS, Klepikova AV, Kulakovskiy IV et al (2017) High-quality genome assembly of Capsella bursa-pastoris reveals asymmetry of regulatory elements at early stages of polyploid genome evolution. Plant J 91:278–291
- Kitashiba H, Nasrallah JB (2014) Self-incompatibility in Brassicaceae crops: lessons for interspecific incompatibility. Breed Sci 64:23–37
- Koenig D, Hagmann J, Li R, et al (2019) Long-term balancing selection drives evolution of immunity genes in Capsella. Elife 8.https:// doi.org/10.7554/eLife.43606
- Kolesnikova U, Scott AD, Van de Velde JD et al (2022) Genome of selfing Siberian Arabidopsis lyrata explains establishment of allopolyploid Arabidopsis kamchatica. bioRxiv 2022.06.24.497443
- Kreiner JM, Kron P, Husband BC (2017a) Evolutionary dynamics of unreduced gametes. Trends Genet 33:583–593
- Kreiner JM, Kron P, Husband BC (2017b) Frequency and maintenance of unreduced gametes in natural plant populations: associations with reproductive mode, life history and genome size. New Phytol 214:879–889
- Kryvokhyzha D, Holm K, Chen J et al (2016) The influence of population structure on gene expression and flowering time variation in the ubiquitous weed Capsella bursa-pastoris (Brassicaceae). Mol Ecol 25:1106–1121
- Kryvokhyzha D, Salcedo A, Eriksson MC et al (2019) Parental legacy, demography, and admixture influenced the evolution of the two subgenomes of the tetraploid Capsella bursa-pastoris (Brassicaceae). PLoS Genet 15:e1007949
- Kusaba M, Dwyer K, Hendershot J et al (2001) Self-incompatibility in the genus Arabidopsis: characterization of the S locus in the outcrossing A. lyrata and its autogamous relative A. thaliana. Plant Cell 13:627–643
- Kusaba M, Tung C-W, Nasrallah ME, Nasrallah JB (2002) Monoallelic expression and dominance interactions in anthers of selfincompatible Arabidopsis lyrata. Plant Physiol 128:17–20
- Lande R, Schemske DW (1985) The evolution of self-fertilization and inbreeding depression in plants. I Genetic models. Evolution 39:24–40
- Leducq J-B, Gosset CC, Gries R et al (2014) Self-incompatibility in Brassicaceae: identification and characterization of SRK-like sequences linked to the S-Locus in the tribe Biscutelleae. G3 4:983–992
- Lee CR, Svardal H, Farlow A et al (2017) On the post-glacial spread of human commensal Arabidopsis thaliana. Nat Commun 8:14458
- Levin DA (1975) Minority cytotype exclusion in local plant populations. Taxon 24:35–43
- Llaurens V, Billiard S, Leducq J-B et al (2008) Does frequencydependent selection with complex dominance interactions accurately predict allelic frequencies at the self-incompatibility locus in Arabidopsis halleri? Evolution 62:2545–2557
- Lohaus R, Van de Peer Y (2016) Of dups and dinos: evolution at the K/Pg boundary. Curr Opin Plant Biol 30:62–69
- Ma R, Han Z, Hu Z et al (2016) Structural basis for specific selfincompatibility response in Brassica. Cell Res 26:1320–1329
- Mable BK (2004) Polyploidy and self-compatibility: is there an association? New Phytol 162:803–811
- Mable BK, Schierup MH, Charlesworth D (2003) Estimating the number, frequency, and dominance of S-alleles in a natural population of Arabidopsis lyrata(Brassicaceae) with sporophytic control of self-incompatibility. Heredity 90:422–431
- Mable BK, Beland J, Di Berardo C (2004) Inheritance and dominance of self-incompatibility alleles in polyploid Arabidopsis lyrata. Heredity 93:476–486
- Mable BK, Robertson AV, Dart S et al (2005) Breakdown of selfincompatibility in the perennial Arabidopsis lyrata (Brassicaceae) and its genetic consequences. Evolution 59:1437–1448

- Mable BK, Brysting AK, Jørgensen MH et al (2018) Adding Complexity to Complexity: Gene Family Evolution in Polyploids. Front Ecol Evolut 6. https://doi.org/10.3389/fevo.2018.00114
- Macgregor SR, Lee HK, Nelles H et al (2022) Autophagy is required for self-incompatible pollen rejection in two transgenic Arabidopsis thaliana accessions. Plant Physiol 188:2073–2084
- Mandáková T, Hloušková P, German DA, Lysak MA (2017) Monophyletic origin and evolution of the largest Crucifer genomes. Plant Physiol 174:2062–2071
- Mason AS, Pires JC (2015) Unreduced gametes: meiotic mishap or evolutionary mechanism? Trends Genet 31:5–10
- Mason AS, Nelson MN, Yan G, Cowling WA (2011) Production of viable male unreduced gametes in Brassica interspecific hybrids is genotype specific and stimulated by cold temperatures. BMC Plant Biol 11:103
- Masterson J (1994) Stomatal size in fossil plants: evidence for polyploidy in majority of angiosperms. Science 264:421–424
- Mayrose I, Zhan SH, Rothfels CJ et al (2011) Recently formed polyploid plants diversify at lower rates. Science 333:1257
- McClure B (2009) Darwin's foundation for investigating self-incompatibility and the progress toward a physiological model for S-RNase-based SI. J Exp Bot 60:1069–1081
- Melichárková A, Šlenker M, Zozomová-Lihová J et al (2020) So closely related and yet so different: strong contrasts between the evolutionary histories of species of the Cardamine pratensis polyploid complex in central Europe. Front Plant Sci 11:588856
- Mishima M, Takayama S, Sasaki K et al (2003) Structure of the male determinant factor for Brassica self-incompatibility. J Biol Chem 278:36389–36395
- Morgan C, Zhang H, Henry CE et al (2020) Derived alleles of two axis proteins affect meiotic traits in autotetraploid Arabidopsis arenosa. Proc Natl Acad Sci U S A 117:8980–8988
- Mummenhoff H (1995) Allopolyploid origin of Arabidopsis suecica (Fries) Norrlin: evidence from chloroplast and nuclear genome markers. Bot Acta 108:449–456
- Nasrallah JB (2005) Recognition and rejection of self in plant selfincompatibility: comparisons to animal histocompatibility. Trends Immunol 26:412–418
- Nasrallah JB (2019) Self-incompatibility in the Brassicaceae: Regulation and mechanism of self-recognition. Curr Top Dev Biol 131:435–452
- Nasrallah JB, Nasrallah ME (1993) Pollen-stigma signaling in the sporophytic self-incompatibility response. Plant Cell 5:1325-1335
- Nasrallah JB, Nishio T, Nasrallah ME (1991) The self-incompatibility genes of Brassica: expression and use in genetic ablation of floral tissues. Annu Rev Plant Physiol Plant Mol Biol 42:393–422
- Nasrallah JB, Rundle SJ, Nasrallah ME (1994) Genetic evidence for the requirement of the Brassica S-locus receptor kinase gene in the self-incompatibility response. Plant J 5:373–384
- Nasrallah JB, Liu P, Sherman-Broyles S et al (2007) Epigenetic mechanisms for breakdown of self-incompatibility in interspecific hybrids. Genetics 175:1965–1973
- Newton nW CF, Pellew N (1929) Primula kewensis and its derivatives. J Genet 20:405–467
- Nishi S (1968) "HAKURAN". An Artificially Synthesized Heading Brassica napus L. Jarq-Japan Agric Res Quart 3:18–21
- Nou S, Watanabe M, Isogai A, Hinata K (1993) Comparison of S-alleles and S-glycoproteins between two wild populations of Brassica campestris in Turkey and Japan. Sex Plant Reprod 6:79–86
- Novikova PY, Hohmann N, Nizhynska V et al (2016) Sequencing of the genus Arabidopsis identifies a complex history of nonbifurcating speciation and abundant trans-specific polymorphism. Nat Genet 48:1077–1082

- Novikova PY, Tsuchimatsu T, Simon S et al (2017) Genome sequencing reveals the origin of the Allotetraploid Arabidopsis suecica. Mol Biol Evol 34:957–968
- Novikova PY, Hohmann N, Van de Peer Y (2018) Polyploid Arabidopsis species originated around recent glaciation maxima. Curr Opin Plant Biol 42:8–15
- Ockendon DJ (2000) The S-allele collection of Brassica oleracea. International Society for Horticultural Science (ISHS), Leuven, Belgium
- Okamoto S, Odashima M, Fujimoto R et al (2007) Self-compatibility in Brassica napus is caused by independent mutations in S-locus genes. Plant J 50:391–400
- Omelchenko DO, Makarenko MS, Kasianov AS et al (2020) Assembly and analysis of the complete mitochondrial genome of Capsella bursa-pastoris. Plants 9. https://doi.org/10.3390/plants9040469
- Paape T, Miyake T, Takebayashi N et al (2011) Evolutionary genetics of an S-like polymorphism in Papaveraceae with putative function in self-incompatibility. PLoS ONE 6:e23635
- Paape T, Briskine RV, Halstead-Nussloch G et al (2018) Patterns of polymorphism and selection in the subgenomes of the allopolyploid Arabidopsis kamchatica. Nat Commun 9:3909
- Paetsch M, Mayland-Quellhorst S, Neuffer B (2006) Evolution of the self-incompatibility system in the Brassicaceae: identification of S-locus receptor kinase (SRK) in self-incompatible Capsella grandiflora. Heredity 97:283–290
- Price RA, Al-Shebaz IA, Palmer JD (1994) Systematic relationships of Arabidopsis: a molecular and morphological perspective in Arabidopsis. In: Meyerowitz E, Somerville C (eds) Cold Spring Harbour Laboratory Press, New York, pp 7–19
- Prigoda NL, Nassuth A, Mable BK (2005) Phenotypic and genotypic expression of self-incompatibility haplotypes in Arabidopsis lyrata suggests unique origin of alleles in different dominance classes. Mol Biol Evol 22:1609–1620
- Riley R, Chapman V (1958) Genetic control of the cytologically diploid behaviour of Hexaploid wheat. Nature 182:713–715
- Robertson K, Goldberg EE, Igić B (2011) Comparative evidence for the correlated evolution of polyploidy and self-compatibility in Solanaceae. Evolution 65:139–155
- Rosche C, Hensen I, Mráz P et al (2017) Invasion success in polyploids: the role of inbreeding in the contrasting colonization abilities of diploid versus tetraploid populations of Centaurea stoebe sl. J Ecol 105:425–435
- Roux C, Pauwels M, Ruggiero MV et al (2013) Recent and ancient signature of balancing selection around the S-locus in Arabidopsis halleri and A. lyrata. Mol Biol Evol 30:435–447
- Sall T, Jakobsson M, Lind-Hallden C, Hallden C (2003) Chloroplast DNA indicates a single origin of the allotetraploid Arabidopsis suecica. J Evol Biol 16:1019–1029
- Säll T, Lind-Halldén C, Jakobsson M, Halldén C (2004) Mode of reproduction in Arabidopsis suecica. Hereditas 141:313–317
- Samuel MA, Mudgil Y, Salt JN et al (2008) Interactions between the S-domain receptor kinases and AtPUB-ARM E3 ubiquitin ligases suggest a conserved signaling pathway in Arabidopsis. Plant Physiol 147:2084–2095
- Sarret G, Willems G, Isaure M-P et al (2009) Zinc distribution and speciation in Arabidopsis halleri x Arabidopsis lyrata progenies presenting various zinc accumulation capacities. New Phytol 184:581–595
- Schierup MH, Vekemans X, Christiansen FB (1997) Evolutionary dynamics of sporophytic self-incompatibility alleles in plants. Genetics 147:835–846
- Schierup MH, Vekemans X, Christiansen FB (1998) Allelic genealogies in sporophytic self-incompatibility systems in plants. Genetics 150:1187–1198
- Schierup MH, Mable BK, Awadalla P, Charlesworth D (2001) Identification and characterization of a polymorphic receptor kinase

gene linked to the self-incompatibility locus of Arabidopsis lyrata. Genetics 158:387–399

- Schmickl R, Jorgensen MH, Brysting AK, Koch MA (2010) The evolutionary history of the Arabidopsis lyrata complex: a hybrid in the amphi-Beringian area closes a large distribution gap and builds up a genetic barrier. BMC Evol Biol 10:98
- Schoen DJ, Busch JW (2009) The evolution of dominance in sporophytic self-incompatibility systems. II Mate availability and recombination. Evolution 63:2099–2113
- Schopfer CR, Nasrallah ME, Nasrallah JB (1999) The male determinant of self-incompatibility in Brassica. Science 286:1697–1700
- Sears ER (1977) Genetics society of Canada award of excellence lecture an induced mutant with homoeologous pairing in common wheat. Can J Genet Cytol 19:585–593
- Seear PJ, France MG, Gregory CL et al (2020) A novel allele of ASY3 is associated with greater meiotic stability in autotetraploid Arabidopsis lyrata. PLoS Genet 16:e1008900
- Shiba H, Kakizaki T, Iwano M et al (2006) Dominance relationships between self-incompatibility alleles controlled by DNA methylation. Nat Genet 38:297–299
- Shimizu KK, Cork JM, Caicedo AL et al (2004) Darwinian selection on a selfing locus. Science 306:2081–2084
- Shimizu KK, Fujii S, Marhold K et al (2005) Arabidopsis kamchatica (Fisch. ex DC.) K. Shimizu & Kudoh and A. kamchatica subsp. kawasakiana (Makino) K. Shimizu & Kudoh. new combinations. Acta Phytotaxonomica Geobotanica 56:163–172
- Shimizu KK, Reininga JM, Caicedo AL et al (2008) Darwinian selection on a selfing locus (vol 306, pg 2081, 2004). Science 320. https://doi.org/10.1126/science.1103776
- Shimizu-Inatsugi R, Lihová J, Iwanaga H et al (2009) The allopolyploid Arabidopsis kamchatica originated from multiple individuals of Arabidopsis lyrata and Arabidopsis halleri. Mol Ecol 18:4024–4048
- Silva NF, Goring DR (2001) Mechanisms of self-incompatibility in flowering plants. Cell Mol Life Sci 58:1988–2007
- Silva NF, Stone SL, Christie LN et al (2001) Expression of the S receptor kinase in self-compatible Brassica napus cv. Westar leads to the allele-specific rejection of self-incompatible Brassica napus pollen. Mol Genet Genomics 265:552–559
- Slotte T, Hazzouri KM, Ågren JA et al (2013) The Capsella rubella genome and the genomic consequences of rapid mating system evolution. Nat Genet 45:831–835
- Stein JC, Howlett B, Boyes DC et al (1991) Molecular cloning of a putative receptor protein kinase gene encoded at the self-incompatibility locus of Brassica oleracea. Proc Natl Acad Sci U S A 88:8816–8820
- Stone SL, Anderson EM, Mullen RT, Goring DR (2003) ARC1 is an E3 ubiquitin ligase and promotes the ubiquitination of proteins during the rejection of self-incompatible Brassica pollen. Plant Cell 15:885–898
- Suzuki G, Kai N, Hirose T et al (1999) Genomic organization of the S locus: Identification and characterization of genes in SLG/SRK region of S(9) haplotype of Brassica campestris (syn. rapa). Genetics 153:391–400
- Takasaki T, Hatakeyama K, Suzuki G et al (2000) The S receptor kinase determines self-incompatibility in Brassica stigma. Nature 403:913–916
- Takayama S, Isogai A (2005) Self-incompatibility in plants. Annu Rev Plant Biol 56:467–489
- Takayama S, Shiba H, Iwano M et al (2000) The pollen determinant of self-incompatibility in *Brassica campestris*. Proc Natl Acad Sci U S A 97:1920–1925
- Takayama S, Shimosato H, Shiba H et al (2001) Direct ligand-receptor complex interaction controls Brassica self-incompatibility. Nature 413:534–538

- Tarutani Y, Shiba H, Iwano M et al (2010) Trans-acting small RNA determines dominance relationships in Brassica self-incompatibility. Nature 466:983–986
- Tedder A, Ansell SW, Lao X et al (2011) Sporophytic self-incompatibility genes and mating system variation in Arabis alpina. Ann Bot 108:699–713
- The 1001 Genomes Consortium (2016) 1,135 Genomes Reveal the Global Pattern of Polymorphism in Arabidopsis thaliana. Cell 166:481–491
- Thompson JD, Lumaret R (1992) The evolutionary dynamics of polyploid plants: origins, establishment and persistence. Trends Ecol Evol 7:302–307
- Tsuchimatsu T, Suwabe K, Shimizu-Inatsugi R et al (2010) Evolution of self-compatibility in Arabidopsis by a mutation in the male specificity gene. Nature 464:1342–1346
- Tsuchimatsu T, Kaiser P, Yew CL et al (2012) Recent loss of selfincompatibility by degradation of the male component in allotetraploid Arabidopsis kamchatica. PLoS Genet 8:e1002838
- Tsunoda S, Hinata et al (1980) Brassica crops and wild allies : biology and breeding. Japan Scientific Societies Press, Exclusive distributor ISBS, Tokyo; Forest Grove, Or
- Nagaharu U (1935) Genome analysis in Brassica with special reference to the experimental formation of B. napus and peculiar mode of fertilization. Japan J Bot 7:389–452
- Van de Peer Y, Mizrachi E, Marchal K (2017) The evolutionary significance of polyploidy. Nat Rev Genet 18:411–424
- Vanneste K, Maere S, Van de Peer Y (2014) Tangled up in two: a burst of genome duplications at the end of the Cretaceous and the consequences for plant evolution. Philos Trans R Soc Lond B Biol Sci 369. https://doi.org/10.1098/rstb.2013.0353
- Vekemans X, Slatkin M (1994) Gene and allelic genealogies at a gametophytic self-incompatibility locus. Genetics 137:1157–1165
- Watanabe M, Takasaki T, Toriyama K et al (1994) A high degree of homology exists between the protein encoded by SLG and the S receptor domain encoded by SRK in self-incompatible Brassica campestris L. Plant Cell Physiol 35:1221–1229
- Wesse C, Welk E, Hurka H, Neuffer B (2021) Geographical pattern of genetic diversity in Capsella bursa-pastoris (Brassicaceae)—A global perspective. Ecol Evol 11:199–213

- Wood TE, Takebayashi N, Barker MS et al (2009) The frequency of polyploid speciation in vascular plants. Proc Natl Acad Sci U S A 106:13875–13879
- Wright S (1939) The distribution of self-sterility alleles in populations. Genetics 24:538–552
- Xiao Z, Han F, Hu Y et al (2019) Overcoming cabbage crossing incompatibility by the development and application of self-compatibility-QTL-specific markers and genome-wide background analysis. Front Plant Sci 10:189
- Xiong Z, Gaeta RT, Edger PP et al (2021) Chromosome inheritance and meiotic stability in allopolyploid Brassica napus. G3 11. https:// doi.org/10.1093/g3journal/jkaa011
- Yamamoto M, Nishio T (2014) Commonalities and differences between Brassica and Arabidopsis self-incompatibility. Hortic Res 1:14054
- Yant L, Hollister JD, Wright KM et al (2013) Meiotic adaptation to genome duplication in Arabidopsis arenosa. Curr Biol 23:2151–2156
- Zenil-Ferguson R, Burleigh JG, Freyman WA et al (2019) Interaction among ploidy, breeding system and lineage diversification. New Phytol 224:1252–1265
- Zhang T, Qiao Q, Novikova PY et al (2019) Genome of Crucihimalaya himalaica, a close relative of Arabidopsis, shows ecological adaptation to high altitude. Proc Natl Acad Sci U S A. https://doi. org/10.1073/pnas.1817580116
- Zhang K, Mason AS, Farooq MA et al (2021) Challenges and prospects for a potential allohexaploid Brassica crop. Theor Appl Genet 134:2711–2726
- Zhou X, Mo X, Gui M et al (2015) Cytological, molecular mechanisms and temperature stress regulating production of diploid male gametes in Dianthus caryophyllus L. Plant Physiol Biochem 97:255–263a

Publisher's Note Springer Nature remains neutral with regard to jurisdictional claims in published maps and institutional affiliations.