



## **King's Research Portal**

DOI: 10.1017/S0033291711002558

Document Version Publisher's PDF, also known as Version of record

Link to publication record in King's Research Portal

Citation for published version (APA):

Evans-Lacko, S., Brohan, E., Mojtabai, R., & Thornicroft, G. (2012). Association between public views of mental illness and self-stigma among individuals with mental illness in 14 European countries. *Psychological Medicine*, 42(8), 1741-1752. [1]. https://doi.org/10.1017/S0033291711002558

#### Citing this paper

Please note that where the full-text provided on King's Research Portal is the Author Accepted Manuscript or Post-Print version this may differ from the final Published version. If citing, it is advised that you check and use the publisher's definitive version for pagination, volume/issue, and date of publication details. And where the final published version is provided on the Research Portal, if citing you are again advised to check the publisher's website for any subsequent corrections.

#### General rights

Copyright and moral rights for the publications made accessible in the Research Portal are retained by the authors and/or other copyright owners and it is a condition of accessing publications that users recognize and abide by the legal requirements associated with these rights.

•Users may download and print one copy of any publication from the Research Portal for the purpose of private study or research. •You may not further distribute the material or use it for any profit-making activity or commercial gain •You may freely distribute the URL identifying the publication in the Research Portal

#### Take down policy

If you believe that this document breaches copyright please contact librarypure@kcl.ac.uk providing details, and we will remove access to the work immediately and investigate your claim.





## Open Access document downloaded from King's Research Portal https://kclpure.kcl.ac.uk/portal

Citation to published version:

[Evans, S., Brohan, E., Mojtabai, R., & Thornicroft, G. (2012). Association between public views of mental illness and self-stigma among individuals with mental illness in 14 European countries. Psychological Medicine, 42(8), 1741-1752, [1]doi: 10.1017/S0033291711002558]

The published version is available at: DOI: [10.1017/S0033291711002558]

**This version:** [Post-print/Publisher final version]

URL identifying the publication in the King's Portal: [https://kclpure.kcl.ac.uk/portal/en/publications/association-between-publicviews-of-mental-illness-and-selfstigma-among-individuals-with-mentalillness-in-14-european-countries(b0fa3df4-e4f9-49f5-bcdc-6d8ba163fe0d).html]

### The copyright in the published version resides with the publisher.

When referring to this paper, please check the page numbers in the published version and cite these.

### General rights

Copyright and moral rights for the publications made accessible in King's Research Portal are retained by the authors and/or other copyright owners and it is a condition of accessing publications in King's Research Portal that users recognise and abide by the legal requirements associated with these rights.'

- Users may download and print one copy of any publication from King's Research Portal for the purpose of private study or research.
- You may not further distribute the material or use it for any profit-making activity or commercial gain
- You may freely distribute the URL identifying the publication in the King's Research Portal

### Take down policy

If you believe that this document breaches copyright please contact <u>librarypure@kcl.ac.uk</u> providing details, and we will remove access to the work immediately and investigate your claim.

## Association between public views of mental illness and self-stigma among individuals with mental illness in 14 European countries

#### S. Evans-Lacko<sup>1\*</sup>, E. Brohan<sup>1</sup>, R. Mojtabai<sup>2</sup><sup>†</sup> and G. Thornicroft<sup>1</sup><sup>†</sup>

<sup>1</sup> Health Service and Population Research Department, Institute of Psychiatry, King's College London, UK <sup>2</sup> Department of Mental Health, Johns Hopkins Bloomberg School of Public Health, Baltimore, MD, USA

**Background.** Little is known about how the views of the public are related to self-stigma among people with mental health problems. Despite increasing activity aimed at reducing mental illness stigma, there is little evidence to guide and inform specific anti-stigma campaign development and messages to be used in mass campaigns. A better understanding of the association between public knowledge, attitudes and behaviours and the internalization of stigma among people with mental health problems is needed.

**Method.** This study links two large, international datasets to explore the association between public stigma in 14 European countries (Eurobarometer survey) and individual reports of self-stigma, perceived discrimination and empowerment among persons with mental illness (n=1835) residing in those countries [the Global Alliance of Mental Illness Advocacy Networks (GAMIAN) study].

**Results.** Individuals with mental illness living in countries with less stigmatizing attitudes, higher rates of helpseeking and treatment utilization and better perceived access to information had lower rates of self-stigma and perceived discrimination and those living in countries where the public felt more comfortable talking to people with mental illness had less self-stigma and felt more empowered.

**Conclusions.** Targeting the general public through mass anti-stigma interventions may lead to a virtuous cycle by disrupting the negative feedback engendered by public stigma, thereby reducing self-stigma among people with mental health problems. A combined approach involving knowledge, attitudes and behaviour is needed; mass interventions that facilitate disclosure and positive social contact may be the most effective. Improving availability of information about mental health issues and facilitating access to care and help-seeking also show promise with regard to stigma.

Received 26 July 2011; Revised 11 October 2011; Accepted 13 October 2011; First published online 16 November 2011

Key words: Attitudes, behaviour, mental disorders, social change, stigmatization.

#### Introduction

Stigma and discrimination against people with mental illness is a global problem with considerable public health significance. Low levels of knowledge, stigmatizing attitudes and discriminatory behaviour are associated with lower rates of help-seeking, undertreatment and social exclusion of people with mental health problems (Rusch *et al.* 2005; Thornicroft, 2008; Patel *et al.* 2010). At the societal level, stigma contributes to general social and economic burden through lost productivity and lower rates of employment and income (Sharac *et al.* 2010). At the individual level, people with mental health problems are affected by both public stigma and self-stigma. Self-stigma, a process in which a person with a mental illness applies and internalizes stigmatizing attitudes and beliefs held by the public, is linked to lower self-efficacy (Link *et al.* 2001; Corrigan *et al.* 2006), worse functioning (Alonso *et al.* 2009), less treatment seeking (Conner *et al.* 2010) and higher rates of hospitalizations (Rusch *et al.* 2009).

The many levels at which stigma operates make efforts at reducing stigma a challenging and multifaceted endeavour. In response, several countries are planning (e.g. Wales, Denmark and The Netherlands) or have already launched (Australia, England, Ireland, New Zealand, Scotland and the USA) large antistigma programmes aimed at the general public (Vaughan & Hansen, 2004; Dunion & Gordon, 2005; Henderson & Thornicroft, 2009; Mental Health Commission of Canada, 2009; Bring Change 2 Mind,

<sup>\*</sup> Address for correspondence: Dr S. Evans-Lacko, Health Service and Population Research Department P029, Institute of Psychiatry, King's College London, De Crespigny Park, London SE5 8AF, UK.

<sup>(</sup>Email: Sara.Evans-Lacko@iop.kcl.ac.uk)

<sup>†</sup> These authors contributed equally to this work.

2010). The expectation is that improving mental health knowledge, attitudes and behaviour among the general public could disrupt the negative cycle of stigma and improve conditions for people with mental health problems both directly and indirectly. Improved behaviours toward, and support for, people with mental health problems should reduce individual experiences of discrimination and indirectly facilitate reductions in self-stigma. The results of such mass interventions may also increase support at the political or legislative level, thus leading to subsequent improvements in the quality of life of people with mental illness through a variety of avenues.

There is, however, little research on how public stigma directly impacts the stigma, perceived and internalized by people with a mental health problems. Nevertheless, some population survey data suggest that public attitudes may be an important target for anti-stigma interventions. Mojtabai (2010) suggests that living in a region with high levels of stigmatizing or non-stigmatizing attitudes may influence the individual's attitude towards people with mental health problems. Importantly, Mojtabai also suggested that there is a distinction between types of stigmatizing attitudes. For instance, whereas perceiving people with mental illness as dangerous or the belief that people with mental illness will never recover was associated with a higher likelihood of intended helpseeking, the belief that people with mental illness were blameworthy or unpredictable was associated with a lower likelihood of intended help-seeking among the general public. Jorm and colleagues have also developed a large body of literature around mental health literacy that suggests that knowledge about treatments or ability to identify early signs of mental health problems may be especially useful for improving access to and help-seeking of evidence-based treatments (Jorm et al. 1997, 2006; Kelly et al. 2007). Moreover, Pescosolido et al. (2010) have elegantly described the complexity of specific types of public knowledge and attitudes suggesting that increases in public support for medical treatment of mental illness and attributing mental illness to neurobiological causes were not associated with reductions in stigma. Angermeyer & Matschinger (2005) have described similar population trends in Germany. In their study, correctly labelling a case vignette with major depression or schizophrenia was associated with more stigmatizing attitudes about perceived responsibility for people with mental illness and increased desire for social distance. These population surveys provide initial indications of the association between certain types of mental health knowledge and attitudes and reductions in stigma; however, they do not reflect direct experiences of consumers/service users.

Evidence for specific programme elements that contribute definitively to reductions in stigma among consumers/service users is crucial for the planning of mass anti-stigma interventions; however, information about what leads to meaningful reductions in stigma is lacking. A combined approach focusing on knowledge, attitude and behaviour change has been highlighted by the National Institute for Health and Clinical Excellence (NICE), a UK-based institution (NICE, 2007); however, few data are available to guide the messages used for population interventions. A recent study by Clement et al. (2010) supports 'recoveryoriented' messages and 'see the person' messages for anti-stigma campaigns; yet, due to lack of research evidence, recommended messages were determined by expert consensus. Other research increasingly supports facilitation of social contact between people with and without mental health problems at the population level (London & Evans-Lacko, 2010; West et al. 2010). Experimental studies show that social contact may reduce anxiety or increase identity complexity associated with people with mental illness (Paolini et al. 2004; Page-Gould et al. 2008; Schmid et al. 2009), but most data are derived from experimental settings or based on retrospective self-report. Identity complexity is defined by Schmid et al. (2009) as 'more complex, inclusive and differentiated cognitive representations of one's multiple ingroups' and has been associated with more openness and social tolerance and less intergroup bias.

Building on previous research, the aim of this study was to investigate specific factors among the general public and their association with perceived and internalized stigma among individuals with mental health problems. Using two large international datasets, we assessed population-level factors, discussed previously, that have been postulated as relevant for reducing stigma and their association with self-stigma among consumers/service users. Among the general public, we explored the impact of factors related to specific knowledge (perceived access to information about mental health), attitudes (specifically around dangerousness, unpredictability, blame and recovery) and behaviours (comfort when talking to someone with a mental health problem, help-seeking and use of antidepressants) and the relationship of these factors with individual reports of self-stigma, perceived discrimination and empowerment among individuals with a mental illness.

#### Method

#### Data sources

Two sets of data were combined to investigate the relationship between public stigma at the country

level (Eurobarometer; European Commission, 2006, 2010) and experiences of discrimination among people with mental illness at the individual level [the Global Alliance of Mental Illness Advocacy Networks (GAMIAN-Europe) survey; Brohan *et al.* 2010*a*, 2011). Data at both the individual and population levels were available for 14 countries: Belgium, Czech Republic, Estonia, Greece, Spain, France, Italy, Lithuania, Malta, Poland, Romania, Slovenia, Finland and Sweden.

# Eurobarometer (Eurobarometer Mental Health 2010 and Eurobarometer Mental Well-Being 2006)

Survey design and sampling details for the Eurobarometer surveys are described in detail elsewhere (European Commission, 2006, 2010). In brief, face-toface interviews were performed among European Union (EU) citizens (29 248 in 2006 and 26 800 in 2010) residing in the 27 member states (approximately 1000 individuals/country). The initial mental health Eurobarometer survey was conducted in 2006 (fieldwork carried out between 7 December 2005 and 11 January 2006). It was developed in response to a framework for comprehensive action established by the World Health Organization (WHO) European Ministerial Conference in 2005. A second survey assessing attitudes towards mental illness and mental health treatment seeking was administered in 2010 (between 26 February and 17 March 2010). All participants were recruited through multistage random probability sampling. Participants were representative of residents aged  $\geq 15$  years in the country and the EU.

#### GAMIAN-Europe dataset

Individual-level data came from a cross-sectional survey disseminated through member organizations of GAMIAN-Europe. GAMIAN-Europe is a consumerled organization representing the interests of individuals with mental illness in 37 countries and 80 national associations. Surveys were collected from consumers/service users in 20 countries in January and July 2007 (see Acknowledgements section for information about participating organizations) among individuals with a self-reported diagnosis of depression, bipolar disorder or schizophrenia/other psychotic disorder.

#### Measures

#### Population/country-level variables (Eurobarometer survey)

We used data from the Eurobarometer surveys to describe overall population prevalence of: help-seeking for mental health problems (2006), attitudes towards mental illness (2006), access to mental health-related information (2006), use of antidepressants (2010) and comfort when talking to someone with a mental health problem (2010).

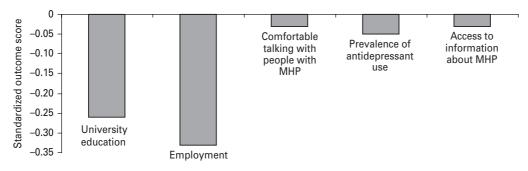
*Help-seeking for mental health problems.* Actual helpseeking was assessed in 2006 using the following question: 'In the last 12 months, did you seek help from a professional because of a psychological or emotional problem?'

Attitudes. Attitudes towards people with mental illness were assessed from the Eurobarometer 2006 data using the following items: (1) people with psychological or emotional health problems constitute a danger to others; (2) people with psychological or emotional health problems are unpredictable; (3) people with psychological or emotional health problems have themselves to blame; and (4) people with psychological or emotional health problems never recover. Participants were asked how much they agreed with each statement. Response options were on a four-point Likert scale from 'totally disagree' to 'totally agree'. The percentage agreeing to the item was determined by assessing the proportion endorsing 'totally agree' or 'tend to agree'. Responses were coded so that agreeing with the statement indicated a more stigmatizing attitude.

Access to information. Perceived access to mental health-related information was assessed by asking participants: 'How easy or difficult do you find it is to find information on psychological or emotional health problems and how to deal with them?' Response options included: very easy, fairly easy, fairly difficult, very difficult and don't know. Participants who endorsed 'very' or 'fairly easy' were categorized as having access to information.

Antidepressant use. Respondents were also asked about antidepressant use, specifically: 'Have you taken any antidepressants in the last 12 months?'

*Comfort when talking to someone with a mental health problem.* The Eurobarometer 2010 data were used to assess comfort among the general public in talking to someone with a mental health problem. Specifically, respondents were asked: 'Which of the following two statements best describe how you feel: (1) You would find it difficult talking to someone with a significant mental health problem? or (2) You would have no problem talking to someone with a significant mental health problem?' Those who endorsed the second statement were categorized as feeling comfortable when talking to someone with a mental health problem.



**Fig. 1.** Significant individual- and country-level predictors of self-stigma as measured by the total standardized Internalized Stigma of Mental Illness Scale (ISMI) score (multivariable linear regression) (n = 1811). MHP, Mental health problems.

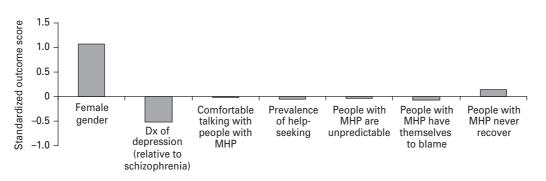


Fig. 2. Significant individual- and country-level predictors of perceived discrimination as measured by the total standardized Perceived Devaluation and Discrimination Scale (PDD) score [multivariable linear regression generalized estimating equations (GEE) parameter estimates] (n = 1812). MHP, Mental health problems.

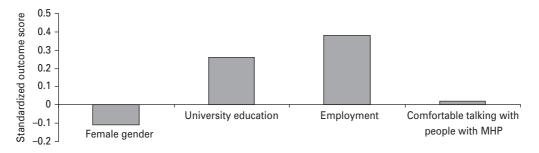
Individual-level variables collected from people with mental illness (GAMIAN-Europe survey)

In addition to collecting sociodemographic information (i.e. age, gender, education), the GAMIAN-Europe survey asked participants about their experiences of stigma and discrimination using the following three measures.

(1) Self-stigma was measured using the Internalized Stigma of Mental Illness Scale (ISMI). The ISMI is a 29-item scale that assesses mental health consumers/service users' experiences of self-stigma. A higher score indicates higher levels of selfstigma. High levels of internal consistency (0.90) and test-retest reliability (r=0.92) have been demonstrated for the ISMI (Ritsher & Phelan, 2004). Total self-stigma score refers to a summary of four of the five ISMI subscales (i.e. alienation, stereotype endorsement, perceived discrimination and social withdrawal). The fifth subscale, 'stigma resistance' (comprising five items) was excluded based on recent research that suggests that 'stigma resistance' represents a distinct concept (Lysaker et al. 2007; Sibitz et al. 2011). This approach was also taken by Brohan et al. (2010a, 2011). Each ISMI item is rated on a four-point scale ranging from

'strongly disagree' to 'strongly agree'. Total ISMI scores (based on a summed average of the four subscale scores) can range from 1 to 4.

- (2) Perceived discrimination was measured on the Perceived Devaluation and Discrimination Scale (PDD). The PDD is a 12-item, unidimensional, scale that measures the extent to which a person believes that most people will devalue or discriminate against someone with a mental (Link, 1987). This scale has been very widely used in the measurement of perceived stigma (Brohan *et al.* 2010*b*). Similar to the ISMI, each item is rated on a four-point scale. A higher score indicates higher levels of perceived discrimination (range of scores: 1 to 4).
- (3) Empowerment was measured using a shortened version of the Boston University Empowerment Scale (BUES). This 17-item, shortened BUES was designed to operationalize 'personal empowerment' from the perspective of mental health consumers. It consists of the self-esteem/self-efficacy (SESE) and power/powerlessness (PP) subscales of the original 28-item BUES scale (Rogers *et al.* 1997). In this paper, total BUES score refers to a total score generated from the these two subscales. Cronbach's *a* for the shortened BUES indicates



1745

**Fig. 3.** Significant individual- and country-level predictors of empowerment as measured by the total standardized Boston University Empowerment Scale (BUES) score [multivariable linear regression generalized estimating equations (GEE) parameter estimates] (n = 1805). MHP, Mental health problems.

high internal consistency ( $\alpha = 0.86$ , n = 261) (Ritsher & Phelan, 2004). A higher score on this measure indicates higher levels of empowerment (range of scores: 1–4).

#### Statistical analysis

We calculated basic descriptive statistics for all the variables included in the statistical model. Four countries (Finland, Sweden, Poland and Croatia) participating in the GAMIAN study did not collect data on age. As these data were not 'missing at random', age is only included in the descriptive statistics and not in the multivariate models.

Three separate multivariable linear regression models examined the effect of individual and population variables on self-stigma (as measured by the total standardized ISMI score), perceived discrimination (as measured by the total standardized PDD score) and empowerment (as measured by the total standardized BUES score). Independent variables at the individual level included: gender, education, employment and age. Independent variables at the population level included: help-seeking, antidepressant use, endorsement of attitudes regarding dangerousness, recovery, blameworthiness and unpredictability of people with mental illness, and comfort in talking to someone with a mental health problem. Population-level variables were computed as an average rating for each country. Eurobarometer sampling weights were used to estimate the countrylevel averages. We used generalized estimating equations (GEE) with the robust variance estimates to model within-country dependent-group correlations (e.g. individuals residing in a country are probably correlated due to homogeneity in social/political context, legislation and policies, access to mental health care and other cultural beliefs). In the absence of theoretical reasons for specifying a correlation matrix structure, we used an unstructured correlation matrix. The use of GEE provides robust parameter estimates under an unstructured correlation matrix (Zeger et al. 1988). Analyses were carried out using Stata version 10 (Stata Corporation, USA) and SAS version 9.1 (SAS Institute Inc., USA).

#### Results

#### Participant characteristics

The 1835 participants who participated in the GAMIAN survey had a mean age of 43.3 years and the majority of the participants were female. A total of 43% of the participants had some college or university education and 43% of the respondents were considered to have some form of employment, that is either working full time (17%), part-time (11%), enrolled as a student (3%) or volunteering (2%). Overall mean self-stigma (ISMI), perceived discrimination (PDD) and empowerment (BUES) scores were 2.2, 2.8 and 2.6 respectively. The overall response rate in these 14 countries was 58%, with the highest response rate in Lithuania (86%) and the lowest response rate in France (26%). Of note, we examined whether response rate was associated with any of the stigma outcomes and found a small but statistically significant correlation between country response rate and self-stigma (r = 0.15, p < 0.001), perceived discrimination (r = 0.06, p = 0.01) and empowerment (r = -0.12, p < 0.001). A summary of the country-level characteristics is presented in Table 1.

#### Predictors of self-stigma (ISMI)

Individual-level factors among consumers/service users that were associated with less self-stigma included being employed and having a university education. On average, individuals who were employed scored about 0.33 standard deviation (s.D.) units lower and those who had a university education scored about 0.26 s.D. units lower on the ISMI self-stigma scale, suggesting that these characteristics were associated with a lower likelihood of self-stigmatization among individuals with mental illness (Table 2).

#### 1746 S. Evans-Lacko et al.

**Table 1.** Summary of country-level (Eurobarometer) variables

	Mean (s.d.)	Lower quartile	Upper quartile
Percentage who agree or strongly agree that it is easy to find information about psychological or emotional health problems	54.4 (7.8)	48.7	58.1
Percentage who agree or strongly agree that people with mental health problems are dangerous	45.6 (12.5)	31.9	55.0
Percentage who agree or strongly agree that people with mental health problems are unpredictable	68.2 (9.4)	55.3	75.7
Percentage who agree or strongly agree that people with mental health problems have themselves to blame	16.2 (7.6)	6.9	22.2
Percentage who agree or strongly agree that people with mental health problems never recover	20.4 (5.0)	16.6	24.4
Antidepressant use prevalence (%)	6.9 (2.0)	5.5	8,1
Help-seeking prevalence (%)	12.7 (4.4)	10.0	13.6
Percentage who agree or strongly agree that they would have no problem talking to someone with a significant mental health problem	58.8 (17.9)	35.9	76.8

s.D., Standard deviation.

**Table 2.** Individual- and country-level predictors of self-stigma as measured by the total standardized ISMI score (multivariable linear regression)  $(n = 1811)^{a}$ 

	Regression coefficient (standardized)	95% CI	S.E.	<i>p</i> value
Individual-level characteristics				
Gender	-0.01	-0.10 to 0.08	0.04	0.87
Male (ref.)	-	-		-
University education	-0.26	-0.36 to $-0.15$	0.05	< 0.0001
None (ref.)	_	-		-
Employment	-0.33	-0.44 to $-0.22$	0.06	< 0.0001
Diagnosis				
Depression	-0.12	-0.25 to 0.01	0.06	0.08
Bipolar disorder	-0.10	-0.24 to $0.04$	0.09	0.16
Schizophrenia (ref.)	-	-		-
Country-level attitudes and characteristics				
Comfortable talking with people with mental health problems	-0.03	-0.03 to -0.02	0.004	< 0.0001
Prevalence of help-seeking	-0.01	-0.04 to $0.02$	0.01	0.48
Prevalence of antidepressant use	-0.05	-0.08 to $-0.01$	0.02	0.02
Have access to information about mental health	-0.03	0.01-0.04	0.008	0.001
People with mental health problems are dangerous	0.01	-0.005 to 0.02	0.006	0.24
People with mental health problems are unpredictable	0.01	-0.01 to 0.02	0.008	0.38
People with mental health problems have themselves to blame	-0.02	-0.06 to $0.02$	0.02	0.31
People with mental health problems never recover	0.02	-0.04 to $0.08$	0.03	0.45

ISMI, Internalized Stigma of Mental Illness Scale; CI, confidence interval; S.E., standard error.

<sup>a</sup> When age was included in the model, at the individual level, age was not associated with self-stigma.

Individuals living in a country with a higher prevalence of people feeling comfortable talking to someone with a mental health problem, a higher prevalence of antidepressant use and more access to information about dealing with mental health problems reported lower levels of self-stigma (Table 2). Specifically, for each percentage increase in the proportion of people feeling comfortable talking to someone with a mental health problem, individual self-stigma scores dropped, on average, by 0.03 s.p.

<b>Table 3.</b> Individual- and country-level predictors of perceived discrimination as measured by the total standardized PDD score
(multivariable linear regression GEE parameter estimates) $(n = 1812)^{a}$

	Regression coefficient (standardized)	95% CI	S.E.	<i>p</i> value
Individual-level characteristics				
Gender	1.07	0.40 - 1.74	0.34	0.002
Male (ref.)	-	-		-
University education	-0.30	-0.69 to $0.08$	0.19	0.13
None (ref.)	-	-		-
Employment	0.14	-0.07 to 0.36	0.10	0.19
Diagnosis				
Depression	-0.52	-0.84 to $-0.20$	0.16	0.001
Bipolar disorder	0.44	-0.09 to 0.97	0.27	0.10
Schizophrenia (ref.)	-	-		-
Country-level attitudes and characteristics				
Comfortable talking with people with mental health problems	-0.02	-0.04 to $-0.01$	0.03	0.02
Prevalence of help-seeking	-0.06	-0.13 to 0.00	0.03	0.05
Prevalence of antidepressant use	0.03	-0.08 to $0.15$	0.06	0.55
Have access to information about mental health	-0.01	-0.06 to $0.04$	0.03	0.78
People with mental health problems are dangerous	-0.02	-0.05 to 0.02	0.02	0.32
People with mental health problems are unpredictable	-0.03	-0.06 to $-0.01$	0.01	0.02
People with mental health problems have themselves to blame	-0.07	-0.12 to $-0.01$	0.03	0.01
People with mental health problems never recover	0.14	0.07–0.20	0.03	< 0.0001

PDD, Perceived Devaluation and Discrimination Scale; GEE, generalized estimating equations; CI, confidence interval; s.E., standard error.

<sup>a</sup> When age was included in the model, at the individual level, service users of an older age had significantly lower perceived discrimination (-0.014, p < 0.001).

units. A 1% increase in the prevalence of antidepressant use was associated with a decrease in selfstigma of 0.05 s.D. units and a 1% increase in perceived access to information about mental health was associated with a decrease in total self-stigma score of 0.03 s.D. units.

#### Predictors of perceived discrimination (PDD)

Having a diagnosis of depression was associated with less perceived discrimination, specifically 0.52 s.D. units lower than individuals with a diagnosis of schizophrenia, whereas female gender was associated with higher levels of perceived discrimination by 1.07 s.D. units (Table 3).

At the country level, a higher prevalence of the population feeling comfortable talking to people with mental health problems or seeking help from a health-care professional was associated with lower levels of perceived discrimination among consumers/ service users (0.02 and 0.06 s.D. units respectively). Surprisingly, a higher prevalence of public attitudes endorsing blameworthiness or unpredictability of individuals with mental illness was associated with a

lower level of perceived discrimination (0.03 and 0.07 s.D. units respectively), whereas a higher prevalence of public attitudes endorsing pessimism about recovery was associated with a higher level of perceived discrimination (0.14 s.D. units) among consumers/service users.

#### Predictors of empowerment (BUES)

Individual-level factors among consumers/service users that were associated with higher empowerment scores include: having a university education or being employed. Individuals with a university education scored 0.26 s.D. units higher compared to those without university education and individuals who were employed scored 0.38 s.D. units higher on the empowerment scale. Female gender, however, was associated with lower empowerment scores. Females scored 0.11 s.D. units lower on the empowerment scale compared to males (Table 4). Among country-level variables, only comfort in talking about mental health problems was associated with greater empowerment. For each additional 1% increase in the prevalence of people feeling comfortable talking about mental health

#### 1748 S. Evans-Lacko et al.

**Table 4.** *Individual- and country-level predictors of empowerment as measured by the total standardized BUES score (multivariable linear regression GEE parameter estimates)* (n = 1805)

	Regression coefficient (standardized)	95 % CI	S.E.	<i>p</i> value
Individual-level characteristics				
Gender	-0.11	-0.18 to $-0.04$	0.04	0.008
Male (ref.)	-			-
University education	0.26	0.16-0.36	0.05	< 0.0001
None (ref.)	-			-
Employment	0.38	0.30-0.46	0.04	< 0.0001
Diagnosis				
Depression	-0.10	-0.20 to $0.002$	0.05	0.07
Bipolar disorder	0.11	-0.07 to 0.29	0.09	0.20
Schizophrenia (ref.)	-	-	-	-
Country-level attitudes and characteristics				
Comfortable talking with people with mental health problems	0.02	0.01-0.03	0.004	0.008
Prevalence of help-seeking	0.04	-0.01 to 0.07	0.02	0.11
Prevalence of antidepressant use	0.0001	-0.06 to $0.06$	0.03	0.98
Have access to information about mental health	-0.01	-0.03 to 0.01	0.01	0.86
People with mental health problems are dangerous	0.01	-0.01 to 0.03	0.01	0.72
People with mental health problems are unpredictable	-0.001	-0.02 to 0.02	0.01	0.96
People with mental health problems have themselves to blame	0.03		0.02	0.13
People with mental health problems never recover	-0.03	-0.07 to 0.01	0.02	0.16

BUES, Boston University Empowerment Scale; GEE, generalized estimating equations; CI, confidence interval; s.E., standard error.

<sup>a</sup> When age was included in the model, at the individual level, service users of an older age had significantly higher empowerment scores (0.025, p = 0.0007).

problems, individuals scored 0.02 s.D. units higher on the empowerment scale.

#### Discussion

We investigated public knowledge, attitudes and behaviour using two large European datasets including data from both the general public and reports from individuals with mental illness in 14 countries. To our knowledge, this is the first study to directly link public knowledge, attitudes and help-seeking behaviours at the country/population-level with individual-level variables among people with mental illness residing in those countries, including individual ratings of selfstigma, perceived discrimination and empowerment. Importantly, our findings suggest that public attitudes and behaviour do have a clear association with the views of people with mental illness regarding their illness, expectations of discrimination and selfefficacy.

Overall, less stigmatizing attitudes, higher rates of help-seeking and treatment utilization at the country level and better perceived access to information about how to deal with mental health problems were associated with lower rates of self-stigma and perceived discrimination, but not higher levels of empowerment. The most consistent country/population predictor of lower stigma and higher empowerment among people with mental illness, however, was country-level comfort in talking to people with mental health problems. Persons with mental illness living in countries where the general public felt more comfortable talking to people with mental health problems reported lower levels of self-stigma and perceived discrimination and higher levels of empowerment. This suggests that anti-stigma programmes or interventions might be most effective by promoting social inclusion or implementing interventions focused on promoting social contact (Corrigan et al. 2001; Pinfold et al. 2003a, b; London & Evans-Lacko, 2010) in addition to providing access to information and dispelling myths or stigmatizing attitudes about people with mental health problems. The relationship between population attitudes and individual reports related to stigma presented a somewhat mixed picture. Although a higher prevalence of the public endorsing pessimism about recovery was associated with higher levels of perceived discrimination, endorsing blame and unpredictability was associated with lower perceived discrimination. Attitudes assessed in the Eurobarometer survey were not associated with internal stigma or empowerment. Therefore, interventions aimed at changing attitudes should consider carefully their message in relation to the outcome of interest. This study supports a combined approach (focusing on knowledge, attitude and behaviour change) and suggests that improving mental health literacy and promoting attitude change may not be sufficient approaches to reducing stigma when done in isolation. These data also support previous population survey findings that improvements in public knowledge about or endorsing medical treatment of mental illness is not necessarily associated with an overall reduction in stigma (Angermeyer & Matschinger, 2005; Blumner & Marcus, 2009; Pescosolido et al. 2010). Importantly, in our study a higher prevalence of antidepressant use (medical behaviour) was associated with lower rates of self-stigma, but there was no association with perceived discrimination or empowerment. This indicates that some benefits may be associated with this approach; however, a medical message in isolation might not be sufficient. Additionally, this finding may partly reflect an association with better access to mental health treatments and lower self-stigma, and therefore it is not only indicative of the individual's choice in seeking a medical approach.

This study also highlights the relative impact of specific knowledge, attitudes and behaviours in relation to various stigma-related outcomes and is in line with the conclusions of Mojtabai (2010). Similarly, Rusch et al. (2011) showed that, among English adults, greater mental health knowledge and more tolerance and support for community care were associated with higher rates of intended help-seeking; however, attitudes related to prejudice and exclusion were not significantly associated with intended help-seeking. Our findings also support the specificity of various predictors and suggest that careful consideration should be given when designing and implementing anti-stigma interventions. Although stigmatizing beliefs are often correlated, population interventions aimed at behaviour change require delivery of targeted messages that are sensitive to the needs of the community context or target audience. Prioritization of anti-stigma messages and of target audiences has been suggested in other studies (Clement et al. 2010), but actual evidence in support of a direct link between message and outcomes is weak.

There were also factors at the individual level that were associated with lower levels of stigma and higher levels of empowerment. Having a university education and being employed seem to be protective, in that they were associated with lower levels of selfstigma and higher levels of empowerment. Female gender, however, predicted lower levels of empowerment and higher levels of perceived discrimination, possibly due to effects of multiple discrimination (i.e. gender and mental illness). These findings are supported by other studies and highlight the importance of skill building and employment programmes to improve the lives of people with mental health problems (Bond *et al.* 2008; Corrigan *et al.* 2009; Glied & Frank, 2009). The findings also suggest that particular efforts focused on reducing self-stigma and improving empowerment among women may be warranted.

A strength of this study is that it combines public views about people with mental illness and the views that people with mental illness have about themselves using two independent sources of data with large sample sizes and including a range of countries. Nevertheless, the causal inferences from these data are limited as both sources of data were cross-sectional and the study did not assess changes in country-level views over time or the impact of such change on individual outcomes. It is possible that countries that have more active service user/consumer movements and higher levels of empowerment among consumers/service users may have more effective anti-stigma interventions among the public as well. Therefore, it is difficult to establish the direction of causality based on these data. There may be additional local policies or events that might help to explain the outcomes that are not accounted for in these analyses. However, it is unlikely that these would account for the entire effect. Moreover, evidence suggests that public attitudes can also shape legislation and funding for services (Corrigan & Watson, 2003; Corrigan et al. 2004; Schmid et al. 2009; Evans-Lacko et al. 2011). Another limitation of the study is that the consumers/service users who were surveyed as part of the GAMIAN study were not necessarily representative of people with mental illness in each country. Similarly, there was some variation in response rate by country that was associated slightly, but significantly, with the stigma outcome responses. The variability in response rate for the GAMIAN study has been discussed previously (Brohan et al. 2010a, 2011). Each organization was asked to reflect on reasons for the response rate at their site. Sites with higher response rates typically had less involvement with research and few requests for participation were made to their members; it may be the case that the low response rates in certain countries reflects a level of fatigue with requests for participation in research. The fact that the participants were associated with various consumerled non-governmental organizations (NGOs) suggests that they may have had higher levels of empowerment and more access to resources and social support. Thus, it is even more remarkable that the views of these individuals were associated with public views in the country in which they resided.

#### Conclusions

This study provides novel findings demonstrating an association between reports of stigma at the level of individuals with mental illness with public stigma at the population level. This is potentially significant as it suggests that a virtuous cycle could be established in which reduction in public stigma may lead directly and indirectly to more favourable self-appraisals by individuals with mental health problems. Ongoing efforts through large nationally and locally based anti-stigma programmes will further inform the malleability of service user-level reports in response to improvement in attitudes among the general public. Ongoing evaluation and measurement of specific outcomes among both the public and individuals with mental illness will be crucial for understanding the impact of anti-stigma interventions more fully on the lives of consumers/service users.

#### Acknowledgements

We are grateful to all the GAMIAN-Europe members who participated in this study.

The GAMIAN-Europe study principal investigators are Prof. G. Thornicroft, R. Elgie and Prof. N. Sartorius. The GAMIAN-Europe Study Group includes the following organizations and individuals: Belgium: Flemish Mental Health Association (VVGG), P. Arteel; Bulgaria: National Centre for Health and Social Studies, M. Sarbinov; Croatia: Happy Families Association, Dr E. Gruber and Dr S. Biocina; Czech Republic: Czech Association for Mental Health (CAPZ), L. Laichter; Estonia: The Estonian Mental Health Association, U. Randmaa; Finland: Mieli Maastary, H. Karkkainen; France: Phobies Action, C. Paul; Greece: Panhellenic Families Association for Mental Health (SOPSI), Dr C. Gramandani; Italy: Arete Onlus, F. Prata; Lithuania: CLUB 13 & Co, Dr D. Survilaite and Dr V. Damjanovska; Malta: The Richmond Foundation, D. Gauci; Poland: Association FENIKS, M. Majewska; Romania: The Romanian League for Mental Health, R. Nica; Russia: Public Initiatives on Psychiatry, Prof. V. Rotstein; Slovenia: OZARA, Dr M. Dernovsek; Spain: Mundo Bipolar Foundation, G. Morales Cano; Sweden: Foreningen Balans, T. Kindstrom; Turkey: K. Alptekin; and The Ukraine: SoRec (Social Recreation), O. Kornyeyeva, The Ukrainian Psychiatric Association, J. Pievskaya. We also thank J. Scheftlein, P. Hougron and

F. Lefebvre from DG SANCO for kindly sharing the Eurobarometer data.

#### **Declaration of Interest**

Professor G. Thornicroft has received grants for research purposes for stigma-related research in the past 5 years from Lundbeck UK and from the National Institute for Health Research (NIHR), and has acted as a consultant to the UK Office of the Chief Scientist. He is supported by an NIHR Applied Programme grant awarded to the South London and Maudsley National Health Service (NHS) Foundation Trust and is affiliated with the NIHR Specialist Mental Health Biomedical Research Centre at the Institute of Psychiatry, King's College London and the South London and Maudsley NHS Foundation Trust. He also has an honorary appointment at the University of KwaZulu Natal. Professor R. Mojtabai has received grant support and consultant fees in the past 5 years from Bristol-Myers Squibb, USA.

#### References

- Alonso J, Buron A, Rojas-Farreras S, de Graaf R, Haro JM, de Girolamo G, Bruffaerts R, Kovess V, Matschinger H, Vilagut G; ESEMeD/MHEDEA 2000 Investigators (2009). Perceived stigma among individuals with common mental disorders. *Journal of Affective Disorders* 118, 180–186.
- Angermeyer MC, Matschinger H (2005). Causal beliefs and attitudes to people with schizophrenia. Trend analysis based on data from two population surveys in Germany. *British Journal of Psychiatry* **186**, 331–334.
- Blumner KH, Marcus SC (2009). Changing perceptions of depression: ten-year trends from the general social survey. *Psychiatric Services* **60**, 306–312.
- Bond GR, Drake RE, Becker DR (2008). An update on randomized controlled trials of evidence-based supported employment. *Psychiatric Rehabilitation Journal* 31, 280–290.
- Bring Change 2 Mind (2010). (www.bringchange2mind. org/). Accessed 18 June 2011.
- Brohan E, Elgie R, Sartorius N, Thornicroft G (2010a). Self-stigma, empowerment and perceived discrimination among people with schizophrenia in 14 European countries: the GAMIAN-Europe study. *Schizophrenia Research* 122, 232–238.
- Brohan E, Gauci D, Sartorius N, Thornicroft G (2011). Self-stigma, empowerment and perceived discrimination among people with bipolar disorder or depression in 13 European countries: the GAMIAN-Europe study. *Journal of Affective Disorders* **129**, 56–63.
- Brohan E, Slade M, Clement S, Thornicroft G (2010b). Experiences of mental illness stigma, prejudice and discrimination: a review of measures. *BMC Health Services Research* 10, 80.
- **Clement S, Jarrett M, Henderson C, Thornicroft G** (2010). Messages to use in population-level campaigns to reduce

mental health-related stigma: consensus development study. *Epidemiologia e Psichiatria Sociale* **19**, 72–79.

- Conner KO, Copeland VC, Grote NK, Koeske G, Rosen D, Reynolds 3rd CF, Brown C (2010). Mental health treatment seeking among older adults with depression: the impact of stigma and race. *American Journal of Geriatric Psychiatry* 18, 531–543.
- Corrigan PW, Larson JE, Rusch N (2009). Self-stigma and the 'why try' effect: impact on life goals and evidence-based practices. *World Psychiatry* **8**, 75–81.
- Corrigan PW, River LP, Lundin RK, Penn DL, Uphoff-Wasowski K, Campion J, Mathisen J, Gagnon C, Bergman M, Goldstein H, Kubiak MA (2001). Three strategies for changing attributions about severe mental illness. *Schizophrenia Bulletin* 27, 187–195.
- **Corrigan PW, Watson AC** (2003). Factors that explain how policy makers distribute resources to mental health services. *Psychiatric Services* **54**, 501–507.
- Corrigan PW, Watson AC, Barr L (2006). The self-stigma of mental illness: implications for self-esteem and self-efficacy. *Journal of Social and Clinical Psychology* 25, 875–884.
- Corrigan PW, Watson AC, Warpinski AC, Gracia G (2004). Stigmatizing attitudes about mental illness and allocation of resources to mental health services. *Community Mental Health Journal* 40, 297–307.
- **Dunion L, Gordon L** (2005). Tackling the attitude problem. The achievements to date of Scotland's 'see me' antistigma campaign. *Mental Health Today*, 22–25.
- European Commission (2006). *Mental Well-being: Special Eurobarometer 248/Wave 64.4* (http://ec.europa.eu/ health/ph\_information/documents/ebs\_248\_en.pdf). Accessed 18 June 2011.
- European Commission (2010). *Mental Health: Special Eurobarometer 345/Wave 73.2* (http://ec.europa.eu/health/ mental\_health/docs/ebs\_345\_en.pdf). Accessed 18 June 2011.
- Evans-Lacko SE, Baum N, Danis M, Biddle A, Goold S (2011). Laypersons' choices and deliberations for mental health coverage. *Administration and Policy in Mental Health*. Published online: 31 March 2011. doi:10.1007/s10488-011-0341-4.
- Glied SA, Frank RG (2009). Better but not best: recent trends in the well-being of the mentally ill. *Health Affairs* 28, 637–648.
- Henderson C, Thornicroft G (2009). Stigma and discrimination in mental illness: time to change. *Lancet* 373, 1928–1930.
- Jorm AF, Christensen H, Griffiths KM (2006). Changes in depression awareness and attitudes in Australia: the impact of beyondblue: the national depression initiative. *Australian and New Zealand Journal of Psychiatry* **40**, 42–46.
- Jorm AF, Korten AE, Jacomb PA, Christensen H, Rodgers B, Pollitt P (1997). Public beliefs about causes and risk factors for depression and schizophrenia. *Social Psychiatry and Psychiatric Epidemiology* **32**, 143–148.
- Kelly CM, Jorm AF, Wright A (2007). Improving mental health literacy as a strategy to facilitate early intervention for mental disorders. *Medical Journal of Australia* **187**, S26–S30.

- Link BG (1987). Understanding labeling effects in the area of mental disorders: an assessment of the effect of expectations of rejection. *American Journal of Community Psychology* **11**, 261–273.
- Link BG, Struening EL, Neese-Todd S, Asmussen S, Phelan JC (2001). Stigma as a barrier to recovery: the consequences of stigma for the self-esteem of people with mental illnesses. *Psychiatric Services* **52**, 1621–1626.
- **London J, Evans-Lacko SE** (2010). Challenging mental health-related stigma through social contact. *European Journal of Public Health* **20**, 130–131.
- Lysaker PH, Roe D, Yanos PT (2007). Toward understanding the insight paradox: internalized stigma moderates the association between insight and social functioning, hope, and self-esteem among people with schizophrenia spectrum disorders. *Schizophrenia Bulletin* **33**, 192–199.
- Mental Health Commission of Canada (2009). Opening Minds Campaign (www.mentalhealthcommission.ca/ English/Pages/OpeningMinds.aspx). Accessed 18 June 2011.
- **Mojtabai R** (2010). Mental illness stigma and willingness to seek mental health care in the European Union. *Social Psychiatry and Psychiatric Epidemiology* **45**, 705–712.
- NICE (2007). Behaviour Change at Population, Community and Individual Levels. National Institute for Health and Clinical Excellence (www.nice.org.uk/PH006). Accessed 18 June 2011.
- Page-Gould E, Mendoza-Denton R, Tropp LR (2008). With a little help from my cross-group friend : reducing anxiety in intergroup contexts through cross-group friendship. *Journal of Personality and Social Psychology* **95**, 1080–1094.
- Paolini S, Hewstone M, Cairns E, Voci A (2004). Effects of direct and indirect cross-group friendships on judgments of Catholics and Protestants in Northern Ireland : the mediating role of an anxiety-reduction mechanism. *Personality and Social Psychology Bulletin* **30**, 770–786.
- Patel V, Maj M, Flisher AJ, DE Silva MJ, Koschorke M, Prince M (2010). Reducing the treatment gap for mental disorders: a WPA survey. *World Psychiatry* 9, 169–176.
- Pescosolido BA, Martin JK, Long JS, Medina TR, Phelan JC, Link BG (2010). 'A disease like any other'? A decade of change in public reactions to schizophrenia, depression, and alcohol dependence. *American Journal of Psychiatry* 167, 1321–1330.
- **Pinfold V, Huxley P, Thornicroft G, Farmer P, Toulmin H, Graham T** (2003*a*). Reducing psychiatric stigma and discrimination : evaluating an educational intervention with the police force in England. *Social Psychiatry and Psychiatric Epidemiology* **38**, 337–344.
- **Pinfold V, Toulmin H, Thornicroft G, Huxley P, Farmer P, Graham T** (2003*b*). Reducing psychiatric stigma and discrimination : evaluation of educational interventions in UK secondary schools. *British Journal of Psychiatry* **182**, 342–346.
- **Ritsher JB, Phelan JC** (2004). Internalized stigma predicts erosion of morale among psychiatric outpatients. *Psychiatry Research* **129**, 257–265.
- **Rogers ES, Chamberlin J, Ellison ML, Crean T** (1997). A consumer-constructed scale to measure empowerment

among users of mental health services. *Psychiatric Services* **48**, 1042–1047.

- Rusch N, Angermeyer MC, Corrigan PW (2005). The stigma of mental illness: concepts, forms, and consequences. *Psychiatrische Praxis* **32**, 221–232.
- Rusch N, Corrigan PW, Wassel A, Michaels P, Larson JE, Olschewski M, Wilkniss S, Batia K (2009). Self-stigma, group identification, perceived legitimacy of discrimination and mental health service use. *British Journal of Psychiatry* 195, 551–552.
- Rusch N, Evans-Lacko SE, Henderson C, Flach C, Thornicroft G (2011). Knowledge and attitudes as predictors of intentions to seek help for and disclose a mental illness. *Psychiatric Services* 62, 675–678.
- Schmid K, Hewstone M, Tausch N, Cairns E, Hughes J (2009). Antecedents and consequences of social identity complexity: intergroup contact, distinctiveness threat, and outgroup attitudes. *Personality and Social Psychology Bulletin* 35, 1085–1098.

- Sharac J, McCrone P, Clement S, Thornicroft G (2010). The economic impact of mental health stigma and discrimination: a systematic review. *Epidemiologia e Psichiatria Sociale* **19**, 223–232.
- Sibitz I, Unger A, Woppmann A, Zidek T, Amering M (2011). Stigma resistance in patients with schizophrenia. *Schizophrenia Bulletin* **37**, 316–323.
- **Thornicroft G** (2008). Stigma and discrimination limit access to mental health care. *Epidemiologia e Psichiatria Sociale* **17**, 14–19.
- Vaughan G, Hansen C (2004). 'Like Minds, Like Mine': a New Zealand project to counter the stigma and discrimination associated with mental illness. *Australasian Psychiatry* **12**, 113–117.
- West K, Hewstone M, Holmes EA (2010). Rethinking 'mental health stigma'. *European Journal of Public Health* 20, 131–132.
- Zeger SL, Liang KY, Albert PS (1988). Models for longitudinal data: a generalized estimating equation approach. *Biometrics* 44, 1049–1060.