Published for SISSA by 🖉 Springer

RECEIVED: December 20, 2013 ACCEPTED: March 4, 2014 PUBLISHED: April 9, 2014

Bounding the Higgs width at the LHC using full analytic results for $gg \to e^- e^+ \mu^- \mu^+$

John M. Campbell,^a R. Keith Ellis^a and Ciaran Williams^b

^a Fermilab,

Batavia, IL 60510, U.S.A.

^bNiels Bohr International Academy and Discovery Center, The Niels Bohr Institute, Blegdamsvej 17, DK-2100 Copenhagen Ø, Denmark

E-mail: johnmc@fnal.gov, ellis@fnal.gov, ciaran@nbi.dk

ABSTRACT: We revisit the hadronic production of the four-lepton final state, $e^-e^+\mu^-\mu^+$, through the fusion of initial state gluons. This process is mediated by loops of quarks and we provide first full analytic results for helicity amplitudes that account for both the effects of the quark mass in the loop and off-shell vector bosons. The analytic results have been implemented in the Monte Carlo program MCFM and are both fast, and numerically stable in the region of low Z transverse momentum. We use our results to study the interference between Higgs-mediated and continuum production of four-lepton final states, which is necessary in order to obtain accurate theoretical predictions outside the Higgs resonance region. We have confirmed and extended a recent analysis of Caola and Melnikov that proposes to use a measurement of the off-shell region to constrain the total width of the Higgs boson. Using a simple cut-and-count method, existing LHC data should bound the width at the level of 25–45 times the Standard Model expectation. We investigate the power of using a matrix element method to construct a kinematic discriminant to sharpen the constraint. In our analysis the bound on the Higgs width is improved by a factor of about 1.6 using a simple cut on the MEM discriminant, compared to an invariant mass cut $m_{4l} > 300 \, \text{GeV}.$

KEYWORDS: QCD Phenomenology, Hadronic Colliders

ARXIV EPRINT: 1311.3589



Contents

1	Introduction	1
2		6
	2.1 Process (a): $gg \to H \to e^- e^+ \mu^- \mu^+$	6
	2.2 Process $(d): qg \to H \to e^- e^+ \mu^- \mu^+ + q$ amplitudes	7
3		8
	3.1 Process $(c): q\bar{q} \to e^- e^+ \mu^- \mu^+$	8
	3.2 Process (b) : calculation of the gluon induced continuum amplitude gg	
	$e^-e^+\mu^-\mu^+$	8
	3.3 Process $(d): qg \to e^- e^+ \mu^- \mu^+ + q$	11
4	Phenomenology	12
5	Constraining the Higgs width using the matrix element method	19
	5.1 The kinematic discriminant	20
	5.2 Measuring the Higgs width using the MEM	22
	5.3 Future theoretical improvements	24
6	Conclusions	24
A	Definition of scalar integrals	26
в	B Analytic results for the LR amplitude	27
\mathbf{C}	C Analytic results for the LL amplitude	30
	C.1 $(1^+, 2^+) d = 6$ boxes	31
	C.2 $(1^+, 2^+)$ boxes	31
	C.2.1 Box 1: $D_0(p_1, p_{34}, p_2; m, m, m, m)$	31
	C.2.2 Box 2: $D_0(p_2, p_1, p_{34}; m, m, m, m)$	32
	C.2.3 Box 3: $D_0(p_1, p_2, p_{34}; m, m, m, m)$	32
	C.3 $(1^+, 2^+)$ triangles C.3.1 Triangle 1: $C_0(p_1, p_2; m, m, m)$	32
	C.3.1 Triangle 1: $C_0(p_1, p_2; m, m, m)$ C.3.2 Triangle 2: $C_0(p_{12}, p_{34}; m, m, m)$	32 32
	C.3.3 Triangle 3: $C_0(p_{12}, p_{34}; m, m, m)$	33
	C.3.4 Triangles 4, 5 and 6: $C_0(p_2, p_{34}; m, m, m)$, $C_0(p_1, p_{56}; m, m, m)$ a	
	$C_0(p_2, p_{56}; m, m, m)$	33
	C.4 $(1^+, 2^+)$ bubbles	33
	C.4.1 Bubble 1: $B_0(p_{12}; m, m)$	33
	C.4.2 Bubble 2: $B_0(p_{34}; m, m)$	33
	C.4.3 Bubble 3: $B_0(p_{56}; m, m)$	34
	$C.1.0$ Dubble 5. $D_0(p_{56}, m, m)$	

			Bubble 4: $B_0(p_{134}; m, m)$	34
		C.4.5	Bubble 5: $B_0(p_{234}; m, m)$	34
	C.5	$(1^+, 2^-)$) rational terms	34
	C.6	$(1^-, 2^-)$	d = 6 boxes	34
		C.6.1	Box 2: $D_0^{d=6}(p_2, p_1, p_{34}; m, m, m, m)$	34
		C.6.2	Box 3: $D_0^{d=6}(p_1, p_2, p_{34}; m, m, m, m)$	34
	C.7	$(1^-, 2^-)$	boxes	35
		C.7.1	Box 1: $D_0(p_1, p_{34}, p_2; m, m, m, m)$	35
		C.7.2	Box 2: $D_0(p_2, p_1, p_{34}; m, m, m, m)$	35
		C.7.3	Box 3: $D_0(p_1, p_2, p_{34}; m, m, m, m, m)$	35
	C.8	$(1^-, 2^-)$) triangles	36
		C.8.1	Triangle 1: $C_0(p_1, p_2; m, m, m)$	36
		C.8.2	Triangle 2: $C_0(p_{12}, p_{34}; m, m, m)$	36
		C.8.3	Triangle 3: $C_0(p_1, p_{34}; m, m, m)$	37
		C.8.4	Triangles 4, 5 and 6: $C_0(p_2, p_{34}; m, m, m), C_0(p_1, p_{56}; m, m, m)$ and	
			$C_0(p_2, p_{56}; m, m, m)$	37
	C.9	$(1^-, 2^-)$) bubbles	37
		C.9.1	Bubble 1: $B_0(p_{12}; m, m)$	37
		C.9.2	Bubble 2: $B_0(p_{34}; m, m)$	38
		C.9.3	Bubble 3: $B_0(p_{56}; m, m)$	38
		C.9.4	Bubble 4: $B_0(p_{134}; m, m)$	38
		C.9.5	Bubble 5: $B_0(p_{234}; m, m)$	39
	C.10	$(1^-, 2^-)$) rational terms	39
D	Nur	nerical	results for coefficients	39

1 Introduction

The discovery of a boson consistent with the Standard Model Higgs [1, 2] has set a large part of the agenda for the LHC physics program over the next couple of decades. The data collected in Run 1 has provided first information about the new particle. The mass of the new boson has been measured to be near 126 GeV [3, 4] and the 0⁺ spin-parity state is strongly favoured [4, 5]. Finally, the total rates of production and decay of the boson are broadly compatible with the predictions of the Standard Model [6, 7].

Turning the observed cross sections into statements regarding the coupling of the Higgs boson to Standard Model particles is a non-trivial, but desirable goal. A typical measurement of a Higgs process at the LHC focuses on events which lie in the Higgs resonance region, where the cross section depends on the initial and final state Higgs couplings, g_i, g_f , and on the total width as follows,

$$\sigma_{i \to H \to f} \sim \frac{g_i^2 g_f^2}{\Gamma_H}.$$
(1.1)

Therefore in order to measure the Higgs couplings $g_{i,f}$ one must either first measure the width, or measure the couplings under the assumption of a known total width. Clearly, the cross section in the narrow width approximation is invariant under the rescaling $g_x \to \xi g_x$ $\Gamma_H \to \xi^4 \Gamma_H$. Information on the couplings alone can only be obtained by either constraining the width directly, or by using ratios of cross sections to eliminate the dependence on the total width. Direct measurement of the Higgs width in a hadronic environment is curtailed for widths smaller than the detector resolution (typically around 1 GeV). Lepton colliders offer more promising prospects, although an e^+e^- machine will only be able constrain the total width by measuring the invisible branching fraction (in ZH production). Muon colliders offer the possibility to measure the width directly, by performing a threshold scan around the Higgs mass.

In an interesting recent paper, Caola and Melnikov [8] proposed to constrain the total width using the number of ZZ events away from the Higgs resonance region. This method exploits the fact that at least 15% of the Higgs cross section with the Higgs boson decaying to four charged leptons comes from the off-peak region corresponding to a four-lepton invariant mass above 130 GeV [9]. In the phase space region away from the Higgs resonance eq. (1.1) is no longer valid, since the Higgs propagator is dominated by the $(s - m_H^2)$ term for large s and the cross section is essentially independent of the width. Therefore if one performs the same rescaling $g_x \to \xi g_x$, $\Gamma_H \to \xi^4 \Gamma_H$ the compensation which occurs in the resonance region no longer exists. The off-shell cross section thus depends on ξ and therefore by measuring the total number of off-shell Higgs events one can place a limit on the total width. The method proposed in ref. [8] using Run I data suggests current constraints on the total width corresponding to $\Gamma_H \lesssim (20 - 38)\Gamma_H^{SM}$, with a potential limit of around $\Gamma_H \lesssim (5 - 10)\Gamma_H^{SM}$ obtainable with larger LHC data sets and sufficient control of experimental and theoretical systematic uncertainties.

In the approach of Caola and Melnikov it is imperative to obtain a precise prediction for the off-peak cross section. For large \hat{s} the effective field theory in which the top quark is integrated out is no longer valid. In addition, a significant contribution in this region comes from the effect of interference between amplitudes representing the Higgs-related diagrams and those representing the continuum background. Example Feynman diagrams that enter the calculation of these two amplitudes are shown in figure 1(a) and (b). In the Standard Model the impact of this interference is significant, with the result that the effect of including the Higgs boson diagrams is to reduce rather than increase the number of off-shell events expected. Indeed, in the SM the total number of off-shell Higgs-mediated events is negative, as the Higgs unitarizes the continuum $gg \rightarrow ZZ$ cross section. A similar interference effect exists in the $H \to \gamma \gamma$ channel [10–12] and another recent proposal [13] exploits this to similarly constrain the total width. This latter method requires a precise measurement of the shift in the mass (when compared to the results in other channels such as ZZ caused by the interference, to constrain the couplings of Higgs to photons and gluons. This can then be used to constrain the total width given the form of the total cross section formula. An alternative to these strategies is to combine experimental results across all Higgs boson production and decay channels and apply extra constraints on individual Higgs boson couplings based on theoretical arguments [14]. The method

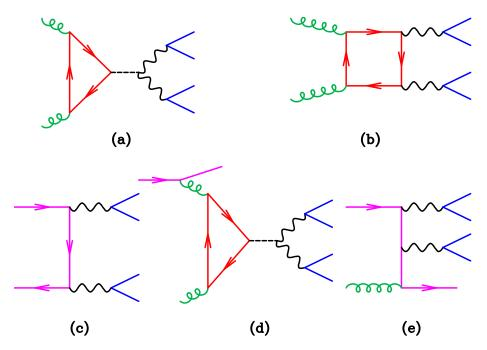


Figure 1. Representative diagrams for the partonic processes considered in this paper.

of ref. [14] currently provides rather stringent limits on the Higgs boson width, $\Gamma_H \lesssim (3-4)\Gamma_H^{SM}$, albeit with the caveat of mild theoretical assumptions.

In this paper we shall consider the hadronic production of four charged-leptons in the final state. As we have already discussed, this proceeds both by the standard electroweak production,¹

and by the mediation of a Higgs boson produced in the s-channel,

The underlying parton processes for the hadronic reactions in eqs. (1.2) and (1.3) are shown in table 1, (a)–(c), with representative Feynman diagrams depicted in figure 1. We shall refer to the amplitude for the Higgs production process (a) in table 1 as \mathcal{M}_H and to the continuum amplitude (b) as \mathcal{M}_C . The dominant continuum contribution is represented by the quark-initiated continuum reaction (c).

One of the aims of this paper is to compute the complete set of 1-loop amplitudes for process (b), $gg \to ZZ$, using the spinor-helicity formalism, to provide analytic formulae

¹The extension to the case of identical leptons (4e or 4μ) is easy to implement. The effects of this interference are known to be small except in the region below the $2m_Z$ threshold [15].

$(a): g(-p_1) + g(-p_2) \to H \to e^-(p_3) + e^+(p_4) + \mu^-(p_5) + \mu^+(p_6)$	$O(g_s^2 e^4)$
$(b): g(-p_1) + g(-p_2) \to e^-(p_3) + e^+(p_4) + \mu^-(p_5) + \mu^+(p_6)$	$O(g_s^2 e^4)$
$(c): q(-p_1) + \bar{q}(-p_2) \to e^-(p_3) + e^+(p_4) + \mu^-(p_5) + \mu^+(p_6)$	$O(e^4)$
$(d): q(-p_1) + g(-p_2) \to H \to e^-(p_3) + e^+(p_4) + \mu^-(p_5) + \mu^+(p_6) + q(p_7)$	$O(g_s^3 e^4)$
$(e): q(-p_1) + g(-p_2) \to e^-(p_3) + e^+(p_4) + \mu^-(p_5) + \mu^+(p_6) + q(p_7)$	$O(g_s e^4)$

Table 1. Partonic processes which contribute to the four charged-lepton final state. The second column shows the order of the strong coupling, g_s , and the electromagnetic coupling, e, in which the partonic process first contributes. For the purposes of this counting we do not distinguish between the weak coupling g_W , the electromagnetic coupling e, and the Yukawa coupling $g_W m_t/2/M_W$. In the cases where the initial and final states are the same, interference needs to be taken into account.

for helicity amplitudes including massive quarks in the loop. The amplitudes can then be included together with the Higgs-mediated diagrams in order to provide a prediction for the number of off-shell Higgs events including all interference effects. The analytic results that are presented here will have a significant advantage in calculation speed over more numerical methods. In addition, it is known that the amplitudes \mathcal{M}_C , when expressed in terms of scalar integrals, can develop numerical instabilities when the transverse momentum of the produced vector bosons tends to zero. These are apparent singularities that cancel when relations between the scalar integrals in the singular region are taken into account. In calculations based on the Passarino-Veltman formalism [16] such apparent singularities appear as inverse powers of the determinant, Δ_4 of the Gram matrix, $G_{ij} = p_i \cdot p_j$. In particular, in our case we have

$$\Delta_4(p_1, p_2, p_{34}) = \frac{1}{2} p_1 \cdot p_2 [4p_1 \cdot p_{34} \, p_2 \cdot p_{34} - 2p_1 \cdot p_2 \, p_{34} \cdot p_{34}] = \frac{1}{2} p_1 \cdot p_2 \, \langle p_1 | (p_3 + p_4) | p_2] \, \langle p_2 | (p_3 + p_4) | p_1] = (p_1 \cdot p_2)^2 \, p_T^2$$
(1.4)

where p_T is the transverse momentum of the vector boson with momentum p_{34} and p_1 and p_2 are the momenta of the incoming partons. These delicate numerical points are particularly trying in this case because cuts on the transverse momenta of the final state leptons, do not exclude the region where the p_T of the vector boson is equal to zero. Moreover, simply excising these regions can compromise the accuracy of the theoretical prediction. For example, imposing a p_T cut, $p_T > 7$ GeV, on the transverse momentum of the vector boson produced by collisions at $\sqrt{s} = 7$ TeV, would exclude 8% of the gginitiated cross section. Since in a spinor helicity treatment the apparent singularities appear as $\langle p_1 | (p_3 + p_4) | p_2 \rangle$, which are proportional to the square root of the Gram determinant, the severity of the numerical problems is reduced.² Moreover the existence of a compact analytic answer allows us to rearrange the calculation to mitigate potential numerical problems at small p_T .

²The definition of the spinor products $\langle i j \rangle$, [i j] and $\langle i | (j + k) | l]$ is standard; the definition is given in eqs. (2.9), (2.10).

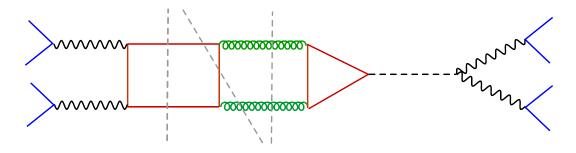


Figure 2. A representation of the $\mathcal{O}(g_s^4 e^8)$ interferences between Higgs and continuum production of four leptons considered in this paper. The interference contributions are obtained by cutting this diagram across a single dashed line.

Returning to table 1, we will now discuss the role of processes (d) and (e). These contributions naturally arise as part of the NLO corrections to reactions (a) and (c) respectively. For our purposes it is not this aspect that is most relevant. Instead, from the order of the couplings presented in table 1, it is clear that a consistent treatment of Higgs-related 4-lepton production at order $q_s^4 e^8$, i.e. consideration of $|\mathcal{M}_H + \mathcal{M}_C|^2$, should also include the interference between processes (d) and (e). A useful way of visualizing the relevant interference contributions is shown in figure 2 where the different contributions are represented by various cuts of a single master topology. In addition to the two interference contributions highlighted here, in principle a further cut may be performed that leads to contributions from the interference of tree-level $q\bar{q} \rightarrow ZZ$ and 2-loop $q\bar{q} \rightarrow H \rightarrow ZZ$ amplitudes. However, this vanishes for massless fermions since by helicity conservation the $H \to q^+ \overline{q}^-$ amplitude vanishes. As a result there can only be contributions through bottom quarks, i.e. q = b. We do not consider such a contribution in this paper since it is heavily suppressed by the initial state b-quark parton distribution functions (PDFs).³ However, in order to quantify the expected number of off-shell events expected in the fourlepton channel, we assess the impact of the qq and $\bar{q}q$ -initiated interferences originating from amplitudes (d) and (e). These terms contain a final state parton, which may or may not be resolved as a jet, but the contribution is finite.

Given the importance of a measurement of the Higgs boson width, it is natural to consider methods that could improve the limits that were suggested in ref. [8]. One possible strategy is to use event-by-event discriminants to separate signal and background events on a probabilistic basis. This type of matrix element method (MEM) has already been successfully applied in the on-shell region [2, 17, 18]. In this paper we will investigate the potential of a recent MEM formulation [19] to identify off-shell Higgs events and therefore provide more stringent constraints on the total width of the Higgs boson.

This paper proceeds as follows. In section 2 we collect the needed Higgs amplitudes for the interference studies. In section 3 we discuss the calculation of the continuum amplitudes, including an outline of the result for the calculation of the $gg \rightarrow 4\ell$ continuum amplitude including loops of massive fermions. Full details of the result for this one-loop calculation are given in appendices B and C. In section 4 we present a phenomenological

³For the same reason we also neglect potential cuts of the Higgs triangle loop

study of the 4-lepton final state, including the effect of all interferences considered here, and consider the impact on Higgs width studies. We investigate the potential improvements on these constraints using the matrix element method in section 5. Finally in section 6 we draw our conclusions.

2 Glue-glue initiated and quark-gluon initiated Higgs amplitudes

In this section we describe the amplitudes appearing in table 1 which contain a Higgs boson, namely amplitudes (a) and (d). Although the production of a Higgs boson through gluon fusion via a heavy fermion loop and its subsequent decay to four charged leptons is well known [20], for completeness and to introduce our notation, we reproduce the results in this section. The amplitudes for continuum processes that do not involve a Higgs boson propagator will be presented in section 3.

2.1 Process $(a): gg \to H \to e^- e^+ \mu^- \mu^+$

We begin by re-deriving the well-known gg initiated amplitudes. We first extract color, couplings and phases, yielding the following definition of our reduced amplitude,

$$\mathcal{A}(1_g^{h_1}, 2_g^{h_2}, 3_e^{h_3}, 4_{\bar{e}}^{h_4}, 5_{\mu}^{h_5}, 6_{\bar{\mu}}^{h_6}) = \frac{i}{16\pi^2} \frac{\delta^{C_1, C_2}}{2} 8e^4 g_s^2 A(1_g^{h_1}, 2_g^{h_2}, 3_e^{h_3}, 4_{\bar{e}}^{h_4}, 5_{\mu}^{h_5}, 6_{\bar{\mu}}^{h_6}).$$
(2.1)

Since the Higgs boson is a propagating *s*-channel scalar we can further divide this amplitude into component pieces,

$$A(1_g^{h_1}, 2_g^{h_2}, 3_e^{h_3}, 4_{\bar{e}}^{h_4}, 5_{\mu}^{h_5}, 6_{\bar{\mu}}^{h_6}) = A^{gg \to H}(1_g^{h_1}, 2_g^{h_2}) \times \frac{\mathcal{P}_H(s_{12})}{s_{12}} \times A^{H \to 4l}(3_e^{h_3}, 4_{\bar{e}}^{h_4}, 5_{\mu}^{h_5}, 6_{\bar{\mu}}^{h_6})$$
(2.2)

where $A^{gg \to H}(1_g^{h_1}, 2_g^{h_2})$ represents Higgs production through gluon fusion, and $A^{H \to 4l}(3_e^{h_3}, 4_{\bar{e}}^{h_4}, 5_{\mu}^{h_5}, 6_{\bar{\mu}}^{h_6})$ represents the decay of the Higgs into four leptons. The amplitudes are sewn together using the propagator function $\mathcal{P}_H(s)$,

$$\mathcal{P}_X(s) = \frac{s}{s - M_X^2 + iM_X\Gamma_X}.$$
(2.3)

As is well-known, for a spin zero Higgs boson there are only two non-zero helicity amplitudes, namely those in which the two gluons have the same helicity. In these instances the amplitude has the following form,

$$A^{gg \to H}(1_g^+, 2_g^+) = \frac{[1\,2]}{\langle 1\,2 \rangle} \Big[\frac{m^2}{2M_W \sin \theta_W} \Big(2 - s_{12} C_0(p_1, p_2, m, m, m) (1 - \frac{4m^2}{s_{12}}) \Big) \Big]$$
$$A^{gg \to H}(1_g^-, 2_g^-) = \frac{\langle 1\,2 \rangle}{[1\,2]} \Big[\frac{m^2}{2M_W \sin \theta_W} \Big(2 - s_{12} C_0(p_1, p_2, m, m, m) (1 - \frac{4m^2}{s_{12}}) \Big) \Big].$$
(2.4)

The function C_0 is the scalar triangle integral. The exact definition is given in appendix A and m represents the mass of the fermion in the loop. Sizeable contributions result only

from the cases $m = m_t$ or $m = m_b$. The reduced amplitudes for decay of the Higgs boson into four leptons are defined as follows

$$A^{H \to 4l}(3^{-}_{e}, 4^{+}_{\bar{e}}, 5^{-}_{\mu}, 6^{+}_{\bar{\mu}}) = \frac{M_{W}}{\sin \theta_{W} \cos^{2} \theta_{W}} \frac{\mathcal{P}_{Z}(s_{34})}{s_{34}} \frac{\mathcal{P}_{Z}(s_{56})}{s_{56}} \langle 35 \rangle [46] l_{e}^{2}$$

$$A^{H \to 4l}(3^{+}_{e}, 4^{-}_{\bar{e}}, 5^{-}_{\mu}, 6^{+}_{\bar{\mu}}) = \frac{M_{W}}{\sin \theta_{W} \cos^{2} \theta_{W}} \frac{\mathcal{P}_{Z}(s_{34})}{s_{34}} \frac{\mathcal{P}_{Z}(s_{56})}{s_{56}} \langle 45 \rangle [36] r_{e} l_{e}$$

$$A^{H \to 4l}(3^{-}_{e}, 4^{+}_{\bar{e}}, 5^{+}_{\mu}, 6^{-}_{\bar{\mu}}) = \frac{M_{W}}{\sin \theta_{W} \cos^{2} \theta_{W}} \frac{\mathcal{P}_{Z}(s_{34})}{s_{34}} \frac{\mathcal{P}_{Z}(s_{56})}{s_{56}} \langle 36 \rangle [45] l_{e} r_{e}$$

$$A^{H \to 4l}(3^{+}_{e}, 4^{-}_{\bar{e}}, 5^{+}_{\mu}, 6^{-}_{\bar{\mu}}) = \frac{M_{W}}{\sin \theta_{W} \cos^{2} \theta_{W}} \frac{\mathcal{P}_{Z}(s_{34})}{s_{34}} \frac{\mathcal{P}_{Z}(s_{56})}{s_{56}} \langle 46 \rangle [35] r_{e}^{2}$$

$$(2.5)$$

where the couplings of the Z boson to the charged lepton line are,

$$l_e = \frac{(-1+2\sin^2\theta_W)}{\sin(2\theta_W)} \tag{2.6}$$

$$r_e = \frac{2\sin^2\theta_W}{\sin(2\theta_W)} \tag{2.7}$$

and θ_W is the Weinberg angle. With our conventions we recover the full amplitudes for Higgs decay by multiplying the expression in eq. (2.5) by $-2ie^3$. In writing these equations we have introduced the notation,

$$s_{ij} = (p_i + p_j)^2, s_{ijk} = (p_i + p_j + p_k)^2.$$
 (2.8)

We express the amplitudes in terms of spinor products defined as,

$$\langle i j \rangle = \bar{u}_{-}(p_i)u_{+}(p_j), \quad [i j] = \bar{u}_{+}(p_i)u_{-}(p_j), \quad \langle i j \rangle [j i] = 2p_i \cdot p_j,$$
 (2.9)

and we further define the spinor sandwiches for massless momenta j and k,

$$\langle i|(j+k)|l] = \langle ij\rangle[jl] + \langle ik\rangle[kl] [i|(j+k)|l\rangle = [ij]\langle jl\rangle + [ik]\langle kl\rangle$$

$$(2.10)$$

2.2 Process $(d): qg \to H \to e^-e^+\mu^-\mu^+ + q$ amplitudes

For the studies of the qg-initiated interference we define the reduced amplitude for the crossed process $0 \rightarrow q\bar{q}e\bar{e}\mu\bar{\mu}g$ as follows,

$$\mathcal{A}(1^{h_1}_q, 2^{h_2}_{\bar{q}}, 3^{h_3}_e, 4^{h_4}_{\bar{e}}, 5^{h_5}_{\mu}, 6^{h_6}_{\bar{\mu}}, 7^{h_7}_g) = \frac{i}{16\pi^2} \frac{1}{\sqrt{2}} \left(t^{C_7}\right)_{i_1 i_2} 8e^4 g_s^3 A(1^{h_1}_q, 2^{h_2}_{\bar{q}}, 3^{h_3}_e, 4^{h_4}_{\bar{e}}, 5^{h_5}_{\mu}, 6^{h_6}_{\bar{\mu}}, 7^{h_7}_g).$$

$$\tag{2.11}$$

where with our conventions the reduced Higgs production amplitude is defined as,

$$\mathcal{A}(1_q^{h_1}, 2_{\bar{q}}^{h_2}, 7_g^{h_7}, H) = \frac{i}{16\pi^2} \frac{1}{\sqrt{2}} \left(t^{C_7} \right)_{i_1 i_2} 4g_s^3 e A^{q\bar{q}gH}(1_q^{h_1}, 2_{\bar{q}}^{h_2}, 7_g^{h_7}, H)$$
(2.12)

with Tr $t^{C_1}t^{C_2} = \frac{1}{2}\delta^{C_1,C_2}$. Since the amplitude factors onto the s-channel propagator in exactly the same manner as in the previous sub-section,

$$A(1_{q}^{h_{1}}, 2_{\bar{q}}^{h_{2}}, 3_{e}^{h_{3}}, 4_{\bar{e}}^{h_{4}}, 5_{\mu}^{h_{5}}, 6_{\bar{\mu}}^{h_{6}}, 7_{g}^{h_{7}})$$

$$= A^{q\bar{q}gH}(1_{q}^{h_{1}}, 2_{\bar{q}}^{h_{2}}, 7_{g}^{h_{7}}, H) \times \frac{\mathcal{P}_{H}(s_{127})}{s_{127}} \times A^{H \to 4l}(3_{e}^{h_{3}}, 4_{\bar{e}}^{h_{4}}, 5_{\mu}^{h_{5}}, 6_{\bar{\mu}}^{h_{6}})$$

$$(2.13)$$

the amplitudes for the decay of the Higgs $A^{H\to 4l}$ can be re-cycled from eq. (2.5). We therefore only require the amplitudes for production of a Higgs and $q\bar{q}g$ via a heavy fermion loop. The two amplitudes are,

$$A^{q\bar{q}gH}(1^{-}_{q}, 2^{+}_{\bar{q}}, 7^{+}_{g}, H) = \frac{\langle 21\rangle [27]^{2}}{\sin\theta_{W}M_{W}} \Big[C_{0}(p_{12}, p_{7}, m, m, m) \frac{m^{2}}{s_{12}} \Big(\frac{1}{2} - \frac{2m^{2}}{(s_{127} - s_{12})} \Big)$$
(2.14)

$$+\frac{m^2}{(s_{127}-s_{12})^2} \left(B_0(p_{12},m,m)-B_0(p_{127},m,m)\right) - \frac{m^2}{s_{12}(s_{127}-s_{12})}\right]$$

$$A^{q\bar{q}gH}(1_{q}^{-}, 2_{\bar{q}}^{+}, 7_{g}^{-}, H) = \frac{\langle 1 t \rangle [2 1]}{\sin \theta_{W} M_{W}} \Big[C_{0}(p_{12}, p_{7}, m, m, m) \frac{m}{s_{12}} \Big(\frac{1}{2} - \frac{2m}{(s_{127} - s_{12})} \Big)$$

$$+ \frac{m^{2}}{(s_{127} - s_{12})^{2}} \Big(B_{0}(p_{12}, m, m) - B_{0}(p_{127}, m, m) \Big) - \frac{m^{2}}{s_{12}(s_{127} - s_{12})} \Big]$$

$$(2.15)$$

The scalar integrals B_0 and C_0 are defined in appendix A, and as before m is the mass of the fermion circulating in the loop.

3 Calculation of the non-Higgs boson mediated amplitudes

In this section we describe the amplitudes required for the calculation of the non-Higgs boson mediated, or continuum, amplitudes. These correspond to the reactions (b), (c) and (e) in table 1.

3.1 Process $(c): q\bar{q} \rightarrow e^- e^+ \mu^- \mu^+$

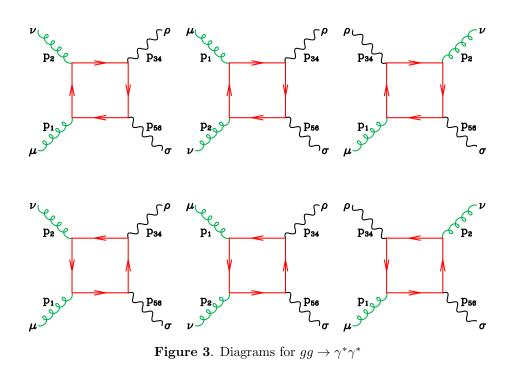
The NLO corrections to the process,

$$q + \bar{q} \to ZZ$$
, (3.1)

were first calculated in refs. [21, 22], while the inclusion of spin correlations in the decays and phenomenology for the Tevatron and LHC was presented in refs. [23–26]. This channel is the most important contribution to the four lepton production process. In estimating the size of this background we will use the implementation of this process in MCFM. This implementation includes the contributions of both virtual photons and Z-bosons in producing the final state leptons. In addition, single resonant diagrams that contribute to the same final state are also included through next-to-leading order.

3.2 Process (b): calculation of the gluon induced continuum amplitude $gg \rightarrow e^-e^+\mu^-\mu^+$

This calculation corresponds to the gg initiated box diagrams, which produce pairs of Z's from a fermion loop. These calculations have a rich history. The first calculation of ZZ production via gluon fusion (with on-shell Z's) was completed over 25 years ago [27, 28]. These results were later extended to include off-shell Z's [29]. More recently, the public codes gg2ZZ [30] and gg2VV [9, 31] were developed that include the full mass dependence in the fermion loop, and leptonic decays of the Z/γ^* . This code has been used to study the interference with the Higgs signal in ref. [9, 31, 32]. Fully analytic helicity amplitudes with



massless fermion loops for $gg \to VV$ were presented in ref. [26], using the earlier results for V + 2j from ref. [33].⁴

Here we will describe our analytic calculation of the helicity amplitudes for the process,

$$0 \to g(k_1) + g(k_2) + e^{-}(k_3) + e^{+}(k_4) + \mu^{-}(k_5) + \mu^{+}(k_6)$$
(3.2)

with a massive fermion propagating in the loop. The contributing diagrams are shown in figure 3, where the produced electroweak bosons that each decay to a charged lepton pair can either be a virtual photon or a Z-boson. This amplitude receives contributions proportional to V_f^2 and A_f^2 (the mixed terms vanish) where V_f , A_f are the vector and axial couplings of the fermions to the Z-bosons or virtual photons.

In the first instance we shall consider the leptons to be produced by an off-shell photon. However we shall decompose the vector coupling of the photon into left- and right-handed pieces that will be calculated separately. This is necessary for the generalization to the Z-boson case in which the left- and right-handed couplings differ. There are four subamplitudes to consider, which we denote by LL, LR, RL and RR. The first label refers to the coupling of the boson with momentum p_{34} to the massive fermion line, and the second to the boson with momentum p_{56} to the massive fermion line. The couplings are

$$p_{34}: \gamma^{\rho}\gamma_{L/R}$$

$$p_{56}: \gamma^{\sigma}\gamma_{L/R}$$

$$(3.3)$$

where

$$\gamma_{R/L} = \frac{1}{2}(1 \pm \gamma_5)$$
 (3.4)

⁴These results were later extended to include the effect of the top quark mass for $gg \rightarrow WW$ [34]. The interference with Higgs-mediated diagrams was included.

Since the mixed vector-axial contributions vanish there are only two independent amplitudes corresponding to left-left and left-right couplings $(A_{LL} \text{ and } A_{LR})$ with $A_{RR} = A_{LL}$ and $A_{RL} = A_{LR}$. Note that, if desired, the vector-vector and axial-axial contributions can be reconstructed via,

$$A_{VV} = 2(A_{LL} + A_{LR}) , \qquad A_{AA} = 2(A_{LL} - A_{LR}) .$$
(3.5)

We now describe how to construct the full amplitude containing both Z-bosons and virtual photons, given the four QED amplitudes A_{LL} , A_{RL} , A_{LR} , A_{RR} . We shall make a default choice for the helicity labels of the final state leptons. The other cases can be easily obtained by interchanging $(3 \leftrightarrow 4)$ and/or $(5 \leftrightarrow 6)$. Our default will be to write expressions for the case

$$3^{-}, 4^{+}, 5^{-}, 6^{+}$$
 (3.6)

In addition we will define reduced amplitudes by removing our default overall factor,

$$\mathcal{A}_{jk}(1_g^{h_1}, 2_g^{h_2}, 3_e^-, 4_{\bar{e}}^+, 5_{\mu}^-, 6_{\bar{\mu}}^+) = \frac{i}{16\pi^2} \frac{\delta^{C_1 C_2}}{2} 8g_s^2 e^4 A_{jk}$$
(3.7)

with j, k = L, R. The full reduced amplitude for our default lepton helicity given by eq. (3.6) is given by,

$$A(1_{g}^{h_{1}}, 2_{g}^{h_{2}}, 3_{e}^{-}, 4_{\bar{e}}^{+}, 5_{\mu}^{-}, 6_{\bar{\mu}}^{+}) = A_{LL}(1_{g}^{h_{1}}, 2_{g}^{h_{2}}, 3_{e}^{-}, 4_{\bar{e}}^{+}, 5_{\mu}^{-}, 6_{\bar{\mu}}^{+}) \left(P^{L,L,-,-}(s_{34}, s_{56}) + P^{R,R,-,-}(s_{34}, s_{56})\right) + A_{LR}(1_{g}^{h_{1}}, 2_{g}^{h_{2}}, 3_{e}^{-}, 4_{\bar{e}}^{+}, 5_{\mu}^{-}, 6_{\bar{\mu}}^{+}) \left(P^{L,R,-,-}(s_{34}, s_{56}) + P^{R,L,-,-}(s_{34}, s_{56})\right)$$
(3.8)

The coupling factors are, for a quark of type i running in the loop,

$$P^{L,L,-,-}(s_{34},s_{56}) = (Q_i q_e + L_i l_e \mathcal{P}_Z(s_{34}))(Q_i q_e + L_i l_e \mathcal{P}_Z(s_{56}))$$

$$P^{L,R,-,-}(s_{34},s_{56}) = (Q_i q_e + L_i l_e \mathcal{P}_Z(s_{34}))(Q_i q_e + R_i l_e \mathcal{P}_Z(s_{56}))$$

$$P^{R,L,-,-}(s_{34},s_{56}) = (Q_i q_e + R_i l_e \mathcal{P}_Z(s_{34}))(Q_i q_e + L_i l_e \mathcal{P}_Z(s_{56}))$$

$$P^{R,R,-,-}(s_{34},s_{56}) = (Q_i q_e + R_i l_e \mathcal{P}_Z(s_{34}))(Q_i q_e + R_i l_e \mathcal{P}_Z(s_{56}))$$
(3.9)

where

$$L_i = \frac{(\tau_i - 2Q_i \sin^2 \theta_W)}{\sin(2\theta_W)} \tag{3.10}$$

$$R_i = \frac{-2Q_i \sin^2 \theta_W}{\sin(2\theta_W)} \tag{3.11}$$

and Q_i and $\tau_i = \pm 1$ are the charge of the *i*th quark (in units of the positron charge) and the weak isospin of the *i*th quark and l_e and r_e are given by eq. (2.6). The propagator function is defined in eq. (2.3).

The calculational strategy for the LR and LL pieces will be different. The LR pieces vanish for the case of massless quarks and consequently the tensor box integrals which occur are at most of rank two. Because of this low rank it is easy to obtain a compact

analytic result using Passarino-Veltman reduction. Indeed the result given in the appendix for the LR piece differs little from the result of Glover and van der Bij [27], apart from the extension to off-shell bosons. This is mandatory for a description of the region below the Z-pair threshold, relevant for the Higgs boson. In addition we construct the helicity amplitudes in terms of spinor products. The full result for the LR helicity amplitudes is given in appendix B.

The LL pieces contain tensor integrals of rank 4 and are treated with a different strategy. For the LL pieces we use the decomposition,

$$A_{LL}(1_g^{h_1}, 2_g^{h_2}, 3_e^-, 4_{\bar{e}}^+, 5_{\mu}^-, 6_{\bar{\mu}}^+) = \sum_{j=2}^3 d_j^{d=6}(1^{h_1}, 2^{h_2}) D_0^{d=6}(j) + \sum_{j=1}^3 d_j(1^{h_1}, 2^{h_2}) D_0(j)$$
(3.12)

+
$$\sum_{j=1}^{6} c_j(1^{h_1}, 2^{h_2}) C_0(j)$$
 + $\sum_{j=1}^{6} b_j(1^{h_1}, 2^{h_2}) B_0(j)$ + $R(1^{h_1}, 2^{h_2})$

The amplitude is expanded in terms of a basis of box (D_0) , triangle (C_0) and bubble (B_0) scalar integrals, with the sum running over the relevant kinematic configurations labelled by j. The precise definition of the scalar integrals is given in appendix B. The basis also includes a purely rational term R. The box and triangle coefficients are determined using D-dimensional unitarity techniques [35–37]. In general these coefficients are expansions in m^2 . The bubble coefficients are independent of the mass and can be constructed from the massless results of ref [33]. There is an intimate relationship between the m^4 pieces in the box coefficients, the m^2 pieces in the triangle coefficients and the rational terms. We exploit these relationships wherever possible to lighten the computational burden. The full analytic results for the coefficients in eq. (3.12) are given in appendix C.

One of the features of our expansion is the introduction of the six-dimensional box in the basis set of integrals in eq. (3.12). We have found that the formulation in this fashion increases the degree of numerical stability in the low p_T^Z region. The six-dimensional box can be expressed in terms of normal four-dimensional box- and triangle scalar integrals. This expansion introduces one power of the inverse Gram determinant. Note however that the apparent singularity for vanishing Gram determinant is cancelled by relationships between the scalar integrals in this limit. We find that grouping the terms by expressing the four-dimensional integrals into the combination dictated by the six-dimensional box leads to greater numerical stability.

3.3 Process $(d): qg \rightarrow e^-e^+\mu^-\mu^+ + q$

As before we will consider the virtual photon process first and include the additional electroweak couplings later,

$$\mathcal{A}(1_{q}^{h_{1}}, 2_{\bar{q}}^{h_{2}}, 3_{e}^{h_{3}}, 4_{\bar{e}}^{h_{4}}, 5_{\mu}^{h_{5}}, 6_{\bar{\mu}}^{h_{6}}, 7_{g}^{h_{7}}) = 4ie^{4}g_{s}\sqrt{2}(t^{C_{7}})_{i_{1}i_{2}}A^{\mathrm{DR/SR}}(1_{q}^{h_{1}}, 2_{\bar{q}}^{h_{2}}, 3_{e}^{h_{3}}, 4_{\bar{e}}^{h_{4}}, 5_{\mu}^{h_{5}}, 6_{\bar{\mu}}^{h_{6}}, 7_{g}^{h_{7}})$$

$$(3.13)$$

m_H	$126{ m GeV}$	Γ_H	$0.004307{\rm GeV}$
m_Z	$91.1876{ m GeV}$	Γ_Z	$2.4952{\rm GeV}$
m_t	$173.2{ m GeV}$	m_b	$4.75{ m GeV}$
e^2	0.0949563	g_W^2	0.4264904
$\sin^2 \theta_W$	0.2226459	G_F	0.116639×10^{-4}

Table 2. Masses, widths and electroweak parameters used to produce the results in this paper.

There are six Feynman diagrams for this process which can potentially contain two resonant propagators.

$$A^{\mathrm{DR}}(1_{q}^{-}, 2_{\bar{q}}^{+}, 3_{e}^{-}, 4_{\bar{e}}^{+}, 5_{\mu}^{-}, 6_{\bar{\mu}}^{+}, 7_{g}^{+}) = \frac{1}{\langle 17 \rangle \langle 72 \rangle s_{34}s_{56}}$$

$$\times \left\{ \left[\frac{\langle 51 \rangle \langle 3|(1+5)|6] \langle 1|(2+7)|4]}{s_{156}} + \frac{\langle 27 \rangle \langle 51 \rangle^{2} [24] [56] \langle 3|(2+4)|7]}{s_{234}s_{156}} \right] + \left[3 \leftrightarrow 5, 4 \leftrightarrow 6 \right] \right\}$$

$$(3.14)$$

$$A^{\mathrm{DR}}(1_{q}^{-}, 2_{\bar{q}}^{+}, 3_{e}^{-}, 4_{\bar{e}}^{+}, 5_{\mu}^{-}, 6_{\bar{\mu}}^{+}, 7_{g}^{-}) = \frac{1}{[1\,7][7\,2]s_{34}s_{56}}$$
(3.15)

$$\times \left\{ \left[\frac{[26]\langle 3|(1+7)|2]\langle 5|(2+6)|4]}{s_{256}} + \frac{\langle 31\rangle\langle 56\rangle[26]^2[71]\langle 7|(3+1)|4]}{s_{134}s_{256}} \right] + \left[3\leftrightarrow 5, 4\leftrightarrow 6 \right] \right\}$$

There are four Feynman diagrams for the singly resonant process which can potentially contain only one resonant propagator. We say 'potentially' because the resonant propagators will be added at a later stage.

$$A^{\text{SR}}(1_{q}^{-}, 2_{\bar{q}}^{+}, 3_{e}^{-}, 4_{\bar{e}}^{+}, 5_{\mu}^{-}, 6_{\bar{\mu}}^{+}, 7_{g}^{+}) = \frac{1}{\langle 17 \rangle \langle 72 \rangle s_{3456}} \left[\frac{\langle 31 \rangle [64]}{s_{56}s_{456}} \Big(\langle 5|(4+6)|2] \langle 21 \rangle + \langle 5|(4+6)|7] \langle 71 \rangle \Big) + \frac{\langle 35 \rangle \langle 1|(3+5)|6] \langle 1|(2+7)|4]}{s_{56}s_{356}} \right] + \left[3 \leftrightarrow 5, 4 \leftrightarrow 6 \right]$$
(3.16)

$$A^{\text{SR}}(1_{q}^{-}, 2_{\bar{q}}^{+}, 3_{e}^{-}, 4_{\bar{e}}^{+}, 5_{\mu}^{-}, 6_{\bar{\mu}}^{+}, 7_{g}^{-}) = \frac{1}{[1\,7][7\,2]s_{3456}} \left[\frac{\langle 3\,5 \rangle [2\,4]}{s_{56}s_{356}} \Big([2\,1]\langle 1|(3+5)|6] + [2\,7]\langle 7|(3+5)|6] \Big) + \frac{[6\,4]\langle 3|(1+7)|2]\langle 5|(4+6)|2]}{s_{56}s_{456}} \right] + \left[3\leftrightarrow 5, 4\leftrightarrow 6 \right] \quad (3.17)$$

The other needed helicity amplitudes can be obtained from these basic amplitudes.

4 Phenomenology

The full calculation of the production of $e^-e^+\mu^-\mu^+$ has been implemented in the parton level integrator MCFM. We present the relative importance of the dominant processes at $\sqrt{s} = 8$ and 13 TeV in figures 4 and 5. These plots have been prepared using the parameters shown in table 2 and applying the CMS cuts [38] which are detailed as follows.:

$$p_{T,\mu} > 5 \text{ GeV}, |\eta_{\mu}| < 2.4,$$

$$p_{T,e} > 7 \text{ GeV}, |\eta_{e}| < 2.5,$$

$$m_{ll} > 4 \text{ GeV}, m_{4\ell} > 100 \text{ GeV}.$$
(4.1)

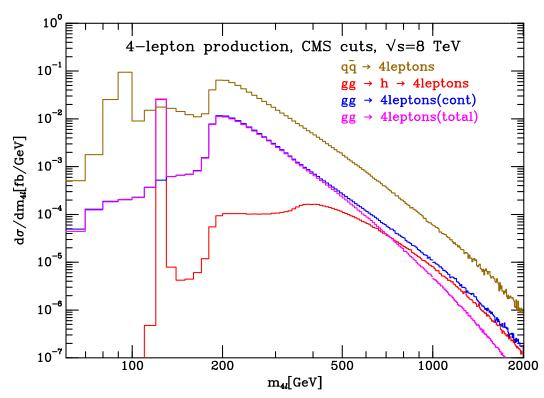


Figure 4. Overall picture at 8 TeV, (colour online). In this and the following figure the CMS cuts described in the text have been imposed, but the constraint $m_{4\ell} > 100$ GeV has been removed to extend the range of the plot.

In addition, the transverse momentum of the hardest (next-to-hardest) lepton should be larger than 20 (10) GeV, the invariant mass of the pair of same-flavour leptons closest to the Z-mass should be in the interval $40 < m_{ll} < 120$ GeV and the invariant mass of the other pair should be in the interval $12 < m_{ll} < 120$ GeV. For the purposes of these plots the QCD renormalization and factorization scales have been set equal to $m_H/2$. Figures 4 and 5 contain a mixture of orders in perturbation theory. The $q\bar{q}$ process is included at lowest order in perturbation theory $O(e^8)$, whereas the other processes are included at $O(e^8g_s^4)$, i.e. they are next-to-next-to leading with respect to the $q\bar{q}$ process, but enhanced by large gluon fluxes at the LHC. The peaks at the Higgs boson mass and at the Z-boson mass (from the singly resonant diagrams) are visible. At high invariant mass $m_{4\ell}$ one can clearly see the destructive interference canceling the leading high energy behaviour of the $gg \rightarrow ZZ \rightarrow ee\mu\mu$ process [27]. Figure 5 also demonstrates that the relative fraction of gg- and $q\bar{q}$ -initiated processes changes at higher energy with the gg process becoming more important at $\sqrt{s} = 13$ TeV. The method of ref. [8] relies on gg-initiated events and is thus expected to improve with increasing energy.

To discuss the structure of our results we introduce the following notation to distinguish the different squared amplitudes that are included in the gluon-gluon initiated

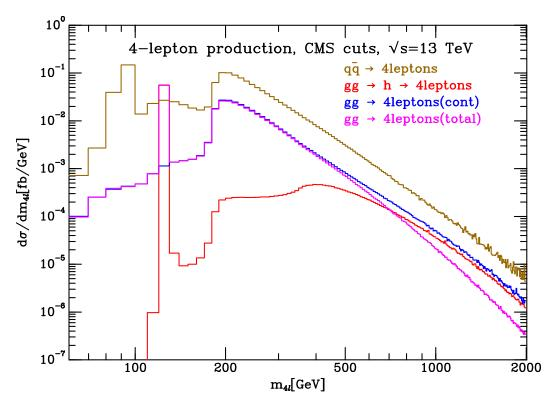


Figure 5. Overall picture at 13 TeV, (colour online).

	$m_{4\ell} < 130 \mathrm{GeV}$	$m_{4\ell} > 130 \mathrm{GeV}$			$m_{4\ell} > 300 \mathrm{GeV}$		
Energy	$\sigma^{H}_{ m peak}$	$\sigma_{ m off}^{H}$	$\sigma^{I}_{\mathrm{off}}$	$\sigma_{ m off}^{ m qg,int}$	$\sigma_{ m off}^{H}$	σ^{I}_{off}	$\sigma_{ m off}^{ m qg,int}$
$7\mathrm{TeV}$	0.203	0.044	-0.086	0.0091	0.034	-0.050	0.0023
8 TeV	0.255	0.061	-0.118	0.011	0.049	-0.071	0.0029

Table 3. Fiducial cross sections for $pp \to H \to ZZ \to e^-e^+\mu^-\mu^+$ in fb. All cross-sections are computed with leading order MSTW 2008 parton distribution functions [39] and renormalization and factorization scales set equal to $m_H/2$.

contributions:

$$\sigma^{H} : |\mathcal{M}_{H}|^{2}, \qquad \sigma^{C} : |\mathcal{M}_{C}|^{2}, \qquad \sigma^{H+C} : |\mathcal{M}_{H} + \mathcal{M}_{C}|^{2},$$

$$\sigma^{I} : |\mathcal{M}_{H} + \mathcal{M}_{C}|^{2} - |\mathcal{M}_{C}|^{2} - |\mathcal{M}_{H}|^{2}, \qquad \sigma^{H+I} : |\mathcal{M}_{H} + \mathcal{M}_{C}|^{2} - |\mathcal{M}_{C}|^{2}, \quad (4.2)$$

where \mathcal{M}_H is the Higgs production amplitude and \mathcal{M}_C is the amplitude for the continuum background. Thus, for instance, σ^I reflects the pure interference contribution while σ^{H+I} denotes the effect of including the Higgs-mediated diagrams. As stressed in refs. [8, 9] the interference is primarily of importance in the off-peak region. The overall size of the interference can be assessed from figure 6 which shows the cross sections σ^H and σ^{H+I} . It is apparent that the description of the off-peak region without accounting for the interference is unreliable.

In table 3 we compare our results with similar results presented by Caola and Melnikov. Our results display the same general pattern as those reported in ref. [8], but differ in detail

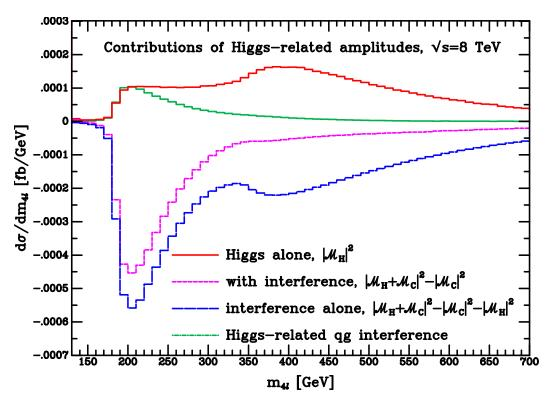


Figure 6. Higgs related contributions in the high $m_{4\ell}$ region, (colour online).

on the size of the gg interference contribution, despite using identical input parameters. The results of ref. [8] were obtained using the code gg2VV [9].

The cause of the discrepancy is a cut of $p_T^Z > 7 \text{ GeV}$ imposed in the double precision version of gg2VV for the continuum process, but not on the Higgs signal process. The interference contribution reported in ref. [8] is obtained by forming the combination (cf. eq. (4.2)),

$$\sigma^{I} = |\mathcal{M}_{H} + \mathcal{M}_{C}|^{2} - |\mathcal{M}_{C}|^{2} - |\mathcal{M}_{H}|^{2}.$$
(4.3)

The p_T cut is performed on the first two terms on the right hand side of eq. (4.3) but not on the third. The cut on the amplitudes that involve the continuum background in the gg2VV code is performed for reasons of numerical stability.⁵

We shall now discuss the treatment of the region of low p_T of the Z-boson in our code, and illustrate the importance of low p_T . In figure 7 we first demonstrate the impact of the spurious $1/p_T$ singularities that appear in the amplitudes. The figures show the calculation of the $gg \rightarrow ZZ$ cross section in the region $0.1 < p_T(Z) < 2 \text{ GeV}$, including only the effect of the massive top and bottom quark loops. The calculation is performed using the CMS cuts that were previously described. The calculation is performed in two different ways. The "original" calculation includes only the 4-dimensional scalar integrals in the basis, with explicit factors of $1/p_T^4$ and $1/p_T^3$ in the amplitudes for opposite helicity incoming gluons. The "improved" calculation, presented in appendices B, C, extends the

⁵We thank N. Kauer for clarifying this point and confirming that gg2VV reproduces the results obtained over the full p_T range presented here.

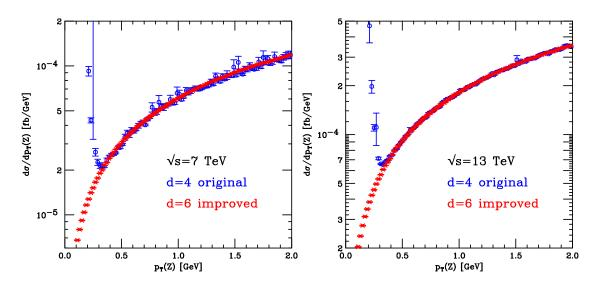


Figure 7. The $gg \rightarrow ZZ$ differential cross section, (colour online) at 7 TeV (left) and 13 TeV (right), including only massive top and bottom quarks. The calculation is performed in two different ways, as described in the text.

basis to also include 6-dimensional box integrals, and simplifies the remaining coefficients so that only $1/p_T^2$ factors remain. The original calculation becomes numerically unstable for $p_T < 0.4 \,\text{GeV}$, whereas the improved calculation provides a reliable prediction down to the $p_T = 0.1 \,\text{GeV}$ threshold. The significance of the low- p_T region is demonstrated in figure 8. The figure shows the contribution to the total Higgs and continuum cross sections from the phase space below a given p_T cut. For the $gg \rightarrow ZZ$ continuum process, the effect of enforcing a cut at 7 GeV is a reduction in the cross section of about 8%. In contrast, a cut at the level of 0.1 GeV has a negligible (< 0.01%) effect.

In figure 6 we also show the effect of Higgs-mediated diagrams in the $qg(\bar{q}g)$ initiated interference and in table 3 quantify the size of this contribution to the cross section in two mass ranges. Compared to the Higgs peak cross section this contribution is small. Further, as the figure illustrates, this interference is significant primarily in the region around $2m_Z$, and above 300 GeV it can be safely neglected. A full assessment of the import of these terms will have to await a complete NNLO calculation of the $pp \rightarrow e^-e^+\mu^-\mu^+$ process since we expect an intimate relationship between the Higgs-mediated contribution we have considered and other box diagrams contributing to the full $q\bar{q}gZZ$ amplitude. Alternatively, if we identify a jet, we could compare the data with a complete NLO calculation of $pp \rightarrow$ $e^-e^+\mu^-\mu^+ + jet$, of which the interference that we present is also a part.⁶ At present we merely note that these terms do not overwhelm the contributions from the gg-initiated terms. In view of the fact that our results for this interference term are small and only a partial calculation, we will not include them in the following discussion.

We now investigate the dependence of the on-shell, off-shell and interference contributions on the choice of parton distribution function and scale. For the sake of illustration we undertake this analysis for $\sqrt{s} = 8$ TeV. Results at other centre of mass energies are similar. For the PDF set we consider CTEQ6L1 [41] in addition to our standard choice

⁶A NLO calculation of $pp \rightarrow ZZ + jet$ (without vector boson decays) has been presented in ref. [40].

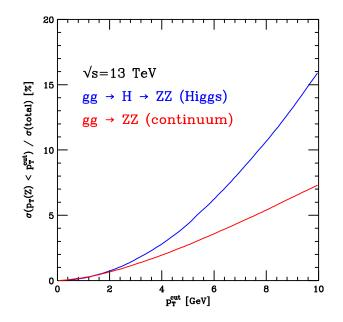


Figure 8. The percentage of the total cross section originating from the region where the Z bosons are produced with transverse momentum below a given p_T^{cut} at 13 TeV. These curves are essentially the same at $\sqrt{s} = 7$ or 8 TeV.

$m_{4\ell} > 130 \mathrm{GeV}$						
PDF set	Scale	$\sigma^{H}_{ m peak}$	$\sigma^{H}_{ m off}$	$\sigma^{I}_{ m off}$	$\left(\sigma_{\mathrm{off}}^{H}+\sigma_{\mathrm{off}}^{I} ight)/\sigma_{\mathrm{peak}}^{H}$	
MSTW	$m_H/2$	0.255	0.061	-0.118	-0.223	
	$m_{4\ell}/2$	0.255	0.034	-0.073	-0.153	
CTEQ	$m_H/2$	0.242	0.052	-0.103	-0.211	
	$m_{4\ell}/2$	0.242	0.031	-0.066	-0.145	
			$m_{4\ell} > 300 \mathrm{Ge}$	V		
PDF set	Scale	$\sigma^{H}_{ m peak}$	$\sigma_{ m off}^{H}$	$\sigma^{I}_{ m off}$	$\left(\sigma_{\mathrm{off}}^{H}+\sigma_{\mathrm{off}}^{I} ight)/\sigma_{\mathrm{peak}}^{H}$	
MSTW	$m_H/2$	0.255	0.049	-0.071	-0.086	
	$m_{4\ell}/2$	0.255	0.025	-0.036	-0.043	
CTEQ	$m_H/2$	0.242	0.041	-0.059	-0.074	
	$m_{4\ell}/2$	0.242	0.022	-0.031	-0.037	

Table 4. Fiducial cross sections for $pp \to H \to ZZ \to e^-e^+\mu^-\mu^+$ in fb at 8 TeV, with various choices of PDF sets and scale. Results are shown for the off-peak region defined by $m_{4\ell} > 130 \text{ GeV}$ (top) and for the far off-peak region, $m_{4\ell} > 300 \text{ GeV}$ (bottom).

of MSTW08LO [39]. We also investigate the use of a dynamic scale that is more natural for events that lie far beyond the Higgs boson on-shell peak, namely $m_{4\ell}/2$. Our results are summarized in table 4. The cross section changes considerably when switching from the fixed to the dynamic choice of scale, since the off-peak contribution is considerably suppressed by the running of the strong coupling. However the ratio of off-peak to on-peak cross sections is relatively stable under PDF variation. Our best predictions for the effect of the interference, obtained using the running scale $m_{4\ell}/2$, are presented in table 5.

			$m_{4\ell} > 130 \mathrm{GeV}$		$m_{4\ell} > 130 \mathrm{GeV}$ $m_{4\ell} > 300 \mathrm{GeV}$	
Energy	PDF	$\sigma^{H}_{ m peak}$	$\sigma_{ m off}^{H}$	$\sigma^{I}_{ m off}$	$\sigma_{ m off}^{H}$	$\sigma^{I}_{ m off}$
7 TeV	MSTW	0.203	0.025	-0.053	0.017	-0.025
	CTEQ	0.192	0.021	-0.047	0.015	-0.021
8 TeV	MSTW	0.255	0.034	-0.073	0.025	-0.036
	CTEQ	0.242	0.031	-0.066	0.022	-0.031
13 TeV	MSTW	0.554	0.109	-0.215	0.085	-0.123
	CTEQ	0.529	0.100	-0.199	0.077	-0.111

Table 5. Best prediction cross sections for $pp \to H \to ZZ \to e^-e^+\mu^-\mu^+$ in fb, obtained using the running scale $m_{4\ell}/2$ and two sets of parton distributions.

We now turn to the issue of constraining the Higgs width by measuring the fraction of off-shell ZZ events, as proposed in ref. [8]. The scenario we consider is one in which the peak Higgs cross section is constrained to its Standard Model value while the width is changed. Such a scenario is realized by a universal rescaling of the coupling of the Higgs boson, $g_x \to \xi g_x^{SM}$ and $\Gamma_H = \xi^4 \Gamma_H^{SM}$. Taking the results for $\sqrt{s} = 8$ TeV using the MSTW PDF set from table 5 the number of off-shell events originating from Higgs contributions is,

$$\sigma_{\text{off}}^{H+I}(m_{4\ell} > 130 \text{ GeV}) = 0.034 \left(\frac{\Gamma_H}{\Gamma_H^{SM}}\right) - 0.073 \sqrt{\frac{\Gamma_H}{\Gamma_H^{SM}}}$$
(4.4)

$$\sigma_{\text{off}}^{H+I}(m_{4\ell} > 300 \text{ GeV}) = 0.025 \left(\frac{\Gamma_H}{\Gamma_H^{SM}}\right) - 0.036 \sqrt{\frac{\Gamma_H}{\Gamma_H^{SM}}}$$
(4.5)

In these equations the linear scaling with the Higgs width originates from the genuine off-shell contribution while the interference contribution scales with the square root. The coefficients entering the equivalent relations at 7 and 13 TeV can be read directly from table 5. With these results in hand it is straightforward to repeat the analysis of ref. [8] in order to obtain the number of off-shell Higgs-related 4-lepton events $(N_{\text{off}}^{4\ell})$ expected in the CMS analysis presented in ref. [38]. The number of such events expected in the combined 7 and 8 TeV data sample is obtained by summing the appropriately-weighted cross sections and normalizing to the peak cross section reported in ref. [38]. We find,

$$N_{\text{off}}^{4\ell}(m_{4\ell} > 130 \text{ GeV}) = 2.78 \left(\frac{\Gamma_H}{\Gamma_H^{SM}}\right) - 5.95 \sqrt{\frac{\Gamma_H}{\Gamma_H^{SM}}}$$
(4.6)

$$N_{\text{off}}^{4\ell}(m_{4\ell} > 300 \text{ GeV}) = 2.02 \left(\frac{\Gamma_H}{\Gamma_H^{SM}}\right) - 2.91 \sqrt{\frac{\Gamma_H}{\Gamma_H^{SM}}}$$
(4.7)

Comparing the first of these equations to the equivalent one found in ref. [8] we see that the coefficients are both smaller, due to the difference between our choice of dynamic scale and the approximate suppression factor employed in ref. [8]. The interference term differs further due to the use of the double-precision version of the gg2VV code in ref. [8] that employs a p_T^Z cut, as discussed previously. The limit on the Higgs width is then

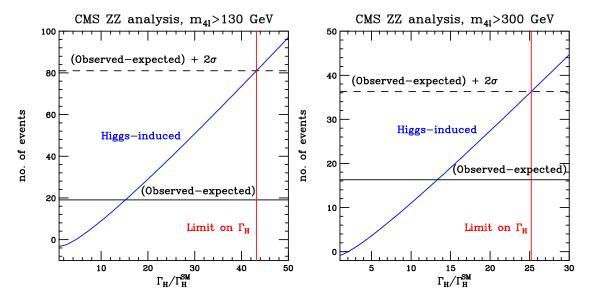


Figure 9. Limits on the width of the Higgs boson from a reanalysis of CMS data [38] using the method given in ref. [8]. The results of the analysis are shown for a wide off-shell region (left) and for the high-mass region (right).

determined by comparing the background-subtracted number of events observed with the number of Higgs-related events expected. This is illustrated graphically in figure 9. We obtain the limits,

$$\Gamma_H < 43.2 \, \Gamma_H^{SM} \text{ at } 95\% \text{ c.l.}, \quad (m_{4\ell} > 130 \text{ GeV analysis})$$

 $\Gamma_H < 25.2 \, \Gamma_H^{SM} \text{ at } 95\% \text{ c.l.}, \quad (m_{4\ell} > 300 \text{ GeV analysis})$
(4.8)

These limits are slightly weaker than those reported in ref. [8] due to the different choice of scale, as discussed above. Since the current limits are far from the Standard Model value, the analysis is not affected by the small difference in the interference term which is insignificant for large values of the rescaling parameter.

5 Constraining the Higgs width using the matrix element method

The results presented in the previous section highlight the difficulty of measuring the offshell Higgs-mediated contributions to four-lepton production at the LHC. It is therefore natural to investigate the possibility of using advanced techniques to extend the experimental analyses beyond a cut and count approach. One such technique is the use of kinematic discriminants, which assign each event a weight associated with a given hypothesis. The variant of this method that we adopt is the matrix element method (MEM), in which a fixed-order matrix element is used to assign a probabilistic weight to individual events. In this way all of the theoretical information encoded in the matrix element is utilized in the analysis. The MEM has been used successfully in the on-shell region [2, 17, 18] and it is therefore natural to investigate the possibility of using such a kinematic discriminant in the off-shell region. In this section we will use the matrix element method algorithms presented in ref. [19] to compute kinematic discriminants in the off-shell region. Although ref. [19] presented an extension of the MEM to NLO accuracy, since the gg initiated matrix elements are currently only available at LO, our analysis will focus on the LO implementation of this algorithm. We will briefly discuss the potential impact of the MEM@NLO at the end of this section.

The aim of the MEM is to associate a probabilistic weight to each input event (from Monte Carlo or data), with a weight computed under a given theoretical hypothesis. In the case at hand we must map an input data event to a partonic configuration in which the 4-lepton system has no transverse momentum. In order to implement this map on an input data event, which may contain significant recoil, we perform a transverse boost. To ensure that the weight is unique, we integrate over all longitudinally equivalent boosts. Each weight is thus obtained from a fixed order matrix element, and an integration over the longitudinal degrees of freedom associated with the production through two colliding partons. Explicitly, at LO the weights are defined as follows,

$$P_{LO}(\phi) = \frac{1}{\sigma_{LO}} \sum_{i,j} \int dx_1 dx_2 \,\delta(x_1 x_2 s - Q^2) f_i(x_1) f_j(x_2) \hat{\sigma}_{ij}(x_1, x_2, \phi) \tag{5.1}$$

In this equation $\hat{\sigma}_{ij}$ is the LO parton cross section, evaluated at the phase space point ϕ , defined for incoming partons of flavour *i* and *j*, which are occur in the proton with probability $f_{i,j}$ given by the parton distribution functions. Q^2 represents the overall center of mass energy of the event that is kept invariant under the longitudinal integration. In this equation we have assumed that the leptons are well-measured in order to reduce the computational load. Lifting this assumption is straightforward and we believe that the results presented here serve as a well-motivated and useful starting point for future studies.

5.1 The kinematic discriminant

For each event we compute three weights, corresponding to different hypotheses:

- $P_{q\overline{q}}$: $q\overline{q}$ initiated background.
- P_{gg} : gg initiated pieces, including Higgs signal, box diagrams and interference.
- P_H : gg initiated Higgs signal squared.

The kinematic discriminant D_S is then computed from these according to,

$$D_S = \log\left(\frac{P_H}{P_{gg} + P_{q\bar{q}}}\right) \tag{5.2}$$

Note that, since P_{gg} contains both the effect of the Higgs diagram squared and the interference term between the signal and background it is possible that $P_H > P_{gg}$ so that $D_S > 0$. We have chosen P_H in the numerator (compared to P_{gg}) since P_{gg} will favor events which either have a large continuum or Higgs probability. To constrain the Higgs width we primarily seek off-shell Higgs events, and our discriminant is thus constructed to reflect this.

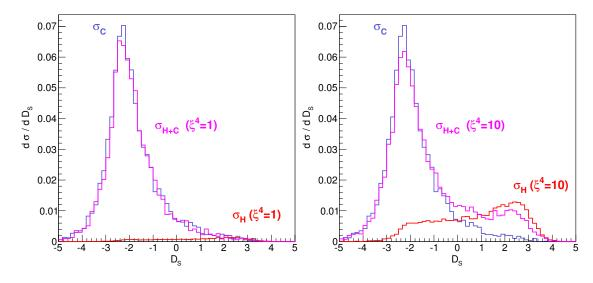


Figure 10. The MEM discriminant, defined in eq. (5.2)), for gg initiated samples corresponding to two values of the rescaling parameter ξ : $\xi^4 = 1$ (left) and $\xi^4 = 10$ (right). The blue curve corresponds to the event sample containing only continuum production and is the same in each figure. The red curve contains only Higgs events and the magenta curve contains the full physical prediction, including the interference.

The samples of events that we use for our study are generated as follows. For the background $q\bar{q}$ events we use POWHEG [15] to produce NLO events matched to the PYTHIA [42] parton shower. We will use the term $q\bar{q}$ background to refer to all non gg-initiated backgrounds, even though this sample contains some fraction of gq initiated events that enter at NLO. Events from the Higgs signal, gg background and interference terms are generated using the results of this paper, using the same PYTHIA interface to produce showered events. We then perform a basic simulation of detector effects by performing Gaussian smearing of the p_T of each of the leptons, with a width of 0.5 GeV. After this we require exactly four leptons that pass cuts based on the CMS selection criteria presented in the previous section. For efficiency of generation we have raised the minimum invariant mass of the off-shell lepton pair to 20 GeV and, for simplicity, have fixed $|\eta_{\ell}| < 2.4$ for all leptons.

We begin by validating the discriminant on our gg initiated samples. Samples are generated using the prescription and cuts described above, for two different values of the total Higgs width: $\Gamma_H \to \xi^4 \Gamma_H$ with $\xi^4 = 1, 10$. In order to understand the behaviour of the discriminant on the different events that may be present we generate three samples for each ξ , corresponding to $|\mathcal{M}_{\mathcal{H}}|^2$, $|\mathcal{M}_{\mathcal{H}+\mathcal{C}}|^2$ and $|\mathcal{M}_{\mathcal{C}}|^2$. Our results are summarized in figure 10, which clearly indicates that the discriminant is working as expected. The continuum-only sample peaks at $D_S \approx -2$ while the event samples containing the Higgs boson produce a significant feature in the region $D_S > 0$. In addition, the number of events present in this $D_S > 0$ region depends strongly on the rescaling factor ξ . The difference between the number of events found there between $\xi^4 = 1$ and $\xi^4 = 10$ scales roughly as Γ_H/Γ_{SM} , i.e. an order of magnitude. This should be compared to the overall scaling of the total gg

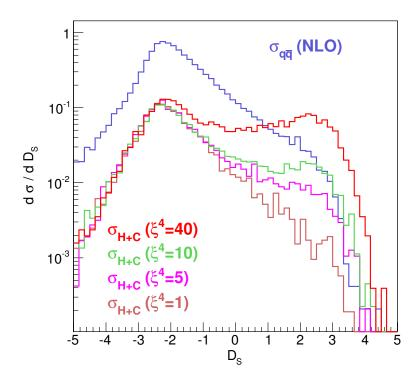


Figure 11. Discriminants for the MEM (in which the discriminant is defined through eq. (5.2)) for various samples of events. The $q\bar{q}$ (blue) curve corresponds to the POWHEG + PYTHIA sample. The remaining curves represent four choices of the Higgs rescaling parameter ξ , corresponding to $\xi^4 = 1, 5, 10$ and 40.

cross section, which for the same values of ξ increases by around 24%. The impact of the interference is also clear from the figure. The destructive interference reduces the overall cross section and particularly suppresses the number of events in the region in which the Higgs signal is largest. These results clearly demonstrate the importance of modeling the interference in this measurement. Indeed, in the Standard Model the peak associated with the off-shell production of Higgs bosons is completely washed out by the interference, as expected from the results of the previous section.

Having validated our discriminant on control gg samples, we now compare our gg events to the $q\bar{q}$ sample. Our results are shown in figure 11. Due to the much larger cross section, $\sigma_{q\bar{q}}^{NLO} \approx 10 \sigma_{gg}$, the $q\bar{q}$ initiated events now dominate the discriminant. However, it is also clear from figure 11 that these events have the same shape as the continuum gg background. As a result the region $D_S > 0$ remains sensitive to the value of ξ and for $\xi^4 = 10$ the number of expected gg events in the tail is comparable to the number of $q\bar{q}$ events.

5.2 Measuring the Higgs width using the MEM

In order to determine the expected limit on Γ_H we must first form a prediction for the total number of expected events in our data sample. In our setup the total number of expected events consists of those arising from the $q\bar{q}$, gg continuum and Higgs-mediated

contributions,

$$\langle N_{\exp}(\xi) \rangle = \langle N_{q\bar{q}} \rangle + \langle N_{gg}^C \rangle + \langle N^{H+I}(\xi) \rangle$$
(5.3)

We wish to normalize the samples according to the number of expected $q\bar{q}$ events, i.e. we define,

$$\langle N_{\exp}(\xi) \rangle = \langle N_{q\bar{q}} \rangle \left(1 + \frac{\sigma_{gg}^C}{\sigma_{q\bar{q}}} + \frac{\sigma_{gg}^{H+I}(\xi)}{\sigma_{q\bar{q}}} \right) .$$
(5.4)

In eq. (5.4) the best prediction for $\sigma_{q\bar{q}}$ is obtained from a NLO calculation and we generate it using POWHEG. For σ_{gg}^{C} the current state of the art is the LO calculation presented in this paper. However the part of σ_{gg}^{H+I} that represents Higgs diagrams squared (i.e. σ_{gg}^{H}) is known to NNLO and the higher order corrections are large. For this reason we rescale the results of this paper for σ_{gg}^{H+I} by a NLO K-factor of 1.76. This is derived in the effective theory, under the CMS cuts with $m_{4\ell} > 100 \text{ GeV}$. This approach treats the higher-order corrections to the Higgs-squared diagram and the Higgs-continuum interference equally. However, as we have seen in the previous section, for the current LHC sensitivity the limits on the width do not depend strongly on the effect of the interference.

In our analysis we will use a fixed $q\bar{q}$ expectation $\langle N_{q\bar{q}} \rangle = 400$. As a systematic uncertainty on our method we will consider the variation of σ_{gg}^C and σ_{gg}^H over the scale choices $\mu = \{m_{4\ell}/4, m_{4\ell}/2, m_{4\ell}\}$. The number of Higgs-mediated events in the off-shell region, $m_{4l} > 130 \text{ GeV}$, can then be parametrized by,

$$\langle N_{\rm exp}^H \rangle = \begin{cases} 2.96\\ 2.25\\ 1.71 \end{cases} \left(\frac{\Gamma_H}{\Gamma_H^{SM}} \right) - \begin{cases} 6.27\\ 4.80\\ 3.64 \end{cases} \sqrt{\frac{\Gamma_H}{\Gamma_H^{SM}}}. \tag{5.5}$$

where each row in eq. (5.5) corresponds to a different choice of scale. For the statistical uncertainty we choose $N_{\text{stat}} = 1.5\sqrt{N_{\text{exp}}}$ so that it scales correctly with the number of events and also approximately reproduces the corresponding uncertainty in the CMS analysis [38]. Without using the MEM we find, at 95% confidence level,

$$\Gamma_H < (41.5 \ ^{-7.4}_{+10.2}) \ \Gamma_H^{SM} \ (m_{4\ell} > 130 \ \text{GeV}), \qquad \Gamma_H < (24.5 \ ^{-4.9}_{+6.7}) \ \Gamma_H^{SM} \ (m_{4\ell} > 300 \ \text{GeV})$$
(5.6)

The systematic uncertainties in this constraint correspond to the variation of the scale about the central value of $m_{4\ell}/2$ as described above. Despite the small differences in the analysis compared to the last section, the final constraints are rather similar, cf. eq. (4.8).

We can now compare the effect of performing a MEM analysis with a cut on the discriminant variable, $D_S > D_S^{\text{cut}}$. In order to obtain our expected number of events, given a cut on D_S , we use the Monte Carlo samples discussed previously (see figure 11). For each sample we calculate the fraction of events that pass the cut on the discriminant. We then use the normalization prescription of eq. (5.4) to combine the samples, weighted by the appropriate cut efficiency. Our results are summarized in figure 12. It is clear that application of a cut on the discriminant variable strengthens the constraint on the

Higgs width. Given our expected number of events, the largest values of D_S^{cut} actually result in weaker constraints on the Higgs width since there are too few events to effectively discriminate between hypotheses. The strongest expected constraint on the Higgs width is around $D_S^{cut} = 1$ for which we find,

$$\Gamma_H < (15.7 \, {}^{-2.9}_{+3.9}) \, \Gamma_H^{SM} \text{ at } 95\% \text{ c.l.} .$$
 (5.7)

This is around a factor of 2.6 better than the cut-and-count method with $m_{4\ell} > 130 \text{ GeV}$, and about 1.6 times better than the result for $m_{4\ell} > 300 \text{ GeV}$ cut, cf. eq. (5.6). Note that it may be possible to improve these limits in a full experimental analysis, for instance by using a template fit to fully exploit the shape of the full D_S distribution rather than simply cutting on it.

5.3 Future theoretical improvements

The results of the previous subsection illustrate the potential of the MEM to constrain the Higgs width. Given its important role in determining Higgs couplings, it is natural to consider potential improvements which may lead to stronger constraints in the future. Obviously the limits derived previously will improve with the collection of larger data sets, eventually becoming dominated by systematic errors.

The most obvious potential improvement is the calculation of the complete gg initiated contributions (continuum and Higgs-mediated) at NLO. This would improve both the cut and count method, and also allow for the use of the MEM@NLO [19]. Given the long lifetime of the LHC, this calculation is a realistic possibility. Indeed the NLO corrections to the Higgs signal are already known [43–45].

A second improvement, that is simpler to implement, could come from binning the events according to the number of associated jets and using the MEM@LO in each bin separately. Indeed we know that for the $gg \rightarrow ZZ$ + jet process the interference between Higgs and continuum diagrams in the off-peak region is around -160% of the off-peak Higgs cross section and that about 9% of the gg-initiated cross section is due to Higgs diagrams [46]. This is to be contrasted with our results reported in figure 4, where the interference is approximately -200% and only about 5% of the gg-initiated cross section is due to Higgs diagrams. We leave a detailed investigation of this possibility to future work.

6 Conclusions

In this paper we have revisited the cross sections for the hadronic production of four charged leptons, $e^-e^+\mu^-\mu^+$, focussing in particular on the gluon-gluon initiated process that involve closed fermion loops. We include the full amplitude, i.e. both the diagrams containing an *s*-channel Higgs boson and those proceeding through a closed loop of (massive and massless) fermions radiating vector bosons (Z/γ^*) . Our result for the full amplitude includes the interference between the two types of processes. We have obtained analytic formulae for the *gg*-initiated helicity amplitudes, retaining the mass of the fermion that circulates in the closed loop. Even though numerical results using these amplitudes have

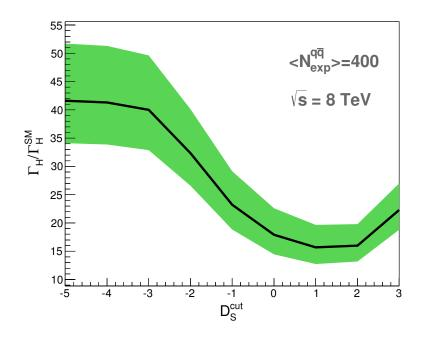


Figure 12. 95% Confidence Limits on Γ_H obtained using the Matrix Element Method. The central line corresponds to the limit obtained using the standard scale choices $\mu = m_{4\ell}/2$, the upper and lower limits of the shaded band indicates the limits obtained using variations around the central scale by a factor of two.

been presented before, we believe this is the first paper to publish analytic results for helicity amplitudes including off-shell vector bosons in the final state. The inclusion of off-shell vector bosons is clearly necessary to describe the region where the mass of the four leptons is below twice the Z-boson mass, relevant for Higgs boson studies. Our analytic approach has advantages over a more numerical approach, both in terms of calculational speed and in terms of numerical stability. Numerical stability can be an issue in the region where the vector boson transverse momentum p_T is small. We have demonstrated that our code is stable down to $p_T = 0.1$ GeV where we perform a cut that removes a negligible fraction of the cross section (0.01%).

The experimental study of the Higgs boson in the four lepton channel has focussed on the resonant region where the mass of the four leptons is close to the mass of the Higgs boson. Somewhat surprisingly, the narrow width approximation for the Higgs boson fails because of the proximity of the Z-pair threshold and the production of longitudinal Zbosons. Indeed 15% of the cross section deriving from diagrams with a Higgs boson in the s-channel lies hundreds of Higgs widths above its mass, $m_{4l} > 130$ GeV. It is essential to include interference in the gg-channel to accurately describe this region. The interference in the qg-channel is found to be smaller. Its contribution can be further reduced by binning the data in the number of associated jets, or by considering only the $m_{4l} > 300$ GeV region. A definitive analysis of its importance will require a complete higher order calculation.

Following a suggestion of Caola and Melnikov we have used the off-resonant production through the Higgs channel to bound the total width of the Higgs boson. We confirm and extend the results of Caola and Melnikov, giving more precise results for the effect of the interference and investigating alternative choices for the renormalization and factorization scale. We find that the choice of scale can substantially affect the ratio of off-shell to onshell Higgs production, although the effect of different parton distributions on this quantity is less important. More precise predictions for this ratio will require a campaign to include strong and electroweak higher order effects into the cross section for the four lepton final state.

A cut and count style analysis of current data gives limits $\Gamma_H < 43.2 (25.2) \Gamma_H^{SM}$ using off-resonance events with $m_{4l} > 130 (300)$ GeV. We investigated the use of a matrix element method to construct an event-by-event kinematic discriminant as a means of improving the constraint on the Higgs width. Using Monte Carlo pseudo-data we found that such a MEM analysis could suppress the $q\bar{q}$ and gg continuum backgrounds whilst still remaining sensitive to the width of the Higgs boson. In our analysis the bound on the Higgs width was improved by a factor of about 1.6 using a simple cut on the MEM discriminant, compared to an invariant mass cut $m_{4l} > 300$ GeV. Our results motivate a more complete experimental analysis including real data and a full detector simulation.

Acknowledgments

RKE would like to thank the Discovery Centre at the Niels Bohr Institute for hospitality during the preparation of this paper. We would like to acknowledge useful discussions with Simon Badger, Fabrizio Caola, Andrei Gritsan and Kirill Melnikov. The research of RKE and JMC is supported by the US DOE under contract DE-AC02-07CH11359.

A Definition of scalar integrals

The scalar integrals themselves are defined as follows,

$$B_{0}(p_{1};m_{1},m_{2}) = \frac{\mu^{4-d}}{i\pi^{\frac{d}{2}}c_{\Gamma}} \int d^{d}l \, \frac{1}{d(l,m_{1})\,d(l+p_{1},m_{2})}$$

$$C_{0}(p_{1},p_{2};m_{1},m_{2},m_{3}) = \frac{1}{i\pi^{2}}$$

$$\times \int d^{4}l \, \frac{1}{d(l,m_{1})\,d(l+p_{1},m_{2})\,d(l+p_{1}+p_{2},m_{3})}$$

$$D_{0}(p_{1},p_{2},p_{3};m_{1},m_{2},m_{3},m_{4}) = \frac{1}{i\pi^{2}}$$

$$\times \int d^{4}l \, \frac{1}{d(l,m_{1})\,d(l+p_{1},m_{2})\,d(l+p_{1}+p_{2},m_{3})\,d(l+p_{1}+p_{2}+p_{3},m_{4})} \quad (A.2)$$

$$D_{0}^{d=6}(p_{1},p_{2},p_{3};m_{1},m_{2},m_{3},m_{4}) = \frac{-1}{i\pi^{3}}$$

$$\times \int d^6 l \, \frac{1}{d(l,m_1) \, d(l+p_1,m_2) \, d(l+p_1+p_2,m_3) \, d(l+p_1+p_2+p_3,m_4)}$$
(A.3)

where the denominator function is

$$d(l,m) = (l^2 - m^2 + i\varepsilon).$$
 (A.4)

For the purposes of this paper we take the masses in the propagators to be real. Near four dimensions we use $d = 4 - 2\epsilon$ (and for clarity the small imaginary part which fixes the analytic continuations is specified by $+i\varepsilon$). μ is a scale introduced so that the integrals preserve their natural dimensions, despite excursions away from d = 4. We have removed the overall constant which occurs in d-dimensional integrals

$$c_{\Gamma} \equiv \frac{\Gamma^2(1-\epsilon)\Gamma(1+\epsilon)}{\Gamma(1-2\epsilon)} = \frac{1}{\Gamma(1-\epsilon)} + \mathcal{O}(\epsilon^3) = 1 - \epsilon\gamma + \epsilon^2 \left[\frac{\gamma^2}{2} - \frac{\pi^2}{12}\right] + \mathcal{O}(\epsilon^3) \,.$$
(A.5)

The final numerical evaluation of the amplitudes uses the ff [47, 48] and QCDLoop [49] libraries to provide values for these scalar integrals.

The expression for the six-dimensional box with two adjacent external massless lines is, $(p_1^2 = p_2^2 = 0)$,

$$D_0^{d=6}(p_1, p_2, p_{34}; m, m, m, m) = \frac{s_{234}}{2Y} \Big[\Big(s_{12} - s_{34} - s_{56} + 2\frac{s_{34}s_{56}}{s_{234}} \Big) C_0(p_{12}, p_{34}; m, m, m) \\ - \Big(s_{12}s_{234} + \frac{4m^2Y}{s_{234}} \Big) D_0(p_1, p_2, p_{34}; m, m, m, m) + s_{12}C_0(p_1, p_2; m, m, m) \\ + (s_{23} + s_{24})C_0(p_2, p_{34}; m, m, m) + (s_{15} + s_{16})C_0(p_1, p_{56}; m, m, m) \Big],$$
(A.6)

with $Y = s_{134}s_{234} - s_{34}s_{56}$. The six-dimensional box is both infra-red and ultraviolet finite, even in the limit $m \to 0$. We also note that, despite the overall factor of 1/Y, it approaches a finite limit as Y (or p_T) goes to zero.

B Analytic results for the LR amplitude

There are two independent helicity configurations, $(1^+, 2^+)$ and $(1^-, 2^+)$. To obtain the remaining helicities we define the operation,

flip:
$$(3 \leftrightarrow 4), (5 \leftrightarrow 6), \langle \rangle \leftrightarrow [].$$
 (B.1)

The remaining two helicities are then obtained by,

$$A_{LR}(1_g^-, 2_g^-, 3_e^-, 4_{\bar{e}}^+, 5_{\mu}^-, 6_{\bar{\mu}}^+) = \operatorname{flip}\left\{A_{LR}(1_g^+, 2_g^+, 3_e^-, 4_{\bar{e}}^+, 5_{\mu}^-, 6_{\bar{\mu}}^+)\right\}$$
(B.2)

$$A_{LR}(1_g^+, 2_g^-, 3_e^-, 4_{\bar{e}}^+, 5_{\mu}^-, 6_{\bar{\mu}}^+) = \operatorname{flip}\left\{A_{LR}(1_g^-, 2_g^+, 3_e^-, 4_{\bar{e}}^+, 5_{\mu}^-, 6_{\bar{\mu}}^+)\right\}.$$
 (B.3)

The LR amplitude is simple because it vanishes in the $m \to 0$ limit. Thus the tensor rank of the integrals that appear is at most two. We will first consider the LR amplitude for the gluonic production of two virtual photons,

$$g(-p_1) + g(-p_2) \to \gamma^*(p_{34}) + \gamma^*(p_{56}).$$
 (B.4)

The virtual photons will subsequently decay to charged lepton pairs with momenta p_3, p_4 and p_5, p_6 , so that $p_{34} = p_3 + p_4, p_{56} = p_5 + p_6$. These decays will be added later in this section. For definiteness we consider the LR amplitude for the case where the couplings of the virtual photons with momenta p_{34} and p_{56} are

$$p_{34}: -ie\gamma^{\rho}\frac{1}{2}(1-\gamma_{5})$$

$$p_{56}: -ie\gamma^{\sigma}\frac{1}{2}(1+\gamma_{5}).$$
(B.5)

We remove a series of overall factors to define a reduced amplitude $P_{LR}^{\mu\nu\rho\sigma}$ for this process,

$$\mathcal{P}^{\mu\nu\rho\sigma} = \frac{ig_s^2 e^2}{16\pi^2} \frac{\delta^{C_1 C_2}}{2} 4 P_{LR}^{\mu\nu\rho\sigma} \,. \tag{B.6}$$

The indices μ and ν refer to the two gluons with momenta p_1 and p_2 respectively, (see figure 3). C_1 and C_2 similarly denote the color labels of the gluons. Including the factor of -1 for a fermion loop we find that the form of the reduced amplitude, consistent with QCD gauge invariance, is [27],

$$\begin{aligned} P_{LR}^{\mu\nu\rho\sigma} &= A_1 \, g^{\rho\sigma} \left(g^{\mu\nu} - \frac{p_1^{\nu} p_2^{\mu}}{p_1 \cdot p_2} \right) \\ &+ A_2 \, g^{\rho\sigma} \left(g^{\mu\nu} + \frac{2}{p_T^2} p_{34}^{\mu} p_{34}^{\nu} + \frac{p_{34}^2}{p_T^2 p_1 \cdot p_2} p_1^{\nu} p_2^{\mu} - \frac{2p_1 \cdot p_{34}}{p_T^2 p_1 \cdot p_2} p_2^{\mu} p_{34}^{\nu} - \frac{2p_2 \cdot p_{34}}{p_T^2 p_1 \cdot p_2} p_1^{\nu} p_{34}^{\mu} \right) \\ &+ A_3 \left(g^{\mu\sigma} g^{\nu\rho} + \frac{g^{\mu\nu} p_1^{\sigma} p_2^{\rho}}{p_1 \cdot p_2} - \frac{g^{\nu\rho} p_1^{\sigma} p_2^{\mu}}{p_1 \cdot p_2} - \frac{g^{\mu\sigma} p_1^{\nu} p_2^{\sigma}}{p_1 \cdot p_2} \right) \\ &+ A_4 \left(g^{\mu\rho} g^{\nu\sigma} + \frac{g^{\mu\nu} p_1^{\rho} p_2^{\sigma}}{p_1 \cdot p_2} - \frac{g^{\nu\sigma} p_1^{\rho} p_2^{\mu}}{p_1 \cdot p_2} - \frac{g^{\mu\rho} p_1^{\nu} p_2^{\sigma}}{p_1 \cdot p_2} \right) \\ &+ A_5 \frac{1}{p_1 \cdot p_2} \left(g^{\mu\sigma} p_1^{\rho} p_{34}^{\sigma} - g^{\mu\rho} p_1^{\sigma} p_{34}^{\nu} + g^{\nu\sigma} p_2^{\rho} p_{34}^{\mu} - g^{\nu\rho} p_2^{\sigma} p_{34}^{\mu} \right) \\ &+ \frac{p_2 \cdot p_{34}}{p_1 \cdot p_2} g^{\mu\rho} p_1^{\nu} p_1^{\sigma} - \frac{p_2 \cdot p_{34}}{p_1 \cdot p_2} g^{\mu\sigma} p_1^{\nu} p_1^{\rho} + \frac{p_1 \cdot p_{34}}{p_1 \cdot p_2} g^{\nu\rho} p_2^{\nu} p_2^{\sigma} - \frac{p_1 \cdot p_{34}}{p_1 \cdot p_2} g^{\nu\sigma} p_2^{\nu} p_2^{\rho} \right) \\ &+ A_6 \frac{1}{p_1 \cdot p_2} \left(g^{\mu\sigma} p_1^{\rho} p_{34}^{\nu} - g^{\mu\rho} p_1^{\sigma} p_{34}^{\nu} + g^{\mu\rho} p_1^{\nu} p_1^{\sigma} \frac{p_2 \cdot p_{34}}{p_1 \cdot p_2} - g^{\mu\sigma} p_1^{\nu} p_1^{\rho} \frac{p_2 \cdot p_{34}}{p_1 \cdot p_2} \right). \tag{B.7}$$

The six form factors A_i are given by, $(Y = s_{12}p_T^2 = 4 p_{34}.p_1 p_{34}.p_2 - s_{12}s_{34})$

$$\begin{split} A_{1} &= \frac{m^{2}}{2s_{12}} \Big[2(s_{13} + s_{14})C_{0}(3) + 2(s_{23} + s_{24})C_{0}(4) + 2(s_{15} + s_{16})C_{0}(5) + 2(s_{25} + s_{26})C_{0}(6) \\ &- 2YD_{0}(1) + s_{12}(s_{12} - 4m^{2})(D_{0}(1) + D_{0}(2) + D_{0}(3)) \Big] \\ A_{2} &= 2m^{2} \Big[D_{0}^{d=6}(3) + D_{0}^{d=6}(2) + C_{0}(2) + m^{2} \Big(D_{0}(3) + D_{0}(2) - D_{0}(1) \Big) \Big] \\ A_{3} &= \frac{1}{2}m^{2}s_{12} \Big[D_{0}(3) - D_{0}(2) - D_{0}(1) \Big] \\ A_{4} &= \frac{1}{2}m^{2}s_{12} \Big[D_{0}(2) - D_{0}(3) - D_{0}(1) \Big] \\ A_{5} &= \frac{m^{2}s}{2s_{234}s_{134}} \Big[2s_{134}D_{0}^{d=6}(3) + 2s_{234}D_{0}^{d=6}(2) - s_{234}s_{134}D_{0}(1) \\ &+ 4m^{2} \Big(s_{134}D_{0}(3) + s_{234}D_{0}(2) \Big) + 2(s_{234} + s_{134})C_{0}(2) \Big] \\ A_{6} &= -\frac{m^{2}s_{12}}{Y} \Big[(s_{13} + s_{14})C_{0}(3) - (s_{23} + s_{24})C_{0}(4) + (s_{15} + s_{16})C_{0}(5) - (s_{25} + s_{26})C_{0}(6) \Big] \equiv 0 \,. \end{split}$$

$D_0^{d=6}(1)$	$D_0^{d=6}(p_1, p_{34}, p_2; m, m, m, m)$	$C_0(1)$	$C_0(p_1, p_2; m, m, m)$	$B_0(1)$	$B_0(p_{12}; m, m)$
$D_0^{d=6}(2)$	$D_0^{d=6}(p_2, p_1, p_{34}; m, m, m, m)$	$C_{0}(2)$	$C_0(p_{12}, p_{34}; m, m, m)$	$B_0(2)$	$B_0(p_{34}; m, m)$
$D_0^{d=6}(3)$	$D_0^{d=6}(p_2, p_1, p_{34}; m, m, m, m)$	$C_{0}(3)$	$C_0(p_1, p_{34}; m, m, m)$	$B_{0}(3)$	$B_0(p_{56}; m, m)$
$D_0(1)$	$D_0(p_1, p_{34}, p_2; m, m, m, m)$	$C_{0}(4)$	$C_0(p_2, p_{34}; m, m, m)$	$B_{0}(4)$	$B_0(p_{134};m,m)$
$D_0(2)$	$D_0(p_2, p_1, p_{34}; m, m, m, m)$	$C_{0}(5)$	$C_0(p_1, p_{56}; m, m, m)$	$B_{0}(5)$	$B_0(p_{234}; m, m)$
$D_0(3)$	$D_0(p_2, p_1, p_{34}; m, m, m, m)$	$C_{0}(6)$	$C_0(p_2, p_{56}; m, m, m)$		

Table 6. Definitions of the scalar integrals that appear in the calculation of the amplitude for continuum production of $gg \rightarrow ZZ$ through a loop containing a massive particle.

In writing these equations we have introduced the notation,

$$s_{ij} = (p_i + p_j)^2, s_{ijk} = (p_i + p_j + p_k)^2.$$
 (B.9)

We also note the following relations,

$$s_{13} + s_{14} \equiv 2p_1 \cdot p_{34} \equiv \langle 1|(3+4)|1],$$

$$s_{23} + s_{24} \equiv 2p_2 \cdot p_{34} \equiv \langle 2|(3+4)|2],$$

$$s_{15} + s_{16} \equiv 2p_1 \cdot p_{56} \equiv \langle 1|(5+6)|1],$$

$$s_{25} + s_{26} \equiv 2p_2 \cdot p_{56} \equiv \langle 2|(5+6)|2].$$
(B.10)

We further introduce the following functions that naturally occur in the coefficients of triangle integrals,

$$\delta_{ij,kl,mn} = s_{ij} - s_{kl} - s_{mn} ,$$

$$\Delta_3 = s_{12}^2 + s_{34}^2 + s_{56}^2 - 2s_{12}s_{34} - 2s_{34}s_{56} - 2s_{56}s_{12} .$$
(B.11)

The notation for the scalar integrals, $D_0(j)$, $C_0(j)$ is given in table 6 and the explicit expressions for the six-dimensional boxes are, $(p_1^2 = p_2^2 = 0)$, (cf. eq. (A.6)),

$$D_0^{d=6}(2) = \frac{s_{134}}{2Y} \Big[(s_{13} + s_{14})C_0(3) + (s_{25} + s_{26})C_0(6) + s_{12}C_0(1) \\ + \Big(s_{12} - s_{34} - s_{56} + 2\frac{s_{34}s_{56}}{s_{134}} \Big)C_0(2) - \Big(s_{12}s_{134} + \frac{4m^2Y}{s_{134}} \Big)D_0(2) \Big] \quad (B.12)$$
$$D_0^{d=6}(3) = \frac{s_{234}}{2Y} \Big[(s_{23} + s_{24})C_0(4) + (s_{15} + s_{16})C_0(5) + s_{12}C_0(1) \\ + \Big(s_{12} - s_{34} - s_{56} + 2\frac{s_{34}s_{56}}{s_{234}} \Big)C_0(2) - \Big(s_{12}s_{234} + \frac{4m^2Y}{s_{234}} \Big)D_0(3) \Big] . \quad (B.13)$$

Note that the combination of integrals given in A_6 is identically equal to zero,

$$(s_{13} + s_{14})C_0(3) - (s_{23} + s_{24})C_0(4) + (s_{15} + s_{16})C_0(5) - (s_{25} + s_{26})C_0(6) = 0, \quad (B.14)$$

so that A_6 can be dropped from further discussion. These formula, up to an overall factor, are in agreement with the result given in ref. [29]. In addition, in the limit $p_{34}^2 = p_{56}^2 = m_Z^2$, they are in agreement with the formula of ref. [27]. This concludes our discussion of the tensor $P_{LR}^{\mu\nu\rho\sigma}$.

Contracting with the polarization vectors of the gluons, ϵ^{\pm} , we find helicity amplitudes for the $(1^-, 2^+)$ and $(1^+, 2^+)$ polarizations are,

$$\begin{aligned} \epsilon_{\mu}^{-}(p_{1})\epsilon_{\nu}^{+}(p_{2})P_{LR}^{\mu\nu\rho\sigma} &= \frac{1}{2}\frac{1}{s_{12}^{2}} \Big[-2g^{\rho\sigma}\frac{\langle 1|(3+4)|2]}{\langle 2|(3+4)|1]}s_{12}^{2}A_{2} - \langle 1|\gamma^{\rho}|2]\langle 1|\gamma^{\sigma}|2]s_{12}(A_{3}+A_{4}) \\ &- \langle 12\rangle[2|\gamma^{\rho}\gamma^{\sigma}|2]\langle 1|(3+4)|2]A_{5} + \langle 1|\gamma^{\rho}\gamma^{\sigma}|1\rangle[12]\langle 1|(3+4)|2]A_{5} \Big] \quad (B.15) \\ \epsilon_{\mu}^{+}(p_{1})\epsilon_{\nu}^{+}(p_{2})P_{LR}^{\mu\nu\rho\sigma} &= \frac{1}{2}\frac{1}{\langle 12\rangle^{2}s_{12}} \Big[2g^{\rho\sigma}s_{12}^{2}A_{1} + \langle 12\rangle[2|\gamma^{\rho}\gamma^{\sigma}|1]s_{12}A_{3} + \langle 21\rangle[1|\gamma^{\rho}\gamma^{\sigma}|2]s_{12}A_{4} \\ &+ \langle 12\rangle[2|\gamma^{\rho}\gamma^{\sigma}|2]\langle 2|(3+4)|1]A_{5} + \langle 21\rangle[1|\gamma^{\rho}\gamma^{\sigma}|1]\langle 1|(3+4)|2]A_{5} \Big] \quad (B.16) \end{aligned}$$

The final result for the LR amplitude is obtained by saturating the indices ρ and σ with our standard left-handed currents for the decay into leptons,

$$\frac{e^2}{s_{34}s_{56}} \langle 3|\gamma^{\rho}|4] \langle 5|\gamma^{\sigma}|6] . \tag{B.17}$$

Thus the amplitude for the standard polarization of the final state leptons can be written with an overall factor extracted,

$$\mathcal{A}(1_g^{h_1}, 2_g^{h_2}, 3_e^-, 4_{\bar{e}}^+, 5_{\mu}^-, 6_{\bar{\mu}}^+) = \frac{ig_s^2 e^4}{4\pi^2} \delta^{C_1 C_2} A(1_g^{h_1}, 2_g^{h_2}, 3_e^-, 4_{\bar{e}}^+, 5_{\mu}^-, 6_{\bar{\mu}}^+) \tag{B.18}$$

where the reduced amplitudes are given in terms of the form factors A_i defined in eq. (B.8) by,

$$A(1_{g}^{-}, 2_{g}^{+}, 3_{e}^{-}, 4_{\bar{e}}^{+}, 5_{\mu}^{-}, 6_{\bar{\mu}}^{+}) = \frac{1}{s_{12}s_{34}s_{56}} \Big[\langle 35 \rangle [46] \frac{\langle 1|(3+4)|2]}{\langle 2|(3+4)|1]} s_{12} A_{2} - \langle 13 \rangle \langle 15 \rangle [24] [26] (A_{3} + A_{4}) \\ + \Big(\frac{\langle 35 \rangle [24] [62]}{[12]} + \frac{\langle 13 \rangle \langle 15 \rangle [46]}{\langle 12 \rangle} \Big) \langle 1|(3+4)|2] A_{5} \Big],$$
(B.19)

$$A(1_{g}^{+}, 2_{g}^{+}, 3_{e}^{-}, 4_{\bar{e}}^{+}, 5_{\mu}^{-}, 6_{\bar{\mu}}^{+}) = \frac{1}{s_{12}s_{34}s_{56}} \frac{\langle 35 \rangle}{\langle 12 \rangle} \Big[[16][42]s_{12}(A_{3} + A_{1}) - [26][41]s_{12}(A_{4} + A_{1}) \\ + \Big([24][26]\langle 2|(3+4)|1] - [14][16]\langle 1|(3+4)|2] \Big) A_{5} \Big].$$
(B.20)

C Analytic results for the *LL* amplitude

There are two independent helicity configurations, $(1^+, 2^+)$ and $(1^-, 2^+)$, with the remaining helicities obtained using the flip operation defined in eq. (B.1), as before,

$$A_{LL}(1_g^-, 2_g^-, 3_e^-, 4_{\bar{e}}^+, 5_{\mu}^-, 6_{\bar{\mu}}^+) = \text{flip}\left\{A_{LL}(1_g^+, 2_g^+, 3_e^-, 4_{\bar{e}}^+, 5_{\mu}^-, 6_{\bar{\mu}}^+)\right\}$$
(C.1)

$$A_{LL}(1_g^+, 2_g^-, 3_e^-, 4_{\bar{e}}^+, 5_{\mu}^-, 6_{\bar{\mu}}^+) = \operatorname{flip}\left\{A_{LL}(1_g^-, 2_g^+, 3_e^-, 4_{\bar{e}}^+, 5_{\mu}^-, 6_{\bar{\mu}}^+)\right\}.$$
 (C.2)

The amplitude is described by the expansion in scalar integrals in eq. (3.12). In this appendix we provide explicit expressions for the coefficients that appear there. The box and triangle coefficients have the general form,

$$d_i(1^{h_1}, 2^{h_2}) = d_i^{(0)}(1^{h_1}, 2^{h_2}) + m^2 d_i^{(2)}(1^{h_1}, 2^{h_2}) + m^4 d_i^{(4)}(1^{h_1}, 2^{h_2}), \quad (C.3)$$

$$c_i(1^{h_1}, 2^{h_2}) = c_i^{(0)}(1^{h_1}, 2^{h_2}) + m^2 c_i^{(2)}(1^{h_1}, 2^{h_2}), \qquad (C.4)$$

while the 6-dimensional box and bubble coefficients, denoted by $d_i^{d=6}$ and $b_i^{(0)}$, are independent of the mass. The latter fact allows the bubble coefficients to be extracted from ref. [33]. Furthermore the bubble coefficients are constrained by the absence of ultraviolet divergences,

$$\sum_{j=1,5} b_j^{(0)} = 0.$$
 (C.5)

In the limit $m \to 0$ diagrams develop infra-red poles which must vanish. Since the amplitude that we are calculating is finite in the $m \to 0$ limit, all of the poles in ϵ must cancel. This cancellation of infra-red poles leads to relations between m = 0 parts of the triangle and box coefficients.

$$\frac{2\,d_1^{(0)}}{(s_{134}s_{234} - s_{34}s_{56})} + \frac{c_3^{(0)}}{(s_{13} + s_{14})} + \frac{c_4^{(0)}}{(s_{23} + s_{24})} - \frac{c_1^{(0)}}{s_{12}} = 0, \qquad (C.6)$$

$$\frac{1}{(s_{13}+s_{14})} + \frac{1}{(s_{23}+s_{24})} - \frac{1}{(s_{15}+s_{16})} - \frac{1}{(s_{25}+s_{26})} = 0, \quad (C.7)$$

$$\frac{a_2}{s_{12}s_{134}} - \frac{a_3}{s_{12}s_{234}} + \frac{c_3}{(s_{13}+s_{14})} - \frac{c_5}{(s_{15}+s_{16})} = 0.$$
(C.8)

Because of the use of the 6-dimensional box in the $(1^-, 2^+)$ amplitude these relations are trivial in that case. Nevertheless they provide useful constraints for the $(1^+, 2^+)$ coefficients.

C.1 $(1^+, 2^+) d = 6$ boxes

For this helicity combination these coefficients are equal to zero.

C.2 $(1^+, 2^+)$ boxes

C.2.1 Box 1: $D_0(p_1, p_{34}, p_2; m, m, m, m)$

$$\begin{split} d_{1}^{(0)}(1^{+},2^{+}) &= \frac{1}{2} \frac{(2\langle 1\,3 \rangle \langle 2\,3 \rangle \langle 1\,5 \rangle \langle 2\,5 \rangle + \langle 3\,5 \rangle^{2} \langle 1\,2 \rangle^{2})(s_{134}s_{234} - s_{34}s_{56})}{\langle 1\,2 \rangle^{4} \langle 3\,4 \rangle \langle 5\,6 \rangle} \end{split} \tag{C.9} \\ d_{1}^{(2)}(1^{+},2^{+}) &= \begin{cases} -\frac{1}{2} \Big[\langle 1\,2 \rangle \langle 1\,3 \rangle \langle 2\,5 \rangle \langle 3\,4 \rangle [4\,2] [4\,3] [6\,1] + \langle 1\,2 \rangle \langle 1\,3 \rangle \langle 1\,5 \rangle \langle 2\,3 \rangle [2\,1] [4\,3] [6\,1] \\ - \langle 1\,2 \rangle^{2} \langle 3\,4 \rangle \langle 3\,5 \rangle [4\,2] [4\,3] [6\,1] - \langle 1\,2 \rangle \langle 1\,5 \rangle \langle 2\,3 \rangle \langle 5| (3\,+\,4) |2] [4\,1] [6\,5] \\ -4 \langle 1\,5 \rangle^{2} \langle 2\,3 \rangle^{2} [2\,1] [4\,3] [6\,5] - \langle 1\,2 \rangle \langle 1\,3 \rangle \langle 2\,5 \rangle \langle 3\,5 \rangle [2\,1] [4\,3] [6\,5] \\ + \langle 1\,2 \rangle^{2} \langle 3\,5 \rangle^{2} [2\,1] [4\,3] [6\,5] \Big] \frac{1}{\langle 1\,2 \rangle^{3} s_{34} s_{56}} \Big\} + \Big\{ 1 \leftrightarrow 2 \Big\} \end{aligned} \tag{C.10} \\ d_{1}^{(4)}(1^{+},2^{+}) &= \frac{2}{s_{34} s_{56} \langle 1\,2 \rangle^{2} \langle 1| (3\,+\,4) |2] \langle 2| (3\,+\,4) |1]} \\ \times \Big([4\,2] \langle 2| (3\,+\,4) |1] \langle 1\,5 \rangle - [4\,1] \langle 1| (3\,+\,4) |2] \langle 2\,5 \rangle \Big) \\ \times \Big([6\,1] \langle 1| (3\,+\,4) |2] \langle 2\,3 \rangle - [6\,2] \langle 2| (3\,+\,4) |1] \langle 1\,3 \rangle \Big) \end{aligned} \tag{C.11}$$

C.2.2 Box 2: $D_0(p_2, p_1, p_{34}; m, m, m, m)$

$$d_{2}^{(0)}(1^{+}, 2^{+}) = 0$$
(C.12)
$$d_{2}^{(2)}(1^{+}, 2^{+}) = \left\{ \frac{[2\,1][4\,3](\langle 1\,5\rangle\langle 1|(3+4)|6]\langle 3|(5+6)|2]^{2} - \langle 1\,3\rangle\langle 5\,6\rangle\langle 1|(3+4)(5+6)|3\rangle[6\,2]^{2})}{2\,s_{34}s_{56}\langle 1\,2\rangle\langle 1|(3+4)|2]^{2}} \right\} + \left\{ (1 \leftrightarrow 2), (3 \leftrightarrow 5), (4 \leftrightarrow 6) \right\}$$
(C.13)

$$d_2^{(4)}(1^+, 2^+) = d_1^{(4)}(1^+, 2^+) \tag{C.14}$$

C.2.3 Box 3: $D_0(p_1, p_2, p_{34}; m, m, m, m)$

The results for d_3 can be found from the results for d_2 by applying the operation flip₂ defined by,

flip₂:
$$(3 \leftrightarrow 5), (4 \leftrightarrow 6), (h_3 \leftrightarrow h_5), (h_4 \leftrightarrow h_6).$$
 (C.15)

Note that under this operation the helicities of the lepton lines are switched.

C.3 $(1^+, 2^+)$ triangles

C.3.1 Triangle 1: $C_0(p_1, p_2; m, m, m)$

$$\begin{aligned} c_1^{(0)}(1^+, 2^+) &= 0 & (C.16) \\ c_1^{(2)}(1^+, 2^+) &= \frac{1}{s_{34}s_{56}} \frac{[2\,1]}{\langle 1\,2 \rangle} \\ &\times \Big\{ \Big[\frac{\langle 1\,3 \rangle \langle 1\,5 \rangle [2\,4] [2\,6] (s_{134} + s_{234})}{\langle 1|(3+4)|2]^2} + \frac{(\langle 1\,3 \rangle \langle 5\,6 \rangle [2\,6] + \langle 1\,5 \rangle \langle 3\,4 \rangle [2\,4]) [4\,6]}{\langle 1|(3+4)|2]} \Big] \\ &+ \Big[(1 \leftrightarrow 2), (3 \leftrightarrow 5), (4 \leftrightarrow 6) \Big] \Big\} & (C.17) \end{aligned}$$

C.3.2 Triangle 2: $C_0(p_{12}, p_{34}; m, m, m)$

$$c_2^{(0)}(1^+, 2^+) = 0.$$
 (C.18)

The mass dependent piece $c_2^{(2)}(1^+, 2^+)$ is non-zero. It is obtained by exploiting the relation between mass dependent terms in the box and triangle coefficients, and the rational term [36]. The relation is,

$$R(1^{h_1}, 2^{h_2}) - \frac{1}{2} \sum_{j=1}^{6} c_j^{(2)}(1^{h_1}, 2^{h_2}) + \frac{1}{6} \sum_{j=1}^{3} d_j^{(4)}(1^{h_1}, 2^{h_2}) = 0.$$
 (C.19)

C.3.3 Triangle 3: $C_0(p_1, p_{34}; m, m, m)$

$$\begin{split} c_{3}^{(0)}(1^{+},2^{+}) &= -\frac{1}{2} \frac{\left(\langle 15 \rangle^{2} \langle 23 \rangle^{2} + \langle 13 \rangle^{2} \langle 25 \rangle^{2}\right)(s_{13} + s_{14})}{\langle 12 \rangle^{4} \langle 34 \rangle \langle 56 \rangle} \end{split} \tag{C.20} \\ c_{3}^{(2)}(1^{+},2^{+}) &= \frac{1}{(s_{34}s_{56})} \left[\frac{\langle 13 \rangle \langle 25 \rangle \langle 1|(3+4)|6][41]}{\langle 12 \rangle^{3}} - \frac{\langle 13 \rangle^{2} \langle 25 \rangle \langle 1|(3+4)|6][21][43]}{\langle 12 \rangle^{3} \langle 1|(3+4)|2]} \\ &+ \frac{\langle 13 \rangle \langle 2|(1+3)|4] \langle 5|(3+4)|1][61]}{\langle 12 \rangle^{2} \langle 2|(3+4)|1]} - \frac{\langle 13 \rangle^{2} \langle 15 \rangle [21][43][61]}{\langle 12 \rangle^{2} \langle 1|(3+4)|2]} \\ &+ \frac{2\langle 13 \rangle \langle 15 \rangle \langle 34 \rangle [41][43][61]}{\langle 12 \rangle^{2} \langle 1|(3+4)|1]} + \frac{2\langle 13 \rangle \langle 5|(3+4)|1][41][62]}{\langle 12 \rangle^{2} \langle 1|(3+4)|2]} \\ &- \frac{\langle 13 \rangle \langle 35 \rangle \langle 1|(3+4)|1][43][62]}{\langle 12 \rangle^{2} \langle 1|(3+4)|2]} - \frac{\langle 13 \rangle^{2} \langle 15 \rangle \langle 1|(3+4)|1] \langle 2|(5+6)|2][43][62]}{\langle 12 \rangle^{3} \langle 1|(3+4)|2]^{2}} \\ &+ \frac{\langle 13 \rangle \langle 15 \rangle \langle 23 \rangle [21][43][62]}{\langle 12 \rangle^{2} \langle 1|(3+4)|2]} + \frac{\langle 13 \rangle \langle 15 \rangle \langle 1|(3+4)|1] \langle 2|(3+4)|2]}{\langle 12 \rangle^{3} \langle 1|(3+4)|2]} \\ &+ \frac{\langle 23 \rangle \langle 5|(3+4)|1]^{2}[41][65]}{\langle 12 \rangle \langle 2|(3+4)|1]^{2}} \end{bmatrix} \tag{C.21}$$

C.3.4 Triangles 4, 5 and 6: $C_0(p_2, p_{34}; m, m, m)$, $C_0(p_1, p_{56}; m, m, m)$ and $C_0(p_2, p_{56}; m, m, m)$

These triangle coefficients can all be obtained from c_3 by various symmetry operations. To that end we define,

flip₁:
$$(1 \leftrightarrow 2), (h_1 \leftrightarrow h_2).$$
 (C.22)

and

flip₃:
$$(1 \leftrightarrow 2), (3 \leftrightarrow 5), (4 \leftrightarrow 6), (h_1 \leftrightarrow h_2), (h_3 \leftrightarrow h_5), (h_4 \leftrightarrow h_6), (C.23)$$

and note that flip₃ is equivalent to applying both flip₁ and flip₂ (defined in eq. (C.15)). Explicitly,

$$c_4(1^+, 2^+) = \operatorname{flip}_1\left\{c_3(1^+, 2^+)\right\}, \qquad (C.24)$$

$$c_5(1^+, 2^+) = \operatorname{flip}_2\left\{c_3(1^+, 2^+)\right\}, \qquad (C.25)$$

$$c_6(1^+, 2^+) = \text{flip}_3 \{ c_3(1^+, 2^+) \} ,$$
 (C.26)

C.4 $(1^+, 2^+)$ bubbles

Note that the bubble coefficients do not have terms of order m^2 in the coefficients.

C.4.1 Bubble 1: $B_0(p_{12}; m, m)$

$$b_1^{(0)}(1^+, 2^+) = 0.$$
 (C.27)

C.4.2 Bubble 2: $B_0(p_{34}; m, m)$

$$b_{2}^{(0)}(1^{+},2^{+}) = \frac{\langle 3\,4\rangle}{\langle 1\,2\rangle^{2}\langle 5\,6\rangle} \Big[\frac{\langle 1\,5\rangle^{2} [1\,4]^{2}}{(s_{13}+s_{14})^{2}} + \frac{\langle 2\,5\rangle^{2} [2\,4]^{2}}{(s_{23}+s_{24})^{2}} \Big] \\ + 2\frac{\langle 1\,5\rangle\langle 2\,5\rangle}{\langle 1\,2\rangle^{3}\langle 5\,6\rangle} \Big[\frac{\langle 3\,1\rangle [4\,1]}{(s_{13}+s_{14})} + \frac{\langle 2\,3\rangle [4\,2]}{(s_{23}+s_{24})} \Big]$$
(C.28)

C.4.3 Bubble 3: $B_0(p_{56}; m, m)$

$$b_3^{(0)}(1^+, 2^+) = \text{flip}_2\left\{b_2^{(0)}(1^+, 2^+)\right\}$$
 (C.29)

C.4.4 Bubble 4: $B_0(p_{134}; m, m)$

$$b_{4}^{(0)}(1^{+},2^{+}) = -\left[\langle 1\,2\rangle \left[\frac{\langle 1\,5\rangle^{2}\langle 3\,4\rangle^{2}[1\,4]^{2}}{(s_{13}+s_{14})^{2}} + \frac{\langle 2\,3\rangle^{2}\langle 5\,6\rangle^{2}[2\,6]^{2}}{(s_{25}+s_{26})^{2}}\right] + 2\langle 1\,3\rangle\langle 2\,5\rangle \left[\frac{\langle 1\,5\rangle\langle 3\,4\rangle[1\,4]}{(s_{13}+s_{14})} - \frac{\langle 2\,3\rangle\langle 5\,6\rangle[2\,6]}{(s_{25}+s_{26})}\right] + \left(\langle 1\,3\rangle\langle 2\,5\rangle + \langle 2\,3\rangle\langle 1\,5\rangle\right)\langle 3\,5\rangle\right] \times \frac{1}{(\langle 1\,2\rangle^{3}\langle 3\,4\rangle\langle 5\,6\rangle)}$$
(C.30)

C.4.5 Bubble 5: $B_0(p_{234}; m, m)$

$$b_5^{(0)}(1^+, 2^+) = \text{flip}_1\left\{b_4^{(0)}(1^+, 2^+)\right\}$$
 (C.31)

C.5 $(1^+, 2^+)$ rational terms

$$R(1^{+}, 2^{+}) = \left[\left(\frac{\langle 15\rangle^{2} [14]^{2}}{(s_{13} + s_{14})} + \frac{\langle 25\rangle^{2} [24]^{2}}{(s_{23} + s_{24})} \right) \frac{1}{\langle 56\rangle [34]} + \left(\frac{\langle 31\rangle^{2} [16]^{2}}{(s_{15} + s_{16})} + \frac{\langle 32\rangle^{2} [26]^{2}}{(s_{25} + s_{26})} \right) \frac{1}{[56]\langle 34\rangle} + \frac{[46]^{2}}{[34] [56]} - \frac{\langle 35\rangle^{2}}{\langle 34\rangle \langle 56\rangle} \right] \frac{1}{\langle 12\rangle^{2}}$$
(C.32)

C.6 $(1^-, 2^+) d = 6$ boxes

C.6.1 Box 2: $D_0^{d=6}(p_2, p_1, p_{34}; m, m, m, m)$

$$d_2^{d=6}(1^-, 2^+) = \frac{-1}{[34]\langle 56\rangle s_{134}} \frac{\langle 1|(3+4)|2]}{\langle 2|(3+4)|1]^3} \Big[\langle 2|(1+3)|4]^2 \langle 5|(3+4)|1]^2 + s_{134}^2 \langle 25\rangle^2 [14]^2 \Big]$$
(C.33)

C.6.2 Box 3: $D_0^{d=6}(p_1, p_2, p_{34}; m, m, m, m)$

$$d_3^{d=6}(1^+, 2^-) = \operatorname{flip}_2\left\{d_2^{d=6}(1^-, 2^+)\right\}$$
(C.34)

Note that the standard helicity choice, $(1^-, 2^+)$, can be recovered by applying the flip operation defined in eq. (B.1).

C.7 $(1^-, 2^+)$ boxes

C.7.1 Box 1: $D_0(p_1, p_{34}, p_2; m, m, m, m)$

$$d_{1}^{(0)}(1^{-},2^{+}) = 0$$
(C.35)
$$d_{1}^{(2)}(1^{-},2^{+}) = \left\{ \frac{1}{2} \left[-\frac{\langle 56 \rangle \langle 1|(3+4)|2] \langle 3|(2+4)|1][41][62]^{2}}{\langle 2|(3+4)|1][21]^{2}} \right]$$
(C.36)

$$+ \frac{\langle 15 \rangle^2 \langle 23 \rangle \langle 1|(3+4)|2] \langle 2|(1+3)|4] [65]}{\langle 12 \rangle^2 \langle 2|(3+4)|1]} \Big] \frac{1}{s_{34}s_{56}} \Big\} + \Big\{ 3 \leftrightarrow 5, 4 \leftrightarrow 6, \Big\}$$

$$d_1^{(4)}(1^-, 2^+) = \frac{\langle 1|(3+4)|2] \langle 21 \rangle}{[1|(3+4)|2\rangle [21]} d_1^{(4)}(1^+, 2^+)$$

$$= \frac{2}{s_{34}s_{56} \langle 12 \rangle [12] \langle 2|(3+4)|1]^2}$$

$$\times \Big([42] \langle 2|(3+4)|1] \langle 15 \rangle - [41] \langle 1|(3+4)|2] \langle 25 \rangle \Big)$$

$$\times \Big([61] \langle 1|(3+4)|2] \langle 23 \rangle - [62] \langle 2|(3+4)|1] \langle 13 \rangle \Big)$$
(C.37)

C.7.2 Box 2: $D_0(p_2, p_1, p_{34}; m, m, m, m)$

$$\begin{split} d_{2}^{(2)}(1^{-},2^{+}) &= \frac{1}{s_{34}s_{56}} \Biggl\{ \frac{\langle 25\rangle[14]}{\langle 2|(3+4)|1|^{2}} \Biggl[-\frac{1}{2}s_{134}^{2} \bigl(\langle 13\rangle[26] + \langle 15\rangle\langle 23\rangle \frac{[16][24]}{\langle 25\rangle[14]} \bigr) \\ &\quad -\frac{1}{2}s_{134} \Bigl(\langle 15\rangle\langle 34\rangle[24][56] - \langle 35\rangle[56]\langle 1|(3+4)|2] \\ &\quad +2\langle 34\rangle[46]\langle 1|(3+4)|2] + \langle 1|(3+4)|6]\langle 3|(1+4)|2] \Bigr) \\ &\quad +\frac{1}{2}\langle 34\rangle[26]\langle 2|(5+6)|4]\langle 1|(3+4)|2] - 2\langle 34\rangle[56]\langle 1|(3+4)|2]\langle 5|(1+3)|4] \Biggr] \\ &\quad +\frac{1}{\langle 2|(3+4)|1]} \Biggl[-\frac{1}{2}s_{134}\langle 13\rangle[26]\langle 5|(1+3)|4] - \frac{2}{s_{134}}\langle 34\rangle[56]\langle 1|(3+4)|2]\langle 5|(1+3)|4]^{2} \\ &\quad -\frac{1}{2}\langle 13\rangle\langle 15\rangle[24][56]\langle 5|(3+4)|1] - \frac{1}{2}\langle 15\rangle\langle 34\rangle[24][26]\langle 2|(5+6)|4] \\ &\quad +\frac{1}{2}\langle 1|(3+4)|2]\langle 5|(1+3)|4](\langle 23\rangle[26] + \langle 35\rangle[56] - 2\langle 34\rangle[46]) \Biggr] \Biggr\} \\ d_{2}^{(4)}(1^{-},2^{+}) &= d_{1}^{(4)}(1^{-},2^{+}) \end{split}$$
(C.38)

C.7.3 Box 3: $D_0(p_1, p_2, p_{34}; m, m, m, m)$

$$d_3(1^+, 2^-) = \text{flip}_2\left\{d_2(1^-, 2^+)\right\}$$
(C.39)

Note that the standard helicity choice can be recovered by applying the flip operation defined in eq. (B.1).

C.8 $(1^-, 2^+)$ triangles

C.8.1 Triangle 1: $C_0(p_1, p_2; m, m, m)$

$$\begin{aligned} c_1^{(0)}(1^-, 2^+) &= 0 \end{aligned} (C.40) \\ c_1^{(2)}(1^-, 2^+) &= \frac{1}{s_{34}s_{56}} \Big[-2\frac{\langle 1|(3+4)|2]}{\langle 2|(3+4)|1]^3} (s_{134} + s_{234}) \langle 2\,3\rangle \langle 2\,5\rangle [1\,4] [1\,6] \\ &\quad +\frac{1}{\langle 2|(3+4)|1]^2} \Big((s_{134} + s_{234}) \big(\langle 1\,3\rangle \langle 2\,5\rangle [1\,4] [2\,6] + \langle 1\,5\rangle \langle 2\,3\rangle [1\,6] [2\,4] \big) \\ &\quad + \langle 2\,3\rangle [1\,6] \langle 5|(1+6)|4] \langle 1|(3+4)|2] - \langle 2\,5\rangle [1\,4] \langle 3|(1+4)|6] \langle 1|(3+4)|2] \Big) \\ &\quad - \langle 3\,5\rangle [4\,6] \frac{\langle 1|(3+4)|2]}{\langle 2|(3+4)|1]} \Big] \end{aligned} (C.41)$$

C.8.2 Triangle 2: $C_0(p_{12}, p_{34}; m, m, m)$

$$\begin{aligned} c_{2}^{(0)}(1^{-},2^{+}) &= 6\frac{1}{\Delta_{3}^{2}}s_{12}\frac{\langle 1|(3+4)|2]}{\langle 2|(3+4)|1]}\langle 3|(1+2)|4]\langle 5|(1+2)|6]\delta_{12,34,56} \\ &+ 2\frac{1}{\Delta_{3}\langle 2|(3+4)|1]} \left[\langle 23\rangle \langle 25\rangle [14][16]\frac{\langle 1|(3+4)|2]^{2}}{\langle 2|(3+4)|1]} + \langle 13\rangle \langle 15\rangle [24][26]\langle 2|(3+4)|1] \right] \\ &+ (s_{134} - s_{234})\frac{\langle 1|(3+4)|2]}{\langle 2|(3+4)|1]^{2}}(\langle 25\rangle^{2}\langle 34\rangle [14]^{2}[56] - \langle 23\rangle^{2}\langle 56\rangle [16]^{2}[34]) \\ &+ (s_{134} - s_{234})\frac{\langle 1|(3+4)|2]}{\langle 2|(3+4)|1]}(\langle 23\rangle [16]\langle 5|(1+3)|4] + \langle 25\rangle [14]\langle 3|(1+5)|6]\rangle \\ &- 3\langle 1|(3+4)|2](\langle 13\rangle \langle 25\rangle [14][26] + \langle 15\rangle \langle 23\rangle [16][24]) \Big] \\ &- \frac{\langle 13\rangle [26]\langle 5|(1+3)|4]}{s_{134}\langle 2|(3+4)|1]} + \frac{\langle 15\rangle [24]\langle 3|(1+5)|6]}{s_{234}\langle 2|(3+4)|1]} \end{aligned}$$
(C.42)

The kinematic quantities Δ_3 and $\delta_{12,34,56}$ are defined in eq. (B.11). The coefficient $c_2^{(2)}(1^-, 2^+)$ is again obtained by exploiting the relation between mass-dependent coefficients of boxes and triangles and the total rational contribution, cf. eq. (C.19).

C.8.3 Triangle 3: $C_0(p_1, p_{34}; m, m, m)$

$$\begin{split} c_{3}^{(0)}(1^{-},2^{+}) &= 0 \end{split} (C.43) \\ c_{3}^{(2)}(1^{-},2^{+}) &= \frac{1}{s_{12}s_{34}s_{56}} \left\{ -2\frac{\langle 1|(3+4)|2]}{\langle 2|(3+4)|1]^{3}}s_{134}[14]^{2}[16]\langle 25\rangle\langle 43\rangle\langle 21\rangle \\ &+ \frac{[14]}{\langle 2|(3+4)|1]^{2}} \Big[\langle 2|(5+6)|2]\langle 13\rangle\langle 5|(3+4)|1]\langle 1|(3+4)|6] \\ &+ \langle 2|(5+6)|2]\langle 13\rangle s_{34}[16]\langle 15\rangle + \langle 1|(3+4)|2]^{2} \frac{[14][16]\langle 25\rangle\langle 34\rangle}{[12]} \\ &+ [14][26]\langle 12\rangle^{2}\langle 34\rangle\langle 5|(3+4)|1] \frac{\langle 1|(3+4)|2]}{\langle 1|(3+4)|1]} \\ &+ 2s_{134}\langle 34\rangle[14][16]\langle 15\rangle\langle 12\rangle \frac{\langle 1|(3+4)|2]}{\langle 1|(3+4)|1]} \Big] \\ &+ \frac{[14]}{\langle 2|(3+4)|1]} \Big[(s_{234} + s_{34})[26]\langle 13\rangle\langle 15\rangle \\ &+ [16]\langle 13\rangle\langle 15\rangle\langle 1|(3+4)|2] - \frac{[14][16]\langle 15\rangle\langle 34\rangle\langle 1|(3+4)|2]^{2}}{[12]\langle 1|(3+4)|1]} \\ &- 2\frac{\langle 34\rangle[34][12]\langle 13\rangle\langle 15\rangle^{2}[65]}{\langle 1|(3+4)|1]} \Big] + \frac{[12][34]\langle 13\rangle^{2}\langle 15\rangle^{2}[65]}{\langle 12\rangle\langle 1|(3+4)|1]} \Big\} (C.44) \end{split}$$

C.8.4 Triangles 4, 5 and 6: $C_0(p_2, p_{34}; m, m, m)$, $C_0(p_1, p_{56}; m, m, m)$ and $C_0(p_2, p_{56}; m, m, m)$

These coefficients may be obtained using symmetries as follows,

$$c_4(1^+, 2^-) = \operatorname{flip}_1 \{ c_3(1^-, 2^+) \} ,$$
 (C.45)

$$c_5(1^-, 2^+) = \text{flip}_2 \{ c_3(1^-, 2^+) \} ,$$
 (C.46)

$$c_6(1^+, 2^-) = \text{flip}_3\left\{c_3(1^-, 2^+)\right\}, \qquad (C.47)$$

Note that the standard helicity choice for c_4 and c_6 can be recovered by applying the flip operation defined in eq. (B.1).

C.9 $(1^-, 2^+)$ bubbles

C.9.1 Bubble 1: $B_0(p_{12}; m, m)$

The coefficients for this bubble are obtained by exploiting the cancellation of ultraviolet poles expressed in eq. (C.5),

$$b_1^{(0)}(1^-, 2^+) = -b_2^{(0)}(1^-, 2^+) - b_3^{(0)}(1^-, 2^+) - b_4^{(0)}(1^-, 2^+) - b_5^{(0)}(1^-, 2^+).$$
(C.48)

C.9.2 Bubble 2: $B_0(p_{34}; m, m)$

$$\begin{split} b_2^{(0)}(1^-,2^+) &= -\frac{\langle 43\rangle\langle 15\rangle^2[14]^2s_{34}}{(s_{13}+s_{14})^2\langle 65\rangle\langle 2|(3+4)|1|^2} - \frac{[43][26]^2\langle 23\rangle^2s_{34}}{(s_{23}+s_{24})^2[65]\langle 2|(3+4)|1|^2} \\ &-2\frac{\langle 32\rangle[14]s_{34}}{s_{56}\langle 2|(3+4)|1]^3(s_{13}+s_{14})(s_{23}+s_{24})} \Big[\langle 56\rangle[26]\langle 1|(3+4)|6]\langle 2|(3+4)|1| \\ &+s_{34}\left(\langle 25\rangle[16]\langle 1|(3+4)|2] - \langle 15\rangle[26]\langle 2|(3+4)|1| \right] \\ &-\langle 15\rangle[56]\langle 5|(3+4)|2]\langle 2|(3+4)|1| \Big] \\ &+ \frac{1}{\Delta_3^2} \Big[2\frac{(s_{134}-s_{234})\langle 1|(3+4)|2|}{s_{56}\langle 2|(3+4)|1|} \Big(\frac{s_{234}[14][16]\langle 23\rangle\langle 25\rangle}{\langle 2|(3+4)|1|^2} + \frac{s_{234}[14]\langle 15\rangle\langle 3|(2+5)|6|}{\langle 1|(3+4)|2]\langle 2|(3+4)|1|} \\ &+ \frac{1}{\Delta_3} \Big[2\frac{(s_{134}-s_{234})\langle 1|(3+4)|2|}{s_{56}\langle 2|(3+4)|1|} \Big(\frac{s_{234}[14][16]\langle 23\rangle\langle 25\rangle}{\langle 2|(3+4)|1|^2} + \frac{s_{234}[14]\langle 15\rangle\langle 3|(2+5)|6|}{\langle 1|(3+4)|2]\langle 2|(3+4)|1|} \\ &+ \frac{[46]\langle 25\rangle\langle 3|(2+4)|1|}{\langle 2|(3+4)|1|} - \frac{s_{134}\langle 23\rangle\langle 25\rangle[14][16]}{\langle 2|(3+4)|1|^2} - \frac{s_{134}\langle 23\rangle[26]\langle 5|(1+6)|4|}{\langle 1|(3+4)|2]\langle 2|(3+4)|1|} \\ &- \frac{\langle 35\rangle[16]\langle 2|(1+3)|4|}{\langle 2|(3+4)|1|} \Big) \\ &- 8\frac{\langle 15\rangle\langle 25\rangle[14]^2\langle 34\rangle\langle 1|(3+4)|2|}{\langle 2|(3+4)|1|^2} - 8\frac{\langle 23\rangle^2|34|26][16]\langle 1|(3+4)|2|}{\langle 2|(3+4)|1|^2} \\ &+ 2\frac{\langle 34\rangle\langle 15\rangle[41][46](s_{234}-s_{134})}{\langle 2|(3+4)|1|^2} + 2\frac{\langle 32\rangle\langle 35\rangle[34][26](s_{234}-s_{134})}{\langle 2|(3+4)|1|^2} \\ &+ 2\frac{\langle 34\rangle\langle 15\rangle[46]s_{34\delta}\delta_{34,12,56}}{\langle 2|(3+4)|1|^2} - \frac{\langle 35\rangle^2|34|\delta_{34,12,56}s_{234}}{\langle 65\rangle\langle 2|(3+4)|1|^2} \\ &- \frac{\langle 34\rangle[46]^2\delta_{34,12,56}s_{134}}{\langle 65\rangle\langle 2|(3+4)|1|^2} + \frac{\langle 35\rangle^2|34|\langle 1|(3+4)|2|}{\langle 65\rangle\langle 2|(3+4)|1|} \\ &+ \frac{\langle 34\rangle[46]^2(1|(3+4)|2]}{\langle 65\rangle\langle 2|(3+4)|1|^2} - 2\frac{\langle 35\rangle[46][65]\langle 1|(3+4)|2]}{\langle 65\rangle\langle 2|(3+4)|1|} \Big] \Big]$$

The kinematic quantities Δ_3 and $\delta_{ij,kl,mn}$ are defined in eq. (B.11).

C.9.3 Bubble 3: $B_0(p_{56}; m, m)$

$$b_3^{(0)}(1^-, 2^+) = \text{flip}_2\left\{b_2^{(0)}(1^-, 2^+)\right\}.$$
 (C.50)

C.9.4 Bubble 4: $B_0(p_{134}; m, m)$

$$b_{4}^{(0)}(1^{-},2^{+}) = 2 \frac{\langle 1|(3+4)|2 \rangle}{\langle 2|(3+4)|1 \rangle^{3}} \frac{\langle 25 \rangle^{2} [14][4|(5+6)(3+4)|1]}{\langle 12 \rangle \langle 56 \rangle [12][34]} \\ + \frac{1}{\langle 2|(3+4)|1 \rangle^{2}} \left[\frac{s_{34} \langle 15 \rangle^{2} \langle 34 \rangle [14]^{2}}{\langle 56 \rangle \langle 1|(3+4)|1 \rangle^{2}} + \frac{s_{56} \langle 25 \rangle^{2} [24]^{2} [56]}{[34] \langle 2|(5+6)|2]^{2}} \\ - 2 \frac{s_{34} \langle 15 \rangle^{2} \langle 23 \rangle [14]}{\langle 12 \rangle \langle 56 \rangle \langle 1|(3+4)|1 \rangle} - 2 \frac{s_{56} \langle 25 \rangle [16][24]^{2}}{[12][34] \langle 2|(5+6)|2]} \\ + 2 \frac{\langle 15 \rangle \langle 25 \rangle [14] [2|(3+4)(5+6)|4]}{\langle 12 \rangle [12][34] \langle 56 \rangle} - \frac{\langle 5|(2+3)|4|^{2}}{\langle 56 \rangle [34]} \right]$$
(C.51)

C.9.5 Bubble 5: $B_0(p_{234}; m, m)$

$$b_5^{(0)}(1^+, 2^-) = \text{flip}_1\left\{b_4^{(0)}(1^-, 2^+)\right\}$$
 (C.52)

Note that the standard helicity choice can be recovered by applying the flip operation defined in eq. (B.1).

C.10 $(1^-, 2^+)$ rational terms

$$R(1^{-},2^{+}) = \left[\frac{\langle 2\,3\rangle^{2}[2\,6]^{2}[3\,4]}{[5\,6](s_{23}+s_{24})} + \frac{\langle 1\,5\rangle^{2}[1\,4]^{2}\langle 3\,4\rangle}{\langle 5\,6\rangle(s_{13}+s_{14})} + \frac{\langle 2\,5\rangle^{2}[2\,4]^{2}[5\,6]}{[3\,4](s_{25}+s_{26})} + \frac{\langle 1\,3\rangle^{2}[1\,6]^{2}\langle 5\,6\rangle}{\langle 3\,4\rangle(s_{15}+s_{16})} - \frac{\langle 3|(1+4)|6]^{2}}{\langle 3\,4\rangle[5\,6]} - \frac{\langle 5|(2+3)|4]^{2}}{[3\,4]\langle 5\,6\rangle} - 2\langle 3\,5\rangle[4\,6] \right] \frac{1}{\langle 2|(3+4)|1]^{2}}$$
(C.53)
$$-\frac{1}{\Delta_{3}}\frac{\langle 1|(3+4)|2]}{\langle 2|(3+4)|1]} \left(4\langle 3\,5\rangle[4\,6] + (s_{12}-s_{34}-s_{56})(\frac{\langle 3\,5\rangle^{2}}{\langle 3\,4\rangle\langle 5\,6\rangle} + \frac{[4\,6]^{2}}{[3\,4][5\,6]}) \right)$$

D Numerical results for coefficients

In this appendix we present numerical values for the coefficients computed in appendix B, C, evaluated at a particular phase space point. The chosen point corresponds to,

Note that all momenta are massless, $p_i^2 = 0$ and momentum conservation is represented by, $p_1+p_2+p_3+p_4+p_5+p_6 = 0$ so that the energies of p_1 and p_2 are negative. Results for the coefficients appearing in the amplitudes $A(1^+, 2^+, 3^-, 4^+, 5^-, 6^+)$ and $A(1^-, 2^+, 3^-, 4^+, 5^-, 6^+)$ are shown in table 7.

In summary we give the value of the reduced matrix elements at our standard point eq. (D.1) and for a quark of mass m = 0.4255266775 running in the loop. We find for the LR combination,

$$A(1^+, 2^+, 3^-, 4^+, 5^-, 6^+) = -0.3327734872 \times 10^{-1} + 0.5996051030 \times 10^{-2} i$$

$$A(1^-, 2^+, 3^-, 4^+, 5^-, 6^+) = +0.1157034544 - 0.7783407466 \times 10^{-1} i$$
(D.2)

We find for the LL combination using the coefficients given in eq. (7),

$$A(1^+, 2^+, 3^-, 4^+, 5^-, 6^+) = -0.2809004251 \times 10^{-1} + 0.1111561241 i$$
$$A(1^-, 2^+, 3^-, 4^+, 5^-, 6^+) = -0.1213182997 \times 10^{-1} - 0.2215976019 \times 10^{-1} i \quad (D.3)$$

	$(1^+, 2^+)$	$(1^-, 2^+)$
$d_2^{d=6}$	0	$-0.1629463101 \times 10^{1} - 0.1341162858 \times 10^{2}i$
$d_3^{d=6}$	0	$+0.1962361656\times 10^1 + 0.1557616902\times 10^1 i$
$d_1^{(0)}$	$+0.6333405849 \times 10^{-1} + 0.1226578399i$	0
$ \begin{matrix} \vec{d}_{1}^{(0)} \\ \vec{d}_{1}^{(2)} \end{matrix} $	$-0.4596242026\times 10^{-1} + 0.8702498187\times 10^{-1}i$	$-0.2581442463 + 0.1155542839 \times 10^{1}i$
$d_1^{(4)}$	$+0.1928295436 - 0.7588372864 \times 10^{-1}i$	-0.1682541178 - 0.1209633209i
$d_2^{(0)}$	0	0
$d_2^{(2)}$	$-0.4441112592 \times 10^{1} + 0.9753053731 \times 10^{1}i$	$-0.3067119777 \times 10^2 - 0.1290256006 \times 10^2 i$
$d_2^{(4)}$	$+0.1928295436 - 0.7588372864 \times 10^{-1}i$	-0.1682541178 - 0.1209633209i
$d_3^{(0)}$	0	0
$d_3^{(2)}$	+0.8583748171 - 0.8394523120i	$-0.1354800014 \times 10^{-1} + 0.1143682787 \times 10^{1}i$
$\begin{matrix} d_2^{(0)} \\ d_2^{(2)} \\ d_2^{(2)} \\ d_3^{(0)} \\ d_3^{(2)} \\ d_3^{(2)} \\ d_3^{(4)} \\ d_3^{(0)} \\ c_1^{(0)} \end{matrix}$	$+0.1928295436 - 0.7588372864 \times 10^{-1}i$	$-0.1836679557 + 0.9595652764 \times 10^{-1}i$
$c_1^{(0)}$	0	0
$c_1^{(2)}$	+0.3361485887 + 0.6802422581 i	$-0.1121703089 \times 10^1 + 0.2624217171i$
$c_{2}^{(0)}$	0	+0.7348718900 - 0.1313014150i
$c_2^{(2)}$	$-0.2538256662 + 0.9988738044 \times 10^{-1}i$	-0.9366786568 - 0.1462703615i
$c_{3}^{(0)}$	$+0.3507990156\times10^{-1}+0.6793856342\times10^{-1}i$	0
$\begin{array}{c} c_2^{(0)} \\ c_2^{(2)} \\ c_2^{(2)} \\ c_3^{(0)} \\ c_3^{(2)} \\ c_4^{(0)} \end{array}$	+0.1039551379 - 0.2479536910i	$+0.1146266565\times 10^{1}+0.2249571672\times 10^{-1}i$
$c_4^{(0)}$	$+0.1121717915\times10^{-1}-0.2172409281\times10^{-1}i$	0
$\begin{array}{c} c_{4}^{(2)} \\ c_{4}^{(2)} \\ c_{5}^{(0)} \\ c_{5}^{(2)} \\ c_{5}^{(2)} \end{array}$	$-0.5458186613\times 10^{-1} - 0.3857256335\times 10^{-1}i$	$+0.7117245915\times10^{-1}+0.5536768984\times10^{-2}i$
$c_{5}^{(0)}$	$+0.1353203319\times10^{-1}+0.2620722562\times10^{-1}i$	0
$c_{5}^{(2)}$	$-0.7832350223 \times 10^{-1} + 0.2515373110 \times 10^{-1}i$	$-0.2736896597 \times 10^{-1} + 0.2057525425 \times 10^{-1}i$
$c_{6}^{(0)}$	$+0.3739475560\times10^{-1}-0.7242169624\times10^{-1}i$	0
$c_{6}^{(2)}$	+0.1737216593+0.4034138715i	$+0.9275509368 - 0.1094743189 \times 10^{1}i$
b_1	0	+0.2169627135 + 0.6541598060i
b_2	$+0.3181092629 \times 10^{-2} + 0.2424812667 \times 10^{-1}i$	
b_3	$+0.7631131534 \times 10^{-2} + 0.1018659988 \times 10^{-1}i$	
b_4	$+0.6583925572 \times 10^{-2} - 0.1993931235 \times 10^{-1}i$	
b_5		$-0.2293852032 \times 10^{-1} - 0.3070700563 \times 10^{-1}i$
R	$+0.1713240385 \times 10^{-1} + 0.1341860496i$	$+0.6830612977 \times 10^{-1} + 0.9213040514 \times 10^{-1}i$

Table 7. Numerical values of coefficients appearing in the amplitudes $A(1^+, 2^+, 3^-, 4^+, 5^-, 6^+)$ and $A(1^-, 2^+, 3^-, 4^+, 5^-, 6^+)$, evaluated at the phase space point given in eq. (D.1).

Spinor products are defined by,

$$\langle p q \rangle = \sqrt{p^- q^+} e^{i\varphi_p} - \sqrt{p^+ q^-} e^{i\varphi_q},$$

$$[p q] = \sqrt{p^+ q^-} e^{-i\varphi_q} - \sqrt{p^- q^+} e^{-i\varphi_p}$$
(D.4)

where,

$$e^{\pm i\varphi_p} \equiv \frac{p^1 \pm ip^2}{\sqrt{(p^1)^2 + (p^2)^2}} = \frac{p^1 \pm ip^2}{\sqrt{p^+p^-}}, \qquad p^\pm = p^0 \pm p^3.$$
 (D.5)

Open Access. This article is distributed under the terms of the Creative Commons Attribution License (CC-BY 4.0), which permits any use, distribution and reproduction in any medium, provided the original author(s) and source are credited.

References

- ATLAS collaboration, Observation of a new particle in the search for the Standard Model Higgs boson with the ATLAS detector at the LHC, Phys. Lett. B 716 (2012) 1
 [arXiv:1207.7214] [INSPIRE].
- [2] CMS collaboration, Observation of a new boson at a mass of 125 GeV with the CMS experiment at the LHC, Phys. Lett. B 716 (2012) 30 [arXiv:1207.7235] [INSPIRE].
- [3] ATLAS collaboration, Combined measurements of the mass and signal strength of the Higgs-like boson with the ATLAS detector using up to 25 fb⁻¹ of proton-proton collision data, ATLAS-COM-CONF-2013-025, 2013.
- [4] CMS collaboration, Study of the Mass and Spin-Parity of the Higgs Boson Candidate Via Its Decays to Z Boson Pairs, Phys. Rev. Lett. 110 (2013) 081803 [arXiv:1212.6639] [INSPIRE].
- [5] ATLAS collaboration, Evidence for the spin-0 nature of the Higgs boson using ATLAS data, Phys. Lett. B 726 (2013) 120 [arXiv:1307.1432] [INSPIRE].
- [6] ATLAS collaboration, Measurements of Higgs boson production and couplings in diboson final states with the ATLAS detector at the LHC, Phys. Lett. B 726 (2013) 88
 [arXiv:1307.1427] [INSPIRE].
- [7] CMS collaboration, Combination of standard model Higgs boson searches and measurements of the properties of the new boson with a mass near 125 GeV, CMS-PAS-HIG-13-005.
- [8] F. Caola and K. Melnikov, Constraining the Higgs boson width with ZZ production at the LHC, Phys. Rev. D 88 (2013) 054024 [arXiv:1307.4935] [INSPIRE].
- [9] N. Kauer and G. Passarino, Inadequacy of zero-width approximation for a light Higgs boson signal, JHEP 08 (2012) 116 [arXiv:1206.4803] [INSPIRE].
- [10] L.J. Dixon and M.S. Siu, Resonance continuum interference in the diphoton Higgs signal at the LHC, Phys. Rev. Lett. 90 (2003) 252001 [hep-ph/0302233] [INSPIRE].
- [11] S.P. Martin, Shift in the LHC Higgs diphoton mass peak from interference with background, Phys. Rev. D 86 (2012) 073016 [arXiv:1208.1533] [INSPIRE].
- [12] S.P. Martin, Interference of Higgs diphoton signal and background in production with a jet at the LHC, Phys. Rev. D 88 (2013) 013004 [arXiv:1303.3342] [INSPIRE].
- [13] L.J. Dixon and Y. Li, Bounding the Higgs Boson Width Through Interferometry, Phys. Rev. Lett. 111 (2013) 111802 [arXiv:1305.3854] [INSPIRE].
- B.A. Dobrescu and J.D. Lykken, Coupling spans of the Higgs-like boson, JHEP 02 (2013)
 073 [arXiv:1210.3342] [INSPIRE].
- [15] T. Melia, P. Nason, R. Rontsch and G. Zanderighi, W⁺W⁻, WZ and ZZ production in the POWHEG BOX, JHEP 11 (2011) 078 [arXiv:1107.5051] [INSPIRE].
- [16] G. Passarino and M.J.G. Veltman, One Loop Corrections for e^+e^- annihilation into $\mu^+\mu^$ in the Weinberg Model, Nucl. Phys. B 160 (1979) 151 [INSPIRE].
- [17] CMS collaboration, Search for a Higgs boson in the decay channel $H \to ZZ^{(*)} \to q\bar{q}\ell^-\ell^+$ in pp collisions at $\sqrt{s} = 7$ TeV, JHEP **04** (2012) 036 [arXiv:1202.1416] [INSPIRE].
- [18] J.S. Gainer, J. Lykken, K.T. Matchev, S. Mrenna and M. Park, The Matrix Element Method: Past, Present and Future, arXiv:1307.3546 [INSPIRE].

- [19] J.M. Campbell, W.T. Giele and C. Williams, The Matrix Element Method at Next-to-Leading Order, JHEP 11 (2012) 043 [arXiv:1204.4424] [INSPIRE].
- [20] H.M. Georgi, S.L. Glashow, M.E. Machacek and D.V. Nanopoulos, *Higgs Bosons from Two Gluon Annihilation in Proton Proton Collisions*, *Phys. Rev. Lett.* 40 (1978) 692 [INSPIRE].
- [21] J. Ohnemus and J.F. Owens, An Order- α_s calculation of hadronic ZZ production, Phys. Rev. **D** 43 (1991) 3626 [INSPIRE].
- [22] B. Mele, P. Nason and G. Ridolfi, QCD radiative corrections to Z boson pair production in hadronic collisions, Nucl. Phys. B 357 (1991) 409 [INSPIRE].
- [23] L.J. Dixon, Z. Kunszt and A. Signer, Helicity amplitudes for O(α_s) production of W⁺W⁻, W[±]Z, ZZ, W[±]γ, or Zγ pairs at hadron colliders, Nucl. Phys. B 531 (1998) 3
 [hep-ph/9803250] [INSPIRE].
- [24] L.J. Dixon, Z. Kunszt and A. Signer, Vector boson pair production in hadronic collisions at order α_s : Lepton correlations and anomalous couplings, Phys. Rev. D 60 (1999) 114037 [hep-ph/9907305] [INSPIRE].
- [25] J.M. Campbell and R.K. Ellis, An Update on vector boson pair production at hadron colliders, Phys. Rev. D 60 (1999) 113006 [hep-ph/9905386] [INSPIRE].
- [26] J.M. Campbell, R.K. Ellis and C. Williams, Vector boson pair production at the LHC, JHEP 07 (2011) 018 [arXiv:1105.0020] [INSPIRE].
- [27] E.W.N. Glover and J.J. van der Bij, Z Boson pair production via gluon fusion, Nucl. Phys. B 321 (1989) 561 [INSPIRE].
- [28] T. Matsuura and J.J. van der Bij, Characteristics of leptonic signals for Z boson pairs at hadron colliders, Z. Phys. C 51 (1991) 259 [INSPIRE].
- [29] C. Zecher, T. Matsuura and J.J. van der Bij, Leptonic signals from off-shell Z boson pairs at hadron colliders, Z. Phys. C 64 (1994) 219 [hep-ph/9404295] [INSPIRE].
- [30] T. Binoth, N. Kauer and P. Mertsch, *Gluon-induced QCD corrections to pp \rightarrow ZZ \rightarrow l\bar{l}l'\bar{l}',* arXiv:0807.0024 [INSPIRE].
- [31] N. Kauer, Interference effects for $H \to WW/ZZ \to \ell \bar{\nu}_{\ell} \bar{\ell} \nu_{\ell}$ searches in gluon fusion at the LHC, JHEP 12 (2013) 082 [arXiv:1310.7011] [INSPIRE].
- [32] N. Kauer, Signal-background interference in $gg \to H \to VV$, PoS(RADCOR2011)027 [arXiv:1201.1667] [INSPIRE].
- [33] Z. Bern, L.J. Dixon and D.A. Kosower, One loop amplitudes for e⁺e⁻ to four partons, Nucl. Phys. B 513 (1998) 3 [hep-ph/9708239] [INSPIRE].
- [34] J.M. Campbell, R.K. Ellis and C. Williams, Gluon-Gluon Contributions to W+ W-Production and Higgs Interference Effects, JHEP 10 (2011) 005 [arXiv:1107.5569] [INSPIRE].
- [35] R. Britto, F. Cachazo and B. Feng, Generalized unitarity and one-loop amplitudes in N = 4 super-Yang-Mills, Nucl. Phys. B 725 (2005) 275 [hep-th/0412103] [INSPIRE].
- [36] S.D. Badger, Direct Extraction Of One Loop Rational Terms, JHEP 01 (2009) 049
 [arXiv:0806.4600] [INSPIRE].
- [37] D. Forde, Direct extraction of one-loop integral coefficients, Phys. Rev. D 75 (2007) 125019
 [arXiv:0704.1835] [INSPIRE].

- [38] CMS collaboration, Properties of the Higgs-like boson in the decay H to ZZ to 4l in pp collisions at sqrt s =7 and 8 TeV, CMS-PAS-HIG-13-002.
- [39] A.D. Martin, W.J. Stirling, R.S. Thorne and G. Watt, Parton distributions for the LHC, Eur. Phys. J. C 63 (2009) 189 [arXiv:0901.0002] [INSPIRE].
- [40] T. Binoth, T. Gleisberg, S. Karg, N. Kauer and G. Sanguinetti, NLO QCD corrections to ZZ+ jet production at hadron colliders, Phys. Lett. B 683 (2010) 154 [arXiv:0911.3181]
 [INSPIRE].
- [41] J. Pumplin, D.R. Stump, J. Huston, H.L. Lai, P.M. Nadolsky et al., New generation of parton distributions with uncertainties from global QCD analysis, JHEP 07 (2002) 012 [hep-ph/0201195] [INSPIRE].
- [42] T. Sjöstrand, S. Mrenna and P.Z. Skands, PYTHIA 6.4 Physics and Manual, JHEP 05 (2006) 026 [hep-ph/0603175] [INSPIRE].
- [43] R. Harlander and P. Kant, Higgs production and decay: Analytic results at next-to-leading order QCD, JHEP 12 (2005) 015 [hep-ph/0509189] [INSPIRE].
- [44] C. Anastasiou, S. Beerli, S. Bucherer, A. Daleo and Z. Kunszt, Two-loop amplitudes and master integrals for the production of a Higgs boson via a massive quark and a scalar-quark loop, JHEP 01 (2007) 082 [hep-ph/0611236] [INSPIRE].
- [45] C. Anastasiou, S. Bucherer and Z. Kunszt, HPro: A NLO Monte-Carlo for Higgs production via gluon fusion with finite heavy quark masses, JHEP 10 (2009) 068 [arXiv:0907.2362]
 [INSPIRE].
- [46] F. Campanario, Q. Li, M. Rauch and M. Spira, ZZ+jet production via gluon fusion at the LHC, JHEP 06 (2013) 069 [arXiv:1211.5429] [INSPIRE].
- [47] G.J. van Oldenborgh and J.A.M. Vermaseren, New Algorithms for One Loop Integrals, Z. Phys. C 46 (1990) 425 [INSPIRE].
- [48] G.J. van Oldenborgh, FF: A Package to evaluate one loop Feynman diagrams, Comput. Phys. Commun. 66 (1991) 1 [INSPIRE].
- [49] R.K. Ellis and G. Zanderighi, Scalar one-loop integrals for QCD, JHEP 02 (2008) 002 [arXiv:0712.1851] [INSPIRE].