Comparison of different Stackelberg solutions in a deterministic dynamic pollution control

Thomas Vallée *†

March 4, 1998

Abstract

We study different dynamic Stackelberg solutions within a pollution control problem framework. This study is made under the assumption of different information structures, mainly we assume open-loop, feedback and closed-loop structures of information. Some of the numerical results may appear counterintuitive. Hence, there exists some situations where the time consistent solution is optimal in comparison of the time inconsistent one. Moreover, the perfect discretionary solution is advantageous for everyone then to stay committed to the initial one.

Keywords: Time consistency, Dynamic Stackelberg game, Pollution control **JEL Codes:** C7

1 Introduction

When a firm pollutes while producing, this flow of pollution will negatively affect other economic agents. If the firm is not liable to directly compensate these agents for the nuisances it causes, the production and the associated pollution levels optimal for the firm will not be optimal for society as a whole. One of the main problems in environmental economics is to find ways for a regulator to force such a firm to make socially optimal decisions, for example, through a proper use of taxes.

The problem has been extensively treated for the static case (see for example [10]). However, regulatory taxes have both short and long term consequences on the social welfare and on the firm's behavior. Taking these properly into account makes an explicitly dynamic analysis imperative. As noted by Batabyal [5], among others, a natural way to conduct such an analysis is to model the interaction between the regulator and

^{*}The paper was writing when the author was visiting scholar at the Decision and Control Laboratory, University of Illinois at Urbana-Champaign and has benefited of helpful technical comments made by Prof. Tamer Başar.

[†]LEN-C3E, Economics Department, University of Nantes, France. vallee@sc-eco.univ-nantes.fr

the firm as a dynamic Stackelberg game with the regulator as the leader.

Depending on the information structure many dynamic Stackelberg solutions do exist. In this paper, using a discrete time dynamic model of pollution control, we derive three of them, that is the open-loop, feedback and global (closed-loop) Stackelberg solutions and compare them. As simple as may seem the model, the derivation of the different dynamic Stackelberg solutions are not straightforward.

It is well-know, since the seminal works of Kydland and Prescott [8], and Barro and Gordon [2, 3], that open-loop Stackelberg solutions are time inconsistent. From this literature, two others conclusions have been generally admitted. First, the discretionary solution is worst for the follower than the open-loop one with commitment. Second, the time consistent solution is suboptimal. Using numerical simulations, we show that those two conclusions do not hold.

The plan of the paper is as follows. In the next section we define the pollution control model. Then in section 3, we derive the different dynamic Stackelberg solutions depending on the information's structure facing each player in the following order: first the open-loop one, second the feedback one, and third the global Stackelberg solution (that is a closed-loop structure of information). In section 4, before concluding, using two numerical simulations, we compare these solutions.

2 The pollution control

2.1 The general model

We consider a discrete time version of the continuous time model of pollution suggested by Batabyal [5]. There are two players: the regulator (the leader, R) and a monopolist (the follower, F). The planning horizon is T periods, with $T \leq 20$. There is no discounting. The goal of the monopolist is to maximize its cumulated profits over the T periods with respect to its choice of output. In each period t, the monopolist's revenue is given by $P(q_t)q_t$, where q_t is its output in period t, and where $P(q_t)$ is the inverse demand curves it faces.

Following Batabyal [5], the monopolist is facing three kinds of costs associated with q_t . First, a production cost wq_t that is assumed to be proportional to the output. Second, the tax paid to the regulator $\tau_t q_t$. And third, a cost $c(x_t)q_t$ that depends on the current stock of pollution, x_t . This last cost reflects the fact that the production efficiency decreases as the environment becomes more polluted. It may be or not internalized by the firm.

The monopolist's optimization problem is thus given by

$$J^F = \sum_{t=1}^T P(q_t)q_t - wq_t - \tau_t q_t - c(x_t)q_t \to \{q_t\}_{t \in [1,T]} \max$$
(2.1.1)

We assume that $P'(q_t) < 0$ and $P''(q_t) \ge 0$, and that $c'(x_t) > 0$, $c''(x_t) < 0$ and c(0) = 0. Furthermore, we assume w > 0.

The regulator attempts to maximize, through its choice of tax rates, its cumulated payoff. Again, following Batabyal [5] this payoff depends on three components. First, a function $B(q_t)$ that represents a social benefit when tithe firm produces at the level q_t . Second, a function $D(x_t)$ which measures the damage from pollution. And finally the amount of money given by the tax $\tau_t q_t$. So, the cumulated regulator's payoff is

$$J^{R} = \sum_{t=1}^{T} B(q_{t}) + \tau_{t} q_{t} - D(x_{t})$$
(2.1.2)

We assume that B(.) and D(.) are respectively at least C^2 and C^1 functions. Furthermore, $[B'(q_t) > 0, B''(q_T) < 0, D'(x_t) > 0$ and $D''(x_t) > 0$, that is the social costs of pollution are increasing in the pollution stock at an ever increasing rate. The strict concavity of $B(q_t) + \tau_t q_t$ is needed in order to insure the existence and uniqueness of a solution.

Finally, we suppose that x_t evolves according to

$$x_{t+1} = f(q_t, x_t) \tag{2.1.3}$$

with x_1 given, and where $f(q_t)$ is a differentiable function, with $f'(q_t) > 0$ and $f''(q_t) > 0$. We also have $f'(x_t) > 0$ and $f''(x_t) > 0$. Hence, the pollution stock in t + 1 is increasing in the pollution stock and in the firm's output in t.

For the purpose of the paper, we more specifically assume¹:

$$P(q_t) \equiv a - bq_t, \tag{2.1.4}$$

$$c(x_t) \equiv \alpha x_t, \tag{2.1.5}$$

$$B(q_t) \equiv \gamma q_t - \frac{q_t^2}{2}, \qquad (2.1.6)$$

$$D(x_t) \equiv \frac{\delta x_t^2}{2},\tag{2.1.7}$$

$$x_{t+1} \equiv \beta q_t + \tilde{\beta} x_t. \tag{2.1.8}$$

where the coefficients $a, b, \alpha, \gamma, \beta$ and $\tilde{\beta}$ are supposed to be strictly positive and with $\beta < 1$ and $\tilde{\beta} < 1$. The functional forms, as well as the hypotheses made earlier on the different derivatives, are standard in economic theory and will not be further justified here. The assumption $\tilde{\beta} < 1$ captures the fact that there is a natural resorption of the current pollution stock, at the rate $(1 - \tilde{\beta})$.

We may now derive the different dynamic Stackelberg solutions.

¹Some others specifications are possible, see Batabyal [4, 5]

3 The different solutions

We assume that there is no uncertainty and that the regulator knows perfectly the different parameters of the monopolist's profits, even his cost. Furthermore, the regulator, our leader, is strong enough to force the monopole to take as given the level of taxation.

3.1 The open-loop Stackelberg solution

This solution was first introduced by Simaan and Cruz [12, 11] (for a more detail on it, see Başar and Olsder [1]). To achieve the solution, the following steps are required. First, for any fixed action of the leader τ_t , the reaction function of the follower is derived by maximizing the firm's payoff under the state constraint (2.1.3). Then, integrating this reaction function into the leader's payoff and minimizing again under the state constraint, gives the optimal action of the leader which induces an optimal action for the follower. As noticed by Simaan and Cruz [11], latter by Kydland [7] and popularized by Kydland and Prescott [8], this solution is time inconsistent.

Let the time interval be [1, T]. For any fixed $\tau_t, t \in [1, T]$ the firm solves

$$\arg \max_{q_t \in \Re^*} \sum_{t=1}^T (a - bq_t) q_t - wq_t - \tau_t q_t - \alpha x_t q_t$$
(3.1.1)

subject to

$$x_{t+1} = \beta q_t + \tilde{\beta} x_t \tag{3.1.2}$$

Define the firm's Hamiltonian as $H^F(q_t, x_t, p_{t+1}^F) \equiv J_t^F + p_{t+1}^F(\beta q_t + \tilde{\beta} x_t)$. Then using the first order conditions for a maximization of this Hamiltonian, one may get after some algebras

$$q = \frac{a - w - \tau_t - \alpha x_t + \beta p_{t+1}^F}{2b}$$
(3.1.3)

$$x_{t+1} = \frac{\beta(a - w - \tau_t - \alpha x_t + \beta p_{t+1}^F)}{2b} + \tilde{\beta} x_t \tag{3.1.4}$$

$$p_{t+1}^{F} = \frac{-\alpha(a - w - \tau_t - \alpha x_t)}{2b} + (\tilde{\beta} - \frac{\alpha\beta}{2b})p_{t+1}^{F}$$
(3.1.5)

with initial and final condition $p_{T+1}^F = 0$ and x_1 given. The stock of pollution at the period T + 1, x_{T+1} is free. One reason to let it free is that the regulator may not know what is or not an acceptable final level of pollution.

This above set of equations defines the reaction function of the monopole (follower) to any announced tax path. Integration of (3.1.3) into J_t^L , we may solve the regulator's problem by defining the following Hamiltonian:

$$H^{R}(\tau_{t}, p_{t+1}^{L}, p_{t+1}^{F}, x_{t}, \mu_{t}) \equiv \frac{(\gamma + \tau_{t})(a - w - \tau_{t} - \alpha x_{t} + \beta p_{t+1}^{F})}{2b} - \frac{1}{2}(\frac{a - w - \tau_{t} - \alpha x_{t} + \beta p_{t+1}^{F}}{2b})^{2} - \frac{\delta x_{t}^{2}}{2} + p_{t+1}^{R}(\frac{\beta(a - w - \tau_{t} - \alpha x_{t} + \beta p_{t+1}^{F})}{2b} + \tilde{\beta}x_{t}) + \mu_{t}(\frac{-\alpha(a - w - \tau_{t} - \alpha x_{t})}{2b} + (\tilde{\beta} - \frac{\alpha\beta}{2b})p_{t+1}^{F})$$
(3.1.6)

Then we know from Başar and Olsder [1] that the open-loop Stackelberg solution is given by the resolution of the following first-order conditions:

$$\frac{\partial H_t^R}{\partial \tau_t} = \frac{-\gamma - \tau_t - \beta p_{t+1}^R + \alpha \mu_t}{2b} + \frac{(a - w - \tau_t - \alpha x_t + \beta p_{t+1}^F)(1 + 2b)}{4b^2} = 0$$
(3.1.7)

$$x_{t+1} = \frac{\partial H_t^R}{\partial p_{t+1}^L} = \frac{\beta(a - w - \tau_t - \alpha x_t + \beta p_{t+1}^F)}{2b} + \tilde{\beta} x_t$$
(3.1.8)

$$p_t^R = \frac{\partial H_t^R}{\partial x_t} = \frac{p_{t+1}^R (2b\tilde{\beta} - \alpha\beta) - \alpha(\gamma + \tau_t) + \alpha^2 \mu_t}{2b} + \frac{\alpha(a - w - \tau_t - \alpha x_t + \beta p_{t+1}^F)}{4b^2} - \delta x_t,$$
(3.1.9)

$$p_t^F = \frac{\partial H_t^R}{\partial \mu_t} = \frac{-\alpha(a - w - \tau_t - \alpha x_t)}{2b} + (\tilde{\beta} - \frac{\alpha \beta}{2b})p_{t+1}^F$$
(3.1.10)

$$\mu_{t+1} = \frac{\partial H_t^R}{\partial p_{t+1}^F} = \frac{(\gamma + \tau_t)\beta + (2b\tilde{\beta} - \alpha\beta)\mu_t}{2b} + \frac{\beta(\beta p_{t+1}^R - 2b(a - w - \tau_t - \alpha x_t + \beta p_{t+1}^F))}{2b}$$
(3.1.11)

with
$$x_0$$
 given, and $\mu_1 = 0$ (3.1.12)

The boundary condition $\mu_1 = 0$ is directly related to $p_{T+1}^F = 0$. Furthermore, we have $p_{T+1}^R = 0$. As known, the open-loop Stackelberg solution is time inconsistent, since a reoptimization latter in time, at period k for example, will give again to set $\mu_k = 0$ although initially calculated, at period 1, we have $\mu_k \neq 0$.

Anyway, these above necessary conditions, after some algebras and following Medanic [9] give us to solve an augmented discrete Hamiltonian matrix (i.e. with a tracking matrix) of the form:

$$\begin{bmatrix} \tilde{x}_{t+1} \\ \tilde{p}_t \end{bmatrix} = \begin{bmatrix} A & B \\ C & A \end{bmatrix} \begin{bmatrix} \tilde{x}_t \\ \tilde{p}_{t+1} \end{bmatrix} + \begin{bmatrix} D \\ E \end{bmatrix}$$
(3.1.13)

Where A, B, C are some 2×2 matrices, D is a 2×1 matrix and \tilde{x}_t and \tilde{p}_t are some 2×1 vectors defined by:

$$\begin{split} A &\equiv \left[\begin{array}{cc} \tilde{\beta} - \frac{\beta\alpha}{4b+1} & -\frac{\beta\alpha}{4b+1} \\ -\frac{\beta\alpha}{4b+1} & \tilde{\beta} - \frac{\beta\alpha}{4b+1} \end{array} \right], \\ B &\equiv \left[\begin{array}{cc} \frac{\beta^2}{4b+1} & \frac{\beta^2}{4b+1} \\ \frac{\beta^2}{4b+1} & \frac{\beta^2}{4b+1} \end{array} \right], \\ C &\equiv \left[\begin{array}{cc} \frac{\alpha^2}{4b+1} - \delta & \frac{\alpha^2}{4b+1} \\ \frac{\alpha^2}{4b+1} & \frac{\alpha^2}{4b+1} \end{array} \right], \\ D &\equiv \left[\begin{array}{cc} \frac{\beta(a-w+\gamma)}{4b+1} \\ \frac{\beta(a-w+\gamma)}{4b+1} \\ \frac{\beta(a-w+\gamma)}{4b+1} \end{array} \right], \\ E &\equiv \left[\begin{array}{cc} \frac{-\alpha(a-w+\gamma)}{4b+1} \\ -\frac{\alpha(a-w+\gamma)}{4b+1} \\ \frac{-\alpha(a-w+\gamma)}{4b+1} \\ \end{array} \right], \\ \tilde{x}_t &\equiv \left[\begin{array}{cc} x_t \\ \mu_t \end{array} \right], \text{ and } \tilde{p}_{t+1} &\equiv \left[\begin{array}{cc} p_{t+1}^R \\ p_{t+1}^F \\ p_{t+1}^F \end{array} \right] \end{split}$$

3.1.1 Resolution

To solve this tracking problem defined above we use the sweep method (see Bryson and Ho [6]). That is, we assume a linear relation between the costate and the state vectors:

$$\tilde{p}_k = S_k \tilde{x}_k - g_k \tag{3.1.14}$$

Thus, using this into the augmented Hamiltonian matrix we first get an expression for x_{k+1} :

$$\tilde{x}_{k+1} = (I_{2\times 2} - BS_{k+1})^{-1} (A\tilde{x}_k - Bg_{k+1} + D)$$
(3.1.15)

Then using (3.1.15) and (3.1.14) into the definition of p_{k+1} as given by the augmented Hamiltonian matrix, and equating both sides we finally get the difference equations:

$$S_k = C + AS_{k+1}(I_{2\times 2} - BS_{k+1})^{-1}A,$$
(3.1.16)

$$g_k = AS_{k+1}(I_{2\times 2} - BS_{k+1})^{-1}(Bg_{k+1} - D) + Ag_{k+1} - E, \qquad (3.1.17)$$

where the first equation is the so-called Riccati difference equation, and the second one defines a tracking difference equation.

The boundary conditions are:

$$\tilde{x}_1 = \begin{bmatrix} x_1 \\ 0 \end{bmatrix}$$
, and $\tilde{p}_{T+1} = \begin{bmatrix} 0 \\ 0 \end{bmatrix}$. (3.1.18)

And then

$$S_{T+1} = 0_{2 \times 2}$$
, and $g_{T+1} = 0_{2 \times 1}$. (3.1.19)

From the boundary conditions we get

$$S_T = C$$
, and $g_T = E$. (3.1.20)

and so on. Once, the computation off line, backward in time, of the different values of S_k and g_k are made, the values of \tilde{x}_t and \tilde{p}_t follows. From them we get the values of x_t , μ_t , p_t^R and p_t^F , for all $t \in [1, T]$. The optimal open-loop Stackelberg actions are directly given after by (3.1.7) and (3.1.3).

3.1.2 The optimal discretionary open-loop Stackelberg solution

As we said, the open-loop Stackelberg solution is time inconsistent. That is, for any announced sequence of taxation $\{\tau_t^*\}_{t\in[1,T]}$ made at time t = 1, it will not be optimal to continue with this sequence at time t = 2. But rather, the regulator may solve the problem starting at time t = 2 and finishing at t = T in order to find a new announced sequence of taxation $\{\tau_t^{**}\}_{t\in[2,T]}$. But again, this new sequence will be suboptimal at t = 3. And so on until t = T.

Let $\{\tau_t^*\}_i$ be the optimal open-loop sequence of taxation for the problem starting at time t = i and finishing at time t = T. Define $\{\tau_t^*\}_i^1$ as the first component of this sequence (and also unique one for the case where i = T). Then, the optimal discretionary sequence of taxation, realized expost, is $\{\tau_t^{d*}\}_{t\in[1,T]}^1 = (\{\tau_t^*\}_i^1, \{\tau_t^*\}_2^1, ..., \{\tau_t^*\}_{T-1}^1, \{\tau_t^*\}_T^1)$.

In the economic literature, such a discretionary policy is generally assumed to be worst for the follower regardless to the committed strategy that is $\{\tau_t^*\}_1$. As we will see this is not the case. Both players, monopolist and regulator, may gain by using such a discretionary policy. Then the monopole may rationally accept to believe in a sequence of taxation even if he knows that this sequence will be revised tomorrow.

3.2 The feedback solution

To solve the game, under the feedback structure of information assumption, we use the dynamic programming method with appropriate value functions (see Başar and Olsder for more details [1]). Recall that this solution is time consistent by construction.

Let T be the last period of the problem. Then the level of pollution x_{T+1} doesn't mind anymore, since its level is free. The reaction function of the monopolist is directly given by: "arg $\max_{q_T \in \Re} J_T^F$ ". That is:

$$q_T^* = \frac{a - w - \tau_T - \alpha x_T}{2b} \tag{3.2.1}$$

where x_T is a known fixed value. Then the problem facing the regulator is simply given by:

$$\arg\max_{\tau_T \in \Re} B(q_T^*) + \tau_T q_T^* - D(x_T)$$
(3.2.2)

where q_T^* is given by (3.2.1). The maximum is obtained when

$$\tau_T^* = \frac{(1+2b)(a-w-\alpha x_t) - 2b\gamma}{1+4b}$$
(3.2.3)

After some algebras we get, for the last period, some specific definitions for the actions, state and cost functions. Those definitions are generalized by resolving the problem at the period T - 1. The value functions for the period T - 1 to T are defined by

$$V^{F}(T-1,T) = [\arg\max_{q_{T-1}} J_{T-1}^{F}] + J_{T}^{F}, \qquad (3.2.4)$$

$$V^{R}(T-1,T) = [\arg\max_{\tau_{T-1}} J^{R}_{T-1}] + J^{R}_{T}, \qquad (3.2.5)$$

where J_T^F and J_T^R are known.

Using the definition $x_T = \beta q_{T-1} + \tilde{\beta} x_{T-1}$ into J_T^F and maximize the value function for any fixed τ_{T-1} gives an optimal action for the monopole for the period T-1. Integrating this into the value function of the regulator, using again the state equation definition and maximizing over all possible τ_{T-1} , we can write the results in some general specific forms :

$$\tau_t = K_t x_t + k_t, \tag{3.2.6}$$

$$q_t = K_t x_t + k_t, (3.2.7)$$

$$\begin{aligned} q_t &= \Omega_t x_t + \beta \tilde{k}_t, \\ x_{t+1} &= \Omega_t x_t + \beta \tilde{k}_t, \\ &= \theta_{t+1} &= 0 \end{aligned}$$
(3.2.8)

$$J_t^R = P_t x_t^2 + p_t x_t + n_t, (3.2.9)$$

$$J_t^F = \tilde{P}_t x_t^2 + \tilde{p}_t x_t + \tilde{n}_t, \qquad (3.2.10)$$

for all $t \in [1, T]$ and with

$$K_{t} = \frac{-\alpha + 2\alpha(\beta^{2}(P_{t+1} + \tilde{P}_{t+1}) - b) + 2\beta\tilde{\beta}(\tilde{P}_{t+1} - 2b(P_{t+1} - \tilde{P}_{t+1}) - 2\beta^{2}\tilde{P}_{t+1}^{2})}{1 + 4b - 2\beta^{2}(P_{t+1} + 2\tilde{P}_{t+1})},$$
(3.2.11)

$$k_{t} = \frac{-a - 2ab + 2b\gamma + 2b\beta p_{t+1} + 2a\beta^{2}P_{t+1} - \beta\tilde{p}_{t+1}(1 + 2b - 2\beta^{2}P_{t+1})}{-1 - 4b + 2\beta^{2}(P_{t+1} + 2\tilde{P}_{t+1})} + \frac{2\beta^{2}\tilde{P}_{t+1}(a - \gamma - w - \beta p_{t+1} + \beta\tilde{p}_{t+1}) + w - 2bw - 2\beta^{2}wP_{t+1}}{-1 - 4b + 2\beta^{2}(P_{t+1} + 2\tilde{P}_{t+1})}$$

$$(3.2.12)$$

$$\tilde{K}_{t} = \frac{\alpha + 2\beta \tilde{\beta} (P_{t+1} + \tilde{P}_{t+1})}{1 + 4b - 2\beta^{2} (P_{t+1} + 2\tilde{P}_{t+1})},$$
(3.2.13)

$$\tilde{k}_{t} = \frac{1+4b-2\beta^{2}(P_{t+1}+2P_{t+1})}{1+4b-2\beta^{2}(P_{t+1}-\tilde{p}_{t+1})},$$
(3.2.14)

$$\Omega_t = \beta \tilde{K}_t + \tilde{\beta}, \tag{3.2.15}$$

$$P_t = \frac{-\tilde{K}_t^2}{2} + K_t \tilde{K}_t - \frac{\delta}{2},$$
(3.2.16)

$$p_t = \gamma \tilde{K}_t - \tilde{K}_t \tilde{k}_t + K_t \tilde{k}_t + \tilde{K}_t k_t, \qquad (3.2.17)$$

$$n_t = \frac{-k_t^2}{2} + \gamma \tilde{k}_t + k_t \tilde{k}_t, \qquad (3.2.18)$$

$$\tilde{P}_t = -b\tilde{K}_t^2 - \alpha\tilde{K}_t - K_t\tilde{K}_t, \qquad (3.2.19)$$

$$\tilde{p}_t = a\tilde{K}_t - 2b\tilde{K}_t \hat{k}_t - w\tilde{K}_t - \alpha \hat{k}_t - K_t \hat{k}_t - \tilde{K}_t k_t, \qquad (3.2.20)$$

$$\tilde{n}_t = a\tilde{k}_t - b\tilde{k}_t^2 - w\tilde{k}_t - k_t\tilde{k}_t.$$
(3.2.21)

where K_t and \tilde{K}_T may be seen as some (1×1) matrices defined by the appropriate scalar Riccati difference equations (3.2.16) and (3.2.19). The terminal conditions are

$$K_T = \frac{-(1+2b)\alpha x_T}{1+4b},$$
(3.2.22)

$$k_T = \frac{(1+2b)(a-w) - 2b\gamma}{1+4b},$$
(3.2.23)

$$\tilde{K}_T = \frac{-\alpha}{1+4b},\tag{3.2.24}$$

$$\tilde{k_T} = \frac{a - w + \gamma}{1 + 4b}.$$
 (3.2.25)

One must solve off-line the set of equations (3.2.11)-(3.2.21) using the terminal conditions, and then compute on-line the values of τ_t , q_t and x_t .

3.3 The global Stackelberg solution

Here, we assume that the structure of the information is a closed-loop one. That is, the leader has a perfect knowledge of all the past and current values of the state and controls. In such an information structure, the regulator may try to find an incentive strategy such that he can reach his global optimum (i.e. *optimum optimorum*).

This optimum optimorum is assumed to be unique. Then there exists a couple (q_t^*, τ_t^*) , $\forall t \in [1, T]$, such that J_t^R is maximized. Generally, following Başar and Olsder [1], this pair of actions is directly given by " $\max_{\tau,q} J^R(q, \tau)$ ". But this is possible only if $J^R(q, \tau)$ is strictly concave in q and τ and if there is no singularity. But $J^R(q, \tau)$ is singular in τ . Then a direct optimization is not possible.

In order to avoid this singularity, we need to add a constraint on τ or q. Obviously, one should guess that this optimum optimorum will be reach when the profit of the monopole will be zero (i.e. $J^F(\tau, q) = 0$).

Recall that $J_t^F = (a - bq_t)q_t - \tau_t q_t - wq_t - \alpha x_t q_t$. Then to require $J_t^F = 0$ involves that either

$$q_t = 0, \quad \text{or} \quad q_t = \frac{a - w - \alpha x_t - \tau_t}{b}.$$
 (3.3.1)

Logically, $q_t = 0$ is not the good choice and the other one will be chosen.

Let define the Hamiltonian-Lagrangian for the regulator as

$$L_{t}^{R} = J_{t}^{R} + p_{t+1}^{R} (\beta q_{t} + \tilde{\beta} x_{t}) + \lambda_{t} (\frac{a - w - \alpha x_{t} - \tau_{t}}{b} - q_{t})$$
(3.3.2)

Then the maximization problem of the regulator, over τ_t and q_t , give us to solve the following set of first order conditions

$$\frac{\partial L_t^R}{\partial \tau_t} = q_t - \frac{\lambda_t}{b} = 0, \qquad (3.3.3)$$

$$\frac{\partial L_t^R}{\partial q_t} = \gamma - q_t + \tau_t + \beta p_{t+1}^R - \lambda_t = 0, \qquad (3.3.4)$$

$$x_{t+1} = \frac{\partial L_t^R}{\partial p_{t+1}^R} = \beta q_t + \tilde{\beta} x_t, \qquad (3.3.5)$$

$$p_t^R = \frac{\partial L_t^R}{\partial x_t} = -\delta x_t + \tilde{\beta} p_{t+1}^R - \alpha \lambda_t, \qquad (3.3.6)$$

$$\frac{\partial L_t^R}{\partial \lambda_t} = \frac{a - w - \alpha x_t - \tau_t}{b} - q_t = 0.$$
(3.3.7)

After some algebras, we get

$$\lambda_t = \frac{b(a - w + \gamma - \alpha x_t + \beta p_{t+1}^R)}{2b + 1}.$$
(3.3.8)

Using this, the following augmented Hamiltonian system has to be solved

$$\begin{bmatrix} x_{t+1} \\ p_t^R \end{bmatrix} = \begin{bmatrix} \tilde{\beta} - \frac{\alpha\beta}{2b+1} & \frac{\beta^2}{2b+1} \\ -\delta + \frac{\alpha^2b}{2b+1} & \tilde{\beta} - \frac{\alpha b\beta}{2b+1} \end{bmatrix} \begin{bmatrix} x_t \\ p_t^R \\ p_{t+1}^R \end{bmatrix} + \begin{bmatrix} \frac{\beta(a-w+\gamma)}{2b+1} \\ -\alpha b(a-w+\gamma) \\ \frac{-\alpha b(a-w+\gamma)}{2b+1} \end{bmatrix}$$
(3.3.9)

with the boundary conditions

$$p_{T+1}^R = 0, \text{ and } x_1 \text{ given.}$$
 (3.3.10)

By assuming a linear relationship between the co-state and the state, $p_t^R = K_t x_t - g_t$, we get to solve off-line, backward in time, the scalar Riccati and tracking difference equations

$$K_{t} = -\delta + \frac{\alpha^{2}b}{2b+1} + \frac{(\tilde{\beta} - \frac{\alpha b\beta}{2b+1})K_{t+1}(\tilde{\beta} - \frac{\alpha\beta}{2b+1})}{1 - \frac{\beta^{2}K_{t+1}}{2b+1}},$$

$$g_{t} = \frac{\alpha b(a-w+\gamma)}{2b+1} + \frac{(\tilde{\beta} - \frac{\alpha b\beta}{2b+1})K_{t+1}(\frac{\beta^{2}g_{t+1} - \beta(a-w+\gamma)}{2b+1})}{1 - \frac{\beta^{2}K_{t+1}}{2b+1}}$$

$$+ (\tilde{\beta} - \frac{\alpha b\beta}{2b+1})g_{t+1}.$$
(3.3.12)

with the terminal conditions

$$K_T = -\delta + \frac{\alpha^2 b}{2b+1}, \quad K_{T+1} = 0,$$
 (3.3.13)

$$g_T = \frac{\alpha b(a - w + \gamma)}{2b + 1}, \quad g_{T+1} = 0.$$
 (3.3.14)

Once we found off-line these values, we may compute on-line, starting at x_1 , the optimal sequences $\{x_t^*\}_{t=1,.,T}$, $\{p_t^{R*}\}_{t=1,.,T}$, $\{\lambda_t^*\}_{t=1,.,T}$, $\{\tau_t^*\}_{t=1,.,T}$ and $\{q_t^*\}_{t=1,.,T}$. Recall that $\{\tau_t^*\}_{t=1,.,T}$ and $\{q_t^*\}_{t=1,.,T}$ achieve the optimum optimorum of the regulator, under the zero-profit constraint.

The problem facing the regulator is now to find an optimal incentive strategy, that will be announced at the beginning of the game, such that the monopole implements the sequence $\{q_t^*\}_{t=1,.,T}$. Following Başar and Olsder [1], such an incentive strategy, call it θ , may be defined as

$$\tau_t \equiv \theta_t(q_t) = \tau_t^* + k_t(q_t^* - q_t)$$
(3.3.15)

where τ_t^* and q_t^* are the desired actions, from the viewpoint of the regulator, and are some known values. Then we need to find $\{k_t\}_{t=1,.,T}$ such that the monopole cannot do better than $\{q_t^*\}_{t=1,.,T}$ and such that the regulator will have also to choose $\{\tau_t^*\}_{t=1,.,T}$. Thus, if such a sequence of incentive strategies exists, the global Stackelberg solution is time consistent by hypothesis since it reaches the optimum optimorum. Since $\theta_t(q_t)$ is a known function, the problem facing the monopole is only a simple optimal control problem. As there is no uncertainty, the solution will be the same regardless of what which information structure is facing the monopole (i.e. open-loop or feedback). The solution for simplicity will be given under a feedback assumption for the monopole.

Let the incentive strategy for the last period be

$$\theta_T = \tau_T^* + k_T (q_T^* - q_T). \tag{3.3.16}$$

Then the problem facing the monopole is only: " $\arg \max_{q_T} J_T^F(q_T, \theta_T)$ ". The first order condition of this problem induces

$$q_T = \frac{a - \tau_T^* - k_T q_T^* - w - \alpha x_T}{2b - 2k_T}.$$
(3.3.17)

Recall that we want $q_T = q_T^*$. Let k_T^* be such that this equality holds. Its value is given by

$$k_T^* = \frac{-(a - w - \alpha x_T - \tau_T^* - 2bq_T^*)}{q_T^*}.$$
(3.3.18)

We may easily guess the sign of k_T^* . It should be positive since the couple (τ_T^*, q_T^*) is defined under the non-profit constraint. That is, the monopole, given τ_T^* , should not be able to produce more (i.e. $q_T \ge q_T^* \Rightarrow J_T^F(\tau_T^*, q_T) < 0$). Since the monopole may only decide to produce less, a lower value of q_T should be associated to an increase of the taxation in order to incent the monopole to choose q_T^* . Then obviously we need to have $k_T^* > 0$.

Furthermore, by using (3.3.18), one can easily check that the best choice for the monopole is then to implement $q_T = q_T^*$. Then the payoff of the last period for the monopole is given by

$$J_T^F = (a - bq_T^*)q_T^* - wq_T^* - \alpha x_T q_T^* - \tau_T^* q_T^*$$

= $\tilde{P}_T x_T^2 + \tilde{p}_T x_T + \tilde{n}_T,$ (3.3.19)

where

$$P_T = 0, \tilde{p}_T = -\alpha q_T^*, \tilde{n}_T = (a - bq_T^*)q_T^* - wq_T^* - \tau_T^* q_T^*.$$

One may check that $\theta_T(k_T^*)$ also induces the regulator to implement τ_T^* . Assuming this, we can write the payoff of the regulator as follows

$$J_T^R = P_T x_T^2 + p_T x_T + n_T (3.3.20)$$

$$P_T = \frac{-\delta}{2}, p_T = 0, n_T = \gamma q_T^* - \frac{q_T^{*2}}{2} + \tau_T^* q_T^*.$$

Following a similar procedure that we used in order to derive the feedback solution (that is by used of the dynamic programming method), we get the general forms

$$q_t = \frac{a - w - \alpha x_t + \beta \tilde{p}_{t+1} - \tau_t^* - k_t q_t^*}{2b - 2k_t},$$
(3.3.21)

$$k_t^* = \frac{-(a - w - \alpha x_t + \beta \tilde{p}_{t+1} - \tau_t^* - 2bq_t^*)}{q_t^*},$$
(3.3.22)

$$x_{t+1} = \beta q_t^* + \tilde{\beta} x_t, \qquad (3.3.23)$$

$$J_t^R = P_t x_t^2 + p_t x_t + n_t, (3.3.24)$$

$$J_t^F = \tilde{P}_t x_t^2 + \tilde{p}_t x_t + \tilde{n}_t.$$
(3.3.25)

where

$$P_{t} = \frac{-\delta}{2},$$

$$p_{t} = 0,$$

$$n_{t} = \gamma q_{t}^{*} - \frac{q_{t}^{*2}}{2} + \tau_{t}^{*} q_{t}^{*}.$$

$$\tilde{P}_{t} = 0,$$

$$\tilde{p}_{t} = -\alpha q_{t}^{*},$$

$$\tilde{n}_{t} = (a - bq_{t}^{*})q_{t}^{*} - wq_{t}^{*} - \tau_{t}^{*} q_{t}^{*}.$$

Remark: it is possible that for some values of the parameters, we have $k_t^* = b$ for some t. Then as easily seen from (3.3.17) or (3.3.21), the problem facing the monopole becomes singular. In such a case, the optimal level of production may not be obtained by (3.3.17) or (3.3.21). In fact the optimal level of production is given by

$$q_{t} = \begin{cases} \frac{a - w - \alpha x_{t} + \beta \tilde{p}_{t+1} - \tau_{t}^{*} - k_{t} q_{t}^{*}}{2b - 2k_{t}} & \text{if } k_{t}^{*} \neq b, \\ q_{t}^{*} & \text{if } k_{t}^{*} = b. \end{cases}$$
(3.3.26)

4 Numerical comparisons of the solutions

The results presented here were obtained for the following values of the parameters:

$$a = 150, b = 5, w = 2, \alpha = 2, \delta = 3, \text{ and } \gamma = 5.$$

with

The initial level of pollution is supposed to be $x_1 = 1$.

We ran two different numerical simulations depending on the values of β and $\tilde{\beta}$. In the first one, we set $\beta = 0.4$ and $\tilde{\beta} = 0.5$, and $\beta = 0.8$ and $\tilde{\beta} = 0.8$ for the second one.

4.1 First case: $\beta = 0.4$ and $\tilde{\beta} = 0.5$

Logically the best solution, from the regulator viewpoint, is the global one (table 1 and figure 1), and it is the worst for the monopolist since its profits reduce to zero (table1 and figure 2). This solution involves the higher levels of pollution², tax and production. Recall that his global Stackelberg solution is time consistent.

Quite surprising is that the time consistent feedback solution does also better than the open-loop one, with or without commitment (figure 1 and table 1). It is generally assumed that the problem of the time consistent solution is its suboptimality in respect of the discretionary one (cf. Kydland and Prescott [8], Barro and Gordon [2, 3]). What we learn from this simple model it's that there is no way it should be always the case when the follower has a real payoff function and not a very restrictive one³.

Solutions	J_c^R	J_c^F
Open-loop (OL) Optimal discretionary (OLd) Feedback (Fd) Closed-loop (CL)	$\begin{array}{c} 8.2256\ 10^3\\ 8.2363\ 10^3\\ 8.5344\ 10^3\\ 1.3899\ 10^4\end{array}$	$\begin{array}{c} 3.733710^3\\ 4.141710^3\\ 3.964710^3\\ 0\end{array}$

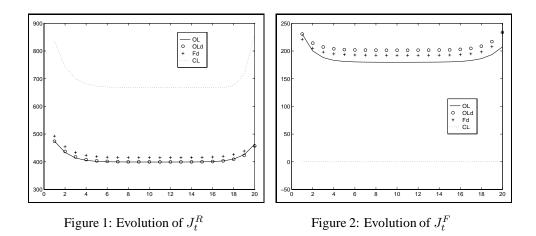
Table	1:	Cumul	lated	Pay	offs
-------	----	-------	-------	-----	------

The level of pollution is directly related to the regulator's welfare. And since all others variables are connected each others, we found the same order of the solutions in the figures. Hence, higher welfare will imply higher pollution, and so a higher price and production.

As the global solution involves zero-profits for the monopole, one may wonder why the monopole will still produce something ? Obviously, the regulator may accept some profit for the monopole by allowing a little more pollution. That is our global solution is based on a non-profit constraint. All constraints that will involve a level of pollution between this one and the one obtained under the feedback solution will still allow the global Stackelberg solution to be the first one.

²The reader is implicitly refereed to the corresponding graphics that are shown in appendix.

³These literatures are based on some specific Stackelberg games where the follower has a kind of cheating aversion cost function.



The two time consistent solutions mainly differ because of the level of taxation, this level is higher with the incentive solution (global Stackelberg) since the profit must be reduce to zero.

Another important conclusion is that, in an open-loop information structure, the discretionary solution is better for everyone than to stay committed to the initial announcement (figures 1 and 2 and table 1). In such a case, we don't see any reason why this discretionary solution should involve some loss of credibility, since the monopole may be aware that to believe in a likely recalculated sequence of taxations will get him in a better position after. Then he may optimally believe an initial sequence of taxation knowing that the regulator will not continue with it latter.

4.2 Second case: $\beta = 0.8$ and $\tilde{\beta} = 0.8$

The simulation provides the same kinds of comments. That is, and the more important one, the monopolist will benefit from a not-committed regulator's policy to the open-loop initial solution (table 2 and figure 4).

For the regulator, the feedback time consistent solution is no more better than the optimal discretionary one (figure 3 and table 2). But these solutions are very closed. Finally, it seems that the gain from not staying committed to an initial open-loop solution (by using the optimal discretionary solution) is always quite small. So, the incentive to deviate is not very strong (tables 1 and 2).

5 Conclusion

In this paper, we derived the different possible Stackelberg solutions of a leader-follower pollution game. The different solutions are well-known, mainly because of the work of Başar and Olsder [1]. But despite this fact, some misunderstandings still exist concerning the comparison of these solutions. We underline the incorrectness of two of them:

Solutions	J_c^R	J_c^F
Open-loop (OL) Optimal discretionary (OLd) Feedback (Fd) Closed-loop (CL)	$\begin{array}{c} 3.265210^3\\ 3.272510^3\\ 3.198810^3\\ 4.189010^3\end{array}$	$\begin{array}{c} 1.072710^3\\ 1.284810^3\\ 1.352510^3\\ 0\end{array}$

Table 2: Cumulated Payoffs

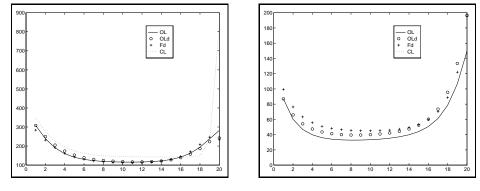


Figure 3: Evolution of J_t^R

Figure 4: Evolution of J_t^F

the suboptimality of the time consistent solution, and the assuming increased cost on the follower when the leader use a discretionary policy.

Hence, with one particular numerical simulation we presented, we found that the time consistent solution is the best one for the leader. Moreover, it is possible to find a simulation such as this conclusion also holds for the follower. The gain for both players of using optimal discretionary solution was underlined. This result is closely related to the fact that a cheating-by-second play strategy may also be a good strategy for both players (see Vallée, Deissenberg and Başar [13]). Finally, we concluded on the very small advantage of using such a solution.

Of course, those results were found with a very specific dynamic game model. Another one may give opposite results. Some more theoretical understandings of the different dynamic solutions are needed if we want, for example, to know exactly when and why a time consistent solution may be suboptimal or not. Such a project is a currently research.

References

- T. Başar and G.J. Olsder. *Dynamic Noncooperative Game Theory*. Academic Press, New York, 2nd edition, 1995.
- [2] R. Barro and D. Gordon. A positive theory of monetary policy in a natural rate model. *Journal of Political Economy*, 91:589–610, 1983.
- [3] R. Barro and D. Gordon. Rules, discretion and reputation in a model of monetary policy. *Journal of Monetary Economics*, 12:3–20, 1983.
- [4] A. Batabyal. Consistency and optimality in a dynamic game of pollution control I: Competition. Economic Reserch Institue Study Paper, ERI 95-29, Utah State University, 1995.
- [5] A. Batabyal. Consisteny and optimality in a dynamic game of pollution control II: Monopoly. *Environmental and Resource Economics*, 8:315–330, 1996.
- [6] A.E. Bryson and Y.C. Ho. *Applied Optimal control*. John Wiley & Sons, New York, 1975.
- [7] F. Kydland. Noncooperative and dominant player solutions in discrete dynamic games. *International economic review*, 16(2):301–335, 1975.
- [8] F. Kydland and E. Prescott. Rules rather than discretion: The inconsistency of optimal plans. *Journal of Political Economy*, 85(3):473–492, 1977.
- J. Medanic and D. Radojevic. Multilevel Stackelberg strategies in linear-quadratic systems. *Journal of optimization theory and applications*, 24(3):485–497, march 1978.
- [10] R. Pethig. *Conflicts and Cooperation in Managing Environmental Resources*. Springer-Verlag, 1992.
- [11] M. Simaan and J.B. Cruz. Additional aspects of the Stackelberg strategy in nonzero-sum games. *Journal of Optimization Theory and Applications*, 11:613– 626, June 1973.
- [12] M. Simaan and J.B. Cruz. On the Stackelberg strategy in nonzero-sum games. *Journal of Optimization Theory and Applications*, 11:533–555, May 1973.
- [13] T. Vallée, C. Deissenberg, and T. Başar. Optimal open loop cheating in dynamic reversed LQ Stackelberg games. Forthcoming in *Annals of Operation Research*, 1998.

A Graphics

We use the following abbreviations and notations for the graphics:

- ol (—) Open-loop solution,
- old (o) Open-loop discretionary solution,
- fd (+) Feedback solution,
- cl (- -) Closed-loop solution (myopic and nonmyopic cases),

A.1 First simulation: $\beta = 0.4, \tilde{\beta} = 0.5$

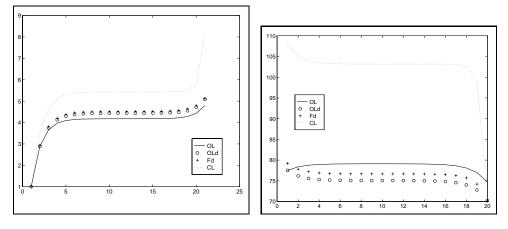


Figure 5: Pollution stock

Figure 6: Taxation's level

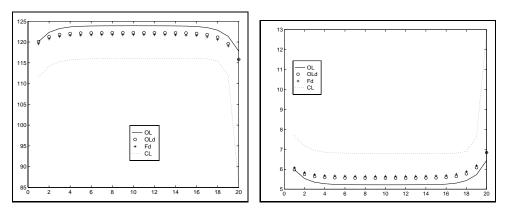


Figure 7: Price's level

Figure 8: Production's level

A.2 Second simulation: $\beta = 0.8, \tilde{\beta} = 0.8$

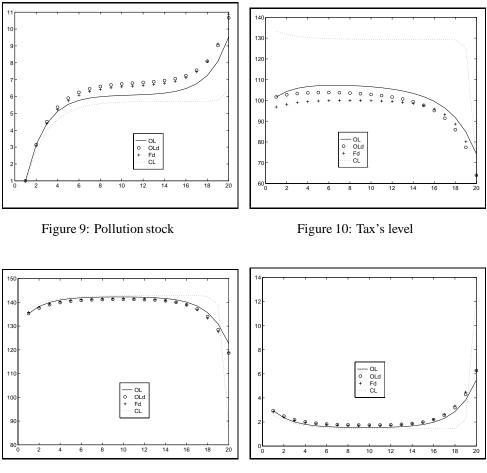


Figure 11: Price's level

Figure 12: Production's level