Eikonal Approximation in AdS/CFT: From Shock Waves to Four–Point Functions

Lorenzo Cornalba^{*a*}, Miguel S. Costa^{*b,c*}, João Penedones^{*b,c*} and Ricardo Schiappa^{*d*}

^aDipartimento di Fisica & INFN, Universitá di Roma "Tor Vergata", Via della Ricerca Scientifica 1, 00133, Roma, Italy

^bDepartamento de Física e Centro de Física do Porto, Faculdade de Ciências da Universidade do Porto, Rua do Campo Alegre, 687, 4169–007 Porto, Portugal

^cLaboratoire de Physique Théorique de l'Ecole Normale Supérieure^{*}, 24 Rue Lhomond, 75231 Paris, France

^d Theory Division, Department of Physics, CERN, CH-1211 Genève 23, Switzerland

cornalba@roma2.infn.it, miguelc@fc.up.pt, jpenedones@fc.up.pt, ricardos@mail.cern.ch

ABSTRACT: We initiate a program to generalize the standard eikonal approximation to compute amplitudes in Anti-de Sitter spacetimes. Inspired by the shock wave derivation of the eikonal amplitude in flat space, we study the two-point function $\mathcal{E} \sim \langle \mathcal{O}_1 \mathcal{O}_1 \rangle_{\text{shock}}$ in the presence of a shock wave in Anti-de Sitter, where \mathcal{O}_1 is a scalar primary operator in the dual conformal field theory. At tree level in the gravitational coupling, we relate the shock two-point function \mathcal{E} to the discontinuity across a kinematical branch cut of the conformal field theory four-point function $\mathcal{A} \sim \langle \mathcal{O}_1 \mathcal{O}_2 \mathcal{O}_1 \mathcal{O}_2 \rangle$, where \mathcal{O}_2 creates the shock geometry in Anti-de Sitter. Finally, we extend the above results by computing \mathcal{E} in the presence of shock waves along the horizon of Schwarzschild BTZ black holes. This work gives new tools for the study of Planckian physics in Anti-de Sitter spacetimes.

KEYWORDS: AdS/CFT, Eikonal Approximation, 4–Point Functions, Shock Waves, BTZ Black Hole.

^{*}Unité mixte du C.N.R.S. et de l'Ecole Normale Supérieure, UMR 8549.

Contents

1.	Introduction and Summary	2
2.	Preliminaries and Notation	5
3.	The Shock Wave Geometry3.1General Spin j Interaction	9 10
4.	Two–Point Function in the Shock Wave Geometry	11
5.	Creating the Shock Wave Geometry	14
6.	Relation to the Dual CFT Four–Point Function 6.1 An Example in $d = 2$	18 21
7.	Shock Wave in the BTZ Black Hole	22
8.	Future Work	25
A.	Propagators and Contact n - Point Functions	26
в.	Explicit Computations in Poincaré Coordinates	27

1. Introduction and Summary

The $\operatorname{AdS}_{d+1}/\operatorname{CFT}_d$ correspondence relates, in general, a theory of strings on the negatively curved Anti-de Sitter (AdS) space with a conformal field theory (CFT) living on its boundary [1, 2, 3, 4]. When the radius ℓ of AdS_{d+1} is large compared with the string length ℓ_s , we can, in first approximation, analyze the dynamics of the low-energy gravitational theory for the massless string modes. However, in most circumstances, we are forced to restrict our attention to tree level gravitational interactions, since the loop expansion in the gravitational coupling G is plagued with the usual ultra-violet (UV) problems present also in flat space, when we neglect the regulator length ℓ_s . In the prototypical example of the duality between type IIB strings on $\operatorname{AdS}_5 \times S_5$ and $\mathcal{N} = 4 U(N)$ supersymmetric Yang-Mills (SYM) theory in d = 4, the gravitational coupling in units of the AdS radius $G\ell^{-3}$ is proportional to N^{-2} , and therefore we are in general forced to consider the planar limit of the SYM theory, even when the 't Hooft coupling $(\ell/\ell_s)^4$ is large. Moreover, even at tree level, Feynman graphs which are readily computed in flat space are extremely complex in AdS, limiting the practical use of the perturbative expansion [5, 6, 7].

In this paper we initiate a program to go beyond the tree level approximation and to explore the physics on AdS_{d+1} at finite $G\ell^{1-d}$. To do so, we recall that, in flat space \mathbb{M}^{d+1} , the quantum effects of various types of interactions can be reliably re–summed to all orders in the relevant coupling constant, in specific kinematical regimes [8, 9, 10, 11, 12, 13, 14]. In particular, the amplitude for the scattering of two particles can be approximately computed in the eikonal limit of small momentum transfer compared to the center–of–mass energy, or, equivalently, of small scattering angle. In this limit, even the gravitational interaction can be approximately evaluated to all orders in G, and the usual perturbative UV problems are rendered harmless by the re–summation process. Moreover, at large energies, the gravitational interaction dominates all other interactions, quite independently of the underlying theory [9]. At high–energies, scattering amplitudes in the eikonal limit exhibit a universal behavior which is indicative of the presence of gravity in the theory under consideration.

It is therefore tempting to speculate that, in certain favored kinematical regimes, quantum effects can be re–summed also in AdS and that the gravitational interaction, if present, will dominate all other interactions and exhibit a universal behavior which will be a clear signal of the existence of a gravitational description in the dual CFT. This paper is a first step towards the consistent application of eikonal methods to the dynamics in AdS and to the physics of the dual CFT.

Let us start by recalling some basic facts about the eikonal formalism in flat space. Consider the scattering of two scalar particles in flat Minkowski space \mathbb{M}^{d+1} . For the present purposes, we work at high–energies and we neglect the masses of the scattering particles. The scattering amplitude \mathcal{A} is a function of the Mandelstam invariants s and t and is computed in perturbation theory

$$\mathcal{A} = \mathcal{A}_0 + \mathcal{A}_1 + \cdots,$$

where \mathcal{A}_0 corresponds to graph (a) in figure 1 describing free propagation in spacetime. The tree level amplitude \mathcal{A}_1 contains, in general, many different graphs. However, in the eikonal regime of small scattering angle $-t \ll s$, the *T*-channel exchange of massless particles dominates the full tree level amplitude. Therefore, the only relevant contribution to \mathcal{A}_1 will come from graph (b) in figure 1, where *j* denotes the spin of the exchanged massless particle. More precisely, this contribution reads ¹

$$\mathcal{A}_1 \simeq 4^{3-j} \ 2\pi i \, G \ \frac{s^j + c_1 s^{j-1} t + \dots + c_j t^j}{-t}$$

¹The normalization $4^{3-j} 2\pi i G$ has been chosen for later convenience. When j = 2, the gravitational coupling constant G is the canonically normalized Newton constant.

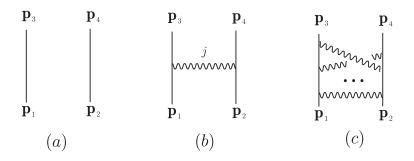


Figure 1: Interaction diagrams in both flat and AdS spaces. In the eikonal regime, free propagation (a) is modified primarily by interactions described by crossed-ladder graphs (c). In flat space and in this regime, the tree level amplitude is dominated by the *T*-channel graph (b) with maximal spin j = 2 of the exchanged massless particle. Moreover, the full eikonal amplitude can be computed from diagram (b).

In the eikonal limit, the full amplitude \mathcal{A} is dominated by the ladder graphs (c) in figure 1 and can be reconstructed starting from \mathcal{A}_1 . More precisely, we write \mathcal{A} in the impact-parameter representation

$$\mathcal{A}\left(s,t=-q^{2}\right) \simeq 2s \int_{\mathbb{R}^{d-1}} dx \ e^{iq \cdot x} \ e^{-2\pi i \,\sigma(s,r)} , \qquad (1.1)$$

where $r = \sqrt{x^2}$ is the radial coordinate in transverse space \mathbb{E}^{d-1} and q is the transverse momentum transfer. In general, the phase shift $\sigma(s, r)$ receives contributions at all orders in perturbation theory. However, the leading behavior of $\sigma(s, r)$ for large r is uniquely determined by the tree level interaction \mathcal{A}_1 and is therefore obtained by a simple Fourier transform

$$\mathcal{A}_1\left(s,t=-q^2\right) \simeq -4\pi i s \int_{\mathbb{R}^{d-1}} dx \ e^{iq \cdot x} \ \sigma(s,r) \ . \tag{1.2}$$

This yields

$$\sigma\left(s,r\right) \simeq -8G\left(\frac{s}{4}\right)^{j-1}\Pi\left(r\right) \ ,$$

where $\Pi(r)$ is the massless Euclidean propagator in transverse space \mathbb{E}^{d-1} . The behavior of σ for large r is determined only by the residue of the 1/t pole in \mathcal{A}_1 , and is it insensitive to the other terms, proportional to c_i , which are regular for $t \to 0$. Hence, the higher order graphs of figure 1(c) are taken into account simply by exponentiating the phase σ in (1.1). In the limit of high–energy s, the mediating massless particle with maximal spin j dominates the interaction. In theories of gravity, this particle is the graviton, with j = 2.

In the literature there are essentially two derivations of the eikonal amplitude (1.1). One derivation [8] considers the behavior of the Feynman diagrams in figure 1(c) in the limit $-t \ll s$, which, after a careful combinatorial analysis, re–sum to the result (1.1). The second derivation [9] is more geometrical and considers the motion of particle 1 in the classical field configuration created by particle 2. In the limit of large s, the particles move approximately at the speed of light, and particle 2 is viewed as a source, localized along its null world–line, for the exchanged massless spin j field. This classical source produces a shock wave configuration [15] in the exchanged field, and one may solve the wave equation for particle 1 in the presence of this classical background. When crossing the shock wave, the phase of the wave function for particle 1 is shifted by $-2\pi\sigma(r,s)$ and the amplitude between the initial and final states of particle 1 is then given by the eikonal result (1.1).

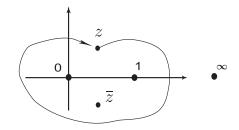


Figure 2: Analytic continuation of \mathcal{A}_1 to obtain $\mathcal{A}_1^{\circlearrowright}$. The variable \overline{z} is kept fixed and z is transported clockwise around the point at infinity, circling the points $0, 1, \overline{z}$.

In this work, we shall consider the CFT analogue of $2 \rightarrow 2$ scattering of scalar fields in flat space. More precisely, we will study the CFT correlator

$$\left\langle \mathcal{O}_{1}\left(\mathbf{p}_{1}\right)\mathcal{O}_{2}\left(\mathbf{p}_{2}\right)\mathcal{O}_{1}\left(\mathbf{p}_{3}\right)\mathcal{O}_{2}\left(\mathbf{p}_{4}\right)\right\rangle _{\mathrm{CFT}_{d}}\equiv\frac{1}{\mathbf{p}_{13}^{\Delta_{1}}\mathbf{p}_{24}^{\Delta_{2}}}\mathcal{A}\left(z,\bar{z}\right)\ ,$$

where the scalar primary operators \mathcal{O}_1 , \mathcal{O}_2 have conformal dimensions Δ_1 , Δ_2 , respectively. The \mathbf{p}_i are now points on the boundary of AdS, and the amplitude \mathcal{A} is a function of two cross-ratios z, \bar{z} (the precise definition of our notation can be found in section 2). Neglecting string effects, the function \mathcal{A} can be computed in the dual AdS formulation as a field theoretic perturbation series [2, 3, 6, 7]

$$\mathcal{A} = \mathcal{A}_0 + \mathcal{A}_1 + \cdots ,$$

where $\mathcal{A}_0 = 1$ corresponds to free propagation described by the Witten diagram in figure 1(*a*). We expect that the eikonal kinematical regime in AdS is still defined by $\mathbf{p}_1 \sim \mathbf{p}_3$, which corresponds to the limit of small cross-ratios z, \bar{z} . In analogy with flat space, we shall focus uniquely on the contribution to \mathcal{A}_1 coming from the graph 1(*b*).

The direct generalization of the flat space eikonal re–summation to AdS is not obvious, because AdS graphs are much harder to compute even at tree level [6, 7]. Fortunately, as described above, in flat space there is an alternative way to derive the eikonal result (1.1), which uses the shock wave geometry of the exchanged massless field. In this paper, we shall extend this analysis by analyzing the two–point function $\mathcal{E} \sim \langle \mathcal{O}_1 \mathcal{O}_1 \rangle_{\text{shock}}$ on AdS_{d+1} in the presence of a shock wave of a spin j massless field. By analogy with flat space, we expect that the shock wave two–point function \mathcal{E} contains contributions from all ladder graphs of figure 1. In particular, the first two terms in the coupling constant expansion

$$\mathcal{E} = \mathcal{E}_0 + \mathcal{E}_1 + \cdots ,$$

should correspond, respectively, to free propagation and to tree level T-channel exchange of a spin j massless particle. Indeed, we shall determine a precise relation between \mathcal{E}_1 and the tree level amplitude \mathcal{A}_1 associated to graph 1(b). We will find that \mathcal{E}_1 controls the small z, \bar{z} behavior of the discontinuity function (monodromy)

$$\mathcal{M}_{1}(z,\bar{z}) = \operatorname{Disc}_{z} \mathcal{A}_{1}(z,\bar{z}) \equiv \frac{1}{2\pi i} \Big(\mathcal{A}_{1}^{\circlearrowright}(z,\bar{z}) - \mathcal{A}_{1}(z,\bar{z}) \Big) ,$$

where $\mathcal{A}_1^{\circlearrowright}$ is the analytic continuation of \mathcal{A}_1 obtained by keeping \bar{z} fixed and by transporting z clockwise around the point at infinity as in figure 2. More precisely, the small z, \bar{z} behavior of \mathcal{M}_1 is given by

$$\mathcal{M}_1(z,\bar{z}) \simeq (-z)^{1-j} M\left(\frac{\bar{z}}{z}\right) , \qquad (1.3)$$

where the function M(w) plays the role of the residue of the 1/t pole in \mathcal{A}_1 in the flat space case and satisfies

$$M(w) = w^{1-j}M(1/w)$$
$$M(w)^* = M(w^*) .$$

Note that (1.3) is not directly related to the small z,\bar{z} behavior of \mathcal{A}_1 , which is in turn controlled by the standard OPE in the dual CFT. As in flat space, the maximal spin j dominates in the eikonal regime of small z, \bar{z} . The leading behavior of \mathcal{M}_1 is explicitly given as an integral representation over transverse space analogous to (1.2). As derived in section 6, we shall find that

$$\mathcal{M}_{1} \simeq -8G\mathcal{N}_{\Delta_{1}}\mathcal{N}_{\Delta_{2}}\Gamma\left(2\Delta_{1}-1+j\right)\Gamma\left(2\Delta_{2}-1+j\right)\times\tag{1.4}$$
$$\times \left(-q^{2}\right)^{\Delta_{1}}\left(-p^{2}\right)^{\Delta_{2}}\int_{H_{d-1}}\widetilde{dx}\widetilde{dy}\;\frac{\Pi\left(x,y\right)}{\left(2q\cdot x\right)^{2\Delta_{1}-1+j}\left(2p\cdot y\right)^{2\Delta_{2}-1+j}},$$

,

where the relevant notation is given in detail in section 2. In a companion paper [16] we will explore the CFT consequences of the above result.

One crucial step is missing to complete the eikonal program. In flat space, one can approximately reconstruct the full amplitude from the tree level phase shift σ using (1.1). This last step cannot be immediately done in AdS_{d+1}, since the tree level eikonal two-point function \mathcal{E}_1 is not related to \mathcal{A}_1 but rather to the *discontinuity* \mathcal{M}_1 of \mathcal{A}_1 across a kinematical branch cut. Therefore, in order to reconstruct \mathcal{A}_1 and the full amplitude \mathcal{A} from the shock wave two-point function, extra information is needed. In [16] we shall conjecture a possible resolution of this problem, even though more work is needed to put these results on firm grounds.

Finally, in section 7, we extend the computation of the two-point function $\mathcal{E} \sim \langle \mathcal{O}_1 \mathcal{O}_1 \rangle_{\text{shock}}$ to the case of a shock wave propagating along the horizon of a Schwarzschild BTZ black hole [17, 18]. This computation extends the results of [19, 20, 21, 22, 23], where CFT correlators are used to extract information on the physics behind the horizon of the black hole, with particular emphasis on the singularity. In particular, in future work we plan to relate \mathcal{E} to the four-point function in the BTZ geometry at all orders in G, thus probing the physics of the singularity in a truly quantum gravity regime.

In two appendices, we further include a full discussion on the AdS and Hyperbolic space propagators required in the main text; and an explicit calculation of the shock two-point function, in the case of d = 3, using Poincaré coordinates. This will provide the reader who is familiar with the correlation function calculations of [3, 24] a simpler access to the calculations we perform in the bulk of the paper.

2. Preliminaries and Notation

Recall that AdS_{d+1} space, of dimension d+1, can be defined as a pseudo-sphere in the embedding space $\mathbb{M}^2 \times \mathbb{M}^d$. We denote with $\mathbf{x} = (x^+, x^-, x)$ a point in $\mathbb{M}^2 \times \mathbb{M}^d$, where x^{\pm} are light cone coordinates on \mathbb{M}^2 and x denotes a point in \mathbb{M}^d . Then, AdS space of radius ℓ is described by ²

$$\mathbf{x}^2 = -x^+ x^- + x^2 = -\ell^2 \ . \tag{2.1}$$

²We denote with $\mathbf{x} \cdot \mathbf{y}$ and $x \cdot y$ the scalar products in $\mathbb{M}^2 \times \mathbb{M}^d$ and \mathbb{M}^d , respectively. Moreover, we abbreviate $\mathbf{x}^2 = \mathbf{x} \cdot \mathbf{x}$ and $x^2 = x \cdot x$ when clear from context. In \mathbb{M}^d we shall use coordinates x^{μ} with $\mu = 0, \ldots, d-1$ and with x^0 the timelike coordinate. Finally, in \mathbb{M}^2 we shall write $x^{\pm} = x^{d+1} \pm x^d$ for the light cone coordinates, with x^{d+1} the time direction and x^d the spatial one.

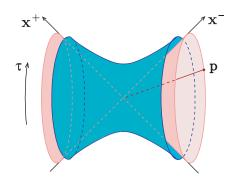


Figure 3: Embedding of AdS_2 in $\mathbb{M}^2 \times \mathbb{M}^1$. A point **p** in the boundary of AdS_2 is a null ray in $\mathbb{M}^2 \times \mathbb{M}^1$.

Similarly, a point on the holographic boundary of AdS_{d+1} can be described by a ray on the light cone in $\mathbb{M}^2 \times \mathbb{M}^d$, that is by a point **p** with

$$\mathbf{p}^2 = -p^+p^- + p^2 = 0 \; ,$$

defined up to re-scaling

$$\mathbf{p} \sim \lambda \mathbf{p} \qquad (\lambda > 0) \,.$$

In figure 3 the embedding of the AdS geometry is represented for the AdS_2 case. From now on we choose units such that $\ell = 1$.

The AdS/CFT correspondence predicts the existence of a dual CFT_d living on the boundary of AdS_{d+1} . In particular, a CFT correlator of scalar primary operators located at points $\mathbf{p}_1, \ldots, \mathbf{p}_n$, can be conveniently described by an amplitude

$$A(\mathbf{p}_1,\ldots,\mathbf{p}_n)$$

invariant under SO(2, d) and therefore only a function of the invariants

$$\mathbf{p}_{ij} = -2\mathbf{p}_i \cdot \mathbf{p}_j$$
.

Since the boundary points \mathbf{p}_i are defined only up to rescaling, the amplitude A will be homogeneous in each entry

$$A(\ldots,\lambda\mathbf{p}_i,\ldots) = \lambda^{-\Delta_i}A(\ldots,\mathbf{p}_i,\ldots)$$
,

where Δ_i is the conformal dimension of the *i*-th scalar primary operator.

Throughout this paper we will focus our attention on four–point amplitudes of scalar primary operators. More precisely, we shall consider correlators of the form

$$A\left(\mathbf{p}_{1},\mathbf{p}_{2},\mathbf{p}_{3},\mathbf{p}_{4}\right) = \left\langle \mathcal{O}_{1}\left(\mathbf{p}_{1}\right)\mathcal{O}_{2}\left(\mathbf{p}_{2}\right)\mathcal{O}_{1}\left(\mathbf{p}_{3}\right)\mathcal{O}_{2}\left(\mathbf{p}_{4}\right)\right\rangle_{\mathrm{CFT}_{d}}$$

where the scalar operators $\mathcal{O}_1, \mathcal{O}_2$ have dimensions

$$\Delta_1 = \Delta + \nu , \qquad \Delta_2 = \Delta - \nu ,$$

respectively. The four-point amplitude A is just a function of two cross-ratios z, \bar{z} which we define, following [25, 26], in terms of the kinematical invariants \mathbf{p}_{ij} as ³

$$z\bar{z} = \frac{\mathbf{p}_{13}\mathbf{p}_{24}}{\mathbf{p}_{12}\mathbf{p}_{34}} ,$$
$$(1-z)\left(1-\bar{z}\right) = \frac{\mathbf{p}_{14}\mathbf{p}_{23}}{\mathbf{p}_{12}\mathbf{p}_{34}} .$$

Then, the four-point amplitude can be written as

$$A\left(\mathbf{p}_{i}\right) = \frac{1}{\mathbf{p}_{13}^{\Delta_{1}}\mathbf{p}_{24}^{\Delta_{2}}} \mathcal{A}\left(z, \bar{z}\right) \;,$$

where \mathcal{A} is a generic function of z, \bar{z} . By conformal invariance, we can fix the position of up to three of the external points \mathbf{p}_i . In what follows, we shall often choose the external kinematics by placing the four points \mathbf{p}_i at

$$\mathbf{p}_{1} = (0, 1, 0) , \qquad \mathbf{p}_{2} = -(1, p^{2}, p) , \qquad (2.2)$$
$$\mathbf{p}_{3} = -(q^{2}, 1, q) , \qquad \mathbf{p}_{4} = (1, 0, 0) ,$$

and we shall view the amplitude as a function of $p, q \in \mathbb{M}^d$. The cross ratios z, \overline{z} are in particular determined by

$$z\bar{z} = q^2p^2, \qquad z + \bar{z} = 2p\cdot q \;.$$

When d = 2 it is convenient to parameterize \mathbb{M}^d by light cone coordinates $x = x^0 + x^1$ and $\bar{x} = x^0 - x^1$, with metric $-dxd\bar{x}$. Then, if we choose $p = \bar{p} = -1$ we have q = z, $\bar{q} = \bar{z}$.

In the sequel, we will denote with $H_{d-1} \subset \mathbb{M}^d$ the transverse hyperbolic space, given by the upper mass-shell

$$x^2 = -1$$
 $(x^0 > 0)$,

where $x \in \mathbb{M}^d$. We will also denote with $\mathbb{M} \subset \mathbb{M}^d$ the future Milne wedge given by $x^2 \leq 0$, $x^0 \geq 0$. Similarly, we denote with $-\mathbb{M}$ the past Milne wedge and with $-H_{d-1}$ the associated transverse hyperbolic space. Finally we denote with

$$\widetilde{d\mathbf{x}} = 2d\mathbf{x} \ \delta\left(\mathbf{x}^2 + 1\right),$$
$$\widetilde{dx} = 2dx \ \delta\left(x^2 + 1\right),$$

the volume elements on AdS_{d+1} and H_{d-1} , respectively. For example

$$\int_{\mathcal{M}} dx = \int_0^\infty t^{d-1} dt \int_{H_{d-1}} \widetilde{dy} ,$$

where x = ty and $y \in H_{d-1}$.

³Throughout the paper, we shall consider barred and unbarred variables as independent, with complex conjugation denoted by \star . In general $\bar{z} = z^{\star}$ when considering the analytic continuation of the CFT_d to Euclidean signature. For Lorentzian signature, either $\bar{z} = z^{\star}$ or both z and \bar{z} are real. These facts follow simply from solving the quadratic equations for z and \bar{z} .

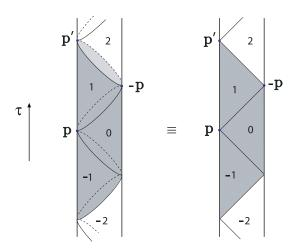


Figure 4: Poincaré patches of an arbitrary boundary point \mathbf{p} , separated by the null surfaces $-2\mathbf{x} \cdot \mathbf{p} = 0$. Here AdS is represented as a cylinder with boundary $\mathbb{R} \times S_{d-1}$. Throughout this paper we shall mostly use a two-dimensional simplification of this picture, as shown in the figure. The point $-\mathbf{p}$ and an image point \mathbf{p}' of \mathbf{p} are also shown.

Throughout the paper, we will often need the massless Minkowskian scalar propagator $\Pi(\mathbf{x}, \mathbf{y})$ on AdS_{d+1} and the massive Euclidean scalar propagator $\Pi(x, y)$ on H_{d-1} of mass-squared d-1. They are canonically normalized by

$$\Box_{\mathrm{AdS}_{d+1}} \mathbf{\Pi} \left(\mathbf{x}, \mathbf{y} \right) = i \ \delta \left(\mathbf{x}, \mathbf{y} \right) \ ,$$
$$\left[\Box_{H_{d-1}} - (d-1) \right] \ \Pi \left(x, y \right) = - \ \delta \left(x, y \right) \ ,$$

and are explicitly given in appendix A. We also introduce, for future use, the constant \mathcal{N}_{Δ} given by the integral

$$\mathcal{N}_{\Delta}^{-1} = \int_{\mathcal{M}} \frac{dy}{|y|^{d-2\Delta}} e^{2k \cdot y} = \Gamma\left(2\Delta\right) \int_{H_{d-1}} \frac{\widetilde{dy}}{\left(-2k \cdot y\right)^{2\Delta}} = \frac{\pi^{\frac{d}{2}-1}}{2} \Gamma\left(\Delta\right) \Gamma\left(\Delta - \frac{d}{2} + 1\right) .$$

To conclude this section, let us remind the reader that we have been careless about the global structure of AdS_{d+1} . As it is well known, the locus (2.1) has a non-contractible timelike circle, and we shall denote with AdS_{d+1} the covering space of (2.1), where global time τ , given by

$$x^{d+1} + ix^0 = \frac{1}{2} \left(x^+ + x^- \right) + ix^0 = \cosh\left(\rho\right) \ e^{i\tau} , \qquad (2.3)$$

is decompactified. Therefore, one must be cautious when working in the embedding coordinates since two general bulk points \mathbf{x} and \mathbf{x}' , or two boundary points \mathbf{p} and \mathbf{p}' , related by a global time translation of integer multiples of 2π have the same embedding in $\mathbb{M}^2 \times \mathbb{M}^d$. Given a boundary point \mathbf{p} , we may divide the AdS space in an infinite sequence of Poincaré patches separated by the null surfaces $-2\mathbf{x} \cdot \mathbf{p} = 0$ and labeled by integers n increasing as we move forward in global time. The n = 0 patch is the one which is spacelike related to the boundary point, as shown in figure 4. These global issues will be relevant in sections 4 and 5.

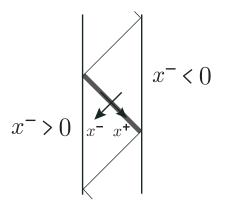


Figure 5: Two consecutive Poincaré patches with $x^- > 0$ and $x^- < 0$. The shock geometry can be described by specifying gluing conditions on the separating surface $x^- = 0$, which is parameterized by x^+ and x, with $x \in H_{d-1}$.

3. The Shock Wave Geometry

In this section we review the shock wave geometry in AdS_{d+1} , which is a direct analog of the Aichelburg– Sexl geometry in flat space and which has been described in [27, 28, 29, 30, 31].

In order to easily describe the geometry, it is convenient to focus first on two consecutive Poincaré patches in AdS_{d+1} with $x^- > 0$ and $x^- < 0$, respectively. As shown in figure 5, these two regions are separated by the surface in AdS_{d+1} defined by $x^- = 0$ and are parameterized by the light cone coordinate x^+ and by a point x in the transverse hyperbolic space H_{d-1} . Since the two Poincaré patches are invariant under translations generated by $x^-\partial_{\mu}+2x_{\mu}\partial_+$, we may parameterize the $x^- < 0$ patch with new coordinates

$$x^+ - 2\sigma \cdot x + \sigma^2 x^- ,$$

$$x^- ,$$

$$x - \sigma x^- ,$$

where $\sigma \in \mathbb{M}^d$ is arbitrary. We may then think of the two patches as being described by different coordinate systems glued along the surface $x^- = 0$ with the following gluing conditions

$$\begin{array}{l}
x^+ \to x^+ + h\left(x\right) , \\
x \to x ,
\end{array}$$
(3.1)

where

$$h(x) = 2\sigma \cdot x \; .$$

As we move from one patch to the next, the light cone coordinate x^+ is shifted by an amount h(x) which depends only on the transverse coordinates $x \in H_{d-1}$. Moreover, note that the function h(x) satisfies

$$\left[\Box_{H_{d-1}} - (d-1)\right] h = 0.$$
(3.2)

To show this fact, recall that any function h(x) defined on a (pseudo) Euclidean space \mathbb{E}^{D+2} which is harmonic and homogeneous, *i.e.*, $\Box_{\mathbb{E}^{D+2}} h = 0$ and $h(\lambda x) = \lambda^{-\alpha} h(x)$, satisfies, when restricted to the (pseudo) sphere S_{D+1} given by $x^2 = \pm 1$, the equation $[\Box_{S_{D+1}} - m^2] h = 0$, where $m^2 = \pm \alpha (D - \alpha)$.

Up to now we have only described the original AdS_{d+1} space using different coordinate systems in different parts of the space. The geometry describing a shock wave propagating along the surface $x^- = 0$ is obtained by adding, to the vacuum Einstein equations, a source term localized at $x^- = 0$ and independent of the null coordinate x^+ . The shock geometry can then be easily described by gluing two AdS_{d+1} patches as in (3.1). As explained below, the gluing function now satisfies (3.2) with a source term on the right– hand–side of the equation given by

$$-16\pi GT(x)$$
,

where $x \in H_{d-1}$ and G is the Newton constant measured in units of the AdS radius. We denote as usual with $\Pi(x, y)$ the Euclidean scalar propagator of mass d - 1 in the transverse space H_{d-1} , canonically normalized so that

$$\left[\Box_{H_{d-1}} - (d-1)\right] \ \Pi\left(x, y\right) = -\delta\left(x, y\right)$$

and given explicitly in appendix A. In the presence of a source term T(x) the gluing function h(x) is then given by

$$h(x) = 16\pi G \int_{H_{d-1}} \widetilde{dx'} \Pi(x, x') T(x') . \qquad (3.3)$$

The usual AdS Aichelburg–Sexl geometry can then be recovered by choosing a source due to a particle of energy ω localized in transverse space at $y \in H_{d-1}$

$$T(x) = \omega \ \delta(x, y) ,$$

$$h(x) = 16\pi G \ \omega \ \Pi(x, y)$$

3.1 General Spin *j* Interaction

An equivalent way to present the shock wave geometry is to note that, as in flat space, the linear response of the metric to a stress–energy tensor localized along a null surface actually solves the full non–linear gravity equations. In this case, the full metric reads

$$ds^{2} \left(\operatorname{AdS}_{d+1} \right) + \left(dx^{-} \right)^{2} \mathbf{h} \left(\mathbf{x} \right) ,$$

where **h** is localized on the shock front at $x^- = 0$ and depends only on the transverse directions $x \in H_{d-1}$

$$\mathbf{h}\left(\mathbf{x}\right) = \delta\left(x^{-}\right)h\left(x\right) \;.$$

The metric deformation **h** is generated by a stress–energy tensor

$$\mathbf{T}\left(\mathbf{x}\right) = \delta\left(x^{-}\right)T\left(x\right) , \qquad (3.4)$$

located along the shock front. Einstein's equations

$$\Box_{\mathrm{AdS}_{d+1}}\mathbf{h} = -16\pi G \mathbf{T}$$

again translate, in transverse space, to

$$\left[\Box_{H_{d-1}} - (d-1)\right] \ h = -16\pi G \ T \ ,$$

which is solved by (3.3).

We now wish to consider the propagation of a complex scalar field Φ_1 of mass m_1 in the presence of the shock. The metric deformation **h** changes the free Lagrangian

$$\int \widetilde{d\mathbf{x}} \, \Phi_1^\star \left(\Box - m_1^2 \right) \Phi_1$$

by adding the minimal gravitational coupling $-4 \int d\mathbf{\tilde{x}} \Phi_1^* \partial_+^2 \Phi_1 \mathbf{h}$, where we used that the only non-vanishing component of the metric fluctuations is $h_{--} = \mathbf{h}$. For the purposes of this paper, we will need to consider a more general interaction mediated by a spin j particle. We may still consider a classical profile for \mathbf{h} localized on the null surface $x^- = 0$ as described above, but now associated to a shock wave of the spin jmassless field. The interaction with the scalar field Φ_1 will then be of the more general form

$$-4\int \widetilde{d\mathbf{x}} \ \Phi_1^{\star} \partial_+^j \Phi_1 \mathbf{h} , \qquad (3.5)$$

where now **h** is the component $h_{-\dots}$ of the spin j field. The equations of motion for Φ_1 then read

$$\left(\Box - m_1^2\right) \Phi_1 = 4\mathbf{h} \; \partial_+^j \Phi_1 = 4\delta\left(x^-\right) h \; \partial_+^j \Phi_1 \; , \tag{3.6}$$

which translate in a boundary condition for Φ_1 at the location of the shock. Around $x^- \sim 0$ the differential equation (3.6) simplifies to

$$\partial_{+}\partial_{-}\Phi_{1} = -\delta\left(x^{-}\right)h \;\partial_{+}^{j}\Phi_{1}$$

Taking the Fourier transform $\int dx^+ e^{-ix^+s}$ with respect to x^+ , we obtain

$$\partial_{-} \ln \Phi_1\left(s, x^-, x\right) = -\delta\left(x^-\right)(is)^{j-1}h(x) \ .$$

Therefore, the value of the field Φ_1 changes across the shock according to

$$\Phi_1(x^+, x) \to e^{h(x)\partial_+^{j-1}} \Phi_1(x^+, x) \quad .$$
(3.7)

In particular, for j = 2 we recover the previous result $x^+ \to x^+ + h(x)$ in (3.1).

4. Two–Point Function in the Shock Wave Geometry

We are now in the position to compute the two-point function of the scalar field Φ_1 in the presence of the shock. From now on we shall view the field Φ_1 as dual to the operator \mathcal{O}_1 of conformal dimension Δ_1 , with $\Delta_1 (\Delta_1 - d) = m_1^2$, and we shall be interested in its boundary to boundary correlator.

Recall first the standard bulk to boundary propagator $K_{\mathbf{p}_1}(\mathbf{x})$ of Φ_1 , from a boundary point \mathbf{p}_1 to a bulk point \mathbf{x} in the absence of the shock (3.1). It is given by $\mathcal{C}_{\Delta_1}(-2\mathbf{x}\cdot\mathbf{p}_1)^{-\Delta_1}$, where ⁴

$$\mathcal{C}_{\Delta} = \frac{1}{2\pi^{\frac{d}{2}}} \frac{\Gamma\left(\Delta\right)}{\Gamma\left(\Delta - \frac{d}{2} + 1\right)}$$

⁴The normalization \mathcal{C}_{Δ} is not the standard one used in the literature [5, 3]. In this paper, the bulk to boundary propagator $K_{\mathbf{p}_1}(\mathbf{x})$ is taken to be the limit of the bulk to bulk propagator $\mathbf{\Pi}(\mathbf{x}, \mathbf{y})$ as the bulk point \mathbf{y} approaches the boundary point \mathbf{p} . As shown in [32, 24] and briefly in appendix B, naive Feynman graphs in AdS computed with this prescription give correctly normalized CFT correlators, including the subtle two–point function.

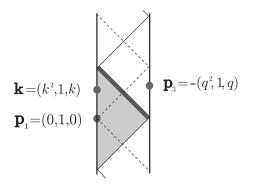


Figure 6: Computation of the two-point function between the boundary points \mathbf{p}_1 and \mathbf{p}_3 in the presence of a shock along the thick diagonal line. This is equivalent to a linear superposition of propagators from \mathbf{k} to \mathbf{p}_3 in the absence of the shock, where the boundary point \mathbf{k} runs over the grey patch $x^- > 0$. We have divided the AdS space in patches along the $x^- = 0$ surface (continuous lines, including the shock surface) and along the $x^+ = 0$ surface (dashed lines).

and where we must pay particular attention to the exact phase factor. More precisely, as described at the end of section 2, given the boundary point \mathbf{p}_1 , the AdS space may be divided in an infinite sequence of Poincaré patches separated by the surfaces $-2\mathbf{x} \cdot \mathbf{p}_1 = 0$ and labeled by integers *n* increasing as we move forward in global time. The n = 0 patch is the one which is spacelike related to the boundary point, as shown in figure 4. Then, the correct definition of the bulk to boundary propagator is

$$K_{\mathbf{p}_{1}}\left(\mathbf{x}\right) = \mathcal{C}_{\Delta_{1}} \frac{i^{-2\Delta_{1}|n|}}{\left|2\mathbf{x}\cdot\mathbf{p}_{1}\right|^{\Delta_{1}}} \,. \tag{4.1}$$

We shall mostly concentrate on the three patches labeled by $n = 0, \pm 1$ and shown in grey in figure 4, where we can also write

$$K_{\mathbf{p}_1}\left(\mathbf{x}\right) = \frac{\mathcal{C}_{\Delta_1}}{\left(-2\mathbf{x}\cdot\mathbf{p}_1 + i\epsilon\right)^{\Delta_1}} \,. \tag{4.2}$$

Let us stress that (4.2) is not valid in general. In fact, had we extended (4.2) throughout the whole AdS space, we would have the propagator from a collection of boundary points related to \mathbf{p}_1 and $-\mathbf{p}_1$ by 2π translations in global time.

Now we compute the two-point function between boundary points \mathbf{p}_1 and \mathbf{p}_3 in the presence of a shock wave, where \mathbf{p}_1 is on the boundary of the patch preceding the shock, as shown in figure 6. Using translations $x^-\partial_{\mu} + 2x_{\mu}\partial_{+}$ in this patch, we are free to place the point \mathbf{p}_1 at

$$\mathbf{p}_1 = (0, 1, 0)$$

so that the relevant bulk to boundary function is given, before the shock, by

$$\frac{\mathcal{C}_{\Delta_1}}{\left(x^+ + i\epsilon\right)^{\Delta_1}} = \frac{i^{-\Delta_1}\mathcal{C}_{\Delta_1}}{\Gamma\left(\Delta_1\right)} \int_0^\infty ds \ s^{\Delta_1 - 1} e^{isx^+}$$

Just after the shock, using the gluing relation (3.7), the scalar profile becomes

$$\frac{i^{-\Delta_1}\mathcal{C}_{\Delta_1}}{\Gamma(\Delta_1)} \int_0^\infty ds \ s^{\Delta_1 - 1} e^{isx^+ + (is)^{j-1}h(x)} \ . \tag{4.3}$$

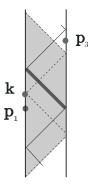


Figure 7: In expression (4.6), we are not allowed to use (4.2) for the bulk to boundary propagator. In fact, the point \mathbf{p}_3 , limiting boundary point of \mathbf{x} , is not always inside the $n = 0, \pm 1$ patches of point \mathbf{k} , which are shown in grey. In general, \mathbf{p}_3 is within the n = 0, 1, 2 patches of \mathbf{k} .

We want to write the above function, defined on the shock surface $x^{-} = 0$, as a coherent sum

$$\mathcal{C}_{\Delta_1} \int \frac{dk}{(2\pi)^d} \frac{F(k)}{(x^+ - 2k \cdot x + i\epsilon)^{\Delta_1}}$$

$$(4.4)$$

of bulk to boundary propagators $K_{\mathbf{k}}(\mathbf{x})$ where, as shown in figure 6, the point $\mathbf{k} = (k^2, 1, k)$ runs over the boundary of the patch preceding the shock. To determine F(k) we equate the Fourier transforms with respect to x^+ of (4.3) and (4.4) and obtain, for s > 0,

$$e^{(is)^{j-1}h(x)} = \int \frac{dk}{\left(2\pi\right)^d} F(k) e^{-2ik \cdot (sx)}$$

This equation may now be inverted by considering sx as a point in the future Milne wedge M, decomposed in its radial and angular parts. We then obtain

$$F(k) = 2^d \int_0^\infty s^{d-1} ds \int_{H_{d-1}} \widetilde{dx} \ e^{2ik \cdot (sx) + (is)^{j-1}h(x)} \ . \tag{4.5}$$

Having obtained the scalar profile (4.4) just after the shock, we may now evolve it forward after the surface $x^- = 0$ and compute the boundary to boundary correlator \mathcal{E} , by considering the limit of the profile

$$\int \frac{dk}{\left(2\pi\right)^d} F\left(k\right) K_{\mathbf{k}}\left(\mathbf{x}\right) \tag{4.6}$$

as the point \mathbf{x} moves towards the boundary point

$$\mathbf{p}_3 = -\left(q^2, 1, q\right)$$

in the patch after the shock. We need to be careful with phases using the general form of the propagator (4.1) since \mathbf{p}_3 can be outside the $n = 0, \pm 1$ Poincaré patches of \mathbf{k} , as shown in figure 7. More precisely, one arrives at the following integral

$$\mathcal{E} = \mathcal{C}_{\Delta_1} \int \frac{dk}{(2\pi)^d} \frac{F(k)}{\left[-(k-q)^2 + i\epsilon \operatorname{sign}(k^0 - q^0)\right]^{\Delta_1}}$$

Using (4.5) and changing variables to k' = s(k - q) we obtain

$$\mathcal{E} = i^{-2\Delta_1} \mathcal{C}_{\Delta_1} \int_0^\infty s^{2\Delta_1 - 1} ds \int_{H_{d-1}} \widetilde{dx} \ e^{2iq \cdot (sx) + (is)^{j-1}h(x)} \int \frac{dk'}{\pi^d} \ \frac{e^{2ik' \cdot x}}{[k'^2 - i\epsilon \operatorname{sign}(k'^0)]^{\Delta_1}}$$

The last integral in the above expression is a constant since $x \in H_{d-1}$. This constant can be evaluated, for example, by considering the limit h = 0 with $q \in -M$ in the past Milne wedge. In this case \mathcal{E} is given by the free propagator $\mathcal{C}_{\Delta_1}(-q^2)^{-\Delta_1}$, thus showing that the constant is given by \mathcal{N}_{Δ_1} . We have then arrived at the final result

$$\mathcal{E} = i^{-2\Delta_1} \mathcal{C}_{\Delta_1} \mathcal{N}_{\Delta_1} \int_0^\infty s^{2\Delta_1 - 1} ds \int_{H_{d-1}} \widetilde{dx} \ e^{2iq \cdot (sx) + (is)^{j-1} h(x)}$$

When j = 2 the s integral can be easily performed to obtain

$$\mathcal{E} = \mathcal{C}_{\Delta_1} \mathcal{N}_{\Delta_1} \Gamma\left(2\Delta_1\right) \int_{H_{d-1}} \frac{\widetilde{dx}}{\left(2q \cdot x + h\left(x\right) + i\epsilon\right)^{2\Delta_1}} , \qquad (j=2).$$

$$(4.7)$$

5. Creating the Shock Wave Geometry

In flat space the computation analogous to the previous section yields a non-perturbative approximation to the four-point amplitude in the eikonal kinematical regime. To understand the relation between the AdS result of the previous section and the dual CFT four-point function, we consider the tree level term in the expansion of the two-point function \mathcal{E} in powers of h

$$\mathcal{E}_{1} = (-)^{j-1} \mathcal{C}_{\Delta_{1}} \mathcal{N}_{\Delta_{1}} \Gamma \left(2\Delta_{1} + j - 1 \right) \int_{H_{d-1}} \widetilde{dx} \, \frac{h\left(x \right)}{\left(2q \cdot x + i\epsilon \right)^{2\Delta_{1} + j - 1}} \\ = 16\pi G \left(- \right)^{j-1} \mathcal{C}_{\Delta_{1}} \mathcal{N}_{\Delta_{1}} \Gamma \left(2\Delta_{1} + j - 1 \right) \int_{H_{d-1}} \widetilde{dx} \, \widetilde{dy} \, \frac{\Pi\left(x, y \right) T\left(y \right)}{\left(2q \cdot x + i\epsilon \right)^{2\Delta_{1} + j - 1}} \,.$$
(5.1)

In this section, we shall show that the function \mathcal{E}_1 can also be computed from the Feynman graph in figure 1(b), which corresponds to a tree level exchange of a massless spin j particle between two scalar particles Φ_1 and Φ_2 , with appropriate external wave functions. The fields Φ_i have masses m_i and are dual to boundary operators \mathcal{O}_i of conformal dimension Δ_i . Moreover, the relevant coupling for the field Φ_2 , parallel to (3.5), is given by ⁵

$$-4 (-)^{j} \int \widetilde{d\mathbf{x}} \Phi_{2}^{\star} \partial_{-}^{j} \Phi_{2} \mathbf{h}' , \qquad (5.2)$$

where \mathbf{h}' is the $h_{+\dots+}$ component of the interaction spin j field, which has a two-point function

$$\left\langle \mathbf{h}\left(\mathbf{x}\right)\mathbf{h}'\left(\mathbf{x}'\right)\right\rangle = 8\pi G \mathbf{\Pi}\left(\mathbf{x},\mathbf{x}'\right)$$
.

The massless scalar propagator in AdS_{d+1} is canonically normalized by $\Box \Pi(\mathbf{x}, \mathbf{x}') = i\delta(\mathbf{x}, \mathbf{x}')$ and it is explicitly given in appendix A. We will denote with ϕ_1, ϕ_3 and ϕ_2, ϕ_4 the external wave functions of the

⁵The sign $(-)^{j}$ indicates that, for odd j, the fields Φ_{1} and Φ_{2} are oppositely charged with respect to the spin j interaction field. With this convention, graph 1(b) corresponds to an attractive interaction, independently of j.

AdS graph corresponding to the two fields Φ_1 and Φ_2 interacting through the massless exchange. In general the external states ϕ_1, ϕ_3 and ϕ_2, ϕ_4 will be linear combinations of the bulk to boundary propagators

$$K_{\mathbf{p}}(\mathbf{x}) = \mathcal{C}_{\Delta_1} \left(-2\mathbf{x} \cdot \mathbf{p}\right)^{-\Delta_1} ,$$

$$\tilde{K}_{\mathbf{p}}(\mathbf{x}) = \mathcal{C}_{\Delta_2} \left(-2\mathbf{x} \cdot \mathbf{p}\right)^{-\Delta_2} ,$$

respectively. Throughout this section, we will fix the external states ϕ_1, ϕ_3 to be

$$\phi_1 = K_{\mathbf{p}_1} , \qquad \phi_3 = K_{\mathbf{p}_3} ,$$

according to the previous section. If we also choose

$$\phi_2 = \tilde{K}_{\mathbf{p}_2} , \qquad \phi_4 = \tilde{K}_{\mathbf{p}_4} ,$$

the graph 1(b) computes the amplitude $C_{\Delta_1}C_{\Delta_2}A_1(\mathbf{p}_i) = C_{\Delta_1}C_{\Delta_2}\mathbf{p}_{13}^{-\Delta_1}\mathbf{p}_{24}^{-\Delta_2}\mathcal{A}_1(\mathbf{p}_i)$. However, we shall choose the wave functions ϕ_2, ϕ_4 so that the corresponding vertex (5.2), schematically given by $\partial_{\mu}^{j}\phi_2\phi_4$, is localized along the shock surface $x^- = 0$ and only along the $\mu = -$ direction. In other words, the wave functions ϕ_2 and ϕ_4 will be chosen such that the vertex (5.2) is the source for the shock wave. This will be achieved by choosing ϕ_2 and ϕ_4 to be a particular linear combinations of the basic external wave functions $\tilde{K}_{\mathbf{p}}$. More precisely, the fields ϕ_2 and ϕ_4 will respectively vanish after and before the shock, so that their overlap $\partial_{mu}^j \phi_2 \phi_4$ is supported only at $x^- = 0$. Moreover, near $x^- \sim 0$, the functions ϕ_2 and ϕ_4 will be respectively chosen to behave in the light cone directions x^{\pm} as $(x^-)^{\Delta_2+j-1}$ and $(x^-)^{-\Delta_2}$, so that their overlap $\partial_{-\phi_2\phi_4}^j goes as <math>1/x^- \sim \delta(x^-)$. With this specific choice of external states ϕ_2, ϕ_4 , graph 1(b) is explicitly given by

$$-4i\int \widetilde{d\mathbf{x}} \phi_3 \partial^j_+ \phi_1 \mathbf{h}$$

where

$$\mathbf{h}\left(\mathbf{x}\right) = 16\pi G \ i \int_{\mathrm{AdS}_{d+1}} \widetilde{d\mathbf{x}'} \ \mathbf{\Pi}\left(\mathbf{x}, \mathbf{x'}\right) \mathbf{T}\left(\mathbf{x'}\right) \ ,$$
$$\mathbf{T} = -2 \left(-\right)^{j} \phi_{4} \partial_{-}^{j} \phi_{2} \ . \tag{5.3}$$

As discussed above, the functions ϕ_2, ϕ_4 are chosen so that the source function **T** is supported on the light cone **T** (**x**) = $\delta(x^-) T(x)$, and the graph 1(b) computes \mathcal{E}_1 for the specific choice of transverse source T(x).

Following figure 8, we start by choosing as external state ϕ_4 the linear combination

$$\phi_4 = i^{2\Delta_2} \tilde{K}_{-\mathbf{p}_4} - \tilde{K}_{\mathbf{p}_4} = \mathcal{C}_{\Delta_2} \left[(x^- - i\epsilon)^{-\Delta_2} - (x^- + i\epsilon)^{-\Delta_2} \right] , \qquad (5.4)$$

where we chose $\mathbf{p}_4 = (1, 0, 0)$. The wave function ϕ_4 clearly vanishes before the shock for $x^- > 0$. Similarly, the function ϕ_2 will be given by the general linear combination

$$\phi_2 = \int \frac{dp}{(2\pi)^d} G\left(p\right) \left(\tilde{K}_{\mathbf{p}_2} - i^{2\Delta_2} \tilde{K}_{-\mathbf{p}_2}\right) , \qquad (5.5)$$

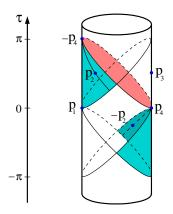


Figure 8: Construction of the external wave functions ϕ_2 and ϕ_4 starting from the bulk to boundary propagators $\tilde{K}_{\pm \mathbf{p}_2}$ and $\tilde{K}_{\pm \mathbf{p}_4}$. The points $\pm \mathbf{p}_4$ are fixed, whereas the points $\pm \mathbf{p}_2$ are free to move in the past Milne wedges (shaded regions of the boundary). In particular, in (5.8), the points $\pm \mathbf{p}_2$ lie along a ray from the origin, as shown. The source points \mathbf{p}_1 , \mathbf{p}_3 are as in figure 6. We also show global AdS time.

where we write $\mathbf{p}_2 = (1, p^2, p)$. The integrand in (5.5) vanishes for $\mathbf{x} \cdot \mathbf{p}_2 < 0$, so that, for G(p) supported in the past Milne wedge -M, the wave function ϕ_2 vanishes after the shock for $x^- < 0$. Recall that we are interested in the overlap $\phi_4 \partial_-^j \phi_2$, so that we need only the behavior of ϕ_2 for $x^- \sim 0$. This in turn is controlled only by G(p) for $p \sim 0$. To show this, we shall for a moment assume that G(p) in (5.5) is homogeneous in p as $G(\lambda p) = \lambda^c G(p)$. Then ϕ_2 is an eigenfunction of $x^+\partial_+ - x^-\partial_-$ as follows

$$\phi_2(\lambda^{-1}x^+, \lambda x^-, x) = \lambda^{c-\Delta_2+d}\phi_2(x^+, x^-, x)$$
,

and behaves, close to $x^- \sim 0$, as

$$\phi_2(x^+, x^-, x) \simeq (x^-)^{c-\Delta_2+d} \phi_2(0, 1, x)$$

where $x \in H_{d-1}$. In general, we shall take, for reasons which shall become clear shortly,

$$G(p) = G_0(p) + \cdots ,$$

$$G_0(\lambda p) = \lambda^{2\Delta_2 + j - d - 1} G_0(p) ,$$

where the dots denote sub-leading terms for $p \sim 0$. The above discussion then immediately implies that the behavior of ϕ_2 just before the shock is given by

$$\phi_2(x^+, x^-, x) \simeq (x^-)^{\Delta_2 + j - 1} g(x) + \cdots,$$

where x is a position in transverse space H_{d-1} and where g(x) is determined uniquely by $G_0(p)$.

We are now in a position to explicitly compute the source term \mathbf{T} in (5.3). We first recall the following representation of the delta-function

$$\begin{split} &\Gamma\left(\alpha\right)\Gamma\left(\beta\right)\left[(x^{-}-i\epsilon)^{-\alpha}-(x^{-}+i\epsilon)^{-\alpha}\right]\left[(-x^{-}-i\epsilon)^{-\beta}-(-x^{-}+i\epsilon)^{-\beta}\right] \\ &= \begin{cases} -2\pi^{2}\delta\left(x^{-}\right) &, & (\alpha+\beta=1) \\ 0 &, & (\alpha+\beta<1) \end{cases} , \end{split}$$

Writing the leading behavior of ϕ_2 as

$$\frac{\Gamma\left(\Delta_{2}+j\right)\Gamma\left(1-\Delta_{2}-j\right)}{2\pi i}\left[\left(-x^{-}-i\epsilon\right)^{\Delta_{2}+j-1}-\left(-x^{-}+i\epsilon\right)^{\Delta_{2}+j-1}\right]g\left(x\right)$$

and using the above representation of $\delta(x^{-})$ we conclude that the source function **T** in (5.3) is given by

$$\mathbf{T}(\mathbf{x}) = \delta(x^{-}) T(x) ,$$

$$T(x) = (-)^{j-1} 2\pi i \frac{\Gamma(\Delta_2 + j)}{\Gamma(\Delta_2)} g(x)$$

To explicitly compute the function g(x) in terms of the weight function $G_0(p)$, we must simply evaluate (5.5) at (0, 1, x), with G replaced by G_0 . The first in (5.5) term gives

$$\begin{split} \mathcal{C}_{\Delta_2} &\int \frac{dp}{(2\pi)^d} \frac{G_0\left(p\right)}{\left(-1+2p \cdot x+i\epsilon\right)^{\Delta_2}} \\ &= \frac{\mathcal{C}_{\Delta_2} \ i^{-\Delta_2}}{\Gamma\left(\Delta_2\right)} \int_0^\infty dt \ t^{\Delta_2 - 1} \ \int \frac{dp}{(2\pi)^d} G_0\left(p\right) \ e^{it(-1+2p \cdot x)} \\ &= \frac{\mathcal{C}_{\Delta_2} \ i^{j-1}}{2^{2\Delta_2 + j-1}} \frac{\Gamma\left(1-\Delta_2 - j\right)}{\Gamma\left(\Delta_2\right)} G_0\left(x\right) \ , \end{split}$$

where we abuse notation and denote with $G_0(x) = (2\pi)^{-d} \int dp \ e^{ip \cdot x} \ G_0(p)$ the Fourier transform of $G_0(p)$. The second term in (5.5) is similarly given by

$$i^{2\Delta_{2}} \mathcal{C}_{\Delta_{2}} \int \frac{dp}{(2\pi)^{d}} \frac{G_{0}(p)}{(1-2p \cdot x+i\epsilon)^{\Delta_{2}}} = \frac{\mathcal{C}_{\Delta_{2}} i^{1-j}}{2^{2\Delta_{2}+j-1}} \frac{\Gamma(1-\Delta_{2}-j)}{\Gamma(\Delta_{2})} G_{0}(-x)$$

Note that, in this case, the $i\epsilon$ prescription is correct since $G_0(p)$ is supported only in the past Milne wedge -M. We finally conclude that the *T*-channel exchange Witten diagram 1(b) with external wave functions ϕ_4 and ϕ_2 , respectively as in (5.4) and (5.5), is given by (5.1) with

$$T(x) = -\frac{2\pi \ \mathcal{C}_{\Delta_2}^2}{2^{2\Delta_2 + j - 1}} \ \frac{\Gamma(1 - \Delta_2)}{\Gamma(\Delta_2)} \Big[i^j G_0(x) + i^{-j} G_0(-x) \Big] , \qquad (5.6)$$

where recall that we are interested in $x \in H_{d-1}$. Denoting with $A_1^{\pm\pm}$ the tree level correlator associated to graph 1(b) when the external points are at \mathbf{p}_1 , \mathbf{p}_3 and $\pm \mathbf{p}_2$, $\pm \mathbf{p}_4$, the same Witten diagram can be written as

$$\mathcal{E}_{1} = \mathcal{C}_{\Delta_{1}} \mathcal{C}_{\Delta_{2}} \int \frac{dp}{(2\pi)^{d}} G\left(p\right) \left(i^{2\Delta_{2}} A_{1}^{+-} + i^{2\Delta_{2}} A_{1}^{-+} - A_{1}^{++} - i^{4\Delta_{2}} A_{1}^{--}\right) \quad .$$
(5.7)

It is particularly convenient to choose a weight function G(p) supported along a straight line as shown in figure 8

$$G(p) = \int_0^a dt \ t^{2\Delta_2 + j - 2} \ (2\pi)^d \,\delta^d \left(p - \hat{p}t \right) \ , \tag{5.8}$$

with $\hat{p} \in -H_{d-1}$ a unit vector. Note that the behavior of G(p) for $p \sim 0$ is independent of a, and the leading behavior $G_0(p)$ is obtained by setting $a = \infty$ in (5.8). We then have

$$G_0(x) = i^{2\Delta_2 + j - 1} \frac{\Gamma(2\Delta_2 + j - 1)}{(\hat{p} \cdot x + i\epsilon)^{2\Delta_2 + j - 1}},$$

and finally, for $x \in H_{d-1}$,

$$T(x) = (-)^{j-1} \pi C_{\Delta_2} \mathcal{N}_{\Delta_2} \Gamma (2\Delta_2 + j - 1) \frac{1}{(2\hat{p} \cdot x)^{2\Delta_2 + j - 1}} .$$

For this particular source the two–point function (5.1) becomes

$$\mathcal{E}_{1} = 16\pi^{2}G\mathcal{C}_{\Delta_{1}}\mathcal{C}_{\Delta_{2}}\mathcal{N}_{\Delta_{1}}\mathcal{N}_{\Delta_{2}}\Gamma\left(2\Delta_{1}+j-1\right)\Gamma\left(2\Delta_{2}+j-1\right)\times$$

$$\times \int_{H_{d-1}}\widetilde{dx}\ \widetilde{dy}\ \frac{\Pi\left(x,y\right)}{\left(2q\cdot x\right)^{2\Delta_{1}+j-1}\left(2\hat{p}\cdot y\right)^{2\Delta_{2}+j-1}},$$
(5.9)

where we recall that both $q \cdot x$ and $\hat{p} \cdot y$ are positive if q is in the past Milne wedge -M.

6. Relation to the Dual CFT Four–Point Function

In this section we shall express the Lorentzian four-point correlators in (5.7) in terms of the Euclidean four-point function by means of analytic continuation. We will denote with $\mathcal{A}_1^{\pm\pm}(z,\bar{z})$ the Lorentzian amplitudes corresponding to the tree level correlators $A_1^{\pm\pm}$. More precisely, we have

$$A_1^{\pm\pm} = \frac{i^{-2\Delta_1|n_{13}|}i^{-2\Delta_2|n_{24}^{\pm\pm}|}}{|\mathbf{p}_{13}|^{\Delta_1}|\mathbf{p}_{24}|^{\Delta_2}} \mathcal{A}_1^{\pm\pm} .$$

We have been careful with the exact phases and introduced, as in the discussion of the bulk to boundary propagator in section (4), the integer numbers n_{ij} which label the Poincaré patch, relative to point \mathbf{p}_i , containing the point \mathbf{p}_j . Note that the cross-ratios z, \bar{z} are invariant under re-scalings $\mathbf{p}_i \to \lambda_i \mathbf{p}_i$ with λ_i arbitrary, and in particular they are independent of the choice of signs in $\pm \mathbf{p}_2$, $\pm \mathbf{p}_4$. This means that the functions $\mathcal{A}_1^{\pm\pm}(z, \bar{z})$ are given by specific analytic continuations of the basic Euclidean four-point amplitude $\mathcal{A}_1(z, \bar{z})$.

Without loss of generality we may fix from now on $q \in -M$. Recalling that G(p) is non-vanishing only for $p \in -M$, we have that $n_{13} = 0$, $n_{24}^{++} = 0$, $n_{24}^{--} = 2$, $n_{24}^{+-} = n_{24}^{-+} = 1$. Therefore we can write (5.7) as

$$\mathcal{E}_{1} = \mathcal{C}_{\Delta_{1}} \mathcal{C}_{\Delta_{2}} \int \frac{dp}{(2\pi)^{d}} \frac{G(p)}{(-q^{2})^{\Delta_{1}} (-p^{2})^{\Delta_{2}}} \left(\mathcal{A}_{1}^{+-} + \mathcal{A}_{1}^{-+} - \mathcal{A}_{1}^{++} - \mathcal{A}_{1}^{--}\right) ,$$

where we recall that z, \bar{z} are implicitly defined by

$$z\bar{z} = q^2p^2$$
, $z + \bar{z} = 2q \cdot p$.

In particular, choosing $q = \hat{q} \in -H_{d-1}$ of unit norm and G(p) as in (5.8), we obtain the expression

$$\mathcal{E}_{1} = \mathcal{C}_{\Delta_{1}} \mathcal{C}_{\Delta_{2}} \int_{0}^{a} dt \ t^{j-2} \left(\mathcal{A}_{1}^{+-} + \mathcal{A}_{1}^{-+} - \mathcal{A}_{1}^{++} - \mathcal{A}_{1}^{--} \right) , \qquad (6.1)$$

where now

$$z = -tw^{-1/2}, \qquad \bar{z} = -tw^{1/2}, \qquad (6.2)$$
$$w^{1/2} + w^{-1/2} = -2\hat{q} \cdot \hat{p}.$$

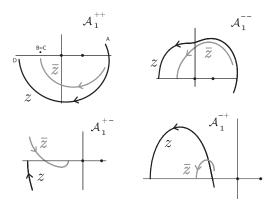


Figure 9: Wick rotation of z, \bar{z} when the external points are at $\mathbf{p}_1, \mathbf{p}_3, \pm \mathbf{p}_2, \pm \mathbf{p}_4$. On the Euclidean principal sheet of the amplitude we have $\bar{z} = z^*$ (initial points of the curves), while after Wick rotating to the Lorentzian domain z, \bar{z} are real and negative (final points). Points A, B, C and D refer to the detailed analysis of \mathcal{A}_1^{++} in figure 10.

Notice that for $\hat{q}, \hat{p} \in -H_{d-1}$ we have that $-\hat{q} \cdot \hat{p} \geq 1$ and therefore both z and \bar{z} are real and negative. We now must consider more carefully the issue of the analytic continuation. Consider a generic boundary point \mathbf{p} , and let τ be the decompactified global time. We have that

$$p^{d+1} = \lambda \cos(\tau) ,$$

 $p^0 = \lambda \sin(\tau) .$

In particular, denoting with τ_1 , τ_3 , τ_2^{\pm} , τ_4^{\pm} the global times of the four boundary points \mathbf{p}_1 , \mathbf{p}_3 , $\pm \mathbf{p}_2$, $\pm \mathbf{p}_4$, we clearly have that (see figure 8)

$$\tau_{1} = \tau_{4}^{+} = 0,$$

$$\tau_{4}^{-} = \pi,$$

$$0 \le \tau_{2}^{+}, \tau_{3} \le \pi$$

$$-\pi \le \tau_{2}^{-} \le 0.$$

We can then consider, for each of the boundary points under consideration, the standard Wick rotation $\tau \rightarrow -i\tau$ parameterized by $0 \le \theta \le 1$

$$p^{d+1} = \lambda \cos\left(-i\tau e^{\frac{i\pi}{2}\theta}\right) ,$$
$$p^0 = \lambda \sin\left(-i\tau e^{\frac{i\pi}{2}\theta}\right) ,$$

where $\theta = 0$ corresponds to the Euclidean regime and $\theta = 1$ to the Minkowski setting. In particular, given the four points \mathbf{p}_1 , \mathbf{p}_3 , $\pm \mathbf{p}_2$, $\pm \mathbf{p}_4$, we may follow the cross-ratios $z(\theta)$, $\bar{z}(\theta)$ as a function of θ . The plots of $z(\theta)$, $\bar{z}(\theta)$ in the four cases $\mathcal{A}_1^{\pm\pm}$ are shown in figure 9. Note that, in the Euclidean limit, we have that

$$\bar{z}(0) = (z(0))^{\star}$$
,

as expected. On the other hand, when $\theta = 1$, the cross-ratios $z(1), \bar{z}(1)$ are explicitly given by (6.2). We remark that, although figure 9 has been derived with a specific choice of $p = t\hat{p}$ and $q = \hat{q}$, the qualitative

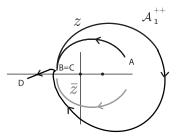


Figure 10: The black curve going through points A,B,C,D is obtained from a continuous deformation of the curve $z(\theta)$ in figure 9 for \mathcal{A}_1^{++} . It shows the relation of \mathcal{A}_1^{++} with the Euclidean amplitude \mathcal{A}_1 .

features of the curves are independent of the chosen p, q. Moreover, from figure 9, we deduce that

$$\begin{split} \mathcal{A}_{1}^{++}\left(z,\bar{z}\right) &= \mathcal{A}_{1}^{\circlearrowright}\left(z-i\epsilon,\bar{z}-i\epsilon\right) \;,\\ \mathcal{A}_{1}^{+-}\left(z,\bar{z}\right) &= \mathcal{A}_{1}\left(z-i\epsilon,\bar{z}-i\epsilon\right) \;,\\ \mathcal{A}_{1}^{-+}\left(z,\bar{z}\right) &= \mathcal{A}_{1}\left(z+i\epsilon,\bar{z}+i\epsilon\right) \;,\\ \mathcal{A}_{1}^{--}\left(z,\bar{z}\right) &= \mathcal{A}_{1}^{\circlearrowright}\left(z-i\epsilon,\bar{z}+i\epsilon\right) \;, \end{split}$$

where $\mathcal{A}_1^{\circlearrowright}(\mathcal{A}_1^{\circlearrowright})$ is the analytic continuation of the Euclidean amplitude \mathcal{A}_1 obtained by keeping \bar{z} fixed and by transporting z clockwise (counterclockwise) around the point at infinity. We explain the above result by concentrating on the first case of \mathcal{A}_1^{++} . Consider the black curve $z(\theta)$ in figure 9 for \mathcal{A}_1^{++} . It can be deformed without crossing any singularity to the black curve in figure 10, which is composed of three parts AB, BC and CD. The first part AB is just the complex conjugate of the curve $\bar{z}(\theta)$. Therefore, at point B, we are clearly on the principal sheet \mathcal{A}_1 . The curve BC, on the other hand, rotates clockwise around the point at ∞ , moving therefore to the sheet $\mathcal{A}_1^{\circlearrowright}$. Finally the last segment CD is immaterial, since the function \mathcal{A}_1 is only singular at $z = 0, 1, \bar{z}$.

In general we have that the Euclidean amplitude is real, in the sense that

$$\mathcal{A}_1(z,\bar{z}) = \mathcal{A}_1(\bar{z},z) \quad , \qquad \qquad \mathcal{A}_1^{\star}(z,\bar{z}) = \mathcal{A}_1(z^{\star},\bar{z}^{\star})$$

Therefore

$$\mathcal{A}_{1}^{\circlearrowright}(z,\bar{z}) = \left[\mathcal{A}_{1}^{\circlearrowright}(z^{\star},\bar{z}^{\star})\right]^{\star} .$$

We then conclude that

$$\mathcal{A}_1^{+-} + \mathcal{A}_1^{-+} - \mathcal{A}_1^{++} - \mathcal{A}_1^{--} = 4\pi \operatorname{Im} \mathcal{M}_1 \left(z - i\epsilon, \bar{z} - i\epsilon \right) ,$$

so that the right hand side of (6.1) is explicitly given by

$$4\pi \mathcal{C}_{\Delta_1} \mathcal{C}_{\Delta_2} \int_{0+i\epsilon}^a dt \ t^{j-2} \ \mathrm{Im} \,\mathcal{M}_1\left(-tw^{1/2}, -tw^{-1/2}\right) \ . \tag{6.3}$$

Recall from the discussion in the previous section that the above integral is independent of a. Therefore, the integrand is supported at t = 0, and the leading behavior of \mathcal{M}_1 is given by

$$\mathcal{M}_1(z,\bar{z}) \simeq (-z)^{1-j} M\left(\frac{\bar{z}}{z}\right) , \qquad (6.4)$$

with $M^{\star}(w) = M(w^{\star})$. Note, in particular, that the residue function M(w) must be real in order for the integrand in (6.3) to be localized at t = 0, which follows from the independence of the integral on the upper limit of integration a. Then (6.3) becomes

$$4\pi \mathcal{C}_{\Delta_1} \mathcal{C}_{\Delta_2} w^{\frac{j-1}{2}} M(w) \int_0^a dt \operatorname{Im} \frac{1}{t+i\epsilon} = -2\pi^2 \mathcal{C}_{\Delta_1} \mathcal{C}_{\Delta_2} w^{\frac{j-1}{2}} M(w)$$

The two-point function \mathcal{E}_1 is, on the other hand, given by (5.9) with $q = \hat{q} \in -H_{d-1}$. This gives then an integral representation for M(w) given by

$$w^{\frac{j-1}{2}}M(w) = -8G\mathcal{N}_{\Delta_1}\mathcal{N}_{\Delta_2}\Gamma\left(2\Delta_1 - 1 + j\right)\Gamma\left(2\Delta_2 - 1 + j\right) \times \\ \times \int_{H_{d-1}} \widetilde{dx}\widetilde{dy} \frac{\Pi\left(x, y\right)}{\left(2\hat{q} \cdot x\right)^{2\Delta_1 - 1 + j}\left(2\hat{p} \cdot y\right)^{2\Delta_2 - 1 + j}}.$$
(6.5)

where we recall that $w^{1/2} + w^{-1/2} = -2\hat{q} \cdot \hat{p}$. Clearly we have that

$$M(w) = w^{1-j}M\left(\frac{1}{w}\right).$$

Finally, using (6.4) and (6.5), we obtain the equivalent result (1.4) for the leading behavior of \mathcal{M}_1 given in the introduction.

6.1 An Example in d = 2

Let us conclude this section with a simple example were we can check our result. We shall consider the case j = 0 corresponding to massless scalar exchange in AdS. The basic amplitude A_1 is given by

$$\frac{\mathcal{C}_{\Delta_1}\mathcal{C}_{\Delta_2}}{\mathbf{p}_{13}^{\Delta_1}\mathbf{p}_{24}^{\Delta_2}}\mathcal{A}_1 = -4i\int_{\mathrm{AdS}_{d+1}}\widetilde{d\mathbf{x}}\frac{\mathcal{C}_{\Delta_1}^2}{(-2\mathbf{x}\cdot\mathbf{p}_1)^{\Delta_1}(-2\mathbf{x}\cdot\mathbf{p}_3)^{\Delta_1}}\mathbf{h}(\mathbf{x}) ,$$

where

$$\mathbf{h}(\mathbf{x}) = -32i\pi G \int_{\mathrm{AdS}_{d+1}} \widetilde{d\mathbf{y}} \mathbf{\Pi}(\mathbf{x}, \mathbf{y}) \frac{\mathcal{C}_{\Delta_2}^2}{(-2\mathbf{y} \cdot \mathbf{p}_2)^{\Delta_2} (-2\mathbf{y} \cdot \mathbf{p}_4)^{\Delta_2}}$$

and where $\mathbf{\Pi}(\mathbf{x}, \mathbf{y})$ is the massless propagator in AdS_{d+1} . We shall concentrate, in particular, on the simple case $d = \Delta_2 = 2$, so that the scalar field dual to the operator \mathcal{O}_2 is massless in AdS_3 . In this case we can use the general technique in [33] and easily compute

$$\mathbf{h}(\mathbf{x}) = -\frac{1}{\left(2\pi\right)^2} \frac{8\pi G}{\mathbf{p}_{24} \left(-2\mathbf{x} \cdot \mathbf{p}_2\right) \left(-2\mathbf{x} \cdot \mathbf{p}_4\right)} ,$$

where we have used $\mathcal{C}_{\Delta} = 1/(2\pi)$ for d = 2. In terms of the standard functions

$$D_{\Delta_{i}}^{d}\left(\mathbf{p}_{i}\right) = \int_{H_{d+1}} \frac{\widetilde{\mathbf{dx}}}{\prod_{i}\left(-2\mathbf{x}\cdot\mathbf{p}_{i}\right)^{\Delta_{i}}},$$

reviewed in appendix A, we conclude, after Wick rotation

$$\int_{\mathrm{AdS}_{d+1}} \widetilde{d\mathbf{x}} \to -i \int_{H_{d+1}} \widetilde{d\mathbf{x}} \; ,$$

that

$$\mathcal{A}_{1} = \frac{8G}{\pi} \mathbf{p}_{13}^{\Delta_{1}} \mathbf{p}_{24} \ D_{\Delta_{1},\Delta_{1},1,1}^{2} \left(\mathbf{p}_{1}, \mathbf{p}_{3}, \mathbf{p}_{2}, \mathbf{p}_{4} \right) \ . \tag{6.6}$$

We may also explicitly compute the integral (1.4), which controls the leading behavior as $z, \bar{z} \to 0$ of $\mathcal{M}_1 = \text{Disc}_z \mathcal{A}_1$. For $\Delta_2 = 2$, j = 0 we can use again the methods of [33] to explicitly perform the y-integral in (1.4). We then arrive at the result

$$\mathcal{M}_1 \simeq -8G \; \frac{\Gamma(2\Delta_1 - 1)}{\Gamma(\Delta_1)^2} \left(-q^2\right)^{\Delta_1} \left(-p^2\right) \; D^0_{2\Delta_1 - 1,1} \left(-q, -p\right) \; .$$

Using the explicit form of $D^0_{2\Delta_1-1,1}$ given in appendix A, we conclude that $\mathcal{M}_1 \simeq -zM(\bar{z}/z)$, where the function M(w) is explicitly given by

$$M(w) = -\frac{4G}{2\Delta_1 - 1} wF\left(1, \Delta_1, 2\Delta_1 \middle| 1 - w\right),$$
(6.7)

where F is the standard hypergeometric function.

Furthermore, we shall restrict our attention to the special case $\Delta_1 = 2$, where the amplitude (6.6) can be explicitly computed [34]

$$\mathcal{A}_1(z,\bar{z}) = -8G \frac{z^2 \bar{z}^2}{(\bar{z}-z)} \left[\frac{1}{1-\bar{z}} \partial - \frac{1}{1-z} \bar{\partial} \right] a(z,\bar{z}) ,$$

where

$$a(z,\bar{z}) = \frac{(1-z)(1-\bar{z})}{(z-\bar{z})} \left[\text{Li}_2(z) - \text{Li}_2(\bar{z}) + \frac{1}{2} \ln(z\bar{z}) \ln\left(\frac{1-z}{1-\bar{z}}\right) \right]$$

and where $\operatorname{Li}_2(z)$ is the dilogarithm. It is easy to check that $a(z, \overline{z}) = a(z^{-1}, \overline{z}^{-1})$, so that we quickly deduce that

Disc_z
$$a(z, \bar{z}) = -\frac{1}{2} \frac{(1-z)(1-\bar{z})}{(z-\bar{z})} \ln\left(\frac{1-z}{1-\bar{z}} \cdot \frac{\bar{z}}{z}\right)$$

Applying to $\text{Disc}_{z} a$ the differential operator relating a with \mathcal{A}_{1} , we obtain an exact expression for the discontinuity of \mathcal{A}_{1}

$$\mathcal{M}_{1} = 4G \frac{z\bar{z}}{(z-\bar{z})^{3}} \left[z^{2} - \bar{z}^{2} + \ln\left(\frac{1-z}{1-\bar{z}} \cdot \frac{\bar{z}}{z}\right) \left(2z\bar{z} - z\bar{z}^{2} - z^{2}\bar{z}\right) \right] .$$

For small z, \bar{z} the above expression simplifies to $\mathcal{M}_1 \simeq -zM(\bar{z}/z)$, with

$$M(w) = -4G \frac{w}{(1-w)^3} \left[1 + 2w \ln(w) - w^2 \right] \,.$$

This is exactly (6.7) for $\Delta_1 = 2$.

7. Shock Wave in the BTZ Black Hole

In this final section, we will extend the previous analysis of the two-point function in the presence of a shock to the case of the Schwarzschild BTZ black hole. Therefore, throughout this section, we shall work in d = 2. The main interest of this calculation is to understand, within the BTZ black hole example,

how spacelike singularities and horizons can be described in terms of CFT amplitudes. This problem was first addressed in [35], where the BTZ geometry is conjectured to be dual to an entangled state between two copies of the CFT located at the two disconnected BTZ boundaries, and later further explored in [19, 20, 21, 22, 23]. In particular, the main goal of [19] is to extract, from CFT correlators, information on the physics behind the horizon, with particular emphasis on the singularity. One can probe physics behind the horizon by studying the two-point function $\langle \mathcal{O}_1(\mathbf{p}_1)\mathcal{O}_1(\mathbf{p}_3)\rangle$ of a boundary operator, where the boundary points are located on the two distinct BTZ asymptotic boundaries. In the case where this operator creates a bulk scalar particle with a large mass m_1 (and therefore large conformal dimension) one may evaluate the two-point function in the semiclassical geodesic approximation as [19]

$$\langle \mathcal{O}_1(\mathbf{p}_1)\mathcal{O}_1(\mathbf{p}_3)\rangle \simeq \exp\left(-m_1\mathcal{L}\right) ,$$

where \mathcal{L} is the (regularized) proper length of the spacelike geodesic which connects the two boundary points. Such a correlator gives access to the full spacetime, including the region behind the horizon. Extensions of these ideas in d = 5 were carried out in [20, 21]. On a different line [36], these two-point functions may also be used in the computation of greybody factors for BTZ black holes.

In what follows, we shall extend the results of [19] and compute the two-point function in the presence of a shock wave along the black hole horizon. As for the pure AdS case, this should be related to a specific kinematical regime, dominated by gravitational exchange, of the full four-point function in the entangled thermal state of the CFT. Therefore, this computation contains non-perturbative information about the dual CFT, which is probed, beyond the semiclassical gravitational regime, at finite G. These results could then allow us to study, following reasonings along the lines of [19, 20, 21], the physics of the singularity in a full quantum gravity regime. We shall leave a full investigation of these issues to future work, limiting ourselves to the computation of the shock two-point function.

As described in section 2, Anti–de Sitter space AdS_3 is given by the $\mathbb{M}^2 \times \mathbb{M}^2$ embedding

$$-\mathbf{x}^2 = x^+ x^- + x\bar{x} = 1 \; ,$$

where we use light cone coordinates x, \bar{x} on the second \mathbb{M}^2 . As is well know [17, 18], the Schwarzschild BTZ black hole is described by the identifications

$$x \sim e^{\alpha} x$$
, $\bar{x} \sim e^{-\alpha} \bar{x}$, (7.1)

where α is related to the black hole mass M by $\alpha = 2\pi\sqrt{M}$. The region outside the horizon, with $x^- > 0$ and $x^+ < 0$, can be parameterized with coordinates r, t, θ as

$$x^{\pm} = \mp e^{\pm t} \sqrt{r^2 - 1} ,$$

$$x = r e^{\theta},$$

$$\bar{x} = r e^{-\theta} .$$
(7.2)

with metric

$$ds^{2} = -(r^{2}-1) dt^{2} + \frac{dr^{2}}{r^{2}-1} + r^{2}d\theta^{2} .$$

The BTZ identification (7.1) simply amounts to the periodicity $\theta \sim \theta + \alpha$.

The identifications (7.1) clearly leave the surface $x^- = 0$ invariant, and therefore we may still construct a shock geometry along the horizon by considering the gluing condition

$$x^{+} \to x^{+} + h\left(\theta\right) \;,$$

where, at the shock $x^- = 0$, r = 1, we have $x = e^{\theta}$, $\bar{x} = e^{-\theta}$. Clearly, in order to preserve (7.1), we must have that

$$h\left(\theta + \alpha\right) = h\left(\theta\right)$$

If we let ω be the energy of the particle creating the shock and located at $\theta = 0$, the function $h(\theta)$ satisfies

$$\left(\frac{\partial^2}{\partial\theta^2} - 1\right)h(\theta) = -16\pi G\omega \sum_n \delta\left(\theta - \alpha n\right)$$

with $n \in \mathbb{Z}$, whose particular solution, satisfying the periodicity condition, is given by [30]

$$h(\theta) = 8\pi G\omega \sum_{n} e^{-|\theta - \alpha n|}$$

In order to compute the two-point function across the shock, we must extend the results of section 3. Indeed, in section 4 we have used the invariance under translations in the Poincaré patch $x^- > 0$ to place the source point \mathbf{p}_1 at the origin (0, 1, 0) of \mathbb{M}^2 . This is clearly not general enough in the present context, since we are considering the quotient of \mathbb{M}^2 by a boost. We must therefore consider the more general source point

$$\mathbf{p}_1 = \left(-e^t, e^{-t}, e^{\theta}, e^{-\theta}\right) \;,$$

where the last two entries explicitly denote the light cone coordinates on \mathbb{M}^2 . Moreover, we must consider a source which is invariant under (7.1), so we must add all points \mathbf{p}_1 with $\theta \to \theta + \alpha \mathbb{Z}$. We also define the probe point \mathbf{p}_3 after the shock by

$$\mathbf{p}_3 = \left(e^{t'}, -e^{-t'}, e^{\theta'}, e^{-\theta'}\right) \;,$$

where we parameterize the region with $x^- < 0$ and $x^+ > 0$ after the shock using (7.2) with the only change $x^{\pm} = \pm e^{\pm t} \sqrt{r^2 - 1}$. We then have that

$$-2\mathbf{p}_1 \cdot \mathbf{p}_3 = 2\left(\cosh\left(t - t'\right) + \cosh\left(\theta - \theta'\right)\right)$$

Therefore, in the absence of a shock, the basic two–point function of a field of conformal dimension Δ_1 is given by [19]

$$\left\langle \mathcal{O}_1(t,\theta)\mathcal{O}_1(t',\theta')\right\rangle = \mathcal{C}_{\Delta_1} \sum_n \frac{1}{\left(2\cosh\left(t-t'\right)+2\cosh\left(\theta+n\alpha-\theta'\right)\right)^{\Delta_1}}.$$
(7.3)

On the other hand, when the gluing function $h(\theta)$ is non-vanishing, we may use (4.7) to obtain directly the two-point function. More precisely, to obtain the vector q in (4.7) we first re-scale $\mathbf{p}_1 \rightarrow e^t \mathbf{p}_1$ and $\mathbf{p}_3 \rightarrow e^{t'} \mathbf{p}_3$ in order to rescale the p^- coordinates to ± 1 . Then the vector q is the \mathbb{M}^2 part of $-e^{t'} \mathbf{p}_3 - e^t \mathbf{p}_1$, which has light cone components $-(e^{t'+\theta'} + e^{t+\theta}, e^{t'-\theta'} + e^{t-\theta})$. Summing over images of the initial source point, we then obtain the final result

$$\begin{split} \left\langle \mathcal{O}_{1}(t,\theta)\mathcal{O}_{1}(t',\theta')\right\rangle_{\mathrm{shock}} &= \mathcal{C}_{\Delta_{1}}\mathcal{N}_{\Delta_{1}}\Gamma\left(2\Delta_{1}\right) \ e^{\Delta_{1}(t+t')} \times \\ &\times \sum_{n} \int \frac{d\chi}{\left(2e^{t}\cosh\left(\theta + \alpha n - \chi\right) + 2e^{t'}\cosh\left(\theta' - \chi\right) + h\left(\chi\right)\right)^{2\Delta_{1}}} \ , \end{split}$$

which extends (7.3) to the full BTZ shock geometry. We shall leave a full exploration of the above result, including its relation to the full four–point function in the entangled thermal state of the CFT, for future research.

8. Future Work

This paper is a first step towards the understanding of the eikonal approximation in the context of the AdS/CFT correspondence. We were able to understand the AdS eikonal kinematical regime at tree level, relating the two-point function in the presence of a shock wave to the *discontinuity* across a kinematical branch cut of the dual CFT four-point function associated to the Witten diagram in figure 1(b). Thus, in order to fully reconstruct the four-point amplitude, extra information is needed: the monodromy alone is not enough. As such, the understanding of the full eikonal re-summation is still missing and we leave it for future study. Nonetheless, in a companion paper [16] we explore the CFT consequences of the main result here obtained, and conjecture a possible resolution to the present problem concerning the reconstruction of the full four-point function.

Let us then conclude with other future directions of investigation:

- All the discussion of this paper has been done for pure AdS. It is possible that the full discussion can be generalized to AdS × compact spaces and to superspaces. This is important for applications of our results in the specific realizations of the AdS/CFT correspondence.
- We have considered purely field theoretic interactions, neglecting all string effects. In flat space, on the other hand, it is known that, in the eikonal limit, the leading string effects simply Reggeize the gravitational interaction lowering its effective spin j from 2 to $2 + \alpha' t$. Reggeized interactions can then be re-summed as usual. It would be important to include this leading correction in the context of AdS physics, following the work of [37, 38].
- Eikonal formulæ have an even greater range of validity in flat space, as shown in [11]. In the presence of a full string theoretic formulation of the interactions, the phase shift becomes an operator defining an explicitly unitary eikonal *S*-matrix. String effects are more than just Reggeization, but are still under control. The extension of these results to AdS would then be the next logical step, after the previous points have been understood.
- It is of fundamental importance to extend the results of this paper to the BTZ geometry. In particular, one should be able to relate the two-point function computed in section 7 to a four-point function in the BTZ background. If this program can be carried to completion, it would yield information about thermal correlators at finite G, which should probe spacetime, and in particular the singularity, in a truly quantum gravity regime.
- Finally, it would be of outmost importance to test all these results against computations performed directly in the CFT duals at finite N, possibly at weak coupling.

Acknowledgments

Our research is supported in part by INFN, by the MIUR–COFIN contract 2003–023852, by the EU contracts MRTN–CT–2004–503369, MRTN–CT–2004–512194, by the INTAS contract 03–51–6346, by the NATO grant PST.CLG.978785 and by the FCT contract POCTI/FNU/38004/2001. LC is supported by the MIUR contract "Rientro dei cervelli" part VII. MSC was partially supported by the FCT grant SFRH/BSAB/530/2005. JP is funded by the FCT fellowship SFRH/BD/9248/2002. *Centro de Física do Porto* is partially funded by FCT through the POCTI program.

A. Propagators and Contact *n*-Point Functions

Let \mathbf{x} , \mathbf{y} be two points in AdS_{d+1} or H_{d+1} , satisfying $\mathbf{x}^2 = \mathbf{y}^2 = -1$. Define the chordal distance

$$z = -\frac{1}{4} \left(\mathbf{x} - \mathbf{y} \right)^2 = \frac{1}{2} \left(1 + \mathbf{x} \cdot \mathbf{y} \right) \,.$$

The scalar propagator $\mathbf{\Pi}(\mathbf{x}, \mathbf{y})$ of a scalar field of mass m, normalized to

$$\begin{bmatrix} \Box_{\mathrm{AdS}_{d+1}} - m^2 \end{bmatrix} \mathbf{\Pi} (\mathbf{x}, \mathbf{y}) = i \,\delta(\mathbf{x}, \mathbf{y}) , \qquad (\text{on } \mathrm{AdS}_{d+1}) ,$$
$$\begin{bmatrix} \Box_{H_{d+1}} - m^2 \end{bmatrix} \mathbf{\Pi} (\mathbf{x}, \mathbf{y}) = - \,\delta(\mathbf{x}, \mathbf{y}) , \qquad (\text{on } H_{d+1}) ,$$

is given explicitly by

$$\mathbf{\Pi} = \frac{1}{(4\pi)^{\frac{d+1}{2}}} \frac{\Gamma\left(\Delta\right)\Gamma\left(\frac{2\Delta-d+1}{2}\right)}{\Gamma\left(2\Delta-d+1\right)} \frac{1}{(-z)^{\Delta}} F\left(\Delta, \frac{2\Delta-d+1}{2}, 2\Delta-d+1 \middle| \frac{1}{z}\right) ,$$

where Δ is the conformal dimension of the dual boundary operator $2\Delta = d + \sqrt{d^2 + 4m^2}$. In particular, in this paper, we shall mostly denote with $\mathbf{\Pi}(\mathbf{x}, \mathbf{y})$ the Minkowskian massless propagator in AdS_{d+1} and with $\mathbf{\Pi}(\mathbf{x}, \mathbf{y})$ the Euclidean massive propagator on H_{d-1} of conformal dimension d-1. They are explicitly given by

$$\mathbf{\Pi} = \frac{\Gamma\left(\frac{d+1}{2}\right)}{d\left(4\pi\right)^{\frac{d+1}{2}}} \frac{1}{(-z)^d} F\left(d, \frac{d+1}{2}, d+1 \middle| \frac{1}{z}\right)$$

and by

$$\Pi = \frac{\Gamma\left(\frac{d+1}{2}\right)}{d(d-1)\left(4\pi\right)^{\frac{d-1}{2}}} \frac{1}{(-z)^{d-1}} F\left(d-1, \frac{d+1}{2}, d+1 \middle| \frac{1}{z}\right).$$

We also introduce the contact n-point functions

$$D_{\Delta_i}^d \left(\mathbf{p}_i \right) = \int_{H_{d+1}} \widetilde{\mathbf{dy}} \prod_i \frac{1}{\left(-2\mathbf{y} \cdot \mathbf{p}_i \right)^{\Delta_i}} \,.$$

They are given by the integral representation

$$D_{\Delta_{i}}^{d}(\mathbf{p}_{i}) = \pi^{\frac{d}{2}} \frac{\Gamma\left(\frac{\Delta-d}{2}\right)}{\prod_{i} \Gamma\left(\Delta_{i}\right)} \int \prod_{i} dt_{i} t_{i}^{\Delta_{i}-1} e^{-\frac{1}{2}\sum_{i,j} t_{i}t_{j}} \mathbf{p}_{ij}$$
$$= \frac{\pi^{\frac{d}{2}}}{2} \frac{\Gamma\left(\frac{\Delta-d}{2}\right)\Gamma\left(\frac{\Delta}{2}\right)}{\prod_{i} \Gamma\left(\Delta_{i}\right)} \int \prod_{i} dt_{i} t_{i}^{\Delta_{i}-1} \frac{\delta\left(\sum_{i} t_{i}-1\right)}{\left(\frac{1}{2}\sum_{i,j} t_{i}t_{j}} \mathbf{p}_{ij}\right)^{\frac{\Delta}{2}}}$$

,

with $\Delta = \sum_i \Delta_i$ and with $\mathbf{p}_{ij} = -2\mathbf{p}_i \cdot \mathbf{p}_j$. The two-point function integral can be explicitly computed as

$$D_{\Delta_1,\Delta_2}^d\left(\mathbf{p}_1,\mathbf{p}_2\right) = \frac{1}{\left(-\mathbf{p}_1^2\right)^{\frac{\Delta_1}{2}}\left(-\mathbf{p}_2^2\right)^{\frac{\Delta_2}{2}}} \frac{\pi^{\frac{d}{2}}}{2} \frac{\Gamma\left(\frac{\Delta-d}{2}\right)\Gamma\left(\frac{\Delta}{2}\right)}{\Gamma\left(\Delta\right)} \alpha^{\Delta_2} F\left(\Delta_2,\frac{\Delta}{2},\Delta\middle| 1-\alpha^2\right) ,$$

where

$$\alpha + \frac{1}{\alpha} = \frac{-2\mathbf{p}_1 \cdot \mathbf{p}_2}{\left(-\mathbf{p}_1^2\right)^{\frac{1}{2}} \left(-\mathbf{p}_2^2\right)^{\frac{1}{2}}}$$

Moreover, as shown in [34], the four-point function $D^2_{2,2,1,1}$ can be explicitly computed in terms of standard one loop box integrals, as reviewed in section 6.1.

B. Explicit Computations in Poincaré Coordinates

The reader who is familiar with the calculation of correlation functions in AdS in, *e.g.*, [5, 3, 24], will find in the present appendix a pedagogical and very explicit introduction to the calculations of the shock two–point function performed in the bulk of the paper.

Let us recall two standard sets of coordinates in AdS_{d+1} . We first have the usual Poincaré coordinates (z, z^{μ}) , parameterizing the Poincaré patch $x^{-} > 0$. They are defined by

$$\mathbf{x} = (x^+, x^-, x^\mu) = \frac{1}{z} (z^2 + z^\mu z_\mu, 1, z^\mu) ,$$

with the AdS metric taking the standard conformally flat form

$$ds^2 \left(\operatorname{AdS}_{d+1} \right) = \frac{dz^2 + dz^{\mu} dz_{\mu}}{z^2}$$

Another useful set of coordinates, parameterizing the region $x^{\mu}x_{\mu} = x^{+}x^{-} - 1 < 0$ near the shock, is given by null coordinates (u^{+}, u^{-}, u^{μ}) with $u^{\mu} \in H_{d-1}$, where now

$$x^{+} = \frac{4u^{+}}{4 + u^{+}u^{-}}, \qquad x^{-} = \frac{4u^{-}}{4 + u^{+}u^{-}}, \qquad (B.1)$$
$$x^{\mu} = \frac{4 - u^{+}u^{-}}{4 + u^{+}u^{-}} u^{\mu}.$$

Here, u^{μ} denotes a point along the transverse hyperboloid, which is parameterized in general by d-1 angular variables. The AdS metric now reads

$$ds^{2} (\mathrm{AdS}_{d+1}) = -\frac{16du^{+}du^{-}}{(4+u^{+}u^{-})^{2}} + \left(\frac{4-u^{+}u^{-}}{4+u^{+}u^{-}}\right)^{2} ds^{2} (H_{d-1}) ,$$

with volume form given by

$$\epsilon_{\text{AdS}_{d+1}} = 8 \frac{(4 - u^+ u^-)^{d-1}}{(4 + u^+ u^-)^{d+1}} du^+ du^- \epsilon_{H_{d-1}} .$$
(B.2)

We shall mostly work in d = 2, where

$$u^{0} \pm u^{1} = e^{\pm \chi}, \qquad ds^{2} (H_{1}) = d\chi^{2}, \qquad \epsilon_{H_{1}} = d\chi.$$

We now recall the standard computation of the AdS boundary–to–boundary two–point function, starting with Poincaré coordinates. We parameterize points on the boundary as always with p_1^{μ} , where the boundary point is given in global embedding coordinates by

$$\mathbf{p}_1 = (p_1^{\mu} p_{1\mu}, 1, p_1^{\mu})$$
.

Since

$$-2\mathbf{p}_{1} \cdot \mathbf{x} = \frac{1}{z} \left(z^{2} + \left(z^{\mu} - p_{1}^{\mu} \right)^{2} \right)$$

we obtain the usual expression for the bulk-to-boundary propagator

$$K(z, z^{\mu}; p_1^{\mu}) = C_{\Delta} \left(\frac{z}{z^2 + (z^{\mu} - p_1^{\mu})^2}\right)^{\Delta}.$$

Given boundary data $\phi_0(p_1^{\mu})$, the bulk scalar field value is given in terms of the propagator by [3, 24]

$$\phi(z, z^{\mu}) = \int d^d p_1 \ K(z, z^{\mu}; p_1^{\mu}) \ \phi_0(p_1^{\mu}).$$

Throughout the paper, the propagator K is taken to be the limit of the bulk-to-bulk propagator Π , and its normalization differs from the standard one in the literature [5, 3] by a factor of $2\Delta - d$. Therefore $\lim_{z\to 0} z^{\Delta-d}\phi(z, z^{\mu}) = (2\Delta - d)^{-1}\phi_0(z^{\mu})$. Moreover, the two-point function is given by

$$\left\langle \mathcal{O}(p_1^{\mu})\mathcal{O}(p_2^{\mu})\right\rangle = \frac{(2\Delta - d)}{\Delta} \lim_{\epsilon \to 0} \int d^d z \ \epsilon^{1-d} K\left(\epsilon, z^{\mu}; p_1^{\mu}\right) \left. \frac{\partial}{\partial z} K\left(z, z^{\mu}; p_2^{\mu}\right) \right|_{z=\epsilon}$$

and it follows that

$$\langle \mathcal{O}(p_1)\mathcal{O}(p_2)\rangle = \frac{\mathcal{C}_{\Delta}}{|p_1 - p_2|^{2\Delta}}.$$
 (B.3)

,

Recall that [24] the coefficient $(2\Delta - d)/\Delta$ arises from a careful treatment of regularization at the boundary.

In the following we shall compute the two-point function, in the presence of the shock wave, using null coordinates. It is then instructive to repeat the calculation above in these coordinates. A point on the boundary with $u^+u^- = -4$ is given by

$$\mathbf{p}_1 = \left(-\frac{2}{u_1^-}, \frac{u_1^-}{2}, u_1^{\mu}\right),$$

and the bulk-to-boundary propagator is now given by

$$\frac{\mathcal{C}_{\Delta}}{(-2\mathbf{p}\cdot\mathbf{x})^{\Delta}} = \mathcal{C}_{\Delta} \left[\frac{(4+u^+u^-)\,u_1^-u^-}{2u^+u^-\left(u_1^-\right)^2 - 8\,(u^-)^2 - 2\,(4-u^+u^-)\,u_1^-u^-\,u_1\cdot u} \right]^{\Delta}$$

Sending the point \mathbf{x} to \mathbf{p}_2 on the boundary one obtains the two-point function in null coordinates as

$$\left\langle \mathcal{O}(u_1^-, u_1^{\mu}) \mathcal{O}(u_2^-, u_2^{\mu}) \right\rangle = \mathcal{C}_{\Delta} \left[\frac{u_1^- u_2^-}{\left(u_1^- u_1^{\mu} - u_2^- u_2^{\mu}\right)^2} \right]^{\Delta}$$

In the presence of a shock the original metric in null coordinates gains an additional term

$$ds^{2} (\mathrm{AdS}_{3}) + (du^{-})^{2} \delta (u^{-}) h (\chi) ,$$

where from now on we specialize to the case d = 2 for concreteness. Recall that the function $h(\chi)$ satisfies

$$\left(\frac{\partial^2}{\partial\chi^2} - 1\right)h(\chi) = -16\pi G\omega\delta\left(\chi\right) \;,$$

so that the particular solution satisfying $\lim_{\chi \to \pm \infty} h(\chi) = 0$ is given by

$$h(\chi) = 8\pi G \omega e^{-|\chi|}$$

We now have all the required data in order to proceed with the calculation of the two-point function in the AdS shock wave background. The geometry is described by a metric $g_{mn} + \delta g_{mn}$, where only δg_{--} is non-vanishing and where $g^{--} = 0$. Therefore, the volume form is insensitive to δg_{mn} and is given by ϵ_{AdS_3} in (B.2). One can also compute the inverse metric, $(g + \delta g)^{mn} = g^{mn} - \delta g^{mn}$, with single non-vanishing component $\delta g^{++} = 4\delta (u^-) h(\chi)$. The action for a scalar field in the AdS shock wave background is then

$$S[\phi] = S_0[\phi] + \frac{1}{2} \int \epsilon_{\text{AdS}_3} \left(\delta g^{mn} \partial_m \phi \partial_n \phi \right)$$

where $S_0[\phi]$ is the standard AdS action for a scalar field, and the new term has support on the shock wave alone, as it includes a delta-function restricting it to $u^- = 0$. This new term is what we shall call the shock wave vertex; it is a new 2-vertex needed to compute the two-point function in the AdS shock wave background, and it is precisely located at the position of the shock wave. It is given explicitly by

$$\int du^+ d\chi \ h\left(\chi\right) \ \partial_+ \phi \partial_+ \phi$$

One may now compute the leading correction to the two-point function (B.3) in the AdS shock wave background. At a graphical level this is rather simple: the leading graph includes two boundary-to-bulk propagators, which meet at the shock wave 2-vertex; the higher order graphs includes two boundary-tobulk propagators, and n different shock wave 2-vertices connected by n-1 bulk-to-bulk propagators. The leading correction is simply given by

$$2\mathcal{C}_{\Delta}^{2} \int du^{+} d\chi \ h(\chi) \ \partial_{+} \left(-2\mathbf{p}_{1} \cdot \mathbf{x} + i\epsilon\right)^{-\Delta} \partial_{+} \left(-2\mathbf{p}_{2} \cdot \mathbf{x} + i\epsilon\right)^{-\Delta} ,$$

where **x** is given explicitly in terms of u^{\pm} , u^{μ} in (B.1) and where the boundary points \mathbf{p}_1 , \mathbf{p}_2 are explicitly given by $\mathbf{p}_1 = (p_1^{\mu} p_{1\mu}, 1, p_{\mu})$ and $\mathbf{p}_2 = -(p_2^{\mu} p_{2\mu}, 1, p_2^{\mu})$. Working always in null coordinates, and using that, along the shock at $u^- = 0$ we have

$$(-2\mathbf{p}_1 \cdot \mathbf{x} + i\epsilon)^{-\Delta} = \frac{i^{-\Delta}}{\Gamma(\Delta)} \int ds_1 \ s_1^{\Delta - 1} e^{is_1(u^+ - 2u \cdot p_1)} ,$$
$$(-2\mathbf{p}_2 \cdot \mathbf{x} + i\epsilon)^{-\Delta} = \frac{i^{-\Delta}}{\Gamma(\Delta)} \int ds_2 \ s_2^{\Delta - 1} e^{is_2(-u^+ + 2u \cdot p_2)} ,$$

we obtain

$$2\mathcal{C}_{\Delta}^{2} \frac{i^{-2\Delta}}{\Gamma(\Delta)^{2}} \int ds_{1} ds_{2} \ s_{1}^{\Delta} s_{2}^{\Delta} \int du^{+} d\chi \ h(\chi) \ e^{i(s_{1}-s_{2})u^{+}} e^{2i(s_{2}p_{2}-s_{1}p_{1})\cdot u} \ .$$

Integrating in u^+ we obtain $2\pi\delta(s_1 - s_2)$ and therefore we finally get

$$4\pi \mathcal{C}_{\Delta}^{2} \frac{i^{-2\Delta}}{\Gamma(\Delta)^{2}} \int ds \ s^{2\Delta} \int d\chi \ h(\chi) \ e^{2is(p_{2}-p_{1})\cdot u}$$
$$= -2\pi \mathcal{C}_{\Delta} \mathcal{N}_{\Delta} \Gamma(2\Delta+1) \int d\chi \ \frac{h(\chi)}{\left[2\left(p_{2}-p_{1}\right)\cdot u\right]^{2\Delta+1}} ,$$

which matches exactly the result (5.1) in the bulk of the paper. In this particular two-dimensional case one may further compute explicitly the χ integral as

$$8\pi G\omega \int d\chi \; \frac{e^{-|\chi|}}{[-q e^{-\chi} - \bar{q} e^{\chi}]^{2\Delta + 1}} \; , \label{eq:gamma-star}$$

where

$$q, \bar{q} = (p_2^0 - p_1^0) \pm (p_2^1 - p_1^1)$$
.

Computing the integral one obtains the result(here F is the standard $_2F_1$ hypergeometric function),

$$-G\omega \frac{8\pi^2 \mathcal{C}_{\Delta} \mathcal{N}_{\Delta} \Gamma\left(2\Delta+1\right)}{\left(\Delta+1\right)} \left[\frac{1}{\left(-q\right)^{2\Delta+1}} F\left(\Delta+1, 2\Delta+1, \Delta+2\left|-\frac{\bar{q}}{q}\right) + \frac{1}{\left(-\bar{q}\right)^{2\Delta+1}} F\left(\Delta+1, 2\Delta+1, \Delta+2\left|-\frac{\bar{q}}{\bar{q}}\right) \right] .$$

In order to proceed to higher orders in G, obtaining the exact two-point function in the AdS shock wave background, we would need to compute graphs with an arbitrary number of shock wave vertices. On the other hand, this immediately poses a problem in the calculation. A general graph includes bulk to bulk propagators between the vertices which are positioned along the shock surface. Since the geodesic distance of two points along the shock is insensitive to the v coordinate, the naive computation of the graph produces divergences coming from the integrations along the light cone coordinate v. This means that, in order to compute higher order contributions to the shock wave two-point function, one first needs to devise a suitable regularization of these graphs. In section 4 we have solved this problem using a generalization of the technique introduced by 't Hooft in [9].

References

- J. M. Maldacena, The Large N Limit of Superconformal Field Theories and Supergravity, Adv. Theor. Math. Phys. 2 (1998) 231, [arXiv:hep-th/9711200].
- S. S. Gubser, I. R. Klebanov and A. M. Polyakov, Gauge Theory Correlators from Non-Critical String Theory, Phys. Lett. B428 (1998) 105, [arXiv:hep-th/9802109].
- [3] E. Witten, Anti-de Sitter Space and Holography, Adv. Theor. Math. Phys. 2 (1998) 253, [arXiv:hep-th/9802150].
- [4] O. Aharony, S. S. Gubser, J. M. Maldacena, H. Ooguri and Y. Oz, Large N Field Theories, String Theory and Gravity, Phys. Rept. 323 (2000) 183, [arXiv:hep-th/9905111].
- [5] E. D'Hoker and D. Z. Freedman, Supersymmetric Gauge Theories and the AdS/CFT Correspondence, [arXiv:hep-th/0201253].
- [6] E. D'Hoker, D. Z. Freedman, S. D. Mathur, A. Matusis and L. Rastelli, Graviton Exchange and Complete 4-Point Functions in the AdS/CFT Correspondence, Nucl. Phys. B562 (1999) 353, [arXiv:hep-th/9903196].
- [7] E. D'Hoker, S. D. Mathur, A. Matusis and L. Rastelli, The Operator Product Expansion of $\mathcal{N} = 4$ SYM and the 4-Point Functions of Supergravity, Nucl. Phys. B589 (2000) 38, [arXiv:hep-th/9911222].
- [8] M. Levy and J. Sucher, Eikonal Approximation in Quantum Field Theory, Phys. Rev. 186 (1969) 1656.
- [9] G. 't Hooft, Graviton Dominance in Ultrahigh–Energy Scattering, Phys. Lett. B198 (1987) 61.
- [10] D. Kabat and M. Ortiz, Eikonal Quantum Gravity and Planckian Scattering, Nucl. Phys. B388 (1992) 570, [arXiv:hep-th/9203082].
- [11] D. Amati, M. Ciafaloni and G. Veneziano, Superstring Collisions at Planckian Energies, Phys. Lett. B197 (1987) 81.
- [12] G. 't Hooft, Nonperturbative Two Particle Scattering Amplitudes in (2+1)-Dimensional Quantum Gravity, Commun. Math. Phys. 117 (1988) 685.
- [13] S. Deser and R. Jackiw, Classical and Quantum Scattering on a Cone, Commun. Math. Phys. 118 (1988) 495.
- [14] S. Deser, J. G. McCarthy and A. R. Steif, Ultra-Planck Scattering in D = 3 Gravity Theories, Nucl. Phys. B412 (1994) 305, [arXiv:hep-th/9307092].
- [15] P. C. Aichelburg and R. U. Sexl, On the Gravitational Field of a Massless Particle, Gen. Rel. Grav. 2 (1971) 303.
- [16] L. Cornalba, M. S. Costa, J. Penedones and R. Schiappa, Eikonal Approximation in AdS/CFT: Conformal Partial-Waves and Finite N Four-Point Functions, [arXiv:hep-th/0611123].
- [17] M. Bañados, C. Teitelboim and J. Zanelli, *The Black Hole in Three-Dimensional Spacetime*, Phys. Rev. Lett. 69 (1992) 1849, [arXiv:hep-th/9204099].
- [18] M. Bañados, M. Henneaux, C. Teitelboim and J. Zanelli, Geometry of the (2+1) Black Hole, Phys. Rev. D48 (1993) 1506, [arXiv:gr-qc/9302012].
- [19] P. Kraus, H. Ooguri and S. Shenker, Inside the Horizon with AdS/CFT, Phys. Rev. D67 (2003) 124022, [arXiv:hep-th/0212277].
- [20] L. Fidkowski, V. Hubeny, M. Kleban and S. Shenker, The Black Hole Singularity in AdS/CFT, JHEP 0402 (2004) 014, [arXiv:hep-th/0306170].
- [21] G. Festuccia and H. Liu, Excursions Beyond the Horizon: Black Hole Singularities in Yang-Mills Theories 1, JHEP 0604 (2006) 044, [arXiv:hep-th/0506202].

- [22] J. F. Barbón and E. Rabinovici, Very Long Time Scales and Black Hole Thermal Equilibrium, JHEP 0311 (2003) 047, [arXiv:hep-th/0308063].
- [23] V. E. Hubeny, H. Liu and M. Rangamani, Bulk-Cone Singularities & Signatures of Horizon Formation in AdS/CFT, [arXiv:hep-th/0610041].
- [24] D. Z. Freedman, S. D. Mathur, A. Matusis and L. Rastelli, Correlation Functions in the CFT_d/AdS_{d+1} Correspondence, Nucl. Phys. B546 (1999) 96, [arXiv:hep-th/9804058].
- [25] F. A. Dolan and H. Osborn, Conformal Partial Waves and the Operator Product Expansion, Nucl. Phys. B678 (2004) 491, [arXiv:hep-th/0309180].
- [26] F. A. Dolan and H. Osborn, Conformal Four-Point Functions and the Operator Product Expansion, Nucl. Phys. B599 (2001) 459, [arXiv:hep-th/0011040].
- [27] T. Dray and G. 't Hooft, The Gravitational Shock Wave of a Massless Particle, Nucl. Phys. B253 (1985) 173.
- [28] M. Hotta and M. Tanaka, Shock Wave Geometry with Non-Vanishing Cosmological Constant, Class. Quant. Grav. 10 (1993) 307.
- [29] J. Podolský and J. B. Griffiths, Impulsive Gravitational Waves Generated by Null Particles in de Sitter and Anti-de Sitter Backgrounds, Phys. Rev. D56 (1997) 4756.
- [30] K. Sfetsos, On Gravitational Shock Waves in Curved Spacetimes, Nucl. Phys. B436 (1995) 721, [arXiv:hep-th/9408169].
- [31] G. T. Horowitz and N. Itzhaki, Black Holes, Shock Waves and Causality in the AdS/CFT Correspondence, JHEP 9902 (1999) 010, [arXiv:hep-th/9901012].
- [32] I. R. Klebanov and E. Witten, AdS/CFT Correspondence and Symmetry Breaking, Nucl. Phys. B556 (1999) 89, [arXiv:hep-th/9905104].
- [33] E. D'Hoker, D. Z. Freedman and L. Rastelli, AdS/CFT 4-Point Functions: How to Succeed at z-Integrals Without Really Trying, Nucl. Phys. B562 (1999) 395, [arXiv:hep-th/9905049].
- [34] M. Bianchi, M. B. Green, S. Kovacs and G. Rossi, Instantons in Supersymmetric Yang-Mills and D-Instantons in IIB Superstring Theory, JHEP 9808 (1998) 013, [arXiv:hep-th/9807033].
- [35] J. Maldacena, Eternal Black Holes in Anti-de Sitter, JHEP 0304 (2003) 021, [arXiv:hep-th/0106112].
- [36] H. Muller-Kirsten, N. Ohta and J-G. Zhou, AdS₃/CFT Correspondence, Poincaré Vacuum State and Greybody Factors in BTZ Black Holes, Phys. Lett. B445 (1999) 287, [arXiv:hep-th/9809193].
- [37] R. C. Brower, J. Polchinski, M. J. Strassler and C. I. Tan, The Pomeron and Gauge/String Duality, [arXiv:hep-th/0603115].
- [38] J. Polchinski and M. J. Strassler, Hard Scattering and Gauge/String Duality, Phys. Rev. Lett. 88 (2002) 031601, [arXiv:hep-th/0109174].