



# Fabrication of Triethylenetetramine Terminal Hyperbranched Dendrimer-Like Polymer Modified Silica Gel and Its Prominent Recovery Toward Au (III)

Ying Zhang, Rongjun Qu\*, Ting Xu, Yu Zhang, Changmei Sun, Chunnuan Ji and Ying Wang

School of Chemistry and Materials Science, Ludong University, Yantai, China

To further increase the quantity and density of functional groups on adsorbent, terminal triethylenetetramine hyperbranched dendrimer-like polymer modified silica-gel (SG-TETA and SG-TETA2) was synthesized. The hyperbranched dendrimer-like polymer was successfully introduced onto silica gel and new cavities were formed, which was demonstrated by FTIR, SEM, and BET. The highest adsorption capacities of SG-TETA and SG-TETA2 obtained from Langmuir model toward Au(III) were 2.11, and 2.27 mmol g<sup>-1</sup>, respectively, indicating that SG-TETA2 possessing more functional groups had a better adsorption ability. Moreover, the adsorbents combined with Au(III) ion through chelation and electrostatic attraction mechanism, after which reduction reactions for Au(III) ion loaded on adsorbents proceeded. SG-TETA2 had better adsorption selectivity than SG-TETA in removing Au(III) in Au-existed ion solution systems. SG-TETA2 had higher overall adsorption capacities compared to silica-gel-based hyperbranched polymers functionalized by diethylenetriamine. Therefore, the effective recovery makes SG-TETA2 a practical adsorbent in removing Au(III) ion from e-wastes and industrial effluents with much prospect.

#### **OPEN ACCESS**

#### Edited by:

Marta Gmurek, Lodz University of Technology, Poland

#### Reviewed by:

Maria Helena Gil, University of Coimbra, Portugal Shixing Wang, Kunming University, China

> \*Correspondence: Rongjun Qu rongjunqu@sohu.com

#### Specialty section:

This article was submitted to Chemical and Process Engineering, a section of the journal Frontiers in Chemistry

> Received: 31 May 2019 Accepted: 30 July 2019 Published: 14 August 2019

#### Citation:

Zhang Y, Qu R, Xu T, Zhang Y, Sun C, Ji C and Wang Y (2019) Fabrication of Triethylenetetramine Terminal Hyperbranched Dendrimer-Like Polymer Modified Silica Gel and Its Prominent Recovery Toward Au (III). Front. Chem. 7:577. doi: 10.3389/fchem.2019.00577 Keywords: silica-gel, triethylenetetramine, dendrimer-like highly branched polymer, Au(III), adsorption

## INTRODUCTION

Gold (Au) is an indispensable and important precious metals that performs many functions, as it is one of the raw materials commonly found in electronics, catalysts, anti-corrosion materials (Das, 2010; Chen et al., 2015; Vojoudi et al., 2017). The extraction and recovery of Au(III) are not easy because the golden content in environmental, geological, and electronic materials is very low. With the industrial demand and its value rising steeply in recent years, the economic incentive to increase recycling or recovery of Au(III) from waste solutions has risen as well (Zhang et al., 2017). A variety of techniques such as chemical precipitation (Soylak and Tuzen, 2008; Boudesocque et al., 2014), membrane separation (Kargari et al., 2006; Wang et al., 2017), solvent extraction (Vidhate et al., 2015), and adsorption (Zhen et al., 2016; Tofan et al., 2017; Yu and Fein, 2017) have been introduced into enrich, and recover gold from waste water. Among these methods, the adsorption method has been evaluated as the most effective way, with attractive features such as easy operation, low-cost, and is particularly suitable for recovering the low level of gold which exists in industry wastewater.

Stable performance of matrix and effective chelating groups are the basic conditions of promising adsorbents. Nitrogen-containing adsorbents are commonly used as one of the most

effective adsorbents for recovering Au(III). Plenty of designed adsorbents with high nitrogen content have been applied to selectively adsorb Au(III) from aqueous solution (Ahamed et al., 2013; Ebrahimzadeh et al., 2013; Tofan et al., 2017). Theory and empirical study indicate that nitrogen-containing adsorbents possess not only high adsorption capacities but excellent selectivity for binding Au(III).

The poly(amidoamine) (PAMAM) dendrimers exhibit excellent adsorption performance, relying on its unique threedimensional steric configuration, and nanoscale shape, and topography exactly matching high density nitrogen-containing sites. The hyper-branched structures, lots of cavities and the presence of multiple functional groups between the branches can be useful in trapping other molecules (Vunain et al., 2016; Sajid et al., 2018). PAMAM dendrimers contain a high density of nitrogen ligands belonging to nitrogen functional groups such as amines and amides, and have strong chelating affinity with metal ions (Zarghami et al., 2016; Hayati et al., 2017; Ma et al., 2017). The PAMAM dendrimers are typically fabricated via repeated two-step process including Michael addition reaction and amidation with methyl acrylate (MA) and ethylene diamine (EDA). Notably, ethylene diamine is the most common choice for the repeating reaction to increase the nitrogencontaining functional groups. However, there are some other polyethylene polyamines, including diethylenetriamine (DETA), triethylenetetramine (TETA), tetraethylenepentamine (TEPA), besides EDA which might be a better option, which have more nitrogen active sites. Our group (Zhang et al., 2015) has been trying to prepare a PAMAM dendrimer-like polymer adsorbent using DETA as a reaction unit by combination of homogeneous and heterogeneous methods, and found the synthetic adsorbents had great adsorption for Au(III) influences. It's also important to note that it was difficult to obtain prospective nitrogen content on dendrimers through a completely "heterogeneous method" because steric hindrance generated from the grafted dendrimers (Qu et al., 2006). Although the completely "homogeneous method" was improved a lot, the purification progress is hard to operate (Qu et al., 2014). Meanwhile, no one had published about using long-chain TETA as a reaction unit for the synthesis of highly branched PAMAM polymer adsorption materials.

In this work, triethylenetetramine terminal hyperbranched dendrimer-like polymer modified silica gel adsorbents were synthesized based the prepared method of PAMAM, still with the combination of homogeneous method, and heterogeneous method. The objectives of this work were to probe the influences of long-chain TETA on the adsorption properties of the sort of adsorbents. More importantly, the selective adsorption performance, and adsorption mechanic for Au(III) were given.

#### MATERIALS AND METHODS

#### **Materials**

Spherical silica-gel (particle size: 60–100 mesh) was obtained from Aladdin and activated as reported (Zhang et al., 2009).  $\gamma$ -Chloropropyltrimethoxysilane (CPTS) was bought from Qufu wanda chemical co. and used as received. MA and TETA were

analytical reagent grade. HAuCl<sub>4</sub>·4H<sub>2</sub>O was purchased from Sinopharm Chemical Reagent Co.

#### Instruments and Apparatus

The morphology was taken using a SU8010 (Hitachi, Japan). FTIR spectra were reported using a FTIR spectrophotometer Nicolet iS50 (Nicolet, American). Elemental analysis was obtained from the Elementar VarioEL III instrument, Elementar Co., Germany. The nitrogen adsorption–desorption isotherms were performed using ASAP Micromeritics (2020, USA). X-ray photoelectron spectroscopy were performed on ESCALAB Xi<sup>+</sup> (Thermo Fisher Scientific, American). The concentrations of metal ions were supplied on the atomic absorption spectrometer (VARIAN AA240, American).

#### Preparation of SG-TETA, and SG-TETA2

The synthetic process of silica-gel-based dendrimer-like polymers are illustrated in Scheme 1. CPTS-TETA were obtained by according to our previous work (Zhang et al., 2009). CPTS (15 mL, 82.0 mmol) was refluxed with TETA (25 mL, 167.0 mmol) in methanol of 150 mL under protection of nitrogen about 12 h. Then CPTS-TETA was obtained through evaporation of solvent methanol. Next, CPTS-TETA was mixed with 15.0 g of activated silica gel in 150 mL of toluene under mechanical stirring and a nitrogen atmosphere. After continuous shaking under a reflux condition for 12 h, the target product first generation dendrimer adsorbent SG-TETA was extracted in turn with toluene and ethanol, and dried at 50°C for 72 h. The SG-TETA (6.6 g) and MA (16 ml, 176 mmol) were further dispersed in 50 mL methanol for 72 h at 50°C. Then the SG-TETA-MA was produced via filtering and extracting by methanol over 24 h. Next, the SG-TETA-MA (3.0 g) was treated with 60 ml (402 mmol) of TETA in 100 mL of methanol at 50°C for 5 days in water bath. Finally, the second generation dendrimer adsorbent SG-TETA2 was obtained after filtrating, washing and drying.

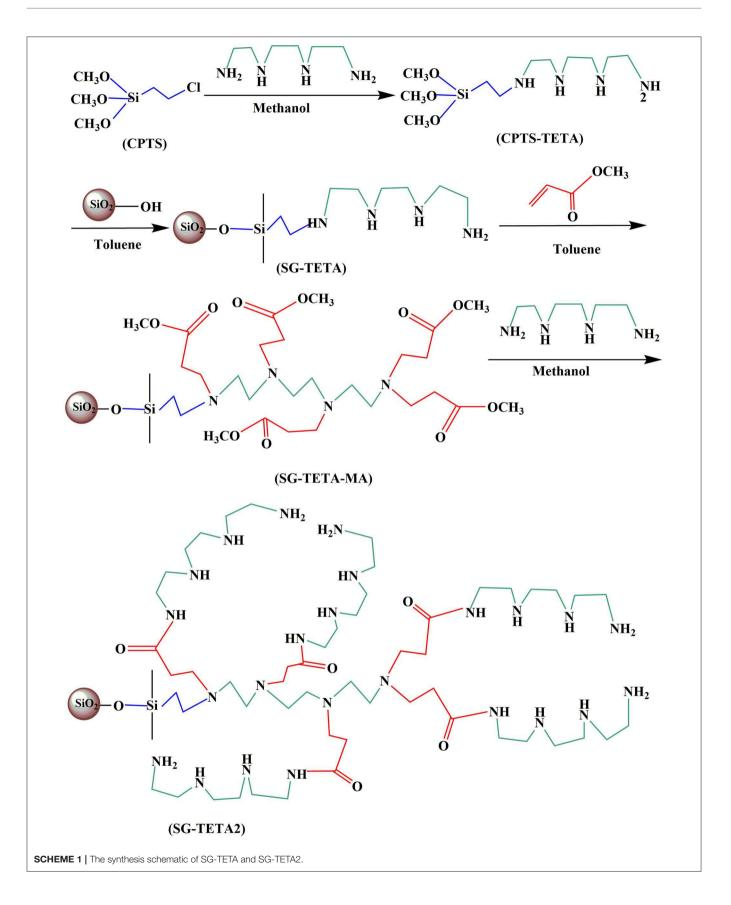
#### Adsorption Study

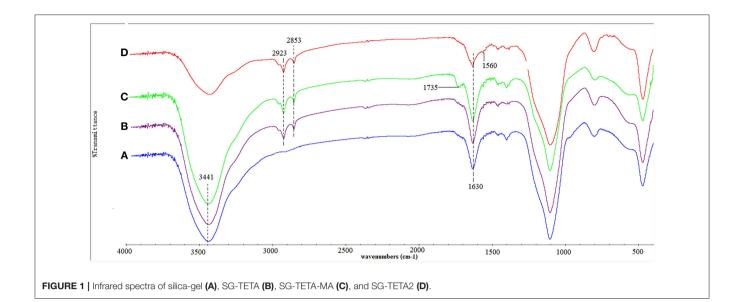
The adsorption data was evaluated by the atomic absorption spectrometer. Each adsorption was repeated 3 times and the adsorption data averaged. The adsorbed Au(III) at equilibrium were obtained by calculating as follows:

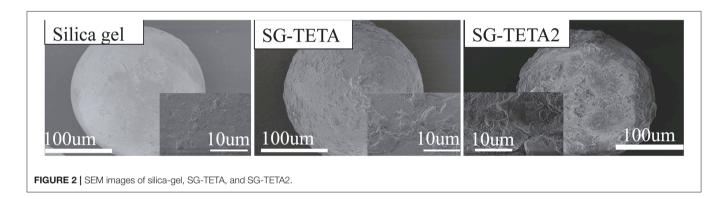
$$q_e = \frac{(C_0 - C_e)V}{m} \tag{1}$$

Here  $q_e$  (mmol g<sup>-1</sup>),  $C_0$  (mmol L<sup>-1</sup>), and  $C_e$  (mmol L<sup>-1</sup>) are adsorption amount, initial and equilibrium, m (g) is the amount of adsorbent, and V (L) is the volume of the Au (III) solution.

After adsorption, the adsorbents loaded with Au(III) were immersed into  $0.1 \text{ mol } \text{L}^{-1}$  HCl solution with a mass concentration of 4% thiourea. Then the regenerated adsorbent was washed 3 times with distilled water, and be served as the next adsorption/desorption cycle.







# **RESULTS AND DISCUSSION**

## **Characterization of Adsorbents**

The FT-IR spectra of silica-gel, SG-TETA, SG-TETA-MA, and SG-TETA2 were showed on Figure 1. Silica-gel (Figure 1A) shows some characteristic bands at 3,441 cm<sup>-1</sup> (stretching vibrations of Si-OH), 1,102 cm<sup>-1</sup> of stretching vibration of Si-O-Si (Tian et al., 2010; Niu et al., 2014). In the spectrum of SG-TETA (Figure 1B), the new peaks appeared at 2,853 and 2,923  $\text{cm}^{-1}$ were assigned to the symmetric and asymmetric CH<sub>2</sub> bands, which indicated the successful attach of carbon chain of CPTS-TETA on the surface of silica-gel. In ester-terminated grafting samples SG-TETA-MA (Figure 1C), the absorption at about  $1,735 \text{ cm}^{-1}$  indicated the existence of ester bonds (-COOCH<sub>3</sub>) (Mahmoudalilou et al., 2018). The absorption peaks  $1,735 \text{ cm}^{-1}$ of ester bonds in TETA-terminated SG-TETA2 disappeared (Figure 1D) but the peaks at about 1,560 cm<sup>-1</sup> (N-H bending/C-N stretching, amide II) and 1,654 cm<sup>-1</sup> (C = O, amide I) appeared, which suggested that the form of amides (Hayati et al., 2017). Hence, it was concluded that silica-gel supported TETA-terminated hyperbranched dendrimer-like polymer were successfully prepared by the step by step progress.

**Figure 2** presents SEM images of Silica-gel, SG-TETA, and SG-TETA2, respectively. Obviously, the surface of silica-gel was relatively smooth. However, the surface of SG-TETA and SG-TETA2 became rougher after a series of reactions, which further suggested that the adsorbent was synthesized (Liu et al., 2013).

The contents of N in the SG-TETA, SG-TETA-MA, and SG-TETA2 demonstrated on Table 1, and the experimental content of amine groups be calculated. Compared to experimental content, the theoretical contents were many times greater than those. That might be due to intra-, inter- crosslinkings as well as steric hindrance, similar results were also found in our previous work (Qu et al., 2006; Zhang et al., 2015). After the Michael addition reaction between SG-TETA and MA, the functional groups content obviously decreased, and then increased after the amidation reaction. This is notably different from the results of series of silica-gel based DETA-terminated hyperbranched dendrimer-like polymer (Zhang et al., 2015). As one might expect, the long-chain of TETA with better stretch and flexibility had a positive effect on increasing the functional groups content of SG-TETA2. Moreover, compared to the porous structure parameters of SG-DETA2 in Table 1, SG-TETA2 not only retain

Materials	N (%)	N	Amine groups of	content (mmol g <sup>-1</sup> )	BET surface area (m <sup>2</sup> g <sup>-1</sup> )	BJH desorption	BJH desorption average pore diameter (nm)	
		(mmol g <sup>-1</sup> )	Theoretical	Experimental		cumulative volume of pores (cm <sup>3</sup> g <sup>-1</sup> ) <sup>a</sup>		
Silica-gel	-	-	-	-	429.92	0.97	7.80	
SG-TETA	3.68	2.62	3.28	0.66	260.90	0.58	6.51	
SG-TETA-MA	2.60	1.86	1.98	0.46	238.89	0.48	5.90	
SG-TETA2	3.78	2.70	4.64	0.68	260.32	0.53	6.09	

TABLE 1 | Elemental analysis results and porous structure parameters of Silica-gel, SG-TETA, SG-TETA-MA, SG-TETA2.

<sup>a</sup> The BJH Desorption cumulative volume v of pores between 1.7 and 300 nm diameter.

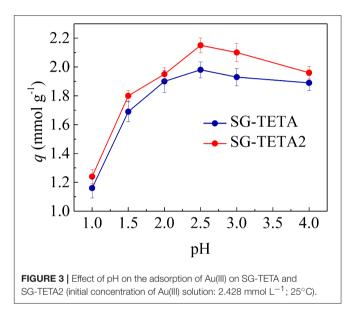
existing pores and also increase new pores relying on nice stretch and flexibility of long-chain polyamine TETA.

#### Effect of pH on Adsorption of Au(III)

According to the surface properties of adsorbents and gold attribute, the experimental range of pH was chosen from 1.0 to 4.0. The desired pH was adjusted with HCl and NaOH solutions. Figure 3 displayed the effect of pH on the adsorption of SG-TETA and SG-TETA2 for Au(III). With the increasing of pH, the adsorbed quantity increased first and attained the maximum at pH 2.5. The [AuCl<sub>4</sub>]<sup>-</sup> complex ion are stabilized in highly acidic conditions, and nitrogen atoms of the functional group were positively charged through protonation at the same time (Ogata and Nakano, 2005). Hence, the electrostatic attraction would dominate under selected conditions. The lower adsorption at pH 1.0 was because of competition from  $Cl^{-}$  and  $[AuCl_4]^{-}$ . But the  $OH^-$  substituted some  $Cl^-$  in the  $[AuCl_4]^-$  to form the  $[AuCl_{4-n}(OH)_n]^-$  complex ions  $(0 \le n \le 4.0)$  under weak acidic environment (Ando et al., 2018). Thus, with pH from 2.5 to 4.0 increasing, chloride-hydroxide complexes of Au(III) formed because of the reduction of protonated amines and hydroxide substitution reaction proceeds and the adsorption decreased gradually (Zhen et al., 2016). On the other hand, Au(III) ions are more likely to coordinate with lone pairs of electron of nitrogen on primary and secondary amines (Ahamed et al., 2013). The adsorption capacities of SG-TETA2 (2.15 mmol  $g^{-1}$ ) for Au(III) were slightly above SG-TETA's adsorption capacities (1.98 mmol  $g^{-1}$ ), which sufficient to explain a bit, the increase of generation was beneficial to adsorption. Compared to the DETA chain (the adsorption amounts of SG-DETA and SG-DETA2 were 1.95 and 1.98 mmol  $g^{-1}$ ) (Zhang et al., 2015), the long-chain TETA demonstrates an advantage on adsorption capacities.

#### Adsorption Kinetics

**Figures 4A,B** shows the adsorption kinetic curves for Au(III) ions on silica-gel based dendrimer-like polymers adsorbents from 5 to 35°C. The adsorption process of SG-TETA for Au(III) proceeded rapidly first at all four temperatures, and reached the adsorption equilibrium at 180 min. And for SG-TETA2, the adsorption for Au(III) still proceeded rapidly at first but final equilibrium was reached after 90 min. By comparing them, the adsorption rate of SG-TETA2 for Au(III) is more rapidly, which may depend on the more amine groups and cavities in the second generation dendrimer-like functional groups with long-chain TETA. Rapid adsorption will beneficial to ensure

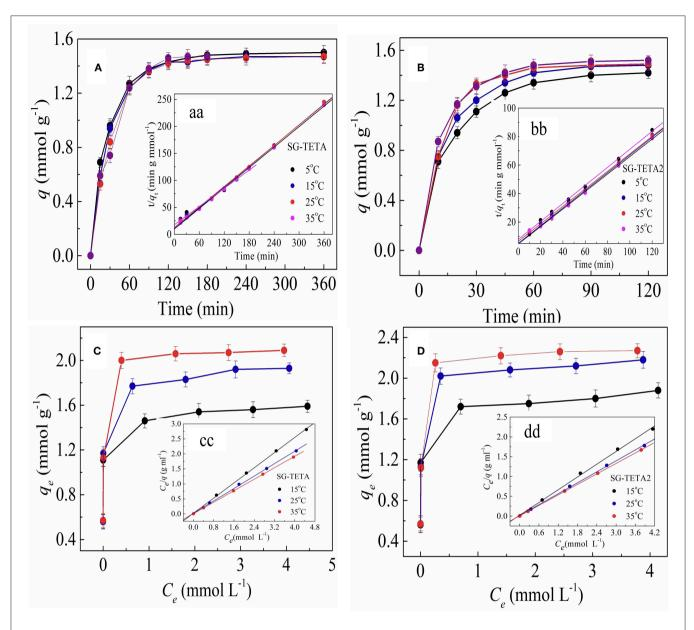


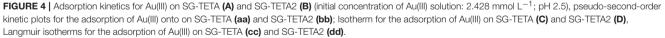
economy efficiency of important practical significance. For the temperature effects, adsorption amounts of SG-TETA was affected slightly by temperature, while the adsorption amounts of SG-TETA2 had clear increase as the temperature went up under the experimental conditions. That is, the first generation SG-TETA seemed less susceptible to the temperature because the less crosslinking and little steric hindrance. However, more hydrogen bonds, the crosslinkings of amino, and blockages of the pores formed by introducing of more functional groups on the second generation adsorbents SG-TETA2 caused obstructions for Au(III) diffusion into the interior of holes at lower temperature. With the increasing of temperature, the stretch of long chains, the channels of molecular enlarges, and the combination for ions increases.

The kinetic data for Au(III) were analyzed by pseudo-firstorder model (Konggidinata et al., 2017) and pseudo-secondorder model (Nourmoradi et al., 2012) expressed as,

$$\ln \frac{(q_e - q_t)}{q_1} = -k_1 t \tag{2}$$

$$\frac{t}{q_t} = \frac{1}{k_2 q_2^2} + \frac{t}{q_2}$$
(3)





Where,  $q_e \pmod{g^{-1}}$  and  $q_t \pmod{g^{-1}}$  are the amounts of Au(III) adsorbed at equilibrium and at time *t*,  $k_1 \pmod{1}$  and  $k_2 \pmod{g \mod^{-1} \min^{-1}}$  are the first order rate constant.

The kinetic parameters determined by the rate equations were summarized in **Table 2**. The fitting curves of pseudo-secondorder (**Figures 4aa,bb**) were better than those of pseudo-firstorder model, and the  $R^2$  values were more than 0.996 for Au(III) on SG-TETA and SG-TETA2, which means the Au(III) adsorbed rate determining step on SG-TETA and SG-TETA2 may be dominant by chemisorption but not mass transfer in solution (Nourmoradi et al., 2012; Monier and Abdel-Latif, 2013; Xiong et al., 2014; Qu et al., 2018). Also, the uptake capacities  $(q_e)$  calculated from pseudo-second-order model were close to the experimental values, which demonstrated the availability of pseudo-second-order model for the adsorption. Furthermore, the initial adsorption rate  $(h, \text{ mmol } g^{-1} h^{-1})$  and half-adsorption time  $t_{1/2}$  were obtained from  $k_2$  and  $q_e$  values using the Equations (4) and (5) (Wu et al., 2005), reflecting the speed of adsorption equilibrium were listed on **Table 2**.

$$h = k_2 q_e^2 \tag{4}$$

$$t_{1/2} = \frac{1}{k_2 q_e} \tag{5}$$

TABLE 2 | Kinetic parameters for the adsorption of Au(III) onto SG-TETA and SG-TETA2 adsorbents at various temperatures.

Adsorbents	т (°С)	<i>q</i> e,exp (mmol g <sup>−1</sup> )	Pseudo-first-order model			Pseudo-second-order model					
			q <sub>e,cal</sub> (mmol g <sup>−1</sup> )	k <sub>1</sub> (min <sup>-1</sup> )	R <sup>2</sup>	q <sub>e,cal</sub> (mmol g <sup>−1</sup> )	k₂ (g mmol <sup>−1</sup> min <sup>−1</sup> )	<i>H</i> (mmol g <sup>-1</sup> min <sup>-1</sup> )	t <sub>1/2</sub> (min)	R <sup>2</sup>	
SG-TETA	5	1.47	2.30	0.042	0.9541	1.57	0.018	0.044	1252.15	0.9895	
	15	1.47	1.27	0.026	0.9911	1.58	0.032	0.080	391.18	0.9968	
	25	1.47	0.98	0.023	0.9651	1.56	0.039	0.095	270.16	0.9982	
	35	1.50	0.86	0.020	0.9834	1.58	0.041	0.10	238.29	0.9992	
SG-TETA2	5	1.42	1.20	0.049	0.9965	1.56	0.055	0.13	135.84	0.9986	
	15	1.48	1.32	0.053	0.9956	1.62	0.059	0.15	109.46	0.9991	
	25	1.49	0.97	0.053	0.9809	1.61	0.078	0.20	63.41	0.9976	
	35	1.52	1.02	0.052	0.9980	1.63	0.082	0.22	55.97	0.9994	

TABLE 3 | Langmuir and Freundich isotherm adsorption constants for Au(III) on SG-TETA and SG-TETA2.

Adsorbents	т	Langmuir				Freundlich			D-R			
	(°C)	q <sub>e</sub> (mmol g <sup>−1</sup> )	<i>q</i> (mmol g <sup>−1</sup> )	K <sub>L</sub> (mL mmol <sup>−1</sup> )	$R_{L}^{2}$	n	K <sub>F</sub> (mmol g <sup>−1</sup> )	R <sub>F</sub> <sup>2</sup>	<i>q<sub>m</sub></i> (mg g <sup>-1</sup> )	<i>В</i> (mol <sup>2</sup> J <sup>-2</sup> )	<i>E</i> (kJ mol <sup>-1</sup> )	R <sup>2</sup>
SG-TETA	15	1.59	1.58	32.00	0.9996	1.45	11.02	0.8559	1.64	$4.55 \times 10^{-9}$	10.48	0.8489
	25	1.93	1.95	32.35	0.9994	1.75	8.62	0.9093	2.02	$5.59 \times 10^{-9}$	9.46	0.9176
	35	2.11	2.10.	90.34	0.9999	1.93	7.51	0.9431	2.23	$2.40 \times 10^{-9}$	14.43	0.9566
SG-TETA2	15	1.88	1.86	25.98	0.9986	1.68	9.16	0.8900	1.93	$5.45 \times 10^{-9}$	9.57	0.8941
	25	2.18	2.17	43.52	0.9995	1.99	7.32	0.9481	2.33	$6.59 \times 10^{-9}$	8.71	0.9753
	35	2.27	2.27	81.50	0.9999	2.12	6.78	0.9485	2.50	$6.87 \times 10^{-9}$	8.53	0.9804

As can be seen from **Table 2**, the increased temperature can elevate the values of initial adsorption rate *h* due to the faster diffusion of Au(III) at high temperatures. Furthermore,  $k_2$  values increased and  $t_{1/2}$  decreased with the increase of temperature for both adsorbents, which suggested that higher temperature benefited to adsorption, that was, the adsorption needed shorter time to achieve equilibrium at higher temperature. The  $k_2$  values and *h* of SG-TETA2 had an obvious change when the temperature is >25°C, but little change observed was for SG-TETA. Also, less time was required for SG-TETA2 than for SG-TETA to achieve adsorption equilibrium under all treatment temperature. Thus, longer chain of functional group might make for enhancing the adsorption rate.

## **Adsorption Isotherms**

Adsorption isotherms can critically optimize the application to be established an adsorption process. The adsorption isotherms at experimental temperatures are presented in **Figures 4C,D**. As noted in **Figures 4C,D**, that the adsorption capacity increased with the initial Au(III) concentrations increase. The increase of adsorption capacity of SG-TETA and SG-TETA2 concerned with Au(III) concentrations can be considered a greater driving force formed by a higher concentration gradient pressure.

The isotherm adsorption data were modeled by Langmuir and Freundlich Equations (6) and (7), respectively, (Gurung et al., 2011).

$$\frac{C_e}{q_e} = \frac{1}{q_{\max}K_L} + \frac{C_e}{q_{\max}} \tag{6}$$

$$\ln q_e = \ln k_F + \frac{1}{n} \ln C_e \tag{7}$$

where  $q_e$  and  $C_e$  are the equilibrium metal ion concentration on the adsorbent (mmol g<sup>-1</sup>) and in the solution (mmol L<sup>-1</sup>),  $q_{\text{max}}$ is the monolayer adsorption capacity of the adsorbent (mmol g<sup>-1</sup>),  $K_L$  and  $k_F$  are the Langmuir adsorption constant (L<sup>3</sup> mg<sup>-1</sup>) and the Frendlich constant, and 1/n related to the adsorption driving force.

The correlation coefficient ( $R^2 \approx 0.99$ ) for the Langmuir model (Langmuir curves see **Figures 4cc,dd** showed higher values than the Freundlich model tested (**Table 3**). Meanwhile, the data of the  $q_{\text{max}}$  of SG-TETA and SG-TETA2 for Au(III) calculated by this function were 2.10 and 2.27 mmol g<sup>-1</sup> at 35°C, respectively, very close to the value experimentally obtained. While, low correlation coefficient values ( $R^2 < 0.95$ ) of Freundlich isotherm deviated the application to the adsorption process. It was assumed that uniform adsorption energies with every Au(III) made equal affinity to the site and formed a monolayer adsorbate.

The isotherm data were also analyzed by Dubinin-Radushkevich (D-R) isotherm which was usually used to decide the physical or chemical adsorption. The linear form of the D–R isotherm Equation is 8 (Niu et al., 2014):

$$\ln q_e = \ln q_{\rm max} - \beta \varepsilon^2 \tag{8}$$

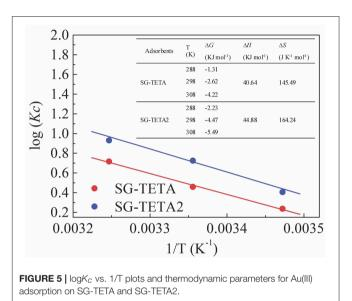
where  $\beta$  is the activity coefficient (mol<sup>2</sup> J<sup>-2</sup>) and  $\varepsilon$  is the Polanyi potential [ $\varepsilon = RT \ln(1 + 1/C_e)$ ]. *E* (kJ mol<sup>-1</sup>) is mean free energy. The values of mean free energy (E, kJ mol<sup>-1</sup>) were calculated by using  $\beta$  values according to Equation (9):

$$E = \frac{1}{\sqrt{2\beta}} \tag{9}$$

The adsorption is chemical adsorption in the range of 8 and 16 kJ mol<sup>-1</sup> of *E* value while a physical adsorption the E value bellowing 8 kJ mol<sup>-1</sup> (Dubinin, 1960). The results based on D-R were shown in **Table 3**, the *E* value of adsorption of SG TETA and SG TETA2 for Au(III) was >8.0 kJ mol, which indicated it was a chemical adsorption. But the *E* values are only slightly higher than 8 kJ mol<sup>-1</sup>, the author therefore believed that chemical chelating reactions play the main roles in the process of absorbing Au(III), and secondly by physical adsorption due to unique surface structure. Meanwhile, the bond energies of reversible chemical complexation <10 kJ mol<sup>-1</sup> are beneficial for the separation (Yen et al., 2017). Thus, the desorption of Au(III) with SG-TETA and SG-TETA2 is supposed to readily proceed in our study.

Hence, the data simulated by Langmuir, Freundlich, and D-R demonstrated that the adsorption of SG-TETA and SG-TETA2 for Au(III) fitted well by Langmuir. That is, the adsorption was favorably monolayer adsorption and chemical adsorption played a major role at different temperatures.

The adsorption capacities of this study compared to other adsorbents are listed in **Table 4**. The adsorption capacity of SG-TETA and SG-TETA2 is clearly higher than most of the reported adsorbents. The ideal dendritic structure in SG-TETA and SG-TETA2 containing high density nitrogen and oxygen ligands could result in a desired adsorption capacity for Au(III). Compared with SG-DETA and SG-DETA2, the adsorption capacities of SG-TETA, and SG-TETA2 have a certain increase because the long-chain and less crosslinkings. Besides, the adsorption rate of SG-TETA and SG-TETA2 was faster than that of SG-DETA and SG-DETA2. For SG-TETA (Wang et al., 2013) prepared by heterogeneous, the adsorption was obvious lower than SG-TETA fabricated by homogeneous in this study. For



**TABLE 4** Comparison of maximum adsorption capacities  $(q_{max})$  of some adsorbents for Au(III) from aqueous solution.

dsorbents	рН	Adsorption time	Au(III) adsorption capacity (mmol g <sup>-1</sup> )	References
ilica-gel				This study
G-TETA	2.5	4 h	2.10	
G-TETA2	2.5	2 h	2.27	
ilica-gel				Zhang et al., 2015
G-DETA	2.0	4 h	2.09	
G-DETA2	2.0	4 h	2.12	
ilica-gel supported amino-terminated dendrimer-like olyamidoamine polymer				Qu et al., 2014
a1.0	3.0	24 h	1.48	
2.0	3.0	24 h	2.45	
ilica gels functionalized with triethylenetetramine (SG-TETA)	3.29	1.5 h	1.43	Wang et al., 2013
hioctic acid functionalized silica coated magnetite anoparticles	5.0	4 h	1.45	Fadzilah et al., 2018
301 resin functionalized with ethylenediamine	2.0	5 h	1.51	An et al., 2017
301 resin functionalized with ethylenediaminethiourea	2.0	5 h	1.65	
hiosemicarbazide functionalized corn bract	6.0	24 h	7.46	Lin et al., 2018
hiourea modified alginate	1.0	48 h	8.47	Gao et al., 2017
Iultiwalled carbon nanotubes	-	24 h	0.47	Pang and Yung, 2014
xidized multi-walled carbon nanotubes	2.0	1 h	0.32	Shaheen et al., 2015

much higher adsorption, the functional group mostly contain S atom, which can make adsorbed Au(III) more difficult to dilute (Pang and Yung, 2014; Gao et al., 2017). SG-TETA and SG-TETA2 had the higher adsorption amount and rate, and could be employed as a significant potential candidate for Au(III) uptake.

### **Thermodynamic Parameters**

**Figure 5** illustrated the thermodynamic parameters including Gibbs free energy changes ( $\Delta G^{\circ}$ ), enthalpy change ( $\Delta H^{\circ}$ ), and entropy change ( $\Delta S^{\circ}$ ), which were based the following equations,

$$K_c = \frac{C_{Ae}}{C_e} \tag{10}$$

$$\log K_c = \frac{\Delta S}{2.303R} - \frac{\Delta H}{2.303RT} \tag{11}$$

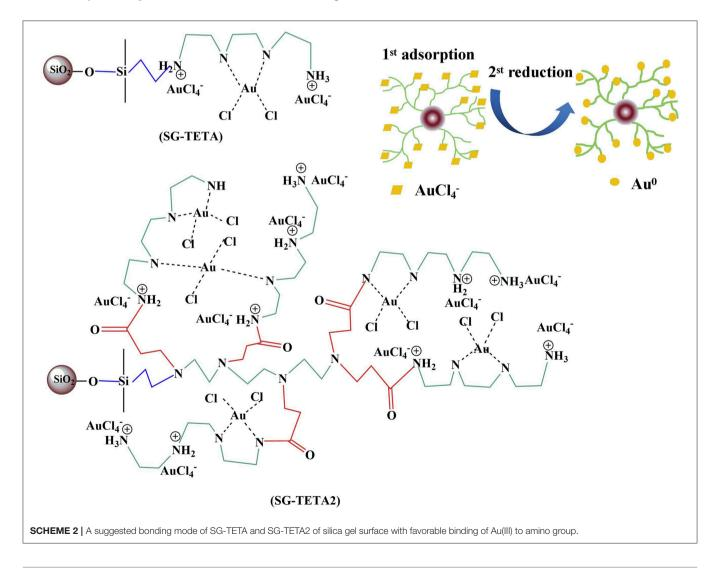
$$\Delta G^{\circ} = -RT \ln K_c \tag{12}$$

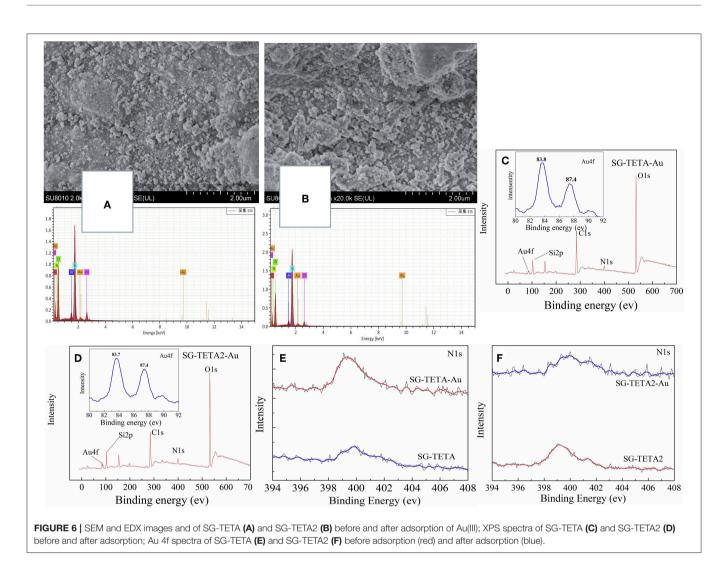
where  $C_{Ae}$  and  $C_e$  (mg L<sup>-1</sup>) are the equilibrium concentrations of Au(III) ion on adsorbent and in solution, respectively,  $K_c$  is the thermodynamic equilibrium constant, R (KJ mol<sup>-1</sup>) is gas constant, *T* (K) is the absolute temperature, and  $\Delta G^{\circ}$  is the standard free energy change.

From **Figure 5**, the negative values of  $\Delta G^{\circ}$  indicated the adsorption was spontaneous and thermodynamically favored. The positive enthalpy  $(\Delta H^{\circ})$  showed the adsorption was an endothermic process and as a result the adsorption capacity increased with an increase in temperature. The positive entropy  $(\Delta S^{\circ})$  reflected an increase in the randomness at the interface of solid-liquid interface during the adsorption.

### Adsorption Mechanism

High utilization of functional groups on silica-geldendrimer-like polymers based containing long-chain triethylenetetramine could ensure a quick and efficient adsorption capability. Table 1 presented that the N contents of SG-TETA and SG-TETA2 were determined to be 2.62 and 2.70 (mmol  $g^{-1}$ ). Thus, N of adsorbents might form complex with Au (III) by 1.24:1 (SG-TETA) and 1.19:1 (SG-TETA2). Note that the utilization of N of the second-generation SG-TETA2 was better than that of SG-TETA because of long and flexible triethylenetetramine chains. Furthermore, the crosslinkings was believed to be not obvious that the [AuCl<sub>4</sub>]<sup>-</sup> could enter





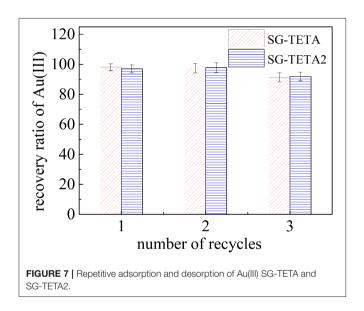
into inside of the functional groups and adsorb on the surface. This result also indicated that steric hindrance is one of the main causes of low functional groups contents. It was the steric hindrance of TETA2 that give the optimal channel and capture metal ions. Three possible mechanisms: electrostatic interaction, chelation and physical adsorption, were proposed to govern the adsorption for Au(III) by the adsorbents containing nitrogen and oxygen ligands from HCl media (Adhikari et al., 2013). According to the above facts, we proposed an Au(III) ion may chelate with two nitrogen atoms or electrostatic adsorption with one nitrogen atom of PAMAM dendrimer including not only external but also internal ones. A proposed complexion of amino group on SG-TETA and SG-TETA2 for Au(III) was presented in **Scheme 2**.

To gain further insight into the mechanism, **Figures 6A,B** showed the SEM and EDX images of SG-TETA and SG-TETA2 after adsorption. Obviously, there were plenty of grains distributed on the surface of the adsorbents, which might be because Au(III) ion were reduced to Au(0) after adsorption. The EDX lines at 2.2 keV indicated existence of the gold

nanoparticles. Peaks were also noted around 8.2 keV which indicates the presence of gold atoms (Shah et al., 2017). X-ray photoelectron spectroscopy was further used to study the surface chemical compositions of the as-prepared and Au(III) ions adsorbed silica gel based dendrimer-like polymer. Figures 6C,D shows the two survey spectra manifesting surface chemical compositions of the adsorbents before and after adsorption of Au(III) ions. After adsorption, the appearance of Au on the surface of SG-TETA and SG-TETA2 was obviously observed. The peaks at 87.4 eV (Au 4f 5/2) and 83.7 eV (Au 4f 7/2) are related to Au(0), which indicated that Au(III) was reduced to Au(0) by the SG-TETA and SG-TETA2. Also the slight peaks around at 90.0 eV (Au 4f 5/2) and 82.0 eV (Au 4f 7/2) were assigned to Au(III), which demonstrated the formation of [NH2-Au(III)] (Li et al., 2013). Therefore, the adsorbed Au(III) ions might exist in two forms: oxidation state zero and positive three, indicating that NH<sub>2</sub> in the functional groups could not only coordinate with Au(III) can also reduce Au(III) (Wang et al., 2010). Bonding energy peaks at 399.2 eV in Figures 6E,F related to free amino (-NH2), but the peak shift to higher binding

**TABLE 5** | The adsorption selectivity of adsorbents for Au(III) (Au(III) concentration: 2.428 mmol L<sup>-1</sup>; concentration of coexisting metal ions: 2.5 mol L<sup>-1</sup>; pH = 2.5; T = 25°C.

Adsorbents	System	Metal ions	Adsorbents capacity (mmol g <sup>-1</sup> )	Selective coefficient <sup>a</sup>
SG-TETA	Au(III)-Cu(II)	Au(III)	1.16	$\alpha_{Au(III)/Cu(II)} = \infty$
		Cu(II)	0	
	Au(III)-Ni(II)	Au(III)	1.29	$\alpha_{Au(III)/Ni(II)} = \infty$
		Ni(II)	0	,
	Au(III)-Pb(II)	Au(III)	1.20	$\alpha_{Au(III)/Pb(II)} = \infty$
		Pb(II)	0	
SG-TETA2	Au(III)-Cu(II)	Au(III)	1.41	$\alpha_{Au(III)/Cu(II)} = \infty$
		Cu(II)	0	
	Au(III)-Ni(II)	Au(III)	1.52	$\alpha_{Au(III)/Ni(II)} = \infty$
		Ni(II)	0	
	Au(III)-Pb(II)	Au(III)	1.48	$\alpha_{Au(III)/Pb(II)} = \infty$
		Pb(II)	0	



energy after adsorption of Au(III), which illustrated the  $-NH_2$  group can attract [AuCl<sub>4</sub>]<sup>-</sup> effectively (Gao et al., 2017). All the results above showed that the adsorption for gold on the surface of SG-TETA and SG-TETA2 was considered the adsorptive-reduct process.

## **Adsorption Selectivity**

A series of binary ions coexistent systems, Au(III)-Cu(II), Au(III)-Pb(II), and Au(III)-Ni(II), were investigated to evaluate the adsorption selectivity of SG-TETA and SG-TETA2 for Au(III) and the results were listed in **Table 5**. From **Table 5**, Au(III) selected adsorption preferentially by SG-TETA and SG-TETA2 from the binary systems, and selective coefficients both are infinite, indicating that SG-TETA, and SG-TETA2 for adsorption Au(III) showed excellent selectivity.

## **Desorption and Regeneration Performance**

The strong complexing agent, thiourea  $[(NH_2)_2CS)]$  with lower toxicity offered S and N ligands, which can leach gold by forming a complex in acidic media based the reaction (Dwivedi et al., 2014):

$$Au^{0} + 2SC(NH_{2})_{2} \rightarrow Au[CS(NH_{2})_{2}]_{2}^{+} + e^{-}$$
 (13)

In this study, the adsorption-desorption recycles of SG-TETA and SG-TETA2 were repeated for 3 times by using 4% thiourea/0.1 mol  $L^{-1}$  HCl solution (**Figure 7**). The recovery of Au(III) remained above 91% in 3 cycles indicated the good adsorption of reused SG-TETA and SG-TETA2 which can remain relatively stable. The repeated adsorption-desorption results demonstrate that the adsorption sites on the surface of the SG-TETA and SG-TETA2 are reversible. Thus, these triethylenetetramine terminal hyperbranched dendrimer-like polymer adsorbents possess the most potential as a gold recovery material due to the good adsorption amount, high selectivity, and stable regeneration.

## CONCLUSIONS

The adsorption properties of silica-gel-based dendrimer-like polymers functionalized by long-chain triethylenetetramine in water were investigated. The utilization of functional longchain TETA was remarkable and therefore could remove Au(III) much effectively. The adsorption of the SG-TETA2 rapidly reached equilibrium within 90 min, while for the SG-TETA equilibrium was reached after 120 min. The fast establishment of the equilibrium for Au(III) in a short time showed the effectiveness of the adsorbent for recovery. The adsorption mechanism of SG-TETA and SG-TETA2 for Au(III) is composed by adsorption and reduction. SG-TETA and SG-TETA2 also showed excellent selectivity for the adsorption for Au(III) in a co-existed metal ion system. The long-chain TETA was beneficial for adsorption due to more sites and its flexibility.

## DATA AVAILABILITY

The datasets generated for this study are available on request to the corresponding author.

## **AUTHOR CONTRIBUTIONS**

YiZ carried out experiments and wrote the manuscript. RQ designed experiments and analyzed results. TX and YuZ carried out adorption experiments. CS, CJ, and WY characterized and analyzed experimental results.

# FUNDING

The authors are grateful for the financial support by the National Natural Science Foundation of China (Grant No. 51673089, 51373074, 51073075, 51302127, and 51143006).

## REFERENCES

- Adhikari, B. B., Gurung, M., Alam, S., Tolnai, B., and Inoue, K. (2013). Kraft mill lignin-A potential source of bio-adsorbents for gold recovery from acidic chloride solution. *Chem. Eng. J.* 231, 190–197. doi: 10.1016/j.cej.2013.07.016
- Ahamed, M. E. H., Mbianda, X. Y., Mulaba-Bafubiandi, A. F., and Marjanovic, L. (2013). Selective extraction of gold(III) from metal chloride mixtures using ethylenediamine N-(2-(1-imidazolyl)ethyl) chitosan ion-imprinted polymer. *Hydrometallurgy* 140, 1–13. doi: 10.1016/j.hydromet.2013.08.004
- An, F. Q., Li, M., Wu, R. Y., Hu, T. P., Gao, J. F., and Yuan, Z. G. (2017). Effective recovery of AuCl<sub>4</sub><sup>-</sup> using D301 resin functionalized with ethylenediamine and thiourea. *Hydrometallurgy* 169, 356–361. doi: 10.1016/j.hydromet.2017.02.022
- Ando, H., Kawamoto, D., Ohashi, H., Honma, T., Ishida, T., Okaue, Y., et al. (2018). Adsorption behavior of Au(III) complex ion on nickel carbonate and nickel hydroxide. *Colloid. Surface A* 537, 383–389. doi: 10.1016/j.colsurfa.2017.10.028
- Boudesocque, S., Mohamadou, A., and Dupont, L. (2014). Efficient extraction of gold from water by liquid-liquid extraction or precipitation using hydrophobic ionic liquids. *Green Chem.* 38, 5573–5581. doi: 10.1039/C4NJ01115E
- Chen, D., Cui, P., Cao, H., and Yang, J. (2015). A 1-dodecanethiol-based phase transfer protocol for the highly efficient extraction of noble metal ions from aqueous phase. *J. Environ. Sci.* 29, 146–150. doi: 10.1016/j.jes.2014.07.028
- Das, N. (2010). Recovery of precious metals through biosorption-a review. *Hydrometallurgy* 103, 180–189. doi: 10.1016/j.hydromet.2010.03.016
- Dubinin, M. M. (1960). The potential theory of adsorption of gases and vapors for adsorbents with energetically non-uniform surface. *Chem. Rev.* 60, 235–266. doi: 10.1021/cr60204a006
- Dwivedi, A. D., Dubey, S. P., Hokkanen, S., Fallah, R. N., and Sillanpä M. (2014). Recovery of gold from aqueous solutions by taurine modified cellulose: an adsorptive-reduction pathway. *Chem. Eng. J.* 255, 97–106. doi: 10.1016/j.cej.2014.06.017
- Ebrahimzadeh, H., Moazzen, E., Amini, M. M., and Sadeghi, O. (2013). Novel ion imprinted polymer coated multiwalled carbon nanotubes as a high selective sorbent for determination of gold ions in environmental samples. *Chem. Eng.* J. 215–216, 315–321. doi: 10.1016/j.cej.2012.11.031
- Fadzilah, N., Razak, A., Shamsuddin, M., and Lee, S. L. (2018). Adsorption kinetics and thermodynamics studies of gold(III) ions using thioctic acid functionalized silica coated magnetite nanoparticles. *Chem. Eng. Res. Des.* 130, 18–28. doi: 10.1016/j.cherd.2017.12.004
- Gao, X., Zhang, Y., and Zhao, Y. (2017). Biosorption and reduction of Au (III) to gold nanoparticles by thiourea modified alginate. *Carbohyd. Polym.* 159, 108–115. doi: 10.1016/j.carbpol.2016.11.095
- Gurung, M. J., Dhikari, B. B., Kawakita, H., Ohto, K., Inoue, K., and Alamb, S. (2011). Recovery of Au(III) by using low cost adsorbent prepared from persimmon tannin extract. *Chem. Eng. J.* 174, 556–563. doi:10.1016/j.cej.2011.09.039
- Hayati, B., Maleki, A., Najafi, F., Daraei, H., Gharibi, F., and McKay, G. (2017). Super high removal capacities of heavy metals (Pb<sup>2+</sup> and Cu<sup>2+</sup>) using CNT dendrimer. *J. Hazard. Mater.* 336, 146–157. doi: 10.1016/j.jhazmat.2017. 02.059
- Kargari, A., Kaghazchi, T., Mardangahi, B., and Soleimani, M. (2006). Experimental and modeling of selective separation of gold(III) ions from aqueous solutions by emulsion liquid membrane system. J. Membr. Sci. 279, 389–393. doi: 10.1016/j.memsci.2005.12.027
- Konggidinata, M. I., Chao, B., Lian, Q., Subramaniam, R., Zappi, M., and Gang, D. D. (2017). Equilibrium, kinetic and thermodynamic studies for adsorption of BTEX onto ordered mesoporous carbon (OMC). *J. Hazard. Mater.* 336, 249–259. doi: 10.1016/j.jhazmat.2017.04.073
- Li, X., Zhan, C. C., Zhao, R., Lu, X. F., Xu, X. R., Jia, X. T., et al. (2013). Efficient adsorption of gold ions from aqueous systems with thioamide-group chelating nanofiber membranes. *Chem. Eng. J.* 229, 420–428. doi: 10.1016/j.cej.2013.06.022
- Lin, G., Wang, S. X., Zhang, L. B., Hu, T., Peng, J. H., Cheng, S., et al. (2018). Synthesis and evaluation of thiosemicarbazide functionalized corn bract for selective and efficient adsorption of Au(III) from aqueous solutions. *J. Mol. Liq.* 258, 235–243. doi: 10.1016/j.molliq.2018.03.030
- Liu, W., Yin, P., Liu, X. G., Dong, X. Q., Zhang, J., and Xu, Q. (2013). Thermodynamics, kinetics, and isotherms studies for gold(III) adsorption

using silica functionalized by diethylenetriaminemethylenephosphonic acid. *Chem. Eng. Res. Des.* 91, 2748–2758. doi: 10.1016/j.cherd.2013.05.003

- Ma, Y. X., Xing, D., Shao, W. J., Du, X. Y., and La, P. Q. (2017). Preparation of polyamidoamine dendrimers functionalized magnetic graphene oxide for the adsorption of Hg(II) in aqueous solution. J. Colloid Interf. Sci. 505, 352–363. doi: 10.1016/j.jcis.2017.05.104
- Mahmoudalilou, M. G., Mamaqani, H. R., Azimi, R., and Abdollah, A. (2018). Preparation of hyperbranched poly (amidoamine)-grafted graphene nanolayers as a composite and curing agent for epoxy resin. *Appl. Surf. Sci.* 428 1061–1069. doi: 10.1016/j.apsusc.2017.09.237
- Monier, M., and Abdel-Latif, D. A. (2013). Modification and characterization of PET fibers for fast removal of Hg(II), Cu(II) and Co(II) metal ions from aqueous solutions. *J. Hazard. Mater.* 250–251, 122–130. doi:10.1016/j.jhazmat.2013.01.056
- Niu, Y. Z., Qu, R. J., Chen, H., Mu, L., Liu, X. G., Wang, T., et al. (2014). Synthesis of silica gel supported salicylaldehyde modified PAMAM dendrimers for the effective removal of Hg(II) from aqueous solution. J. Hazard. Mater. 278, 267–278. doi: 10.1016/j.jhazmat.2014.06.012
- Nourmoradi, H., Nikaeen, M., and Khiadani, H. H. (2012). Removal of benzene, toluene, ethylbenzene and xylene (BTEX) from aqueous solutions by montmorillonite modified with nonionic surfactant: equilibrium, kinetic and thermodynamic study. *Chem. Eng. J.* 191, 341–348. doi: 10.1016/j.cej.2012.03.029
- Ogata, T., and Nakano, Y. (2005). Mechanisms of gold recovery from aqueous solutions using a novel tannin gel adsorbent synthesized from natural condensed tannin. *Water Res.* 39, 4281–4286. doi: 10.1016/j.watres.2005.06.036
- Pang, S. K., and Yung, K. C. (2014). Prerequisites for achieving gold adsorption by in gold recovery. *Chem. Eng. Sci.* 107, 58–65. doi: 10.1016/j.ces.2013.11.026
- Qu, R. J., Ma, X. L., Wang, M. H., Sun, C. M., Sun, X. M., Sun, S. Y., et al. (2014). Homogeneous preparation of polyamidoamine grafted silica gels and their adsorption properties as Au<sup>3+</sup> adsorbents. *J. Ind. Eng. Chem.* 20, 4382–4392. doi: 10.1016/j.jiec.2014.02.005
- Qu, R. J., Niu, Y. Z., Sun, C. M., Ji, C. N., Wang, C. H., and Cheng, G. X. (2006). Syntheses, characterization, and adsorption properties for metal ions of silica-gel functionalized by ester- and amino-terminated dendrimer-like polyamidoamine polymer. *Microp. Mesop. Mater.* 97, 58–65. doi: 10.1016/j.micromeso.2006.08.007
- Qu, R. J., Sun, C. M., Ma, F., Zhang, Y., Ji, C. N., and Yin, P. (2018). Removal of Fe(III) from ethanol solution by silica-gel supported dendrimer-like polyamidoamine polymers. *Fuel* 219, 205–213. doi: 10.1016/j.fuel.2018.01.131
- Sajid, M., Nazal, M. K., Ihsanullah, B. N., and Osman, A. M. (2018). Removal of heavy metals and organic pollutants from water using dendritic polymers based adsorbents: a critical review. *Sep. Purif. Technol.* 191, 400–423. doi: 10.1016/j.seppur.2017.09.011
- Shah, K. R., Duggirala, S. M., Tipre, D. R., and Dave, S. R. (2017). Mechanistic aspects of Au(III) sorption by Aspergillus terreus SRD49. J. Taiwan Inst. Chem. E. 80, 46–51. doi: 10.1016/j.jtice.2017.08.001
- Shaheen, H. A., Marwani, H. M., and Soliman, E. M. (2015). Selective adsorption of gold ions from complex system using oxidized multi-walled carbon nanotubes. *J. Mol. Liq.* 212, 480–486. doi: 10.1016/j.molliq.201 5.09.040
- Soylak, M., and Tuzen, M. (2008). Coprecipitation of gold(III), palladium(II) and lead(II) for their flame atomic spectrometric determinations. J. Hazard. Mater. 152, 656–661. doi: 10.1016/j.jhazmat.2007.07.027
- Tian, Y., Yin, P., Qu, R. J., Wang, C. H., Zheng, H. G., and Yu, Z. X. (2010). Removal of transition metal ions from aqueous solutions by adsorption using a novel hybrid material silica gel chemically modified by triethylenetetraminomethylenephosphonic acid. *Chem. Eng. J.* 162, 573–579. doi: 10.1016/j.cej.2010.05.065
- Tofan, L., Bunia, I., Paduraru, C., and Teodosiu, C. (2017). Synthesis, characterization and experimental assessment of a novel functionalized macroporous acrylic copolymer for gold separation from wastewater. *Process* Saf. Environ. 106, 150–162. doi: 10.1016/j.psep.2017.01.002
- Vidhate, K. N., Shaikh, U. P. K., Arbad, B. R., and Lande, M. K. (2015). Extraction and separation of gold(III) with 4-(4-methoxybenzylideneimino)-5-methyl-4H-1,2,4-triazole-3-thiol in hydrochloric acid medium. *J. Saudi Chem. Soc.* 19, 54–58. doi: 10.1016/j.jscs.2011.12.018

- Vojoudi, H., Badiei, A., Banaei, A., Bahar, S., Karimi, S., Ziarani, G. M., et al. (2017). Extraction of gold, palladium and silver ions using organically modified silicacoated magnetic nanoparticles and silica gel as a sorbent. *Microchim. Acta* 184, 3859–3866. doi: 10.1007/s00604-017-2414-x
- Vunain, E., Mishra, A. K., and Mamba, B. B. (2016). Dendrimers, mesoporous silicas and chitosan-based nanosorbents for the removal of heavy-metal ions: a review. *Int. J. Biol. Macromol.* 86, 570–586. doi: 10.1016/j.ijbiomac.2016.02.005
- Wang, F., Lai, Y., Zhao, B., Hu, B., Zhang, D., and Hu, K. (2010). Tunable growth of nanodendritic silver by galvanic-cell mechanism on formed activated carbon. *Chem. Commun.* 46, 3782–3784. doi: 10.1039/c001517b
- Wang, M. H., Qu, R. J., Sun, C. M., Yin, P., and Chen, H. (2013). Dynamic adsorption behavior and mechanism of transition metal ions on silica gels functionalized with hydroxyl- or amino-terminated polyamines. *Chem. Eng. J.* 221, 264–274. doi: 10.1016/j.cej.2013.02.036
- Wang, X. M., Xu, J. B., Li, L., Li, H. G., and Yang, C. F. (2017). Thiourea grafted PVDF affinity membrane with narrow pore size distribution for Au (III) adsorption: preparation, characterization, performance investigation and modeling. *Chem. Eng. J.* 314, 700–713. doi: 10.1016/j.cej.2016.12.035
- Wu, Z. J., Joo, H., and Lee, K. (2005). Kinetics and thermodynamics of the organic dye adsorption on the mesoporous hybrid xerogel. *Chem. Eng. J.* 112, 227–236. doi: 10.1016/j.cej.2005.07.011
- Xiong, C. H., Zhou, S. G., Liu, X. Z., Jia, Q., Ma, C. A., and Zheng, X. M. (2014). 2-Aminothiazole functionalized polystyrene for selective removal of Au(III) in aqueous solutions. *Ind. Eng. Chem. Res.* 53, 2441–2448. doi: 10.1021/ie403502r
- Yen, C. H., Lien, H. L., Chung, J. S., and Yeh, H. D. (2017). Adsorption of precious metals in water by dendrimer modified magnetic nanoparticles. J. Hazard. Mater. 322, 215–222. doi: 10.1016/j.jhazmat.2016.02.029
- Yu, Q., and Fein, J. B. (2017). Enhanced removal of dissolved Hg(II), Cd(II), and Au(III) from water by bacillus subtilis bacterial biomass containing an elevated concentration of sulfhydryl sites. *Environ. Sci. Technol.* 51, 14360–14367. doi: 10.1021/acs.est.7b04784

- Zarghami, Z., Akbari, A., Latifi, A. M., and Amani, M. A. (2016). Design of a new integrated chitosan-PAMAM dendrimer biosorbent for heavy metals removing and study of its adsorption kinetics and thermodynamics. *Bioresource Technol.* 205, 230–238. doi: 10.1016/j.biortech.2016.01.052
- Zhang, G. W., Zhou, Y., Ding, Z., Fu, L. K., and Wang, S. X. (2017). Nanosilica-supported thiosemicarbazide-glutaraldehyde polymer for selective Au(III) removal from aqueous solution. *RSC Adv.* 7, 55215–55223. doi: 10.1039/C7RA10199F
- Zhang, Y., Qu, R., Sun, C., Chen, H., Wang, C., Ji, C., et al. (2009). Comparison of synthesis of chelating resin silica-gel-supported diethylenetriamine and its removal properties for transition metal ions. J. Hazard. Mater. 163, 127–135. doi: 10.1016/j.jhazmat.2008.06.070
- Zhang, Y., Qu, R. J., Sun, C. M., Ji, C. N., Chen, H., and Yin, P. (2015). Improved synthesis of silica-gel-based dendrimer-like highly branched polymer as the Au(III) adsorbents. *Chem. Eng. J.* 270, 110–121. doi: 10.1016/j.cej.2015.02.006
- Zhen, D., Liu, J. Z., Yuan, W. J., Yi, Y. P., and Zhao, L. (2016). Recovery of Au(III) by radiation synthesized aminomethyl pyridine functionalized adsorbents based on cellulose. *Chem. Eng. J.* 283, 504–513. doi: 10.1016/j.cej.2015.07.011

**Conflict of Interest Statement:** The authors declare that the research was conducted in the absence of any commercial or financial relationships that could be construed as a potential conflict of interest.

Copyright © 2019 Zhang, Qu, Xu, Zhang, Sun, Ji and Wang. This is an open-access article distributed under the terms of the Creative Commons Attribution License (CC BY). The use, distribution or reproduction in other forums is permitted, provided the original author(s) and the copyright owner(s) are credited and that the original publication in this journal is cited, in accordance with accepted academic practice. No use, distribution or reproduction is permitted which does not comply with these terms.