THE EUROPEAN PHYSICAL JOURNAL C



Regular Article - Theoretical Physics

Fiducial perturbative power corrections within the q_T subtraction formalism

Stefano Camarda¹, Leandro Cieri^{2,a}, Giancarlo Ferrera³

- ¹ CERN, 1211 Geneva, Switzerland
- ² Instituto de Física Corpuscular, Universitat de València-Consejo Superior de Investigaciones Científicas, Parc Científic, 46980 Paterna, Valencia, Spain
- ³ Dipartimento di Fisica, Università di Milano and INFN, Sezione di Milano, 20133 Milan, Italy

Received: 7 December 2021 / Accepted: 11 June 2022 / Published online: 30 June 2022 \circledcirc The Author(s) 2022

Abstract We consider higher-order QCD corrections to the production of high-mass systems in hadron collisions within the transverse-momentum (q_T) subtraction formalism. We present a method to consistently remove the linear power corrections in q_T which appears when fiducial kinematical cuts are applied on the final state system. We consider explicitly the case of fiducial cross sections for Drell-Yan lepton pair production at the Large Hadron Collider up to next-to-nextto-next-to-leading order (N³LO) in QCD. We have implemented our method within the DYTurbo numerical program and we have obtained perturbative predictions which are in agreement at the permille level with those obtained with local subtraction formalisms up to the next-to-next-toleading order (NNLO). At the N³LO we are able to provide predictions for fiducial cross sections with numerical accuracy at the permille level.

Hard scattering processes at high-energy colliders, such as the Large Hadron Collider (LHC), characterized by large scales of energy (M) transferred, allows us to probe the dynamics of fundamental interactions at short distances. In this regime, theoretical predictions for cross sections can be evaluated with perturbative techniques. In particular accurate results require the inclusion of the dominant effects from strong interactions through the calculation of the higher-order terms in Quantum Chromodynamics (QCD) as a series expansion in the coupling $\alpha_S(M)$. In order to match the experimental kinematical cuts on the measured final states, it is essential to obtain predictions for fiducial cross sections and corresponding differential distributions.

The computation of higher-order QCD corrections at fully-differential level is complicated by the presence of infrared singularities at intermediate stage of the calculation which prevents a direct implementation of numerical techniques and enforce the use of an hybrid analytic and numerical approach. At the next-to-leading order (NLO) general subtraction algorithms, which exploit the universality properties of soft and collinear emissions in QCD, have been developed [1-4]. These methods have been successfully implemented in general purpose Monte Carlo programs which satisfy the needs for the analysis of experimental data. Beyond the NLO, a widely used extension of the subtraction method is the so called transverse-momentum (q_T) subtraction formalism originally proposed in Ref. [5]. In fact, thanks to its relative simplicity and generality, the method has been successfully applied to fully differential QCD calculations for several hard-scattering processes at the next-tonext-to-leading order (NNLO) (see Ref. [6] and references therein) and, more recently, also at the next-to-next-to-nextto-leading order $N^3LO[7-9]$.

In the case of the q_T subtraction formalism, a source of numerical uncertainty which is particularly difficult to quantify in a robust way is due to the unphysical power corrections of the type $\mathcal{O}(q_T^{\text{cut}}/M)$, where q_T^{cut} is the technical parameter necessary to separate the q_T resolved and unresolved parton emissions. Power corrections ambiguities are particularly severe in the case of fiducial selection cuts which yield an acceptance that has a linear dependence on q_T^{cut} [10–12]. In principle the effect of these perturbative power corrections can be reduced setting the value of the technical parameter q_T^{cut} sufficiently small. However, very small values of q_T^{cut} require an extremely precise numerical control of cross sections in the infrared region $q_T \to 0$ which are typically very challenging and time consuming.

In the case of the production of colourless high mass systems, sufficiently inclusive cross sections (such as total cross section in absence of fiducial selection cuts) computed within the q_T subtraction method have a residual dependence on q_T^{cut} of order $\mathcal{O}((q_T^{\text{cut}}/M)^2)$ originated from the integration



^a e-mail: leandrosanber@gmail.com (corresponding author)

575 Page 2 of 8 Eur. Phys. J. C (2022) 82:575

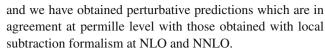
of the corresponding scattering amplitudes over the final state kinematics in the small q_T region [13,14]. In the case of the production of coloured systems the residual dependence on $q_T^{\rm cut}$ is linear even in absence of fiducial cuts [15–17]. In this case, in order to remove the linear power corrections in $q_T^{\rm cut}$, it is necessary to take care of both the dependence related to the fiducial selection cuts and the dependence which is present at the inclusive level.

Linear fiducial power corrections have been connected with alternating sign factorial growth of the perturbative expansion in Ref. [18] and modifications of the selection cuts typically used in experimental analysis have been proposed in order to eliminate the linear dependence of the acceptance. In Ref. [19], an experimental procedure has been proposed to remove from cross section measurements the effect of selection cuts which are responsible for linear fiducial power corrections. In Ref. [11] it has been shown that linear fiducial power corrections can be consistently removed through the q_T resummation formalism, if the q_T recoil due to multiparton emission is correctly taken into account. Nevertheless fixed-order calculations have a great relevance in precision physics at colliders: they can be computed (in principle) in a definite and unambiguous way, and they are an essential ingredient for all-order resummed predictions. Therefore the goal of having at disposal fixed-order calculations at high numerical accuracy is very relevant, regardless of the effective physical precision of such predictions.

In this paper we consider standard fixed-order calculations and we discuss a method to remove linear fiducial power corrections (FPC) within the q_T subtraction formalism. Our method, which is equivalent to the one proposed in Ref. [11] based on a Lorentz decomposition for hadronic and leptonic tensors, introduces an additional subtraction exploiting the recoil procedure of Ref. [20] and it allows us to obtain fiducial fixed-order predictions with a residual uncertainty of the type $\mathcal{O}((q_T^{\text{cut}}/M)^2)$ which can be brought down at sub-permille level. We stress that in this paper we are dealing with the linear power corrections to the q_T subtraction formalism [5] by using the subtraction counterterms related to the specific q_T resummation formalism of Refs. [21,22] and to the use of the class of recoil prescriptions which were introduced in Ref. [20]. Therefore the strict validity of our results and the novelty with respect to the previous results in the literature [8,11] are related to the particular implementation of the subtraction procedure within the formalism of Refs. [20-22].

Our results turn out to be crucial in the case of the N³LO extension of the q_T subtraction formalism[7,9] where it is particularly challenging to obtain precise perturbative predictions for very small values of q_T^{cut} .

We consider explicitly the case of fiducial cross sections for Drell-Yan lepton pair production at the Large Hadron Collider up to the N³LO in QCD. We have implemented our method within the DYTurbo [23] numerical program



We consider the hard-scattering process

$$h_1(p_1) + h_2(p_2) \to \sum_i F_i(q_i) + X,$$
 (1)

where F_i denotes the (colourless) final states with momenta q_i produced by the colliding hadrons h_1 and h_2 which we collectively identify as the system F(q), with momentum $q = \sum_i q_i$, invariant mass $M = \sqrt{q^2}$ and transverse momentum q_T .

We start from the master formula of the q_T subtraction formalism for the hadronic cross section [5]

$$d\sigma^{F} = d\sigma_{LO}^{F} \otimes \mathcal{H}^{F} + \left[d\sigma^{F+jets} - d\sigma^{CT} \right], \tag{2}$$

where σ_{LO}^F is the Born level cross section, $\mathcal{H}^F(\alpha_S)$ is the process-dependent hard-collinear function [24,25] with the following perturbative expansion

$$\mathcal{H}^{F} = 1 + \frac{\alpha_{S}}{\pi} \mathcal{H}^{F(1)} + \left(\frac{\alpha_{S}}{\pi}\right)^{2} \mathcal{H}^{F(2)} + \left(\frac{\alpha_{S}}{\pi}\right)^{3} \mathcal{H}^{F(3)} + \sum_{n=4}^{\infty} \left(\frac{\alpha_{S}}{\pi}\right)^{n} \mathcal{H}^{F(n)},$$
(3)

 $d\sigma^{\rm CT}$ is the subtraction counter-term [21]

$$d\sigma^{\rm CT} = d\sigma_{LO}^F \otimes \Sigma^F (q_T/M) d^2 \mathbf{q_T}$$
 (4)

and the symbol \otimes stands for convolutions over momentum fractions and sum over flavour indices of the partons. The second term in the r.h.s. of Eq. (2), $d\sigma^{F+jets}$, is the differential cross section for the production of F(q) in association with jets and it has to be evaluated at the previous perturbative order with respect to $d\sigma^F$. The subtraction counter-term $d\sigma^{CT}$ has the same singular behaviour of $d\sigma^{F+jets}$ in the limit $q_T \to 0$ which functional form is known from the q_T resummation formalism [21,22].

The terms $d\sigma^{\text{F+jets}}$ and $d\sigma^{\text{CT}}$ in Eq. (2) are separately divergent due to infrared singularities at $q_T=0$ and a technical parameter q_T^{cut} has to be introduced. For $q_T^{\text{cut}}>0$ the sum of the terms in the square bracket of Eq. (2) is IR finite (or, more precisely, integrable over q_T) and it should be evaluated in the limit $q_T^{\text{cut}}\to 0$ to obtain the "exact" (free form residual q_T^{cut} dependence) value of the cross section. However for finite value of q_T^{cut} the cross section in Eq. (2) contains power corrections $\mathcal{O}((q_T^{\text{cut}}/M)^p)$, with p>0 [10]. The exact value of the exponent p depends by the cuts on the final states which define the fiducial cross section

$$\sigma_{\text{fid}}^F = \int_{\text{cuts}} d\sigma^F, \tag{5}$$



Eur. Phys. J. C (2022) 82:575

we thus have

$$\sigma_{\text{fid}}^{F} = \int_{\text{cuts}} d\sigma_{LO}^{F} \otimes \mathcal{H}^{F} + \int_{\text{cuts}} \left[d\sigma_{q_{T} > q_{T}^{\text{cut}}}^{F+\text{jets}} - d\sigma_{q_{T} > q_{T}^{\text{cut}}}^{CT} \right] + \mathcal{O}\left((q_{T}^{\text{cut}}/M)^{p} \right). \tag{6}$$

In Ref. [12] has been shown that, in the case of Drell–Yan lepton pair production, typical cuts on the transverse momenta and rapidities of the final state particles $F_i(q_i)$ leads to linear power corrections (p = 1), which corresponding systematic uncertainty may spoil the accuracy of fixed-order calculations within the q_T subtraction formalism.

Clearly the effect of perturbative power corrections $\mathcal{O}((q_T^{\text{cut}}/M)^p)$ can be reduced setting the value of the technical parameter q_T^{cut} sufficiently small. However, very small values of q_T^{cut} lead to large cancellations among the terms in the square bracket of the r.h.s. of Eq. (2), which in turns give rise to larger numerical integration uncertainties. These cancellations are particularly challenging at NNLO and N³LO where the precise knowledge of the fully differential calculations of F in association with jets at NLO and NNLO is respectively required. Eventually a trade-off between the systematical and statistical uncertainties of the computation have to be found and, more importantly, a robust systematic uncertainty to the missing perturbative power corrections has to be computed. The systematic uncertainty can be estimated by evaluating the cross section at different values of q_T^{cut} and carrying out a $q_T^{\text{cut}} \rightarrow 0$ extrapolation [6]. This is not a trivial task due to the large numerical uncertainties associated to the $q_T^{\mathrm{cut}} o 0$ limit.

We now discuss the method which enable us to consistently remove the FPC within the q_T subtraction formalism thus leaving a quadratic residual uncertainty $\mathcal{O}((q_T^{\text{cut}}/M)^2)$. The starting point is the observation that the FPC have a kinematical origin [10–12]. They are generated by the selection cuts on the final state particles and they are indeed absent in fixed-order [10,14,26,27] or q_T resummed calculations inclusive over the final state F decay products [28] and also in the case of q_T resummation with fiducial cuts when the q_T recoil due to multi-parton emission is correctly taken into account [11]. According to the q_T resummation formalism of Refs. [21,22] the fiducial cross section in Eq. (6) can be schematically written in the following form:

$$\widetilde{\sigma}_{\text{fid}}^{F} = \int_{\text{cuts}} d\widetilde{\sigma}_{LO}^{F} \otimes \mathcal{H}^{F} \times S(q_{T}, M) + \int_{\text{cuts}} \left[d\sigma_{q_{T} > q_{T}^{\text{cut}}}^{F+\text{jets}} - d\widetilde{\sigma}_{q_{T} > q_{T}^{\text{cut}}}^{\text{CT}} \right] + \mathcal{O}\left((q_{T}^{\text{cut}}/M)^{2} \right),$$
(7)

where

$$S(q_T, M) = \int_0^\infty db \frac{b}{2} J_0(bq_T) \exp(\mathcal{G}(\alpha_S))$$
 (8)

and

$$d\widetilde{\sigma}^{\text{CT}} = d\widetilde{\sigma}_{LO}^F \otimes \Sigma^F (q_T/M) d^2 \mathbf{q_T}. \tag{9}$$

The first term on the r.h.s. of Eq. (9) is the resummed component of the cross section which collects in the generalized form factor $\exp(\mathcal{G}(\alpha_S))$ and resums to all orders (in the Fourier–Bessel conjugated impact-parameter b space) the enhanced logarithmic corrections of the type $\alpha_s^n \ln^m(M^2/q_T^2)$ which are present in the transverse momentum distribution at small q_T [21]. The second term on the r.h.s. of Eq. (9) is the fixed-order finite component of the cross section and q_T^{cut} represents the minimum value of q_T used to compute such term. In the resummed formula in Eq. (7) the underlying amplitude of the Born level cross-section $d\tilde{\sigma}_{IO}^F$, which enters also in the term $d\widetilde{\sigma}^{\rm CT}$, differs from the corresponding quantity $d\hat{\sigma}^{(0)}$ in Eqs. (2) and (4) for the fact that it is not evaluated with the leading order (LO) kinematics but following the prescription introduced in Appendix A of Ref. [20], which takes into account the q_T recoil originated from the multiple radiation of soft and collinear partons in a kinematically consistent way.

Exploiting the resummation formula in Eq. (7) we are thus able to construct the following modified q_T subtraction formula which is free from linear fiducial power corrections [8,11]:

$$\sigma_{\text{fid}}^{F} = \int_{\text{cuts}} d\sigma_{LO}^{F} \otimes \mathcal{H}^{F} + \int_{\text{cuts}} \left[d\sigma_{q_{T} > q_{T}^{\text{cut}}}^{F+\text{jets}} - d\sigma_{q_{T} > q_{T}^{\text{cut}}}^{CT} \right] + \int_{\text{cuts}} d\sigma^{\text{FPC}} + \mathcal{O}\left((q_{T}^{\text{cut}}/M)^{2} \right), \tag{10}$$

where

$$d\sigma^{\text{FPC}} = \left[d\widetilde{\sigma}_{q_T < q_T^{\text{cut}}}^{CT} - d\sigma_{q_T < q_T^{\text{cut}}}^{\text{CT}} \right]. \tag{11}$$

The inclusion of the additional term $d\sigma^{FPC}$ for $q_T < q_T^{cut}$ allows us to produce the correct behavior of the fiducial cross section up to quadratic power corrections in q_T^{cut} . The terms $d\sigma^{CT}$ and $d\widetilde{\sigma}^{CT}$ differ for the fact that they are respectively evaluated with the LO $(q_T = 0)$ and with the recoil $(q_T \neq 0)$ kinematics. We note that the term $d\sigma^{FPC}$ is universal (i.e. process independent) and it is IR finite (albeit the two terms on the r.h.s. of Eq. (11) are separately divergent). Furthermore the contribution of $d\sigma^{FPC}$ can be treated as a *local* subtraction: the difference of the terms in Eq. (11) is evaluated pointwise at integrand level and therefore the integration for $q_T < q_T^{\text{cut}}$ can be extended up to (virtually) arbitrary small value of q_T . In the current numerical implementation [29] we extended the q_T integration of the term $d\sigma^{\text{FPC}}$ down to $q_T/M \sim 10^{-6}$ GeV (this value is comparable with the typical technical cuts used in local subtraction methods).



575 Page 4 of 8 Eur. Phys. J. C (2022) 82:575

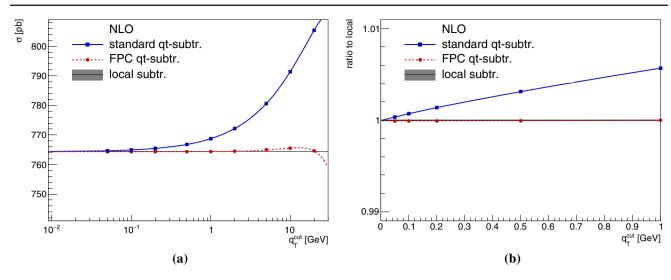
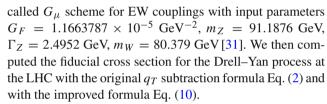


Fig. 1 Fiducial cross section for the production of l^+l^- pairs from Z/γ^* decay at the LHC ($\sqrt{s}=13$ TeV). NLO results with the q_T subtraction method (blue squared points) and q_T subtraction method

without FPC (red circled points) at various values of $q_T^{\rm cut}$, and with a local subtraction method (black line). Error bars indicate the statistical uncertainties from Monte Carlo numerical integration

We have encoded the formula in Eq. (10), by using the recoil prescription of Ref. [20], in the public numerical program DYTurbo [23] which implements the q_T subtraction formalism for Drell-Yan processes. We stress that within our method we are able to correctly remove the linear fiducial power corrections which originates from a mismatch between the real and the counterterm (Born-like) kinematics in the standard implementation of the q_T subtraction method. In this way the inclusion of fiducial selection cuts does not introduce additional linear power corrections in q_T^{cut} with respect to the ones present at inclusive level. Moreover, within our numerical implementation in DYTurbo, we are able to confirm numerically, up to the N³LO, that our method correctly removes the linear power corrections and to quantify the residual systematic uncertainty from the q_T^{cut} technical parameter in the Drell-Yan fiducial cross section.

We consider the production of l^+l^- pairs from Z/γ^* decay at the LHC ($\sqrt{s}=13$ TeV) with the following fiducial cuts [31]: the leptons are required to have transverse momentum $p_T>25$ GeV, pseudo-rapidity $|\eta|<2.5$ while the lepton pair system is required to have invariant mass 66 < M < 116 GeV and transverse momentum $q_T < 100$ GeV. We use parton densities functions (PDFs) from the NNPDF3.1 set [32] at NNLO with $\alpha_S(m_Z^2)=0.118$, and we have evaluated $\alpha_S(\mu_R^2)$ at (n+1)-loop order at NⁿLO accuracy. Factorization and renormalization scales have been set to $\mu_F=\mu_R=\sqrt{M^2+q_T^2}$. We use the so



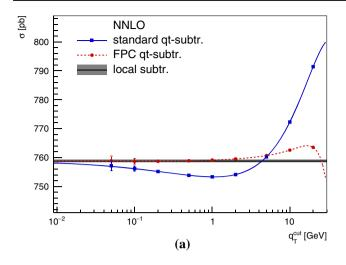
The results presented in this paper have been obtained by including the hard-collinear functions (see Eq. (3)) from Refs. [24,33–36] while the Z+jets results have been obtained from Refs. [31,37,38]. The counter-term in Eq. (4) have been obtained by analytic expansion of the resummation formula of Ref. [21] using the coefficients calculated in Refs. [39,40]

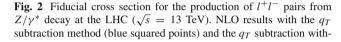
In Fig. 1 we show the NLO fiducial cross section calculated for different values of the q_T^{cut} technical parameter with the original q_T subtraction method (blue squared points) and with the modified formula in Eq. (10) (labeled as recoil q_T subtraction, red circled points). As a reference, we also show the result obtained with a local subtraction formalism (black line) which represents the exact (free from significant systematic uncertainties) prediction. The local result is obtained independently with the dipole subtraction formalism [1,2] as implemented in MCFM [41–43]. Error bars in Fig. 1 indicate the statistical uncertainties from Monte Carlo numerical integration which turns out to be completely negligible. From Fig. 1 we observe that the systematic uncertainty (defined as the deviation from the local subtraction result) of the original q_T subtraction results increase linearly with q_T^{cut} and it is around 0.3% at $q_T^{\text{cut}} = 0.5 \text{ GeV}$, 0.6% at $q_T^{\text{cut}} = 1 \text{ GeV}$, 1% at $q_T^{\text{cut}} = 2 \text{ GeV}$ and 2% at $q_T^{\text{cut}} = 4 \text{ GeV}$. In order to obtain a systematic uncertainty below 0.1% level a calculation with $q_T^{\rm cut} \lesssim 0.1 \,{\rm GeV}$ is necessary. Conversely the results obtained

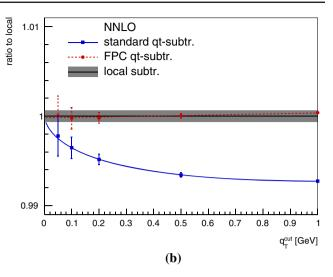


 $^{^{1}}$ In particular within the class of q_{T} -recoil prescriptions introduced in Ref. [20] we use the choice defined by setting the transverse momentum of the colliding partons equal to $q_{T}/2$, which corresponds to evaluate the Born level cross-section in Eq. (9) in the Collins–Soper rest frame [30].

Eur. Phys. J. C (2022) 82:575







out FPC (red circled points) at various values of $q_T^{\rm cut}$, and with a local subtraction method (black line). Error bars indicate the statistical uncertainties from Monte Carlo numerical integration

with the q_T subtraction without FPC have a systematic uncertainty for $q_T^{\rm cut}=1~{\rm GeV}$ which is smaller than the statistical uncertainty of the local-subtraction result, which is 0.01%. In Fig. 1 an interpolation of the $q_T^{\rm cut}$ dependence of the modified (original) q_T -subtraction obtained with quadratic (linear and quadratic) terms is represented by the red dashed (blue solid) line.

In Fig. 2 we show the fiducial cross section at NNLO with the original q_T subtraction method (blue squared points) and with the modified formula in Eq. (10) (red circled points) together with the result obtained with a local subtraction formalism (black line). The local result is obtained with the sector improved subtraction formalism [44,45] as implemented in FEWZ [46,47]. Error bars in Fig. 2 indicate the statistical uncertainties from Monte Carlo numerical integration. Statistical uncertainties are at the level of 0.1% for the local subtraction results and at the level of 0.1% or larger (smaller) for the q_T subtraction results with $q_T^{\rm cut} \lesssim 0.1~{\rm GeV}$ $(q_T^{
m cut} \gtrsim 0.1~{
m GeV})$. The $q_T^{
m cut}$ systematic uncertainty of the q_T subtraction results is around 0.3% at $q_T^{\rm cut}=0.5$ GeV, 0.6% at $q_T^{\rm cut}=1$ GeV and 0.7% at $q_T^{\rm cut}=2$ GeV and 0.2% at $q_T^{\text{cut}} = 4 \text{ GeV}$. As in the case of the NLO results, in order to obtain a systematic uncertainty below 0.1% level a calculation with $q_T^{\rm cut} \lesssim 0.1$ GeV is necessary. However this is exactly the IR region where large cancellations give rise to sizable statistical uncertainties due to numerical integration. Conversely the results obtained with the q_T subtraction without FPC have a systematic uncertainty which is smaller than 0.04% for $q_T^{\text{cut}} = 1$ GeV. As in Fig. 1 also in Fig. 2 we have shown an interpolation of the q_T^{cut} dependence of the results.

Finally, in Fig. 3 we show the fiducial cross section at N^3LO with the original q_T subtraction method (blue squared

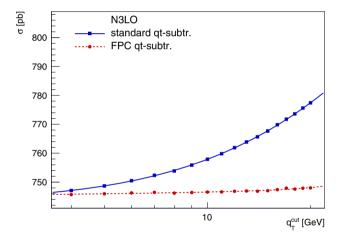


Fig. 3 Fiducial cross section for the production of l^+l^- pairs from Z/γ^* decay at the LHC ($\sqrt{s}=13$ TeV). NLO results with the q_T subtraction method (blue squared points) and the q_T subtraction without FPC (red circled points) at various values of $q_T^{\rm cut}$

points) and with the modified formula in Eq. (10) (red circled points) for different values of $q_T^{\rm cut}$ with the interpolation of the results as in Figs. 1 and 2. No local subtraction results are available at this perturbative order. Moreover in this case we are not able to show results for $q_T^{\rm cut} < 4$ GeV. In fact we have checked that our analytic expression for the counter-term $d\tilde{\sigma}^{\rm CT}$ agrees with the small- q_T limit of the NNLO fixed-order results for the production of a Z/γ^* boson in association with jets reported in Ref. [31] at permille level down to $q_T \sim 4$ GeV while below that threshold such agreement deteriorates.

We observe, in the case of the q_T subtraction without FPC, a strong reduction of the dependence from q_T^{cut} also at



575 Page 6 of 8 Eur. Phys. J. C (2022) 82:575

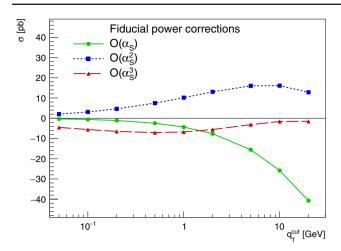


Fig. 4 Production of l^+l^- pairs from Z/γ^* decay at the LHC (\sqrt{s} = 13 TeV). Power correction contributions at $\mathcal{O}(\alpha_S)$, $\mathcal{O}(\alpha_S^2)$ and $\mathcal{O}(\alpha_S^3)$ at various values of q_T^{cut}

the N³LO and we have quantified the residual q_T^{cut} dependence by performing an extrapolation fit of the subleading power corrections at NLO, NNLO and N³LO. We performed an interpolation fit for $q_T > q_T^{\text{cut}}$ of the known structure of subleading power corrections [8, 14, 26] and we estimated the uncertainty on the extrapolated cross section for $q_T^{\text{cut}} \to 0$. The interpolation curves have been shown in Figs. 1, 2 and 3. The uncertainty on the extrapolated results is below 0.01% level at the NLO and NNLO (interpolation range 0.05 \leq $q_T^{\rm cut}$ \leq 20 GeV) and of 0.18% at the ${\rm N^3LO}$ (interpolation range $4 \le q_T^{\text{cut}} \le 20 \text{ GeV}$). At the NLO and NNLO, this uncertainty is smaller than statistical errors of our results, which is consistent with the agreement between our predictions and the local results reported in Table 1. In the N³LO case the interpolation convergence is less good and we obtain an uncertainty on the extrapolated cross section which is of the same order of the statistical error quoted in Table 2.

In order to quantify the impact of the calculated fiducial power corrections, we show in Fig. 4 the contribution of the FPC (Eq. (10)) as a function of q_T^{cut} . First of all we observe that the *sign* of the FPC contribution changes from $\mathcal{O}(\alpha_S)$ to $\mathcal{O}(\alpha_S^2)$ and from $\mathcal{O}(\alpha_S^2)$ to $\mathcal{O}(\alpha_S^3)$. This behaviour is consistent with the observation that linear power corrections in the small q_T region (produced by the fiducial cuts) results in an alternating-sign factorial growth of the fixed-order perturbative series [18]. The second observation is that the impact of the FPC is not numerically reduced at higher orders and it turn out to be particularly sizable at N³LO up to very small value of q_T^{cut} : for $q_T^{\text{cut}} = 0.05$ GeV the impact of the N³LO FPC is about -0.4% and it is the result of a +0.3% contribution at $\mathcal{O}(\alpha_S^2)$ and a -0.7% at $\mathcal{O}(\alpha_S^3)$ (the $\mathcal{O}(\alpha_S)$ FPC contribution

² We note that at N³LO the difference between the cross section with $q_T^{\text{cut}} = 4 \text{ GeV}$ and the cross section extrapolated for $q_T^{\text{cut}} = 0$ is smaller

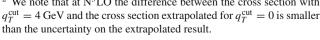




Table 1 Fiducial cross sections at the LHC ($\sqrt{s} = 13$ TeV): fixedorder results at NLO and NNLO. The uncertainties on the values of the cross sections refer to the statistical uncertainties from Monte Carlo numerical integration

Order	NLO	NNLO
q_T subtr. $(q_T^{\text{cut}} = 1 \text{ GeV})$	$768.8 \pm 0.1 \; \mathrm{pb}$	$753.3 \pm 0.3 \text{ pb}$
q_T subtr. $(q_T^{\text{cut}} = 0.5 \text{ GeV})$	$766.8 \pm 0.1~\text{pb}$	$753.8 \pm 0.2~\text{pb}$
Recoil q_T subtr.	$764.4\pm0.1~\text{pb}$	$759.1 \pm 0.3 \text{ pb}$
Local subtraction	$764.4 \pm 0.1 \; pb$	$759.0 \pm 0.7~\text{pb}$

Table 2 Fiducial cross sections at the LHC ($\sqrt{s} = 13$ TeV): fixedorder results at N³LO. The uncertainties on the values of the cross sections refer to the statistical uncertainties from Monte Carlo numerical integration

Order	N ³ LO
q_T subtr. $(q_T^{\text{cut}} = 4 \text{ GeV})$	$747.1 \pm 0.7 \text{ pb}$
Recoil q_T subtr.	$745.7 \pm 0.7 \text{ pb}$

turns out to be negligible at $q_T^{\text{cut}} = 0.05 \text{ GeV}$). This means that when standard selection cuts are implemented within the original q_T subtraction, a permille level systematic accuracy for NNLO and N³LO fiducial cross sections cannot be easily reached even with extremely low values of q_T^{cut} .

In Table 1 we report the predictions for the cross section in the fiducial region at NLO and NNLO with the q_T subtraction method for $q_T^{\rm cut}=0.5~{\rm GeV}$ and $q_T^{\rm cut}=1~{\rm GeV},$ with the recoil q_T subtraction for $q_T^{\text{cut}} = 1 \text{ GeV}$ and we compare with the local subtraction results.³ Errors indicate the statistical uncertainties from Monte Carlo numerical integration. In the case of the recoil q_T subtraction the results are nearly independent by q_T^{cut} for $q_T^{\text{cut}} \lesssim \mathcal{O}(\text{GeV})$.

From the results of Table 1 we observe that the differences between the recoil q_T subtraction results and the local subtraction results are of $\mathcal{O}(0.01\%)$. Thus the modified q_T subtraction formula in Eq. (10) allows us to obtain accurate permille level predictions for fiducial cross section with values of $q_T^{\text{cut}} \sim \mathcal{O}(\text{GeV})$.

In Table 2 we report the predictions for the cross section in the fiducial region at N³LO with the q_T subtraction method and with the recoil q_T subtraction for $q_T^{\text{cut}} = 4$ GeV. Local subtraction results are not available at this order.

From the results shown in Fig. 4 we could expect that a value of $q_T^{\rm cut} \sim 4 \,{\rm GeV}$ is associated with a systematic uncertainty due to the FPC of around 2%, which is of the same order of the size of the α_s^3 corrections and thus challenge the

 $^{^3}$ Since the numerical code FEWZ does not allow to set $\mu_F=\mu_R=$ $\sqrt{M^2 + q_T^2}$ the NNLO local result has been obtained with $\mu_F = \mu_R =$ \dot{M} . We have estimated the effect of the different scales with DYTurbo and it turn out to be at the level of 0.5 pb. This effect has been included in the numerical uncertainty.

Eur. Phys. J. C (2022) 82:575

reliability of the q_T subtraction results.⁴ However the cancellation of the alternating sign linear fiducial power corrections shown Fig. 4 makes the impact of the N³LO FPC for the particular value of $q_T^{\text{cut}} = 4$ GeV to be around 0.2% which is indeed the difference between the q_T subtraction and recoil q_T subtraction results reported in Table 2.

We finally note that any numerical implementation of the subtraction method, including the local versions, contains and depends on various technical parameters necessary to avoid the numerical evaluation of singular points. These parameters cannot be arbitrarily large and their actual value has to be chosen in order to make the numerical result independent (within the required numerical accuracy) from their actual value. From this viewpoint the independence by $q_T^{\rm cut}$ observed within our method is similar to the one observed in the local version of the subtraction method.

In this paper we have considered higher-order QCD corrections to the production of high-mass systems in hadron collisions within the q_T subtraction formalism. We have presented a method to consistently remove the linear power corrections in q_T of the type $\mathcal{O}(q_T^{\text{cut}}/M)$, where q_T^{cut} is the technical parameter necessary to separate resolved and unresolved parton emission regions, which appears when fiducial kinematical cuts are applied on the final state system. As a first application we have implemented our method within the DYTurbo numerical program and we have considered explicitly the case of fiducial cross sections for Z/γ^* boson production at the LHC up to N³LO in QCD. We have obtained perturbative predictions which are in excellent (permille level) agreement with those obtained with local subtraction formalism at NLO and NNLO and we have computed N^3 LO predictions with a residual q_T^{cut} systematic uncertainty at the permille level.

Our results can be helpful in increasing the numerical precision of the existing numerical codes based on the q_T subtraction formalism and also on improving their time performances. In particular we were able to remove the source of systematic uncertainty at the origin of the discrepancies observed in Ref. [12]. Moreover our method is particularly important in the cases where fully local perturbative calculations for cross section are not available or when large numerical integration uncertainties are associated to the $q_T \rightarrow 0$ limit such as in the case of N³LO predictions in hadron collisions.

Finally, we make some observations about some consequences of our findings on resummed calculations. Our results show that resummed fiducial cross sections calculated by correctly taking into account the q_T recoil effects [20] (e.g. the resummed cross sections calculated in Ref. [9]) are free

from significant numerical systematic uncertainties due to the minimum value of q_T used to compute the finite component of the cross section in Eq. (9). Moreover our results show that the matching between the resummed and finite (fixed-order) calculations in the small q_T region has an impact of $\mathcal{O}((q_T/M)^2)$ and it is expected to have a very small (negligible) effect for $q_T/M \lesssim \mathcal{O}(10^{-1})$ ($q_T/M \lesssim \mathcal{O}(10^{-2})$).

Acknowledgements We gratefully acknowledge Stefano Catani and Massimiliano Grazzini for useful discussions and comments on the manuscript and Alessandro Guida and Simone Amoroso for extensive tests of the numerical code. LC is supported by the Generalitat Valenciana (Spain) through the plan GenT program (CIDEGENT/2020/011) and his work is supported by the Spanish Government (Agencia Estatal de Investigación) and ERDF funds from European Commission (Grant no. PID2020-114473GB-I00 funded by MCIN/AEI/10.13039/501100011033). Note added: An equivalent method to include linear fiducial power corrections in the q_T subtraction formalism has been contemporarily presented in Ref. [48].

Data Availability Statement This manuscript has no associated data or the data will not be deposited. [Authors' comment: This is a theoretical study and has no associated experimental data.]

Open Access This article is licensed under a Creative Commons Attribution 4.0 International License, which permits use, sharing, adaptation, distribution and reproduction in any medium or format, as long as you give appropriate credit to the original author(s) and the source, provide a link to the Creative Commons licence, and indicate if changes were made. The images or other third party material in this article are included in the article's Creative Commons licence, unless indicated otherwise in a credit line to the material. If material is not included in the article's Creative Commons licence and your intended use is not permitted by statutory regulation or exceeds the permitted use, you will need to obtain permission directly from the copyright holder. To view a copy of this licence, visit http://creativecommons.org/licenses/by/4.0/.
Funded by SCOAP³.

References

- S. Catani, M.H. Seymour, Phys. Lett. B 378, 287–301 (1996). https://doi.org/10.1016/0370-2693(96)00425-X arXiv:hep-ph/9602277
- S. Catani , M.H. Seymour, Nucl. Phys. B 485, 291–419 (1997).
 [Erratum: Nucl. Phys. B 510, 503–504 (1998)] https://doi.org/10.1016/S0550-3213(96)00589-5. arXiv:hep-ph/9605323
- S. Frixione, Z. Kunszt, A. Signer, Nucl. Phys. B 467, 399–442 (1996). https://doi.org/10.1016/0550-3213(96)00110-1 arXiv:hep-ph/9512328
- S. Frixione, Nucl. Phys. B 507, 295–314 (1997). https://doi.org/ 10.1016/S0550-3213(97)00574-9 arXiv:hep-ph/9706545
- S. Catani, M. Grazzini, Phys. Rev. Lett. 98, 222002 (2007). https://doi.org/10.1103/PhysRevLett.98.222002 arXiv:hep-ph/0703012
- M. Grazzini, S. Kallweit, M. Wiesemann, Eur. Phys. J. C 78(7), 537 (2018). https://doi.org/10.1140/epjc/s10052-018-5771-7 arXiv:1711.06631 [hep-ph]
- L. Cieri, X. Chen, T. Gehrmann, E.W.N. Glover, A. Huss, JHEP 02, 096 (2019). https://doi.org/10.1007/JHEP02(2019)096 arXiv:1807.11501 [hep-ph]
- G. Billis, B. Dehnadi, M.A. Ebert, J.K.L. Michel, F.J. Tackmann, Phys. Rev. Lett. 127(7), 072001 (2021). https://doi.org/10.1103/ PhysRevLett.127.072001 arXiv:2102.08039 [hep-ph]



⁴ To reduce such uncertainty at the few permille level in Ref.[9] the value of $q_T^{\rm cut} \sim 4$ GeV have been used for the α_S^3 terms only with a lower value of $q_T^{\rm cut} \sim 0.5$ GeV for the α_S and α_S^2 contributions.

575 Page 8 of 8 Eur. Phys. J. C (2022) 82:575

 S. Camarda, L. Cieri, G. Ferrera, Phys. Rev. D 104(11), L111503 (2021). https://doi.org/10.1103/PhysRevD.104.L111503 arXiv:2103.04974 [hep-ph]

- M.A. Ebert, F.J. Tackmann, JHEP 03, 158 (2020). https://doi.org/ 10.1007/JHEP03(2020)158 arXiv:1911.08486 [hep-ph]
- M.A. Ebert, J.K.L. Michel, I.W. Stewart, F.J. Tackmann, JHEP 04, 102 (2021). https://doi.org/10.1007/JHEP04(2021)102 arXiv:2006.11382 [hep-ph]
- S. Alekhin, A. Kardos, S. Moch, Z. Trócsányi, Eur. Phys. J. C 81(7), 573 (2021). https://doi.org/10.1140/epjc/s10052-021-09361-9 arXiv:2104.02400 [hep-ph]
- I. Moult, L. Rothen, I.W. Stewart, F.J. Tackmann, H.X. Zhu, Phys. Rev. D 95(7), 074023 (2017). https://doi.org/10.1103/PhysRevD. 95.074023 arXiv:1612.00450 [hep-ph]
- L. Cieri, C. Oleari, M. Rocco, Eur. Phys. J. C 79(10), 852 (2019). https://doi.org/10.1140/epjc/s10052-019-7361-8 arXiv:1906.09044 [hep-ph]
- S. Catani, M. Grazzini, A. Torre, Nucl. Phys. B 890, 518–538 (2014). https://doi.org/10.1016/j.nuclphysb.2014.11.019 arXiv:1408.4564 [hep-ph]
- R. Bonciani, S. Catani, M. Grazzini, H. Sargsyan, A. Torre, Eur. Phys. J. C 75(12), 581 (2015). https://doi.org/10.1140/epjc/ s10052-015-3793-y arXiv:1508.03585 [hep-ph]
- L. Buonocore, M. Grazzini, F. Tramontano, Eur. Phys. J. C 80(3), 254 (2020). https://doi.org/10.1140/epjc/s10052-020-7815-z arXiv:1911.10166 [hep-ph]
- G.P. Salam, E. Slade, JHEP 11, 220 (2021). https://doi.org/10. 1007/JHEP11(2021)220 arXiv:2106.08329 [hep-ph]
- A. Glazov, Eur. Phys. J. C 80(9), 875 (2020). https://doi.org/10. 1140/epjc/s10052-020-08435-4 arXiv:2001.02933 [hep-ex]
- S. Catani, D. de Florian, G. Ferrera, M. Grazzini, JHEP
 12, 047 (2015). https://doi.org/10.1007/JHEP12(2015)047
 arXiv:1507.06937 [hep-ph]
- G. Bozzi, S. Catani, D. de Florian, M. Grazzini, Nucl. Phys. B 737, 73–120 (2006). https://doi.org/10.1016/j.nuclphysb.2005.12. 022 arXiv:hep-ph/0508068
- S. Catani, D. de Florian, M. Grazzini, Nucl. Phys. B 596, 299–312 (2001). https://doi.org/10.1016/S0550-3213(00)00617-9 arXiv:hep-ph/0008184
- S. Camarda, M. Boonekamp, G. Bozzi, S. Catani, L. Cieri, J. Cuth, G. Ferrera, D. de Florian, A. Glazov, M. Grazzini et al., Eur. Phys. J. C 80(3), 251 (2020). https://doi.org/10.1140/epjc/ s10052-020-7757-5. arXiv:1910.07049 [hep-ph] [Erratum: Eur. Phys. J. C 80(5), 440 (2020)]
- S. Catani, L. Cieri, D. de Florian, G. Ferrera, M. Grazzini, Eur. Phys. J. C 72, 2195 (2012). https://doi.org/10.1140/epjc/ s10052-012-2195-7 arXiv:1209.0158 [hep-ph]
- S. Catani, L. Cieri, D. de Florian, G. Ferrera, M. Grazzini, Nucl. Phys. B 881, 414–443 (2014). https://doi.org/10.1016/j.nuclphysb. 2014.02.011
- M.A. Ebert, I. Moult, I.W. Stewart, F.J. Tackmann, G. Vita, H.X. Zhu, JHEP 04, 123 (2019). https://doi.org/10.1007/ JHEP04(2019)123 arXiv:1812.08189 [hep-ph]
- C. Oleari, M. Rocco, Eur. Phys. J. C 81(2), 183 (2021). https://doi. org/10.1140/epjc/s10052-021-08878-3 arXiv:2012.10538 [hep-ph]
- I. Balitsky, A. Tarasov, JHEP 05, 150 (2018). https://doi.org/10. 1007/JHEP05(2018)150 arXiv:1712.09389 [hep-ph]

- J. Ablinger, J. Blümlein, M. Round, C. Schneider, Comput. Phys. Commun. 240, 189–201 (2019). https://doi.org/10.1016/j. cpc.2019.02.005 arXiv:1809.07084 [hep-ph]
- J.C. Collins, D.E. Soper, Phys. Rev. D 16, 2219 (1977). https://doi. org/10.1103/PhysRevD.16.2219
- W. Bizon, A. Gehrmann-De Ridder, T. Gehrmann, N. Glover, A. Huss, P.F. Monni, E. Re, L. Rottoli, D.M. Walker, Eur. Phys. J. C 79(10), 868 (2019). https://doi.org/10.1140/epjc/ s10052-019-7324-0 arXiv:1905.05171 [hep-ph]
- 32. R.D. Ball et al. (NNPDF), Eur. Phys. J. C **77**(10), 663 (2017). https://doi.org/10.1140/epjc/s10052-017-5199-5. arXiv:1706.00428 [hep-ph]
- T. Gehrmann, T. Lubbert, L.L. Yang, Phys. Rev. Lett. 109, 242003 (2012). https://doi.org/10.1103/PhysRevLett.109.242003 arXiv:1209.0682 [hep-ph]
- M.X. Luo, T.Z. Yang, H.X. Zhu, Y.J. Zhu, Phys. Rev. Lett. 124(9), 092001 (2020). https://doi.org/10.1103/PhysRevLett.124.092001. arXiv:1912.05778 [hep-ph]
- M.A. Ebert, B. Mistlberger, G. Vita, JHEP 09, 146 (2020). https://doi.org/10.1007/JHEP09(2020)146 arXiv:2006.05329 [hep-ph]
- G. Billis, M.A. Ebert, J.K.L. Michel, F.J. Tackmann, Eur. Phys. J. Plus 136(2), 214 (2021). https://doi.org/10.1140/epjp/s13360-021-01155-y arXiv:1909.00811 [hep-ph]
- J.M. Campbell, R.K. Ellis, Nucl. Phys. B Proc. Suppl. 205–206, 10–15 (2010). https://doi.org/10.1016/j.nuclphysbps.2010.08.011. arXiv:1007.3492 [hep-ph]
- A. Gehrmann-De Ridder, T. Gehrmann, E.W.N. Glover, A. Huss, D.M. Walker, Phys. Rev. Lett. 120)(12), 122001 (2018). https://doi. org/10.1103/PhysRevLett.120.122001. arXiv:1712.07543 [hep-ph]
- Y. Li, H.X. Zhu, Phys. Rev. Lett. 118(2), 022004 (2017). https://doi. org/10.1103/PhysRevLett.118.022004 arXiv:1604.01404 [hep-ph]
- A.A. Vladimirov, Phys. Rev. Lett. 118(6), 062001 (2017). https://doi.org/10.1103/PhysRevLett.118.062001 arXiv:1610.05791 [hep-ph]
- J.M. Campbell, R.K. Ellis, Phys. Rev. D 60, 113006 (1999). https://doi.org/10.1103/PhysRevD.60.113006 arXiv:hep-ph/9905386
- J.M. Campbell, R.K. Ellis, C. Williams, JHEP 07, 018 (2011). https://doi.org/10.1007/JHEP07(2011)018 arXiv:1105.0020 [hep-ph]
- J.M. Campbell, R.K. Ellis, W.T. Giele, Eur. Phys. J. C 75(6), 246 (2015). https://doi.org/10.1140/epjc/s10052-015-3461-2 arXiv:1503.06182 [physics.comp-ph]
- C. Anastasiou, K. Melnikov, F. Petriello, Phys. Rev. D 69, 076010 (2004). https://doi.org/10.1103/PhysRevD.69.076010 arXiv:hep-ph/0311311
- C. Anastasiou, L.J. Dixon, K. Melnikov, F. Petriello, Phys. Rev. D 69, 094008 (2004). https://doi.org/10.1103/PhysRevD.69.094008 arXiv:hep-ph/0312266
- K. Melnikov, F. Petriello, Phys. Rev. D 74, 114017 (2006). https://doi.org/10.1103/PhysRevD.74.114017 arXiv:hep-ph/0609070
- Y. Li, F. Petriello, Phys. Rev. D 86, 094034 (2012). https://doi.org/ 10.1103/PhysRevD.86.094034 arXiv:1208.5967 [hep-ph]
- L. Buonocore, S. Kallweit, L. Rottoli, M. Wiesemann, Phys. Lett.
 B 829, 137118 (2022). https://doi.org/10.1016/j.physletb.2022.
 137118 arXiv:2111.13661 [hep-ph]

