Fostering consumer engagement with marketer-generated content: the role of content-generating devices and content features

Engagement with marketergenerated content

307

9 March 2022

Received 28 October 2021 Revised 19 January 2022

Accepted 9 March 2022

Qiang Yang

School of Economics and Management, Southwest Jiaotong University, Chengdu, China and

Department of Information and Knowledge Management, Tampere University, Tampere, Finland

Hongxiu Li

Department of Information and Knowledge Management, Tampere University, Tampere, Finland

Yanqing Lin

Department of Information and Service Management, School of Business, Aalto University, Helsinki, Finland, and

Yushi Jiang and Jiale Huo

School of Economics and Management, Southwest Jiaotong University, Chengdu, China

Abstract

Purpose – This research explores the impacts of content-generating devices (mobile phones versus personal computers) and content features (social content and achievement content) on consumer engagement with marketer-generated content (MGC) on social media. It also examines these factors' interaction effects on consumer engagement.

Design/methodology/approach – The study analyzed MGC that 210 companies had posted to Sina Weibo over three years, testing the study's proposed model with negative binomial regression analysis.

Findings – The study's results show that MGC generated via mobile phones attracts more consumer engagement than MGC generated via personal computers. MGC with more social features attracts more consumer engagement, whereas MGC with more achievement features reduces consumer engagement. The authors also found that MGC with more social features generated via mobile phones and MGC with more achievement features generated via personal computers lead to more consumer engagement due to the congruency of the construal level of psychological distance.

Originality/value – This research enriches the literature by exploring the effects of content-generating devices and content features on consumer engagement in the MGC context, which extends the research on consumer engagement with social media from the context of user-generated content to the MGC.

Keywords Marketer-generated content, Content-generating devices, Consumer engagement, Content features, Social media

Paper type Research paper

© Qiang Yang, Hongxiu Li, Yanqing Lin, Yushi Jiang and Jiale Huo. Published by Emerald Publishing Limited. This article is published under the Creative Commons Attribution (CC BY 4.0) licence. Anyone may reproduce, distribute, translate and create derivative works of this article (for both commercial and non-commercial purposes), subject to full attribution to the original publication and authors. The full terms of this licence may be seen at http://creativecommons.org/licences/by/4.0/legalcode

This paper has been supported by the Sichuan Provincial Key Laboratory of Service Science and Innovation in China (KL2110).



Internet Research Vol. 32 No. 7, 2022 pp. 307-329 Emerald Publishing Limited 1066-2243 DOI 10.1108/INTR-10-2021-0787

1. Introduction

Because of its persuasiveness, social media has been widely used to foster consumer engagement (Lee *et al.*, 2018; McShane *et al.*, 2021; Pezzuti *et al.*, 2021). Marketer-generated content (MGC) has been regarded as a critical factor that can help firms maintain competitive advantages in volatile markets by enhancing consumer engagement and increasing revenue and consumer retention (Lee *et al.*, 2018; Meire *et al.*, 2019; Weiger *et al.*, 2019). Moreover, marketers invest in MGC on social media to encourage consumer engagement (such as comments, likes or sharing) (Chandrasekaran *et al.*, 2019). By consumer engagement, we mean interactions between consumers and brands through MGC generated via mobile devices or personal computers (PCs) (Meire *et al.*, 2019).

Smartphones' extensive use has dramatically changed individuals' approaches to content generation and communication. People have shifted away from their reliance on PCs and toward mobile devices because of their convenience (Lee et al., 2020). Social media platforms also allow consumers to learn which device has been used to generate social media content since both user-generated content (UGC) and MGC can display such information through icons. Previous research has shown that device types used in generating UGC can affect consumers' perception of and behavior toward UGC (Grewal and Stephen, 2019; Ransbotham et al., 2019). For example, in terms of content features, UGC generated with mobile devices differs from UGC generated via PCs (Zhu et al., 2020). Moreover, consumers perceive UGC generated through mobile devices as more credible than PC-generated UGC (Grewal and Stephen, 2019). However, prior literature has mainly focused on examining the impact of device types on consumer perceptions and behaviors in the UGC context. By contrast, little is known about the MGC context. Specifically, previous research has rarely examined how device types applied in generating MGC affect consumer engagement with MGC. An understanding of how MGC-generating device types (mobile phones versus PCs) affect consumer engagement with MGC could offer new insights into social media marketing.

Apart from device types, MGC content features have been suggested as another crucial factor affecting consumer engagement with MGC (Cruz et al., 2017; McShane et al., 2021). People respond differently to information with different features (Chen et al., 2020; Li et al., 2018; Lin et al., 2020; Zha et al., 2021; Zhang et al., 2019). Marketers could use more specific words in MGC to reinforce the information they want to express through MGC (Han and Lind, 2017; Tausczik and Pennebaker, 2010). Various MGC content features have been argued to promote consumer engagement, such as textual expressions of certainty (Pezzuti et al., 2021), second-person pronouns in a text (Cruz et al., 2017) and emojis in MGC (McShane et al., 2021). Additionally, information that describes a brand's achievements can help consumers understand the brand's value and appealing backstory (Urde and Greyser, 2015). Marketers have also used more social or achievement-based words in MGC on social media to better convey their intended meaning, aiming to foster consumer engagement (Lv et al., 2021).

The literature has shown that consumer engagement can attract more consumers, increase positive electronic word-of-mouth (eWOM) and consumer loyalty and enhance economic performance (Bapna *et al.*, 2018; Chen *et al.*, 2020; Pezzuti *et al.*, 2021; Ray *et al.*, 2014; Zhang *et al.*, 2020a, b). Consumer engagement has even been argued to drive firms' long-term success (Gopalakrishna *et al.*, 2019). It is meaningful to understand whether applying social and achievement content to MGC can foster consumer engagement, which brings benefit to firms. Therefore, an understanding of how social and achievement features of MGC influence consumer engagement with MGC is needed. However, research has seldom investigated whether MGC's social and achievement features can affect consumer engagement with MGC.

According to construal-level theory (CLT) (Trope and Liberman, 2010), psychological distance – defined as a "subjective experience that something is close or far away from the self" – has a bidirectional relationship with individuals' construal levels (Trope and Liberman, 2010, p. 440). On the one hand, psychological distance determines whether

individuals construct an event at a high-level construal or a low-level construal (Trope and Liberman, 2010). On the other hand, when events are constructed using high-level construal terms, their psychological distance could be increased; in contrast, psychological distance is closer to events constructed using low-level construal terms (Trope and Liberman, 2010). For instance, people feel closer – both spatially and temporally – to mobile phones than PCs in their daily lives (Melumad and Pham, 2020). Content that expresses social features makes people feel more lifelike, involving a low-level construal (Tausczik and Pennebaker, 2010). Conversely, content that expresses achievement features is more abstract, emphasizing superordinate central features and leading to a high-level construal (Tausczik and Pennebaker, 2010).

Per CLT, MGC with social and achievement features affects consumers' psychological distance in two directions, potentially influencing their interactions with the MGC. Specifically, MGC with social features may promote consumer engagement with the MGC, whereas MGC with achievement features may reduce consumer engagement. Prior research on the congruency effect suggests that matching the psychological distance associated with MGC content features with an appropriate construal level for an MGC-generating device could improve consumer engagement. However, research has seldom explored how such matching affects consumer engagement with MGC from the CLT perspective of psychological distance.

To bridge the research gaps, the current study examines whether matching the psychological distance associated with an MGC-generating device (a mobile phone or PC) with appropriate construal levels for MGC content features can enhance consumer engagement with the MGC. Specifically, we explore how MGC-generating device types (mobile phones versus PCs) and content features (social and achievement features) of MGC influence consumer engagement with the MGC on social media. We also examine these two factors' interaction effects on consumer engagement, based on CLT. We test consumer engagement with MGC empirically with data from Sina Weibo, a popular social media in China. Our data comprise MGC generated by 210 companies from 2018 to 2021, as well as consumer engagement with the MGC from Sina Weibo. Through this approach, our study enriches the literature on consumer engagement on social media by pairing MGC-generating devices with MGC content features from the CLT perspective of psychological distance.

This paper is structured as follows. Section 2 discusses the theoretical background of this study, including MGC, the impact of content-generating devices on consumer perceptions and behaviors and the CLT. We then discuss our proposed research model and hypotheses in Section 3, before presenting the research method in Section 4. Finally, we discuss our research findings and conclude this study by identifying theoretical and practical implications, the limitations of our research and potential avenues for future research.

2. Theoretical background

2.1 Marketer-generated content

MGC refers to "a firm or brand's communication created and shared through online social networks" (Meire *et al.*, 2019, p. 25), and it is also known as firm-generated content (Liang *et al.*, 2020). Marketers can interact with and promote their products or services to consumers through MGC (Hassan and Ariño, 2016). MGC can help consumers better understand a firm, its brand and its products or services (Goh *et al.*, 2013). MGC can include various content types, such as information-focused, emotion-focused, action-inducing or commercial content (Owusu *et al.*, 2016; Tellis *et al.*, 2019). The core criterion for these classifications is MGC's rational appeal (for information content and transactional content) or emotional appeal (for emotional content) (Estrella-Ramón *et al.*, 2019).

Previous studies have found that different MGC content features can affect consumer engagement, for example, sharing, commenting and liking (Weiger et al., 2019; Yousaf et al., 2021). For example, remunerative MGC increases consumers' commenting, and informative content increases consumers' sharing of MGC (Chandrasekaran et al., 2019). Affiliative MGC drives consumer engagement through autonomous motivation, while utilitarian content drives consumer engagement through controlled motivation (Weiger et al., 2019). Some studies have examined the impacts of other MGC features on consumer engagement (McShane et al., 2021; Pezzuti et al., 2021). For instance, when marketers use more certainty-conveying words in MGC, consumers perceive their brand as more powerful and will be more likely to interact with that brand (Pezzuti et al., 2021). Including more emojis in MGC generates more likes and shares among consumers by increasing consumers' perceived playfulness (McShane et al., 2021). Table 1 presents some recent research on how MGC influences consumer engagement.

Psycholinguistics research has argued that language using more social words can convey information about a communicator's willingness to interact, as well as the quality of their interaction; meanwhile, language using more achievement-based words can provide more details about a communicator's accomplishments and initiatives (Huang et al., 2012; Stephan et al., 2010). MGC with more social or achievement words may affect consumer engagement with a brand since consumers process social and achievement-based words differently. Some natural language processing tools (such as Linguistic Inquiry and Word Count or LIWC) have been developed to calculate the proportions of social and achievement words in a text. However, prior research has seldom considered the social and achievement features when investigating the impact of the content features of MGC on consumer engagement (Packard and Berger, 2021). Therefore, an investigation of how social and achievement features of MGC influence consumer engagement is necessary from a content feature perspective.

2.2 Content-generating devices' effects on consumer perceptions and behaviors
Because of mobile technology's incredible convenience, people increasingly access websites
and share information using mobile phones (Luo et al., 2021). Compared to nonmobile devices,
such as PCs, mobile phones entail fewer temporal and spatial barriers for users (Ransbotham
et al., 2019). People can derive more psychological comfort from touching their mobile phones
and feel less temporally distant from their mobile devices than PCs (Kim et al., 2020; Melumad
and Pham, 2020; Vahedi and Saiphoo, 2018).

Social media content generated on mobile devices has been found to differ from PC-generated content. For example, users who write reviews on mobile phones are less likely to be influenced by prior reviews in comparison with reviews generated through PCs (Li et al., 2021). Moreover, the messages generated on mobile devices are much shorter (Melumad et al., 2019; Ransbotham et al., 2019), use more pictures, provide higher star ratings and require shorter time intervals than those generated through PCs (Zhu et al., 2020). Content generated on mobile phones tends to use more self-disclosure, personal language styles and private language styles than content created on PCs (Melumad and Meyer, 2020). Ransbotham et al. (2019) found that online reviews generated via mobile phones tend to include more emotional vocabulary than those via PCs.

Additionally, studies have shown that consumers harbor different perceptions of the content generated with different devices (Grewal and Stephen, 2019). For example, online reviews generated via mobile phones are perceived to have required more writing effort and have higher credibility, leading to higher purchase intentions than reviews generated through PCs (Grewal and Stephen, 2019). However, Ransbotham *et al.* (2019) argued that the perceived value of online reviews generated on mobile phones is lower for consumers than their corresponding perceptions of reviews produced on PCs; moreover, when consumers use

Study	Content feature	Consumer engagement	Main finding	Engagement with marketer-
Chandrasekaran et al. (2019)	Remunerative and informative content	Commenting, sharing	Remunerative and informative MGC increases consumers' comments and shares, respectively	generated content
Koh et al. (2021)	The title's language style	Rating	If the language style in an MGC title meets standard expectations for linguistic behaviors in given social and cultural circumstances, the MGC generates better overall ratings from consumers	311
Liang et al. (2020)	Differences in MGC content	Generating reviews	MGC with comprehensive and detailed descriptions about a service and a host increases consumers' review volume	
McShane et al. (2021)	Emoji	Liking, sharing	MGC with emoji increases consumers' likes and shares	
Moran <i>et al.</i> (2020)	Interactivity cues and media richness	Engagement	The interactivity cues and media richness included in MGC increase consumer engagement with a brand	
Pezzuti et al. (2021)	Language style	Engagement	MGC with more certainty words makes a brand more powerful and increases	
Vargo (2016)	Informative cues	Engagement	consumer engagement MGC promoting giveaways influences consumer engagement positively, and promotional MGC influences engagement	
Weiger et al. (2019)	Affiliative content and utilitarian content	Engagement	negatively MGC with affiliative content increases consumer engagement through autonomous motivation, and MGC with utilitarian content increases consumer engagement through controlled	
Yang et al. (2020)	Promotion depth and breadth	Sharing	motivation MGC expressing a promotion in depth encourages instant sharing but not distant sharing among consumers. Meanwhile, MGC expressing a promotion in breadth reduces instant sharing but increases distant sharing among	
Yousaf et al. (2021)	Message vividness and orientation	Engagement	consumers MGC with a more vivid message and more interactive or audio-visual content enhances consumer engagement, whereas MGC with a task-based or instrumental orientation leads to low- or medium-level consumer engagement	Table 1. Recent research on the impact of marketergenerated content features

nonmobile devices to read online reviews, the perceived value of reviews generated through mobile devices declines (März *et al.*, 2017). Mobile devices' convenience reduces the perceived costs and efforts required to generate online reviews (Kim *et al.*, 2020), whereas mobile devices' small screen size also increases the perceived cost of information searching for consumers (Venkatesh *et al.*, 2003).

Table 2 summarizes previous studies that have investigated the impacts of device types on consumer perceptions and behaviors. Most of these studies have concentrated on UGC. Although prior research has investigated user responses to UGC on social media – such as

INTR Core variables 32.7 DV Main finding Study Dataset Grewal and Online reviews Device type Helpfulness and Online reviews generated by Stephen (2019) (mobile vs. purchase consumers through mobile (UGC) nonmobile) intentions devices are perceived to have required more writing effort 312 and have higher credibility, generating greater purchase intentions Kim et al. (2020) Online review Content feature The extremity of online reviews Device type (UGC) (mobile versus differences generated via mobile devices nonmobile) exceeds the extremity of online reviews generated by nonmobile devices Field A recommendation system's Lee et al. (2020) Device type Consumer experiment (mobile vs. PC) engagement and impact on consumer data sales engagement is significantly higher for mobile users than for PC users. Although the mobile channel leads to more product sales, the recommendation system and mobile channel have no interaction effects on Li et al. (2021) Online reviews Mobile devices Review Temporal distance influences (UGC) conformity review conformity positively, and mobile devices weaken this positive effect Mariani et al. Online review Device type Content feature The content features of online (2019)(UGC) (mobile vs. PC) differences reviews generated via mobile devices significantly differ from PC-generated reviews Melumad and Online reviews Device type Enhanced depth Consumers tend to exhibit Meyer (2020) (UGC) (mobile vs. PC) of disclosure deeper disclosure when creating online reviews on mobile devices versus PCs Melumad et al. **UGC** Device type Content UGC generated with a (2019)(mobile vs. PC) differences, smartphone is less specific and perceived value privileged compared to UGC generated on a PC Online reviews posted via Piccoli and Ott Online reviews Device type Content feature (UGC) (mobile vs. PC) mobile devices are more timely, (2014)differences, perceived value shorter, more "to the point" and more negative than reviews posted via PCs Ransbotham Online reviews Device type Content Online reviews generated via et al. (2019) (UGC) (mobile vs. PC) mobile devices are more differences. perceived value affective, more concrete and less extreme than reviews generated via PCs. Additionally. consumers value mobile

Table 2. Recent research on device types in the social media context

(continued)

reviews less than PC-generated

reviews

Study	Dataset	Core variables IV	DV	Main finding	Engagement with marketer-
Raphaeli <i>et al.</i> (2017)	Clickstream data	Device type (mobile vs. PC)	Online browsing behavior	Online browsing sessions through mobile devices are a more task-oriented behavior,	generated content
				and corresponding sessions via PCs are a more exploration- oriented behavior	313
Söderlund <i>et al.</i> (2019)	Experimental data (UGC)	Device type (mobile vs. PC)	Emotional reactions	Responses from consumers via PCs are perceived to reflect more positive emotions and attractiveness than responses via mobile devices with small screens	
Zhu et al. (2020)	Online reviews (UGC)	Device type (mobile vs. PC)	Content feature differences, perceived value	Online reviews posted via mobile phones include fewer words but more images, as well as higher ratings and shorter time intervals than reviews via PCs	
Note(s): "IV" in	dicates independer	nt variables and "D	V" indicates depende	ent variables	Table 2.

purchasing intentions and browsing behaviors – few studies have explored device types on consumer engagement, especially in the MGC context.

2.3 Construal level theory

CLT explains the relationship between psychological distance and an individual's thinking about an event at an abstract or concrete level (Liberman et al., 2007), CLT posits that people express information at various levels of abstraction, and psychological distance affects how people express and interpret relevant information (Trope and Liberman, 2010). Psychological distance refers to a perceiver's subjective distance from a target object in his/ her psychological space (Trope and Liberman, 2003), CLT posits that, when psychological distance increases, individuals tend to use a high-level construal to represent the object: conversely, when this distance decreases, they tend to use a low-level construal (Trope and Liberman, 2003). The relationship between construal levels and psychological distance is bidirectional; when people perceive an object using a high-level construal, they also increase their psychological distance from the object, but when they use a low-level construal, this distance decreases (Darke et al., 2016; Trope and Liberman, 2010), High construal levels comprise abstracts and central features, whereas low construal levels comprise specific descriptions and detailed object features (Trope and Liberman, 2003). According to CLT, psychological distance can be determined by temporal, spatial and social distances (Trope and Liberman, 2010). If an object is present in the distant future in a physically remote place, it is less related to the self and is more likely to be perceived as psychologically distant; conversely, an object in the near future and a physically close place is more related to the self and is less likely to be perceived as psychologically distant (Park et al., 2020).

CLT and psychological distance are commonly used to explain consumers' cognition and behavior. For example, psychological distance has been used to explain consumers' attention to information; when a person's psychological distance from an object is far, they pay more attention to abstract and central information, but when their psychological

distance is close, they pay more attention to concrete and detailed information (Kim *et al.*, 2008). People feel temporally and spatially closer to mobile phones than to PCs (Kim *et al.*, 2020). Prior literature has stated that interactions between companies and consumers on social media, as well as companies' responses to consumers on social media, could shorten consumers' psychological distance from companies (Kim and Song, 2019; Xue *et al.*, 2020). However, shortening psychological distance is not always beneficial. For instance, luxury brands' interactions with consumers through social media can reduce consumers' psychological distance but also reduce consumers' perceptions of a product's value and uniqueness (Park *et al.*, 2020).

Additionally, prior research has used CLT to explain various consumer perceptions, preferences, information processing and behaviors by linking construal levels to psychological distance (Adler and Sarstedt, 2021; Chiang *et al.*, 2021; McGowan *et al.*, 2019). For instance, drawing on CLT, McGowan *et al.* (2019) explained how to attenuate the dissociative group effect by applying an experimental approach. Based on CLT, Chiang *et al.* (2021) examined how the system characteristics of interactive augmented-reality technology (e.g. navigation structures, graphical styles and information content) affect consumers' perceived ease of use, usefulness and acceptance of this technology in retail settings. Huang *et al.* (2021) also examined how consumers' construal levels – such as the temporal distance or temporal orientation of promotions – moderate the impacts of emojis' emotional intensity on their purchasing intentions in the social media advertising context.

Therefore, linking construal levels to psychological distance presents a theoretical framework that explains consumers' perceptions and behaviors. Accordingly, in this study, we linked CLT with psychological distance to examine how device types (mobile phones versus PCs) in generating MGC and content features (social and achievement-based content) of MGC influence consumer engagement with MGC and how the interactions between device types and content features affect consumer engagement with MGC.

3. Hypotheses and research model

3.1 Device types and consumer engagement

Mobile devices' convenience has made people rely more on them, granting them a particular psychological position. Compared to PCs, mobile phones are considered more personal. People use PCs more to work, and commonly use mobile phones to exchange messages with friends and family, watch entertaining videos or follow social media updates (Panova and Carbonell, 2018). Mobile phones' active, personal interactions psychologically comfort users and make them feel more secure than PCs (Melumad and Pham, 2020; Vahedi and Saiphoo, 2018). Mobile phones are closely connected to users (Lee *et al.*, 2020). Therefore, mobile phones are less psychologically distant to consumers temporally, spatially and socially.

When reading MGC generated through mobile phones, consumers feel a shorter psychological distance between themselves and the MGC than they do on PCs. Research has found that such reduced psychological distance can increase consumers' trust in a brand (Brynjolfsson and Smith, 2000), their positive attitudes toward a brand (Li and Sung, 2021) and their willingness to interact with communicators (Holmqvist *et al.*, 2015). Therefore, we assume that consumers will be encouraged to engage with MGC – such as by liking, commenting and sharing – by their reduced psychological distance to MGC generated through mobile phones. Accordingly, we hypothesize:

H1. MGC generated via mobile phones leads to more consumer engagement than MGC generated via PCs.

content

Engagement

generated

with marketer-

3.2 Content features and consumer engagement

Social is defined as "relating to activities in which you meet and spend time with other people and that happen during the time when you are not working" (Cambridge University Press, 2021a). Prior research based on text analysis has shown that words with social features – such as hello, thanks, acceptance and friends – express social processes, interactions and interpersonal relationships' quality (Tausczik and Pennebaker, 2010). People have extensive, profound experiences and understandings of these social words in their daily lives (Tausczik and Pennebaker, 2010). Research has also found that, when consumers interact with social-oriented content released by marketers, they post more comments on the content online (Daugherty et al., 2008). Therefore, we assume that MGC with more social features shortens consumers' psychological distance from such content, making them more likely to interact with it, such as by liking, commenting and sharing. Accordingly, we suggest:

H2. MGC with social features is positively associated with consumer engagement.

Achievement is defined as "something very good and difficult that you have succeeded in doing" (Cambridge University Press, 2021b). People can describe achievements using specific words such as winning, achieve and ambition (Tausczik and Pennebaker, 2010). Accordingly, companies have employed marketing strategies to demonstrate their brands' power and improve their reputations by disclosing achievements and outstanding performance (Mkumbuzi, 2015; Sarkar and Bhattacharjee, 2017). However, these strategies' effectiveness has been increasingly challenged since consumers can access rich information from different online channels (Budac and Baltador, 2014). Persuading consumers has become increasingly difficult in the information age (Ham, 2017). Consumers avoid content with prominent commercial features on social media (Tellis et al., 2019). Promoting a brand's achievements can be regarded as commercial advertising (Sarkar and Bhattacharjee, 2017). When MGC text includes more achievement content, consumers are more likely to perceive the MGC content as advertising, increasing their avoidance and psychological distance (Zhang et al., 2020a, b). Additionally, expressions of a company's achievements focus on publicity events, which are tedious, boring and ineffectively promote consumer interactions (Tellis et al., 2019). Therefore, we hypothesize:

H3. MGC with achievement features is negatively associated with consumer engagement.

3.3 The interactive effect of content features and device types

The literature has defined information processing fluency as the degree of ease to which people process and assess information that can enhance their perceptions of and behaviors toward this information (Alter and Oppenheimer, 2008; Connors *et al.*, 2021; Lee and Labroo, 2004). For instance, research has found that construal-based mindset congruencies can increase processing fluency and enhance readers' perceptions of messages' persuasiveness (Lee and Aaker, 2004) and their engagement with the messages (Allard and Griffin, 2017). Connors *et al.* (2021) also found that consumers' information processing fluency is enhanced when the psychological distance of a consumer-brand relationship is paired with an appropriate brand-information construal level, such as abstractness or concreteness. Based on the concepts of information processing fluency and the CLT, we assume that pairing an MGC-generating device's psychological distance with an appropriate construal level for that content – such as social features or achievement features – can increase consumer perceptions of the content's information processing fluency, making the MGC persuasive and encouraging consumers to share, like and comment on it.

Specifically, according to the CLT, the "via mobile phone" icon presented in MGC shortens the psychological distance between the MGC and consumers, causing consumers to construct

316

the MGC at a low-level construal. Moreover, MGC with social features usually uses a low-level construal to represent specific information and content that more closely resembles daily language (Tausczik and Pennebaker, 2010). The short psychological distance to mobile-device-generated MGC is paired with the low construal level that features the social content of MGC, potentially enhancing consumers' perceptions of the MGC's information processing fluency. The enhanced fluency makes MGC with social features more persuasive, potentially encouraging consumers to share, like and comment. Therefore, we hypothesize:

H4. When MGC with more social features is generated via mobile phones, it encourages more consumer engagement.

Meanwhile, per CLT, when MGC is generated via PCs, the psychological distance between this content and consumers increases. Thus, consumers construct this type of MGC at a high-level construal. MGC with achievement features usually emphasizes the abstract and central features of events at a high-level construal. PCs' psychological distance in generating MGC is paired with the high construal level that features achievement content in MGC, increasing consumers' perceived fluency in processing this content. The enhanced fluency also makes MGC with achievement features more persuasive, potentially encouraging consumers to share, like and comment. Therefore, we hypothesize:

H5. When MGC with more achievement features is generated via PCs, it encourages more consumer engagement.

3.4 Research model

Drawing on the CLT and psychological distance, as well as the prior literature, we established a research model to investigate how device types in generating MGC and the content features of MGC influence consumer engagement with MGC. MGC's social and achievement features represent how frequently social words and achievement-based words occur in MGC text, and the devices used to generate MGC on social media include mobile phones and PCs. We assume that device types and the social and achievement features affect consumer engagement and device types moderate the impacts of the content features (social features and achievement features) of MGC on consumer engagement. Figure 1 depicts the research model in this study.

4. Method

We empirically tested our research model using the MGC data posted on Sina Weibo (weibo. com) by 210 companies. Notably, Sina Weibo, dubbed the Twitter of China, is a popular social media platform, with 523 million monthly active users (Song *et al.*, 2019). It is one of the

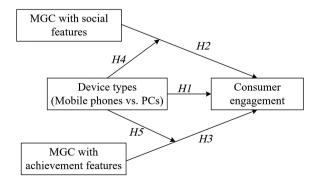


Figure 1. Research model

generated content

with marketer-

leading social media channels for companies to communicate and engage with consumers in China. Therefore, data from Sina Weibo are appropriate for investigating user engagement with MGC on social media.

4.1 Data collection

Our data set included all publicly available MGC records from 210 companies on Sina Weibo between January 2018 and September 2021. The 210 companies we selected are listed on the top-300 ranking companies on Sina Weibo. For each MGC, we collected data regarding content-generating device types, text content and the numbers of likes, comments and shares. We excluded MGC with no device type information and MGC posted via third-party software. Our final sample comprised 126,125 MGC records. Of these records, 19.3% (n = 24,367) are text-only, 79.1% (n = 99,722) include both text and a picture or pictures and 2.7% (n = 3,457) include both text and a video or videos.

4.2 Variables

Words are the basic unit of text content, and specific words' frequency in content can reflect that content's features (Pezzuti et al., 2021). Following prior research, we used the Chinese dictionary of the LIWC software to encode and calculate the proportion of social and achievement-based words in our collected MGC to measure the social and achievement features of each MGC (Pezzuti et al., 2021). LIWC uses natural language processing to classify various categories of words in text content and calculate word frequencies (Tausczik and Pennebaker, 2010). This software has been widely used to assess social media's content features (Grewal and Stephen, 2019; Pezzuti et al., 2021). LIWC contains a total of 80 dictionaries that define and list words such as personal pronouns, auxiliary verbs, affective words, social words and achievement-based words (Huang et al., 2012; Packard and Berger, 2021). For instance, the social dictionary contains 587 Chinese words that describe social processes, social interactions and interpersonal relationship quality in text content (e.g., hello, dating, thanks, family, friends, acceptance and greeting). Meanwhile, the achievement dictionary contains 352 Chinese words that describe success and the process of pursuing success (e.g. leader, ambition, winning, achieve, skillful, success, achievement and expert) (Huang et al., 2012; Packard and Berger, 2021). These specific words' frequency in MGC can reflect what content generators wish to express, constituting MGC's content features. In our final data set, 86.0% (n = 108.491) of MGC records contained at least one word representing social features, and 47.8% (n = 60,320) contained at least one word representing achievement features. And 25,681 MGC records had been generated via mobile phones, whereas 100,444 via PCs.

We set up a dummy variable to indicate the devices used to generate MGC. Mobile phones were coded as 1, and PCs were coded as -1. Following Pezzuti et al. (2021), we assessed consumer engagement using the total number of likes, comments and shares for each MGC. Additionally, we included some control variables that have been found to affect consumers' information processing, including word counts of each MGC message, the inclusion of any pictures, the inclusion of any videos, the frequency of affective words and the frequency of personal pronouns (Labrecque et al., 2020; Lee et al., 2020; Ransbotham et al., 2019; Vries et al., 2012). Our model's construct definitions are presented in Table 3.

4.3 Data analysis

We first evaluated the statistical distribution of the data set. The number for consumer engagement (the total number of likes, comments and shares) for each MGC was count data

INTR 32,7	Variable	Definition	Proxy	Reference
52,1	Independent variabl	e		
	Device types	The devices individuals use to generate MGC messages on Sina Weibo	-1 = PCs; 1 = Mobile phones	Raphaeli <i>et al.</i> (2017)
318	Social features	The description of social processes, interactions and the quality of interpersonal relationships in the text content of an MGC message	The ratio of social words used in an MGC message compared to the total number of words in that message	Huang <i>et al.</i> (2012)
	Achievement features	The description of success and the process of pursuing success in the text content of an MGC message	The ratio of achievement-based words used in an MGC message compared to the total number of words in that message	Huang <i>et al.</i> (2012)
	Dependent variable			
	Consumer engagement	The interaction between consumers and MGC	The total number of likes, comments and shares for each MGC record	Pezzuti <i>et al.</i> (2021)
	Control variable			
	Picture	Whether an MGC message	0 = No; 1 = Yes	Lee et al. (2020)
	Video	contains a picture or pictures Whether an MGC message contains a video or videos	0 = No; $1 = Yes$	Lee et al. (2020)
	Word count	The number of words in the text content of an MGC message	The number of words in each minute recorded for the text content of an MGC message	Fieder <i>et al.</i> (2018)
	First-person pronouns' frequency	The number of first-person pronoun words in the text content of an MGC message	The ratio of first-person pronouns used in an MGC message compared to the total number of words in that message	Labrecque et al. (2020)
	Second-person pronouns' frequency	The number of second-person pronoun words in the text content of an MGC message	The ratio of second-person pronouns used in an MGC message compared to the total	Labrecque <i>et al.</i> (2020)
	Third-person pronouns' frequency	The number of third-person pronoun words in the text content of an MGC message	number of words in that message The ratio of third-person used in an MGC message compared to the total number of words in that	Labrecque et al. (2020)
Table 3. Variables and measurements	Affective words' frequency	The number of affective words in the text content of an MGC message	message The ratio of affective words used in an MGC message compared to the total number of words in that message	Ransbotham et al. (2019)

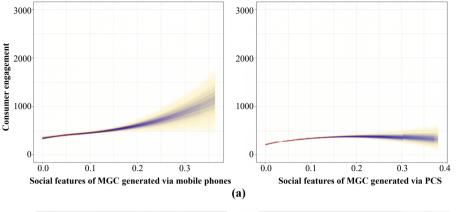
distributed with a positive skew. For example, the number of likes for each MGC ranged from 0 to 5,488,326 (mean = 4586.92; skewness = 44.74; standard deviation = 43794.44; standard error = 0.01); the number of shares per MGC ranged from 0 to 1,092,936 (mean = 2534.62; skewness = 24.49; standard deviation = 35812.71; standard error = 0.01); and the number of comments per MGC ranged from 0 to 549,305 (mean = 543.98; skewness = 43.64; standard deviation = 5444.20; standard error = 0.01), indicating the data set's over-dispersion. Therefore, negative binomial regression was employed in the data analysis since it is suitable for count data that exhibit over-dispersion (Zeileis *et al.*, 2008). The formula for our data analysis is presented below.



319

Engagement

with marketergenerated



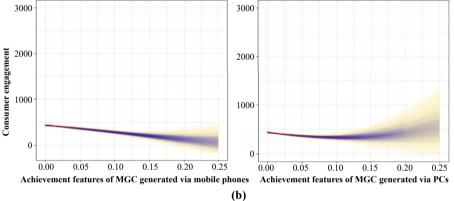


Figure 2.
The impacts of content features of MGC generated via different devices on consumer engagement

```
\begin{split} & \text{Consumer engagement} = \beta_0 + \beta_1 (\text{Device types}) + \beta_2 (\text{Social features}) \\ & + \beta_3 (\text{Achievement features}) \\ & + \beta_4 (\text{Device types} \times \text{Social features}) \\ & + \beta_5 (\text{Device types} \times \text{Achievement features}) + \beta_6 (\text{Picture}) \\ & + \beta_7 (\text{Video}) + \beta_8 (\text{Word count}) \\ & + \beta_9 (\text{First - person pronouns' frequency}) \\ & + \beta_{10} (\text{Second - person pronouns' frequency}) \\ & + \beta_{11} (\text{Third - person pronouns' frequency}) \\ & + \beta_{12} (\text{Affective words' frequency}) + \varepsilon \end{split}
```

Figure 2 depicts how different content features of MGC generated on PCs and mobile phones influence consumer engagement. As Figure 2 shows, MGC with (a) social features and (b)

achievement features generated on mobile phones and PCs affect consumer engagement differently.

4.4 Results

Our results of negative binomial regression analysis reveal that our model's likelihood ratio test is significant ($\chi^2 = 4536.3$; p < 0.001), indicating that negative binomial regression is suitable for this study (Zeileis *et al.*, 2008). We estimated a series of regressions to test our hypotheses (see Table 4). For each model, we checked each variable's variance inflation factor (VIF) value. The greatest VIF value in the models is 1.57, below the vigilance threshold of 5.0 (O'Brien, 2007), indicating that multicollinearity is not a critical issue in this study.

First, we tested the impacts of the independent variables on consumer engagement (see model 1). The test results show that device types significantly affect consumer engagement ($\chi^2 = 2161.8$; $\beta = 0.48$; p < 0.001). Compared to PC-generated MGC, mobile-phone-generated MGC receives more consumer engagement, confirming H1.

Models 2 and 4 tested how content features (social and achievement features) of MGC influence consumer engagement with MGC. The results show that MGC's social features have a significant positive impact on consumer engagement ($\chi^2 = 84.29$; $\beta = 0.07$; p < 0.001) and that MGC's achievement features have a significant negative impact on consumer engagement ($\chi^2 = 202.17$; $\beta = -0.08$; p < 0.001), while the impact of device types on consumer engagement is significant ($\beta = 0.48$ and p < 0.001 for Model 2; $\beta = 0.48$ and p < 0.001 for Model 4). Therefore, H2 and H3 are supported.

We then tested the interaction effect of device types and content features (social and achievement features) on consumer engagement (see models 3 and 5). Model 3 includes the interaction between device types and social features, based on model 2. The test results show that the interaction between device types and social features has a significant positive impact on consumer engagement ($\chi^2 = 107.53$; $\beta = 0.08$; p < 0.001), demonstrating that MGC with more social features generated via mobile phones can encourage more consumer engagement than corresponding content generated via PCs, confirming H4. Model 5 includes the interaction between device types and achievement features, based on model 4. The test results show that the interaction between device types and achievement features has a significant negative impact on consumer engagement ($\chi^2 = -82.62$; $\beta = -0.08$; p < 0.001). Therefore, MGC with more achievement features generated via PCs can increase consumer engagement more than corresponding content generated via mobile phones, confirming H5.

Finally, we tested the main impacts of device types, social features, achievement features and their interaction on consumer engagement based on models 6 and 7. Model 6 includes the control variables and all independent variables. The results show that the three independent variables' main effects on consumer engagement are significant ($\chi^2 = 2387.61$; p < 0.001). MGC generated via mobile phones receives more consumer engagement than MGC generated via PCs ($\beta = 0.47$; p < 0.001). MGC's social features have a significant positive impact on consumer engagement ($\beta = 0.06$; $\rho < 0.001$), and achievement features exert a significant negative impact on consumer engagement ($\beta = -0.04$; p < 0.001), verifying hypotheses H1-H3. Model 7 includes the interaction of device types and social features, as well as the interaction of device types and achievement features, based on model 6. The results confirm the significant interaction effects of device types and content features on consumer engagement ($\chi^2 = 76.30$; p < 0.001). The interaction of device types and social features has a significant positive effect on consumer engagement ($\beta = 0.08$; b < 0.001). Therefore, MGC with more social features generated via mobile phones can generate more consumer engagement than corresponding content generated via PCs. The interaction of device types and achievement features has a significant negative effect on consumer engagement $(\beta = -0.08; p < 0.001)$; therefore, MGC with more achievement features generated via PCs can

	Model 1 β (se)	1 p	Model 2 β (se)	þ	Model 3 β (se)	3 p	Model 4 β (se)	þ	Model 5 β (se)	φ	Model 6 β (se)	j p	Model 7 β (se)	ф
Intercept Picture	8.89 (0.01) 0.21 (0.02) 1.71 (0.05)	0.000	8.89 (0.01) 0.20 (0.02)	0.000	8.89 (0.01) 0.19 (0.02)	0.000	8.89 (0.01) 0.20 (0.02)	0.000	8.89 (0.01) 0.20 (0.02)	0.000	8.89 (0.01) 0.20 (0.02) 1.75 (0.05)	0.000	8.89 (0.01) 0.18 (0.02) 1.75 (0.05)	00000
Word count First-person pronouns'	-1.71 (0.03) $0.34 (0.01)$ $-0.05 (0.01)$	0.000	-1.73 (0.03) 0.34 (0.01) -0.06 (0.01)	0.000	-1.72 (0.03) 0.33 (0.01) -0.06 (0.01)	0.000	0.35 (0.01) 0.05 (0.01) 0.05 (0.01)	0.000	-1.75 (0.03) 0.35 (0.01) -0.05 (0.01)	0.000	-1.75 (0.03) 0.35 (0.01) -0.06 (0.01)	0.000	0.34 (0.01) -0.06 (0.01)	00000
frequency Second-person pronouns'	-0.14(0.01)	0.000	-0.17 (0.01)	0.000	-0.17 (0.01)	0.000	-0.15 (0.01)	0.000	-0.15 (0.01)	0.000	-0.17 (0.01)	0.000	-0.17 (0.01)	0.000
Third-person pronouns'	0.14 (0.01)	0.000	0.13 (0.01)	0.000	0.13 (0.01)	0.000	0.15 (0.01)	0.000	0.15 (0.01)	0.000	0.14 (0.01)	0.000	0.13 (0.01)	0.000
Affective words'	-0.05(0.01)	0.000	-0.06 (0.01)	0.000	-0.07 (0.01)	0.000	-0.03 (0.01)	0.000	-0.02 (0.01)	0.002	-0.03 (0.01)	0.000	-0.03 (0.01)	0.000
nequency $Device types (DT) (mobile$	0.48 (0.01)	0.000	0.48 (0.01)	0.000	0.48 (0.01)	0.000	0.48 (0.01)	0.000	0.48 (0.01)	0.000	0.47 (0.01)	0.000	0.45 (0.01)	0.000
Social features (SF) DT * SF			0.07 (0.01)	0.000	0.11 (0.01)	0.000					0.06 (0.01)	0.000	0.10 (0.01)	0.000
Achievement features					70.00		-0.08 (0.01)	0.000	-0.09 (0.01)	0.000	-0.04 (0.01)	0.000	-0.08 (0.01)	0.000
DT*AF Maximum VIF	1.31		1.48		2.01		1.31		-0.08 (0.01) 1.52	0.000	1.48		-0.08 (0.01) 1.57	0.000
2*log likelihood Likelihood ratio AIC BIC	$\begin{array}{c} -1994919.91 \\ 2161.80 & 0 \\ 1,994,942 \\ 1,995,049 \end{array}$	0.000 0.000 0.000	-1994835.62 84.29 0. 1,994,860 1,994,977	.62 0.000 0 7	-1994728.09 107.53 0.0 1,994,754 1,994,881	3.09 0.000 4 1	$\begin{array}{c} -1994717.74\\ 202.17 & 0\\ 1,994,742\\ 1,994,859 \end{array}$	0.000 0.000 9	$\begin{array}{c} -1994800.36 \\ -82.62 & 0. \\ 1,994,436 \\ 1,994,721 \end{array}$.36 0.000 6 1	-1994694.11 2387.61 1,9947,20 1,994,847	0.000 0.000 7	-1994618.41 76.30 0 1,994,630 1,994,777	41 0.000
Note(s): "se" refers to the sta	the standard	error a	andard error and is shown in parentheses	n pare	theses									

Table 4.Negative binomial regression results

generate more consumer engagement than corresponding content generated via mobile phones, verifying hypotheses H4 and H5.

5. Discussion

This study investigates how MGC-generating devices and MGC content features influence consumer engagement based on panel data comprising MGC records and consumer engagement activities. We found that device types significantly influence consumer engagement with MGC. Specifically, MGC generated via mobile phones leads to more consumer engagement than MGC generated via PCs. Prior literature has indicated that mobile phones are temporally, spatially, and socially closer to consumers than PCs in terms of psychological distance (Kim *et al.*, 2020). Therefore, MGC generated via mobile phones reduces the psychological distance between the MGC and consumers, making the MGC to be more persuasive, which will encourage more consumer engagement than MGC generated via PCs. This finding echoes Grewal and Stephen's (2019) study, which found that mobile-phone-generated UGC on social media attracts more consumer engagement than corresponding PC-generated UGC, though the current study has focused on how device types affect consumer engagement with MGC on social media instead of UGC. Our findings emphasize that device types play an essential role in triggering consumer engagement with MGC on social media.

The current study also found that MGC's social features positively affect consumer engagement, whereas its achievement features negatively affect consumer engagement. Prior literature has argued that content with social features makes people feel more lifelike. Thus, the social features of MGC are close to consumers' daily lives (Tausczik and Pennebaker, 2010), which can shorten the psychological distance between MGC and consumers. The short psychological distance between MGC and consumers triggers consumers' positive perceptions of the MGC, such as credibility and persuasiveness of the MGC, encouraging consumer engagement through likes, shares and comments. On the other hand, consumers perceive MGC promoting achievements as advertising-oriented (Sarkar and Bhattacharjee, 2017), increasing the psychological distance between MGC and consumers. When consumers perceive achievement-based MGC as promotion content, aiming to persuade them to trust a brand or purchase products and services, they are less likely to engage with the MGC by sharing, commenting or liking this content as consumers normally avoid their interaction with the commercial-advertising MGC. Therefore, consumers do not share, comment on or like such MGC. In other words, consumers engage less with this type of MGC.

Moreover, we found significant interaction effects between MGC content features and device types on consumer engagement. Specifically, MGC with more social features generated via mobile phones leads to more consumer engagement than PC-generated MGC. and MGC with more achievement features generated via PCs leads to more consumer engagement than mobile-phone-generated MGC. These findings can be explained by the congruency effect, in which the psychological distance of MGC-generating devices is paired with MGC content features' construal levels. As prior literature has indicated, mobile phones are psychologically closer to consumers than PCs (Kim et al., 2020). Thus, an icon signifying that MGC was generated via a mobile phone shortens the psychological distance between the MGC and consumers, causing consumers to construct this content at a low-level construal. Meanwhile, when MGC is generated via PCs, the psychological distance between this content and consumers increases. Thus, consumers construct this content at a high-level construal (Trope and Liberman, 2010). As we discussed in the previous paragraph, MGC with more social features can also shorten the psychological distance between the MGC and consumers, and this content is constructed at a low-level construal, while MGC with more achievementbased features is constructed at a high-level construal. The pairing of MGC's social features with mobile phones and the pairing of MGC's achievement features with PCs increase

consumers' MGC-processing fluency, satisfying their construal-level and content preferences and encouraging consumer engagement. Connors *et al.* (2021) found a similar congruency effect from the construal levels of consumer-brand relationships and appropriate construal levels for brand marketing information on improving consumers' brand evaluations and spending. The current research has demonstrated that appropriately pairing the construal levels of MGC content features and MGC-generating devices can enhance consumer engagement through the congruency effect. These findings also help explain conflicting findings on how mobile devices influence consumer attitudes and behaviors vis-à-vis online reviews (e.g. Ransbotham *et al.*, 2019; Tseng and Wei, 2020; Zhu *et al.*, 2020).

6. Conclusion

6.1 Theoretical implications

This study offers several theoretical contributions to the literature. First, this study contributes to the research on consumer engagement in social media by proposing a congruence perspective in explaining the interaction effects of device types and MGC content features on consumer engagement based on the CLT of psychological distance. Our findings on the interaction effects of device types and MGC content features establish boundary conditions for content marketing's efficacy in consumer engagement across both PC-based and mobile channels. While previous studies have concentrated on the direct effect of device types or content features on consumer responses (Grewal and Stephen, 2019; Pezzuti et al., 2021), the current study has examined the interaction effect of MGC content features and device types on consumer engagement, providing a deeper understanding of how to combine content strategies and technological strategies in order to enhance consumer engagement with MGC by pairing the construal levels of content-generating devices and content features of MGC.

Second, the current work enriches the MGC literature by verifying how the device types used in generating MGC influence consumer engagement with MGC from the CLT perspective of psychological distance. Prior research has focused on UGC when investigating how device types used in generating UGC influence consumer engagement. The current study is, to our knowledge, the first empirical research to investigate the effects of device types on consumer engagement in the MGC context, which extends the understanding of the role of device types on consumer engagement from the UGC literature to the MGC context. This study also provides evidence that the CLT perspective of psychological distance can explain MGC-generating devices' role in triggering consumer engagement behavior toward MGC.

Third, this research contributes to the MGC literature by investigating the impact of MGC content features on consumer engagement. The positive impact of MGC's social features on consumer engagement and the corresponding negative impact of MGC's achievement features indicate that different MGC content features can determine consumers' psychological distance from MGC, potentially leading to different consumer responses to MGC. This work has answered recent calls for more research examining MGC content features and their influence on consumer behavior (Pezzuti et al., 2021).

6.2 Practical implications

Our findings can be translated into practical guidelines to help companies make informed decisions regarding their MGC strategies in social media marketing. First, our findings show that MGC generated via mobile phones generates more consumer engagement than MGC generated by PCs. Since most social media platforms currently label MGC's generating device type, marketers should consider increasing consumer engagement by generating MGC via

mobile devices. The data used in this study also show that mobile devices seem underutilized in MGC, generating approximately 20% of MGC applied in this study. This finding suggests that companies should increase their use of mobile devices to generate MGC.

Second, our study shows that the social features of MGC can trigger consumer engagement, but achievement features can reduce consumer engagement. These findings indicate that companies should consider using social features more in their MGC text content in their social media marketing to increase consumer engagement with MGC.

Finally, the findings on the interaction effects between MGC's content features (social and achievement features) and MGC-generating devices offer some practical guidelines for companies on how to combine MGC-generating device types and MGC's content features to enhance consumer engagement with MGC. Specifically, MGC text including more social features should be generated via mobile devices, potentially leading to more consumer engagement. Moreover, MGC containing more achievement features should be generated via PCs, potentially enhancing consumer engagement. Although MGC with more achievement features can reduce consumer engagement due to its increased psychological distance, posting the MGC with more achievement features via PCs will enhance consumer engagement due to the congruency of the construal levels of psychological distance.

6.3 Limitations and future research avenues

This study faces several limitations that future research can resolve. First, previous studies have shown that information affects consumers' responses across various social media platforms differently (Pezzuti et al., 2021). In this study, we focus only on one popular social media platform in China (Sina Weibo), which might limit our findings' generalization to other social media platforms. Therefore, future research could replicate this study across different social media platforms. Second, our research examines only how social and achievement-based content features of MGC and device types in generating MGC affect consumer engagement with MGC. Future research could explore how other MGC content features and device types used in generating MGC influence consumer engagement, as well as their interaction effects. Additionally, future studies could extend the current research to other consumer responses, such as brand attitudes, brand preferences and consumer purchasing intentions. Finally, our study used an established dictionary that equally weighted all words. Future research could consider more granular data analysis approaches to identify the most effective social and achievement-related words in MGC, such as text mining and machine learning.

References

- Adler, S. and Sarstedt, M. (2021), "Mapping the jungle: a bibliometric analysis of research into construal level theory", *Psychology and Marketing*, Vol. 38 No. 9, pp. 1367-1383.
- Allard, T. and Griffin, D. (2017), "Comparative price and the design of effective product communications", *Journal of Marketing*, Vol. 81 No. 5, pp. 16-29.
- Alter, A.L. and Oppenheimer, D.M. (2008), "Effects of fluency on psychological distance and mental construal (or why New York is a large city, but New York is a civilized jungle)", *Psychological Science*, Vol. 19 No. 2, pp. 161-167.
- Bapna, R., Ramaprasad, J. and Umyarov, A. (2018), "Monetizing freemium communities: does paying for premium increase social engagement?", MIS Quarterly, Vol. 42 No. 3, pp. 719-735.
- Brynjolfsson, E. and Smith, M.D. (2000), "Frictionless commerce? A comparison of Internet and conventional retailers", *Management Science*, Vol. 46 No. 4, pp. 563-585.
- Budac, C. and Baltador, L.A. (2014), "Brand communication challenges in getting young customer engagement", Procedia Economics and Finance, Vol. 16, pp. 521-525.

generated

content

with marketer-

- Cambridge University Press (2021a), "Social | meaning in the Cambridge English dictionary", available at: https://dictionary.cambridge.org/dictionary/english/social (accessed 2 June 2021).
- Cambridge University Press (2021b), "Achievement | meaning in the Cambridge English dictionary", available at: https://dictionary.cambridge.org/dictionary/english/achievement (accessed 2 June 2021).
- Chandrasekaran, S., Annamalai, B. and De, S.K. (2019), "Evaluating marketer generated content popularity on brand fan pages – a multilevel modelling approach", *Telematics and Informatics*, Vol. 44, e101266, doi: 10.1016/j.tele.2019.101266.
- Chen, J., Kou, G., Peng, Y., Chao, X., Xiao, F. and Alsaadi, F.E. (2020), "Effect of marketing messages and consumer engagement on economic performance: evidence from Weibo", *Internet Research*, Vol. 30 No. 5, pp. 1565-1581.
- Chiang, L.L., Huang, T.L. and Chung, H.L. (2021), "Augmented reality interactive technology and interfaces: a construal-level theory perspective", *Journal of Research in Interactive Marketing*. doi: 10.1108/JRIM-06-2021-0156.
- Connors, S., Khamitov, M., Thomson, M. and Perkins, A. (2021), "They're just not that into you: how to leverage existing consumer–brand relationships through social psychological distance", *Journal of Marketing*, Vol. 85 No. 5, pp. 92-108.
- Cruz, R.E., Leonhardt, J.M. and Pezzuti, T. (2017), "Second person pronouns enhance consumer involvement and brand attitude", *Journal of Interactive Marketing*, Vol. 39, pp. 104-116.
- Darke, P.R., Brady, M.K., Benedicktus, R.L. and Wilson, A.E. (2016), "Feeling close from Afar: the role of psychological distance in offsetting distrust in unfamiliar online retailers", *Journal of Retailing*, Vol. 92 No. 3, pp. 287-299.
- Daugherty, T., Eastin, M.S. and Bright, L. (2008), "Exploring consumer motivations for creating user-generated content", *Journal of Interactive Advertising*, Vol. 8 No. 2, pp. 16-25.
- Estrella-Ramón, A., García-de-Frutos, N., Ortega-Egea, J.M. and Segovia-López, C. (2019), "How does marketers' and users' content on corporate Facebook fan pages influence brand equity?", *Electronic Commerce Research and Applications*, Vol. 36, e100867, doi: 10.1016/j.elerap.2019. 100867.
- Fieder, N., Nickels, L., Krajenbrink, T. and Biedermann, B. (2018), "Garlic and ginger are not like apples and oranges: effects of mass/count information on the production of noun phrases in English", Quarterly Journal of Experimental Psychology, Vol. 71 No. 3, pp. 717-748.
- Goh, K.Y., Heng, C.S. and Lin, Z. (2013), "Social media brand community and consumer behavior: quantifying the relative impact of user- and marketer-generated content", *Information Systems Research*, Vol. 24 No. 1, pp. 88-107.
- Gopalakrishna, S., Malthouse, E.C. and Lawrence, J.M. (2019), "Managing customer engagement at trade shows", *Industrial Marketing Management*, Vol. 81, pp. 99-114.
- Grewal, L. and Stephen, A.T. (2019), "In mobile we trust: the effects of mobile versus nonmobile reviews on consumer purchase intentions", *Journal of Marketing Research*, Vol. 56 No. 5, pp. 791-808.
- Ham, C.D. (2017), "Exploring how consumers cope with online behavioral advertising", *International Journal of Advertising*, Vol. 36 No. 4, pp. 632-658.
- Han, S.H. and Lind, C.J. (2017), "Putting powerfulness in its place: a study on discursive style in public discussion and its impact", Argumentation and Advocacy, Vol. 53 No. 3, pp. 216-233.
- Hassan, M. and Ariño, L.V.C. (2016), "Consumer devotion to a different height: how consumers are defending the brand within Facebook brand communities", *Internet Research*, Vol. 26 No. 4, pp. 963-981.
- Holmqvist, J., Guest, D. and Grönroos, C. (2015), "The role of psychological distance in value creation", Management Decision, Vol. 53 No. 7, pp. 1430-1451.

- Huang, C.L., Chung, C.K., Lin, Y.C. and Seih, Y.T. (2012), "The development of the Chinese linguistic inquiry and word count dictionary", Chinese Journal of Psychology, Vol. 52 No. 2, pp. 185-201.
- Huang, X., Kader, M.S. and Kim, S. (2021), "Let's play with emojis! How to make emojis more effective in social media advertising using promocodes and temporal orientation", *Journal of Research in Interactive Marketing*. doi: 10.1108/JRIM-04-2021-0113.
- Kim, D.H. and Song, D. (2019), "Can brand experience shorten consumers' psychological distance toward the brand? The effect of brand experience on consumers' construal level", *Journal of Brand Management*, Vol. 26 No. 3, pp. 255-267.
- Kim, K., Zhang, M. and Li, X. (2008), "Effects of temporal and social distance on consumer evaluations", *Journal of Consumer Research*, Vol. 35 No. 4, pp. 706-713.
- Kim, J., Han, J. and Jun, M. (2020), "Differences in mobile and nonmobile reviews: the role of perceived costs in review-posting", *International Journal of Electronic Commerce*, Vol. 24 No. 4, pp. 450-473.
- Koh, Y., Kim, J. and Vaughan, Y. (2021), "How you name your Airbnb's title matters: comparison of seven countries", *Journal of Travel and Tourism Marketing*, Vol. 38 No. 1, pp. 93-106.
- Labrecque, L.I., Swani, K. and Stephen, A.T. (2020), "The impact of pronoun choices on consumer engagement actions: exploring top global brands' social media communications", *Psychology* and Marketing, Vol. 37 No. 6, pp. 796-814.
- Lee, A.Y. and Aaker, J.L. (2004), "Bringing the frame into focus: the influence of regulatory fit on processing fluency and persuasion", *Journal of Personality and Social Psychology*, Vol. 86 No. 2, pp. 205-218.
- Lee, A.Y. and Labroo, A.A. (2004), "The effect of conceptual and perceptual fluency on brand evaluation", Journal of Marketing Research, Vol. 41 No. 2, pp. 151-165.
- Lee, D., Hosanagar, K. and Nair, H.S. (2018), "Advertising content and consumer engagement on social media: evidence from Facebook", Management Science, Vol. 64 No. 11, pp. 5105-5131.
- Lee, D., Gopal, A. and Park, S.H. (2020), "Different but equal? A field experiment on the impact of recommendation systems on mobile and personal computer channels in retail", *Information Systems Research*, Vol. 31 No. 3, pp. 892-912.
- Li, X. and Sung, Y. (2021), "Anthropomorphism brings us closer: the mediating role of psychological distance in user–AI assistant interactions", Computers in Human Behavior, Vol. 118, e106680, doi: 10.1016/j.chb.2021.106680.
- Li, G., Kou, G. and Peng, Y. (2018), "A group decision making model for integrating heterogeneous information", *IEEE Transactions on Systems, Man, and Cybernetics: Systems*, Vol. 48 No. 6, pp. 982-992.
- Li, H., Qi, R., Liu, H., Meng, F. and Zhang, Z. (2021), "Can time soften your opinion? The influence of consumer experience valence and review device type on restaurant evaluation", *International Journal of Hospitality Management*, Vol. 92, e102729, doi: 10.1016/j.ijhm.2020.102729.
- Liang, S., Schuckert, M., Law, R. and Chen, C.C. (2020), "The importance of marketer-generated content to peer-to-peer property rental platforms: evidence from Airbnb", *International Journal of Hospitality Management*, Vol. 84, e102329, doi: 10.1016/j.ijhm.2019.102329.
- Liberman, N., Trope, Y. and Wakslak, C. (2007), "Construal level theory and consumer behavior", Journal of Consumer Psychology, Vol. 17 No. 2, pp. 113-117.
- Lin, C., Kou, G., Peng, Y. and Alsaadi, F.E. (2020), "Aggregation of the nearest consistency matrices with the acceptable consensus in AHP-GDM", Annals of Operations Research, pp. 1-17.
- Luo, P., Ngai, E.W.T., Li, Y. and Tian, X. (2021), "Effects of visit behavior on online store sales performance: personal computer (PC) versus mobile channels", *Internet Research*. doi: 10.1108/ INTR-11-2020-0655.

generated

content

with marketer-

- Lv, Z., Jin, Y. and Huang, J. (2021), "MGC, consumers' engagement with MGC, WOM and consumers' purchase intention: the case of Weibo platform", *Information Systems and E-Business Management*, Vol. 19 No. 2, pp. 495-516.
- März, A., Schubach, S. and Schumann, J.H. (2017), "Why would I read a mobile review?" Device compatibility perceptions and effects on perceived helpfulness", *Psychology and Marketing*, Vol. 34 No. 2, pp. 119-137.
- Mariani, M.M., Borghi, M. and Gretzel, U. (2019), "Online reviews: differences by submission device", Tourism Management, Vol. 70, pp. 295-298.
- McGowan, M., Hassan, L.M. and Shiu, E. (2019), "Solving dissociative group effects using construal level theory", European Journal of Marketing, Vol. 54 No. 1, pp. 212-237.
- McShane, L., Pancer, E., Poole, M. and Deng, Q. (2021), "Emoji, playfulness, and brand engagement on Twitter", Journal of Interactive Marketing, Vol. 53, pp. 96-110.
- Meire, M., Hewett, K., Ballings, M., Kumar, V. and Van den Poel, D. (2019), "The role of marketer-generated content in customer engagement marketing", *Journal of Marketing*, Vol. 83 No. 6, pp. 21-42.
- Melumad, S. and Meyer, R. (2020), "Full disclosure: how smartphones enhance consumer self-disclosure", *Journal of Marketing*, Vol. 84 No. 3, pp. 28-45.
- Melumad, S. and Pham, M.T. (2020), "The smartphone as a pacifying technology", *Journal of Consumer Research*, Vol. 47 No. 2, pp. 237-255.
- Melumad, S., Inman, J.J. and Pham, M.T. (2019), "Selectively emotional: how smartphone use changes user-generated content", *Journal of Marketing Research*, Vol. 56 No. 2, pp. 259-275.
- Mkumbuzi, W.P. (2015), "Corporate governance and intangibles disclosure as determinants of corporate reputation", *Asian Social Science*, Vol. 11 No. 23, pp. 192-208.
- Moran, G., Muzellec, L. and Johnson, D. (2020), "Message content features and social media engagement: evidence from the media industry", *Journal of Product and Brand Management*, Vol. 29 No. 5, pp. 533-545.
- Owusu, R.A., Mutshinda, C.M., Antai, I., Dadzie, K.Q. and Winston, E.M. (2016), "Which UGC features drive web purchase intent? A spike-and-slab Bayesian Variable Selection Approach", *Internet Research*, Vol. 26 No. 1, pp. 22-37.
- O'Brien, R.M. (2007), "A caution regarding rules of thumb for variance inflation factors", *Quality and Quantity*, Vol. 41 No. 5, pp. 673-690.
- Packard, G. and Berger, J. (2021), "How concrete language shapes customer satisfaction", *Journal of Consumer Research*, Vol. 47 No. 5, pp. 787-806.
- Panova, T. and Carbonell, X. (2018), "Is smartphone addiction really an addiction?", *Journal of Behavioral Addictions*, Vol. 7 No. 2, pp. 252-259.
- Park, M., Im, H. and Kim, H.Y. (2020), "You are too friendly!" the negative effects of social media marketing on value perceptions of luxury fashion brands", *Journal of Business Research*, Vol. 117, pp. 529-542.
- Pezzuti, T., Leonhardt, J.M. and Warren, C. (2021), "Certainty in language increases consumer engagement on social media", Journal of Interactive Marketing, Vol. 53, pp. 32-46.
- Piccoli, G. and Ott, M. (2014), "Impact of mobility and timing on user-generated content", MIS Quarterly Executive, Vol. 13 No. 3, pp. 147-157.
- Ransbotham, S., Lurie, N.H. and Liu, H. (2019), "Creation and consumption of mobile word of mouth: how are mobile reviews different?", Marketing Science, Vol. 38 No. 5, pp. 773-792.
- Raphaeli, O., Goldstein, A. and Fink, L. (2017), "Analyzing online consumer behavior in mobile and PC devices: a novel web usage mining approach", *Electronic Commerce Research and Applications*, Vol. 26, pp. 1-12.

- Ray, S., Kim, S.S. and Morris, J.G. (2014), "The central role of engagement in online communities", Information Systems Research, Vol. 25 No. 3, pp. 528-546.
- Sarkar, S. and Bhattacharjee, T. (2017), "Impact of voluntary disclosures on corporate brand equity", Corporate Reputation Review, Vol. 20 No. 2, pp. 125-136.
- Söderlund, M., Colliander, J. and Szugalski, S. (2019), "Screen size effects in online data collections", Journal of Consumer Marketing, Vol. 36 No. 6, pp. 751-759.
- Song, T., Huang, J., Tan, Y. and Yu, Y. (2019), "Using user-and marketer-generated content for box office revenue prediction: differences between microblogging and third-party platforms", *Information Systems Research*, Vol. 30 No. 1, pp. 191-203.
- Stephan, E., Liberman, N. and Trope, Y. (2010), "Politeness and psychological distance: a construal level perspective", *Journal of Personality and Social Psychology*, Vol. 98 No. 2, pp. 268-280.
- Tausczik, Y.R. and Pennebaker, J.W. (2010), "The psychological meaning of fords: LIWC and computerized text analysis methods", *Journal of Language and Social Psychology*, Vol. 29 No. 1, pp. 24-54.
- Tellis, G.J., MacInnis, D.J., Tirunillai, S. and Zhang, Y. (2019), "What drives virality (sharing) of online digital content? The critical role of information, emotion, and brand Prominence", *Journal of Marketing*, Vol. 83 No. 4, pp. 1-20.
- Trope, Y. and Liberman, N. (2003), "Temporal construal", Psychological Review, Vol. 110 No. 3, pp. 403-421.
- Trope, Y. and Liberman, N. (2010), "Construal-level theory of psychological distance", Psychological Review, Vol. 117 No. 2, pp. 440-463.
- Tseng, C.H. and Wei, L.F. (2020), "The efficiency of mobile media richness across different stages of online consumer behavior", *International Journal of Information Management*, Vol. 50, pp. 353-364.
- Urde, M. and Greyser, S.A. (2015), "The Nobel Prize: the identity of a corporate heritage brand", Journal of Product and Brand Management, Vol. 24 No. 4, pp. 318-332.
- Vahedi, Z. and Saiphoo, A. (2018), "The association between smartphone use, stress, and anxiety: a meta-analytic review", Stress and Health, Vol. 34 No. 3, pp. 347-358.
- Vargo, C.J. (2016), "Toward a tweet typology: contributory consumer engagement with brand messages by content type", Journal of Interactive Advertising, Vol. 16 No. 2, pp. 157-168.
- Venkatesh, V., Ramesh, V. and Massey, A.P. (2003), "Understanding usability in mobile commerce", Communications of the ACM, Vol. 46 No. 12, pp. 53-56.
- Vries, L., Gensler, S. and Leeflang, P.S.H. (2012), "Popularity of brand posts on brand fan pages: an investigation of the effects of social media marketing", *Journal of Interactive Marketing*, Vol. 26 No. 2, pp. 83-91.
- Weiger, W.H., Wetzel, H.A. and Hammerschmidt, M. (2019), "Who's pulling the strings? The motivational paths from marketer actions to user engagement in social media", *European Journal of Marketing*, Vol. 53 No. 9, pp. 1808-1832.
- Xue, J., Liang, X., Xie, T. and Wang, H. (2020), "See now, act now: how to interact with customers to enhance social commerce engagement?", *Information and Management*, Vol. 57 No. 6, e103324, doi: 10.1016/j.im.2020.103324.
- Yang, Z., Xiao, T., Liu, J. and Jiang, Y. (2020), "Promotion depth versus breadth: the effect of mobile promotion and the moderation of social closeness and technical smoothness", *Electronic Commerce Research and Applications*, Vol. 44, e101005, doi: 10.1016/j.elerap.2020.101005.
- Yousaf, A., Amin, I., Jaziri, D. and Mishra, A. (2021), "Effect of message orientation/vividness on consumer engagement for travel brands on social networking sites", *Journal of Product and Brand Management*, Vol. 30 No. 1, pp. 44-57.
- Zeileis, A., Kleiber, C. and Jackman, S. (2008), "Regression models for count data in R", Journal of Statistical Software, Vol. 27 No. 8, pp. 1-25.

generated

content

with marketer-

- Zha, Q., Kou, G., Zhang, H., Liang, H., Chen, X., Li, C.C. and Dong, Y. (2021), "Opinion dynamics in finance and business: a literature review and research opportunities", *Financial Innovation*, Vol. 6 No. 1, pp. 1-22.
- Zhang, H., Kou, G. and Peng, Y. (2019), "Soft consensus cost models for group decision making and economic interpretations", European Journal of Operational Research, Vol. 277 No. 3, pp. 964-980.
- Zhang, C., Song, P., Qu, Z., Xue, L. and Li, J. (2020a), "Firm actions, user engagement, and firm performance: a mediated model with evidences from internet service firms", *Information and Management*, Vol. 57 No. 7, e103364, doi: 10.1016/j.im.2020.103364.
- Zhang, M., Qin, F., Wang, G.A. and Luo, C. (2020b), "The impact of live video streaming on online purchase intention", Service Industries Journal, Vol. 40 Nos 9-10, pp. 656-681.
- Zhu, D.H., Deng, Z.Z. and Chang, Y.P. (2020), "Understanding the influence of submission devices on online consumer reviews: a comparison between smartphones and PCs", *Journal of Retailing* and Consumer Services, Vol. 54, e102028, doi: 10.1016/j.jretconser.2019.102028.

About the authors

Qiang Yang is a joint PhD student of School of Economics and Management of Southwest Jiaotong University in China and Department of Information and Knowledge Management of Tampere University in Finland. His research interests include consumer behavior, social media and digital marketing. His work has been published in *Journal of Research in Interactive Marketing*.

Hongxiu Li is an associate professor in business data analysis at the Unit of Information and Knowledge Management in the Faculty of Management and Business, Tampere University, Finland. Her current teaching and research interests are user behavior, digital/innovative services, social media and data analysis. Her research has been published in journals such as Information Systems Journal, European Journal of Information Systems, Internet Research, Computers in Human Behavior, Computer and Education, Decision Support Systems, Tourism Management and Information and Management. Hongxiu Li is the corresponding author and can be contacted at: Hongxiu.li@tuni.fi

Yanqing Lin is a doctoral candidate of information systems science at the Department of Information and Service Management, Aalto University School of Business. Her research interests include psychology in advertising, the dark side of ICT use and service robots for business values. Her research articles have appeared in journals, such as *Computers in Human Behavior*, *Information Processing and Management* and *Information Research*, as well as conference proceedings of *Pacific Asia Conference on Information Systems (PACIS)* and *Hawaii International Conference on System Sciences (HICSS)*.

Yushi Jiang is a full professor of Marketing of School of Economics and Management, Southwest Jiaotong University, China. His current teaching and research interests are in the area of advertising, consumer behavior and marketing communication. His research has been published in different international journals such as Journal of Consumer Behavior, Journal of Research in Interactive Marketing, Asia Pacific Journal of Marketing and Logistics and International Journal of Finance and Economics.

Jiale Huo is a joint PhD student of School of Economics and Management of Southwest Jiaotong University in China and Department of Information and Service Management of Aalto University in Finland. Her research interests include consumer behavior, big data and digital marketing. Her work has been published *in Journal of Research in Interactive Marketing*.