

GOPEN ACCESS

Citation: Zhang Y, Qi E (2022) Happy work: Improving enterprise human resource management by predicting workers' stress using deep learning. PLoS ONE 17(4): e0266373. https:// doi.org/10.1371/journal.pone.0266373

Editor: Ashraf Imran, Yeungnam University, KOREA, REPUBLIC OF

Received: October 5, 2021

Accepted: March 20, 2022

Published: April 13, 2022

Peer Review History: PLOS recognizes the benefits of transparency in the peer review process; therefore, we enable the publication of all of the content of peer review and author responses alongside final, published articles. The editorial history of this article is available here: https://doi.org/10.1371/journal.pone.0266373

Copyright: © 2022 Zhang, Qi. This is an open access article distributed under the terms of the Creative Commons Attribution License, which permits unrestricted use, distribution, and reproduction in any medium, provided the original author and source are credited.

Data Availability Statement: All relevant data are within the paper and its Supporting information files.

Funding: The author(s) received no specific funding for this work.

RESEARCH ARTICLE

Happy work: Improving enterprise human resource management by predicting workers' stress using deep learning

Yu Zhang 🕫 *, Ershi Qi

College of Management and Economics, Tianjin University, Tianjin, China

* yu_zhang_@tju.edu.cn

Abstract

Recently, workers in most enterprises suffer from excessive occupational stress in the workplace, which negatively affects workers' productivity, safety, and health. To deal with stress in workers, it is vital for the human resource management (HRM) department to manage stress effectively, bridging the gap between management and stressed employees. To manage stress effectively, the first step is to predict workers' stress and detect the factors causing stress among workers. Existing methods often rely on the stress assessment questionnaire, which may not be effective to predict workers' stress, due to 1) the difficulty of collecting the questionnaire data, and 2) the bias brought by workers' subjectivity when completing the guestionnaires. In this paper, we aim to address this issue and accurately predict workers' stress status based on Deep Learning (DL) approach. We develop two stress prediction models (i.e., stress classification model and stress regression model) and correspondingly design two neural network architectures. We train these two stress prediction models based on workers' data (e.g., salary, working time, KPI). By conducting experiments over two real-world datasets: ESI and HAJP, we validate that our proposed deep learning-based approach can effectively predict workers' stress status with 71.2% accuracy in the classification model and 11.1 prediction loss in the regression model. By accurately predicting workers' stress status with our method, the HRM of enterprises can be improved.

Introduction

With the rising of artificial intelligence (AI), the new technique has impacted various fields. Human resources management (HRM) in the high-technology enterprise, is being reshaped by developing the novel personal selection and management with neural network [1]. For a long time, managers in enterprises attempt to adopt the optimal method to recruit and manage the employees. Rather than the traditional recruit procedure consisting of cover letter, resume and interview, HR consultants commonly make the decision according to the social networking, online competitions and data exploration techniques, by which they are able to know the advantages and disadvantages of the candidates. Using neural networks is a new way to screen the accurate background and potentials of candidates, consequently fastening recruiters' work. **Competing interests:** The authors have declared that no competing interests exist.

As the development of the neural network in HR, the neural network-based recruit is much more mature, comparing to the HR management for the management is usually affected by the difference of individuals.

From the view of enterprises manager, they commonly pay more attention to their working performance and the sense of belonging to enterprises. In the research of HRM, the scientific measurement to HRM policies include: involvement; training, development and education; work conditions; and compensation and rewards. Gisela Demo *et al.* [2] pointed out that if the appropriate psychometric parameters are involved, along with firm policies, the HRM would be more reliable and comprehensive. Additionally, it can be used to be a diagnosis to improve employees' well-being at work and optimize organizational results. From 2012, the research on psychometric parameters in HRM has attracted numerous attention from different aspects [3–5]. We notice that the previous works lack scientific analysis on the psychometric parameters, especially in the high-tech companies, that the majority of companies are the youth. Then, our work focuses on these employees' mental conditions as stress level. By using the neural network technique, our scheme is able to provide a stress level report for the manager to make a proper decision, which aims to release and eliminate the influence caused by the mental issues.

Different from the research on stress in the behavioral [6, 7] and health [8, 9] fields using social "theory" to explain the stress as an aspect of an individual's daily life, our work is aiming to describe the stress in the mathematic method by combining statistics and artificial intelligence technique. However, there is a challenge in the real-world applications, that is the continuous monitoring of an individual's state, involving physiological data collection, preprocessing, feature extraction coupled with selection/transformation to finally classify these stress-related features. The state-of-the-art of stress recognition algorithms such as the automatic stress recognition algorithms, the real-time non-intrusive fatigue monitor and a wearable emotional state assessing system, and a classification of emotions by neural network.

To optimize the accuracy of the model, it is required that we perform a comprehensive analysis of the machine learning paradigms available and choose the one with optimal predictive ability and sensitivity. Solutions derived for determining the stress level of individual-related phenomenons using such soft-computing methodologies offer a high degree of sensitivity and specificity required over other heuristic prediction approaches.

Our contributions are summarized as follows:

- **Key Problem**. We study workers' stress prediction problem in the context of human resource management. Studying this problem is vital to manage workers' stress and improve enterprise human resource management.
- Novel Method. We propose a deep learning-based method for the workers' stress prediction problem. We develop two stress prediction models (i.e., stress classification model and stress regression model) and correspondingly design two neural network architectures. We train these two stress prediction models based on the workers' data (e.g., salary, working time, KPI).
- Extensive Evaluation. We evaluate our method over two real-world datasets about workers' stress levels (i.e., ESI and HAJP). The experimental results show that our method can effectively predict workers' stress levels with high accuracy.

The remainder of this paper is organized as the following 5 parts: "Related work", "Preliminary", "Method", "Experiments", and "Conclusion and future work". We review literature related to our work in part 1. In part 2, we briefly introduce the background of HRM problem and neural network approach. In part 3, we propose the deep learning-based predictor to predict employees' stress levels and design the architecture of neural network we use. In part 4, we carry out the experiments of our proposed deep learning-based predictor for employees' stress level prediction over two real-world datasets: ESI and HAJP. Finally, we conclude this paper and discuss future work in part 5.

Related work

To mitigate work-related disorders, stress detection gains increasing research attention. The basic existing approach is the questionnaire-based stress level detection (WSQ [10]). However, the questionnaire-based stress level detection is potentially subjective such that the conclusions may be inaccurate for the decision-making. Therefore, we propose the artificial neural net-works (ANN)-based stress level detection approach and apply this approach to any objective worker's data, including but not limited to salary, working time, KPI. One should note that our ANN-based detection is essentially different from the questionnaire-based stress level detection. Our approach is more general due to its objective, quantitative and automated properties. Once our approach trains a general prediction model based on the collected data, it can be adaptive to predict the new instances (i.e., workers). In contrast, the questionnaire-based stress level detection is more specific and lacks adaptation to new instances. Besides, it requires tedious manual effort to collect data and analyze data. We summarize the difference of them in Table 1 below.

Neural network

The neural network has attracted a large amount of interest for training the mathematical model of complex systems [11, 12], and extending this concept to engineering applications. Since that, a sequence of significant works on the neural network has been proposed. Long Short-Term Memory (LSTM) [13] was proposed to deal with the gradient related issues of Recurrent Neural Network (RNN) with remarkable success in different applications, as speech recognition [14], machine translation [15], fault forecasting [16] and forecasting [17]. Then, the convolutional neural network (CNN) has been proposed for extracting features adaptively and effectively in different research fields [18-20]. In particular, deep learning theory [21] provides new perspectives for the feature representation of complex systems. Multiphase flow research that deep learning provides a lot of excellent solutions for its complex challenges. Ghosh et al. [22] and Roman et al. [23] separately use the genetic algorithm and the neural networks to identify the flow features. Some researchers try to use deep learning methods to study the pattern recognition [24] for further prediction. Deep learning was used to diagnose liver disease and predict the potential of liver disease [25]. Guo et al. [26] use the deep learning algorithm to identify the stock patterns for assisting the expert to predict the trend of the target stock. Recently, Le et al. [27] was attempting to predicting for Acute kidney injury (AKI) up to 48 hours in advance of onset by using CNN and patient Electronic Health Record (EHR) data, in order to overcome the difficulties of prediction and diagnosis.

Here, we can conclude that deep learning algorithms have achieved a giant success in numerous research fields along with impressive and profound impacts in real-world

Table 1. Comparing our method with questionnaire-based stress level detection (WSQ)

Ours	WSQ [10]
General	Specific
Adaptive	Static
Quantitative	Qualitative
Automatic	Manual

https://doi.org/10.1371/journal.pone.0266373.t001

applications. The outstanding performance in industry, economy and medical science, indicates the potential of management.

Neural network-based stress level analysis

In the next part, we introduce some works related to stress analysis based on the neural network. Singh et al. [28] investigate continuous stress level monitoring based on neural network classifier. The features they use are physio-logical signals like Galvanic Skin Response (GSR) and Photoplethysmography (PPG) and the network architecture they design is Layer Recurrent Neural Networks (L-RNN). However, it is not easy to obtain physio-logical signals. Requiring the workers to wear the handsets is intrusive. Mohanty et al. [29] proposes a feature reduction mechanism using the combination of Vector Quantization (VQ) and eigenvalue decomposition and select effective features to recognize child emotion using the probabilistic neural network. Lin et al. [30] study psychological stress detection from cross-media microblog data using deep sparse neural network. Weng *et al.* [31] train different types of classifiers using the neural network to predict the disease. The existing works [32-34] are most related to our method. Umematsu et al. [32] study students' daily life stress forecasting based on the long short-term memory (LSTM) neural network and students' data (i.e., physiological signals, mobile phone usage, location, and behavioral surveys). Differently, we study the workers' stress prediction problem in the context of human resource management and use the enterprise-related datasets. Li et al. [33] study stress detection using 1-dimensional (1D) convolutional neural network and a multilayer perceptron neural network. Note that the dataset they use is physiological data collected from chest-worn and wrist-worn sensors. Collecting the physiological data from workers is difficult due to requiring the workers to wear the handset sensors. Bekesiene et al. [34] propose an ANN-based framework to predicate the stress level of military conscripts. However, they use the military data, which is secret. Besides, they do not study the stress regression model, which is one of focus in our work.

Preliminary

Constitutive definitions of HRM policies

In this part, we review the constitutive definitions of typical HRM policies [35] as Table 2. Some research points out that perceptions of HRM are associated with levels of employee wellbeing [36], especially the emotional factors. The results show that the relationship between work motivation and the level of stress, is positive, which leads to the improvement of

Table 2. The constitutive definit	ions of fixin policies.

Table 2. The constitutive definitions of HDM nelision

HRM Policy	Constitutive Definition
Recruitment and Selection (RS)	Look for and select employees, in terms of: people's values, interests, expectations. on demands of the position.
Involvement (I)	Contribute to employees' well-being, in terms of: acknowledgement, relationship, participation and communication.
Training,	Provide employees systematic competence
Development & Education (TD&E)	and stimulate continuous learning and knowledge.
Work Conditions (WC)	Provide good work conditions to employees, in terms of: benefits, health, safety and technology.
Competency-Based Performance Appraisal (CBPA)	Evaluate employee's performance for decisions on promotions, career planning and development.
Compensation and Rewards (CR)	Reward employees' performance and competence via remuneration and incentives.

https://doi.org/10.1371/journal.pone.0266373.t002

employee's performance straightly. Therefore, in our work, the research focuses on involvement rather than other HRM policies.

The introduction of neural network

In this part, we review the technique of deep neural network (i.e., DNN), which serves as the basis of our work. DNN consists of one input layer, numerous hidden layers, and one output layer. In each layer, there are some neurons, of which the link is a cause-effect chain to be learned and trained. Due to the non-linear representation ability, DNN is helpful to uncover the underlying non-linear relation in the datasets. In our setting, the feature of the worker is characterized by a 1-dimensional vector. Therefore, the fully connected network (also known as Multi-layer perceptron, MLP) is applicable in our setting. Note that we do not use a convolution neural network (CNN) because the datasets for workers' stress prediction do not often contain 2-dimensional image feature like MNIST.

The fully connected layer indicates that a neuron is connected to all neurons in the next layer. The DNN model is of a linear function and an activation function as Eq 1,

$$a = \sum w_i x_i + b_i, \tag{1}$$

where x_i is the input value of every neuron; w_i is the coefficient of linear relationship, and b_i is the bias.

Assuming there are *L* hidden layers in DNN, we use f(x) to represent the activation function for increasing the nonlinearity of the neural network, which is usually applied for evaluating the nonlinear function for nonlinear models. The calculation of the output value can be expressed as Eq 2:

$$f(x) = f[a^{L+1}(h^{L}(a^{L}(\dots(h^{2}(a^{2}(h^{1}(a^{1}(x))))))))],$$

$$a^{L}(x) = W^{L}x + b,$$
(2)

where *L* represents the *L*-th layer; *x* is the matrix of input variables; *W* and *b* are high dimensional matrices.

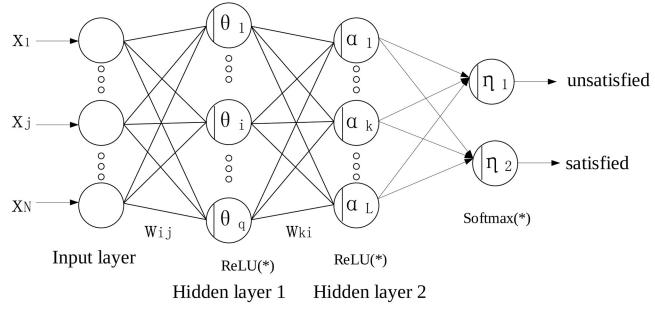
The loss function is used to estimate the difference between the real value and the predicted value. The values are non-negatively real, which is the baton of the whole network model. They guide the network parameter learning through the error backpropagation generated by the predicted sample and the real sample marks. When the value of the loss function is smaller, the robustness of the model is better. *W* and *b* are determined by the minimum value of the loss function in the process of training. The last layer of the network has only one neuron of *LI*. Thus, the Binary_Crossentropy loss function was used to train the network, instead of using the conventional softmax classification loss function. For all *N* points,

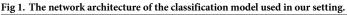
$$H_{p}(q) = -\frac{1}{N} \sum y_{i} \cdot \log(p(y_{i})) + (1 - y_{i}) \cdot \log(1 - p(y_{i})),$$
(3)

where y_i is the label (1 for positive point and 0 for negative point); p(y) is the predicted probability of the point to be positive.

Method

We propose a deep learning-based predictor to predict employees' stress levels. The employee's feature is represented by a vector with predefined dimensions. We construct the neural network architecture using Multi-layer perceptron (MLP), which is essentially a fully connected network. In our problem, there are two kinds of output layers. When the prediction is binary





results that characterize workers' satisfied statuses or unsatisfied statuses, the output layer consists of 2 neurons. When the prediction is the numeric result that characterizes workers' satisfactory level in the interval [0, 1], the output layer consists of 1 neuron. And these two networks are called the classification model and regression model, respectively. We illustrate the network architectures of the stress classification model and stress regression model in Figs 1 and 2, respectively. In Fig 1, the input layer consists of several neutrons that correspond to the number of worker's features. Following the input layer, several hidden layers are set up to

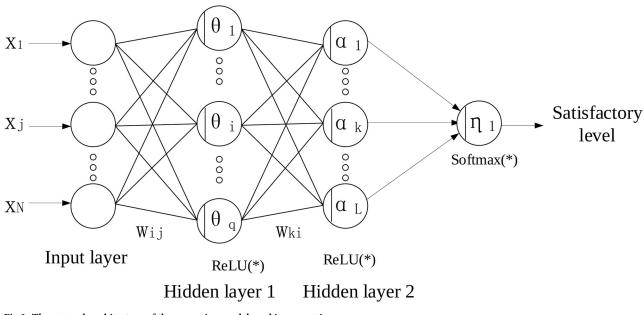
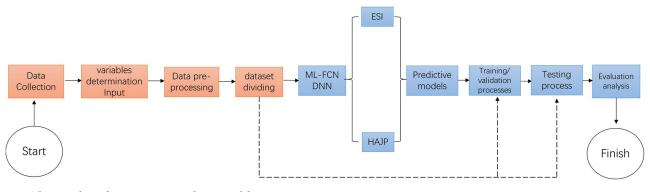
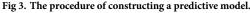


Fig 2. The network architecture of the regression model used in our setting.

https://doi.org/10.1371/journal.pone.0266373.g002





https://doi.org/10.1371/journal.pone.0266373.g003

extract the worker's feature in the more abstract representation spaces layer by layer. Due to the binary classification in the stress classification model, we set up 2 neutrons in the output layer. Similar network architecture is used in the stress regression model as shown in Fig 2. Differently, the output layer consists of only one neutron due to the scalar stress level prediction in the stress regression model. Actually, we can construct the stress regression model by adding a neutron as the output layer in the stress classification model.

By setting up the network architectures, we can formally develop our method for the workers' stress prediction problem. Taking two real-world datasets (ESI for the stress classification model and HAJP in the stress regression model) as examples, we illustrate our method in Fig 3. The procedure of constructing a predictive model can be summarized as follows: 1) Data collection: system receives the datasets (e.g., ESI and HAJP) as inputs; 2) Variables determination input: System identifies the variables and inputs the determined variables; 3) Data preprocessing: Before model training, system scrambles and generalizes the variables due to a different physical unit of the variables; 4) Database dividing: System divides the dataset into three shares for model training, model validation, and model testing; 5) ML-FCN DNN: System runs DNN over the training set and checks the accuracy of the training DNN model over the validation set. When the training process is finished, the system uses the test set to evaluate the generalization ability of the model and further validate the prediction accuracy.

Experiments

Setup

We carry out experiments to evaluate the proposed predictor over two datasets: Employee Satisfaction Index (ESI) https://www.kaggle.com/mohamedharris/employee-satisfaction-indexdataset and Hr Analytics Job Prediction (HAJP) https://www.kaggle.com/mfaisalqureshi/hranalytics-and-job-prediction, which are publicized in Kaggle.

In ESI, there are 500 workers with 14 attributes. We exclude the index id and worker id and set the valid features as: "age, dept, location, education, recruitment_type, job_level, rating, onsite, awards, certifications, and salary". Among these features, the numeric ones include "age, job_level, rating, onsite, awards, certifications and salary". For attributes "job_level and rating", their values are ranged in {1, 2, 3, 4, 5}. For attribute "dept", it represents the department worker belongs to and its domain is {HR, Technology, Sales, Purchasing, Marketing}. For attribute "education", it represents the degree worker has and its domain includes undergraduate (UG) and postgraduate (PG). For attribute "location", it represents the location worker lives and its domain includes city and suburb. For attribute "recruitment_type", its

domain is {Referral, Walk- in, On- Campus, Recruitment Agency}. The label is "satisfied" which is a binary attribute. Thus, our predictor for the ESI dataset belongs to the classifier model.

In HAJP, there are 14999 workers with 10 attributes. We select "last_evaluation, number_project, average_montly_hours, time_spend_company, Work_accident, left, promotion_last_5years, Department, salary" as valid features. The label is "satisfaction_level" which is floating attribute and ranged in [0, 1]. Thus, our predictor for the HAJP dataset belongs to the regression model.

We implement the proposed predictor using the Pytorch framework with version 1.6.0. We run all the experiments on a Ubuntu 16.04.3 server with five NVIDIA TITAN xp graphic cards. We set up 2 hidden layers for our MLP-based predictor. We split the whole datasets into training datasets, validating datasets, and testing datasets with a ratio 6: 2: 2. The maximum training steps are set to be 500 by default. To conveniently demonstrate the performance of testing phase, we report the test results during the training process.

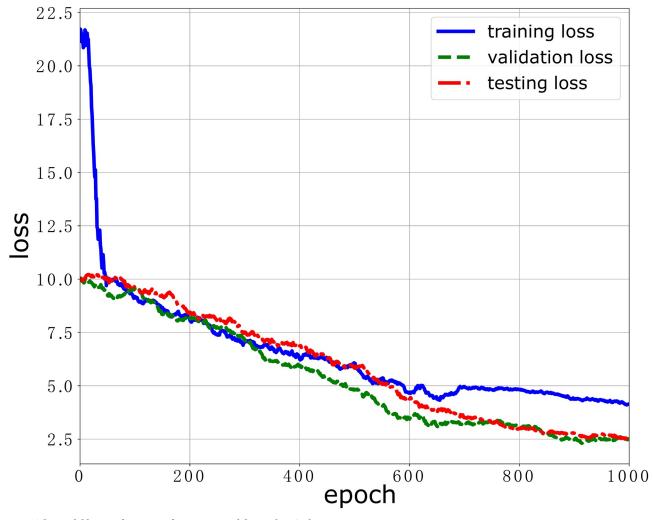


Fig 4. The model loss performance of our DNN model over the ESI dataset.

https://doi.org/10.1371/journal.pone.0266373.g004

Numerical results

The performance of stress classification model. We first evaluate the performance of our stress classification model over the ESI dataset where the labels are the binary attribute: satisfied and unsatisfied. The performance indicators to evaluate the stress classification model include model loss and model accuracy. We train the stress classification model up to 1000 epochs and evaluate the model loss and model accuracy in the training stage, validation stage and testing stage, respectively. The results are plotted in Figs 4 and 5. As shown in Fig 4, we can see that the model losses in the training stage, validation stage and testing stage decrease with the training step. When the training step is close to 600, the loss function gradually converges. This means that the model can learn to predict the workers' stress from the training dataset as long as enough training stage, validation stage and testing stage increase with the training step. After 200 epoch, the model accuracy of 3 curves for the training stage, validation stage and testing stage increase with the training stage becomes stable and reaches the peak value. This also validates that the stress classification model can predict accurately workers' stress. The

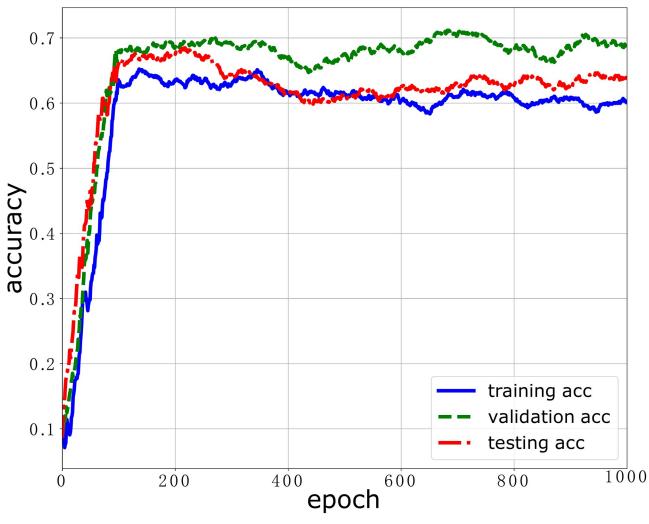


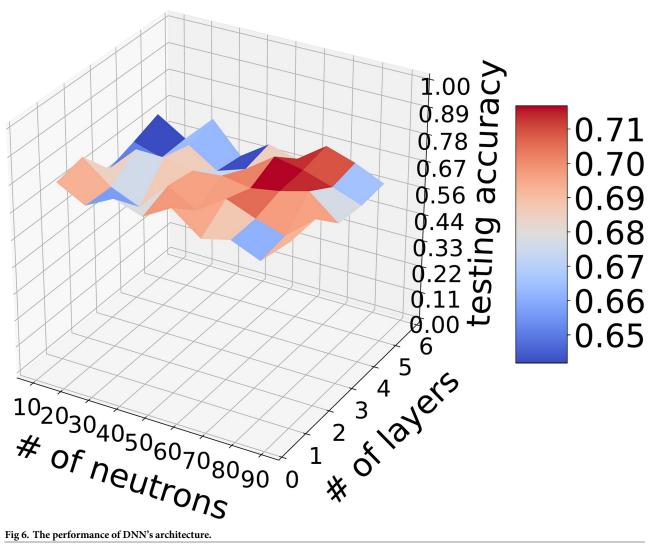
Fig 5. The model accuracy performance of our DNN model over the ESI dataset.

https://doi.org/10.1371/journal.pone.0266373.g005

Methods	Ours	SVM
Accuracy	71.2%	60.9%
F1 score	68.6	57.9

Table 3. Comparing our stress classification model with SVM-based stress	classifier.
--	-------------

maximum accuracy our stress classification model achieves in the validation stage is 71.2%. The model performance can be improved when the samples are heterogeneous and the size of the training dataset is increased. When the data samples are more diverse and heterogeneous, the data distribution in the dataset is more approximate to the original ground-truth distribution. Thus, the trained model can learn more and have a more powerful prediction. And when the size of dataset is large, the dataset is more likely diverse and heterogeneous [37, 38].



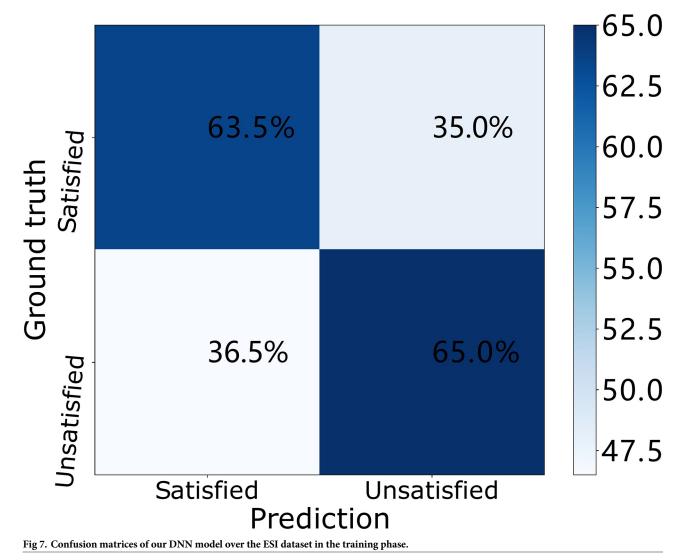
https://doi.org/10.1371/journal.pone.0266373.g006

It should be noted that the test data was never used in the training phase though we report the testing result in each time step in Figs $\frac{4}{5}$ and $\frac{5}{5}$.

The comparison with SVM classifier. To verify the performance of our stress classification model, we compare our stress classification model with a baseline: SVM-based stress classifier, a traditional classification approach. We still use the same experimental setup: train the models 1000 epochs and report the accuracy and F1 score results. We summarize the comparison result in Table 3.

From Table 3, we can see that the accuracy and F1 score metrics of our stress classification model are 71.2% and 68.6, respectively. The accuracy and F1 score metrics of the SVM-based stress classifier are 60.9% and 57.9, respectively. Therefore, our stress classification model outperforms the SVM-based stress classifier when predicting workers' stress statuses.

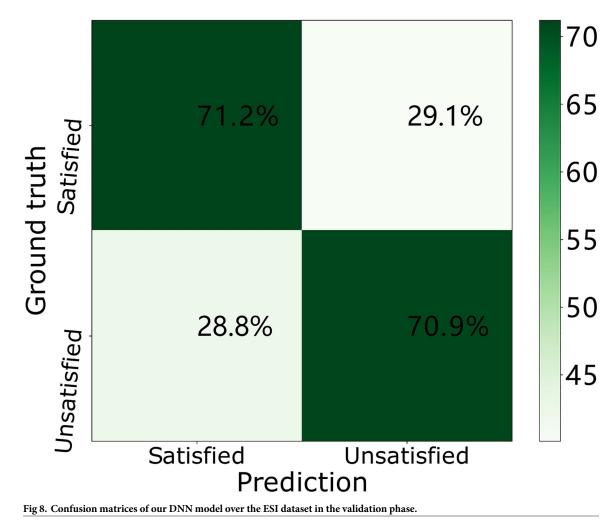
The impact of number of layers and neurons. Next, we evaluate the impact of the network's architecture (i.e., the number of the network's layers and neurons) on the model accuracy. We vary the number of total neurons in $\{10, 20, ..., 90\}$ and the total hidden layers in $\{1, 2, ..., 6\}$.



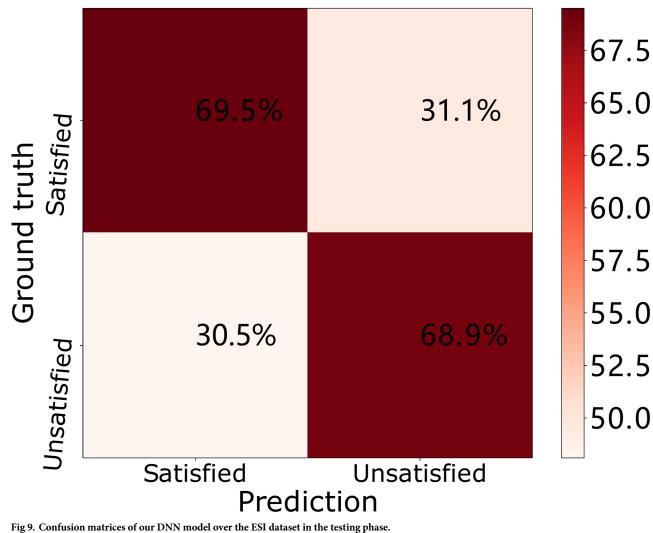
https://doi.org/10.1371/journal.pone.0266373.g007

We plot the result in Fig 6. As shown in Fig 6, we can see that the testing accuracy has significant non-convex relations with the number of the network's layers and neurons. This means that it is difficult to optimize the hyperparameters (i.e., the number of the network's layers and neurons) in DNN. Roughly speaking, the optimal accuracy 71.2% can be achieved when the number of the network's neurons is set to be 50 and the number of the network's layers is set to be 5. It is possible that there exists a global maximum with respect to the number of the network's layers and neurons. Applying the hyperparameter optimization technique, the optimal hyperparameters can be determined. However, it would be expensive to find the optimal hyperparameters due to the difficulty of non-convex optimization. And we will choose the near-optimal hyperparameters (i.e., 50 neurons and 5 hidden layers) in our paper.

To further investigate the classification performance of our stress classification model, we collect the accuracy results in the training stage, validation stage and testing stage and plot the results in the confusion matrix in Figs 7–9. In each confusion matrix, each row represents ground truth labels (stress status) while each column corresponds to predicted labels. In the training phase (i.e., Fig 7), 63.5% workers are recognized as "satisfied" while their actual stress statuses are "satisfied". And 65.0% workers are recognized as "unsatisfied" while their actual stress statuses are "unsatisfied". In the validation phase (i.e., Fig 8), 71.2% workers are



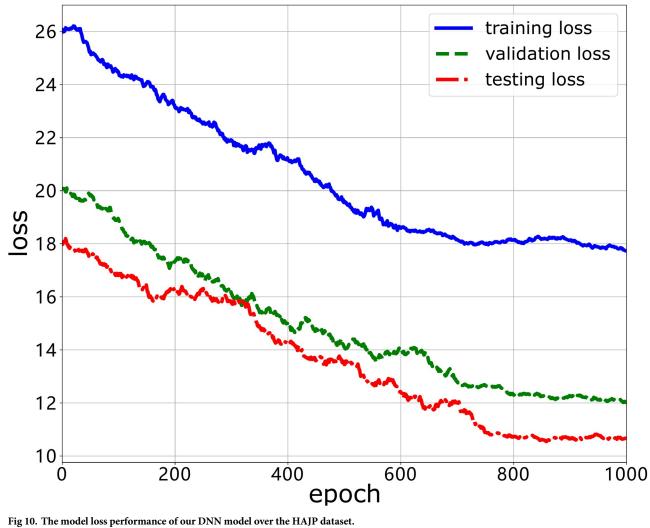
https://doi.org/10.1371/journal.pone.0266373.g008



Tig 5. Contusion matrices of our DAAA model over the ESI dataset in th

recognized as "satisfied" while their actual stress statuses are "satisfied". And 70.9% workers are recognized as "unsatisfied" while their actual stress statuses are "unsatisfied". In the testing phase (i.e., Fig 9), 69.5% workers are recognized as "satisfied" while their actual stress statuses are "satisfied". And 68.9% workers are recognized as "unsatisfied" while their actual stress statuses are "unsatisfied".

The performance of stress regression model. Next, we evaluate the performance of our stress regression model over the HAJP dataset where the labels are the numeric attribute in the interval [0, 1]. The difference between the stress classification model and the stress regression model is that the stress classification model has two neutrons in the output layer while the stress regression model has only one neutron in the output layer. This is because the label in the stress classification model is binary while the label in the stress classification model is binary while the label in the stress classification model is model loss. We plot the results in Figs 10 and 11. As shown in Fig 10, we can see that the model losses for the stress classification model in the training stage, validation stage and testing stage decrease with the training step. When the training step is close to 650, the loss function gradually converges. This means that the model can learn to fit the workers' stress level from

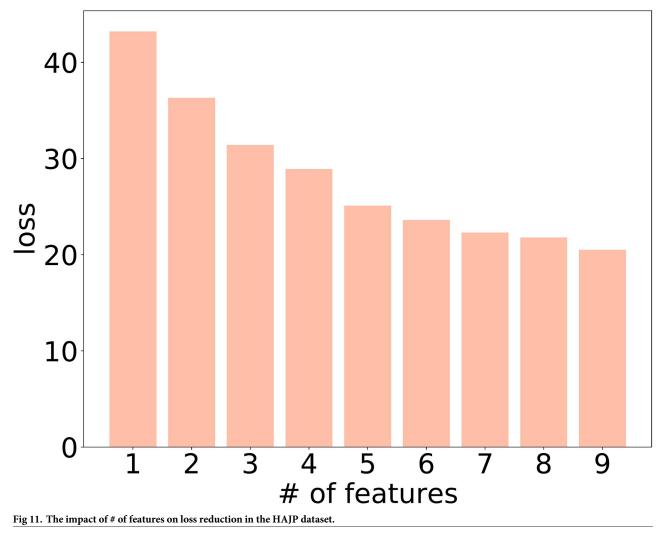


rig to. The model loss performance of our DAAA model over the fi

the training dataset (i.e., HAJP) as long as enough training steps are taken. In Fig 11, we evaluate the impact of the selected features on the model loss reduction. We can see that the model loss is reduced significantly when a large number of features is selected to train the stress regression model. However, the more features are used to train the model, the marginal model loss is reduced less. This demonstrates the diminishing return property in the relationship between model loss and the number of features.

Conclusion and future work

In this paper, we investigate a DNN-based stress predictor for HRM, in terms of involvement; training, development and education; work conditions; and compensation and rewards. Our work fills the gap in HRM by introducing a scientific measurement to employees' stress levels, predicting the potential mental issues and assisting the manager to conduct the effective measure. In the experiments, the first test is in the ESI dataset of 500 workers with 14 attributes. Then, in the HAJP dataset, the training and validating datasets are extended to be of 14999 workers with 10 attributes to build our regression model on stress level. The experimental



results show that our proposed deep learning based approach can effectively predict workers' stress status with 71.2% accuracy in the classification model and 11.1 prediction loss in the regression model. By accurately predicting workers' stress status with our method, the HRM of enterprises can be improved.

Inspired by our stress predictor, there are some interesting issues to be exploited. First, is there any scientific decision maker to solve the predicted mental issues? Then, there exist other mental diseases which will make an influence on working performance, beyond the stressrelated mental diseases. We should attempt to find a more comprehensive mental disease predictor with high accuracy. Finally, the prediction and decision-making assistance should be of more crucial issues rather than individuals' issues, such as the development policies and marketing strategies of enterprises.

Supporting information

S1 File. ESI dataset. (CSV)

S2 File. HAJP dataset. (CSV)

Acknowledgments

The authors would like to thank all the editor and reviewers for their valuable comments.

Author Contributions

Conceptualization: Yu Zhang.

Data curation: Yu Zhang.

Formal analysis: Yu Zhang.

Investigation: Yu Zhang.

Methodology: Yu Zhang.

Software: Yu Zhang.

Supervision: Ershi Qi.

Validation: Yu Zhang.

Visualization: Yu Zhang.

Writing - original draft: Yu Zhang.

Writing - review & editing: Ershi Qi.

References

- 1. Li G. Based on Artificial Neural Network in the Training of Human Resources Performance Evaluation Analysis. International Journal of Digital Content Technology Its Applications. 2013; 7(6):319–327.
- Demo G, Neiva ER, Nunes I, Rozzett K. Human resources management policies and practices scale (HRMPPS): Exploratory and confirmatory factor analysis. BAR-Brazilian Administration Review. 2012; 9:395–420.
- Conelius Jaclyn. The Development, Refinement, and Psychometric Testing of the Attitude Toward Advanced Directive Survey in Implantable Cardioverter Defibrillator Patients. Journal of Cardiovascular Nursing. 2013; 28(3):238–244. https://doi.org/10.1097/JCN.0b013e31824b2105 PMID: 22495803
- 4. Pecka Shannon, Schmid Kendra, Pozehl Bunny. Psychometric Testing of the Pecka Grading Rubric for Evaluating Higher-Order Thinking in Distance Learning. Aana Journal. 2014;. PMID: 25842643
- Rn MDM, Rn PIM, Rn SLM, Davide Ausili R, Rn MMM, Ercole Vellone R. Development and Psychometric Testing of the Caregiver Self-Efficacy in Contributing to Patient Self-Care Scale. Value in Health. 2021;.
- Johnson EO, Kamilaris TC, Chrousos GP, Gold PW. Mechanisms of stress: a dynamic overview of hormonal and behavioral homeostasis. Neuroscibiobehavrev. 1992; 16(2):115. PMID: 1630726
- Dai Mitsushima. Sex Differences in the Septo-Hippocampal Cholinergic System in Rats: Behavioral Consequences. Biological Basis of Sex Differences in Psychopharmacology. 2010; 8:57–71. https://doi.org/10.1007/7854_2010_95
- 8. Deif, Ahmed RM. The association between personality, coping and depressive symptoms in adult patients with chronic pain. 2018;.
- 9. Virgilio FD, Bova N, Holt S. Physical and Psychosocial Sources as Potential Predictors of Job Stress in the Workplace. Palgrave Macmillan US. 2015;.
- Frantz A, Holmgren K. The work stress questionnaire (WSQ)–reliability and face validity among male workers. BMC public health. 2019; 19(1):1–8. https://doi.org/10.1186/s12889-019-7940-5 PMID: 31775694
- Lecun Y, Bengio Y, Hinton G. Deep learning. Nature. 2015; 521(7553):436. <u>https://doi.org/10.1038/nature14539</u> PMID: 26017442

- Yuan X, Huang B, Wang Y, Yang C, Gui W. Deep Learning-Based Feature Representation and Its Application for Soft Sensor Modeling With Variable-Wise Weighted SAE. IEEE Trans Ind Informatics. 2018; 14(7):3235–3243. https://doi.org/10.1109/TII.2018.2809730
- Zhang Y, Chen G, Yu D, Yao K, Khudanpur S, Glass JR. Highway Long Short-Term Memory RNNs for Distant Speech Recognition. CoRR. 2015;abs/1510.08983.
- Xie Y, Liang R, Liang Z, Huang C, Zou C, Schuller BW. Speech Emotion Classification Using Attention-Based LSTM. IEEE ACM Trans Audio Speech Lang Process. 2019; 27(11):1675–1685. https://doi.org/ 10.1109/TASLP.2019.2925934
- Gao L, Guo Z, Zhang H, Xu X, Shen HT. Video Captioning With Attention-Based LSTM and Semantic Consistency. IEEE Trans Multim. 2017; 19(9):2045–2055. https://doi.org/10.1109/TMM.2017.2729019
- Zhao H, Sun S, Jin B. Sequential Fault Diagnosis Based on LSTM Neural Network. IEEE Access. 2018; 6:12929–12939. https://doi.org/10.1109/ACCESS.2018.2794765
- Fan C, Xiao F, Zhao Y. A short-term building cooling load prediction method using deep learning algorithms. Applied Energy. 2017; 195:222–233. https://doi.org/10.1016/j.apenergy.2017.03.064
- Ji S, Xu W, Yang M, Yu K. 3D Convolutional Neural Networks for Human Action Recognition. IEEE Trans Pattern Anal Mach Intell. 2013; 35(1):221–231. https://doi.org/10.1109/TPAMI.2012.59 PMID: 22392705
- Yu J. Health Degradation Detection and Monitoring of Lithium-Ion Battery Based on Adaptive Learning Method. IEEE Trans Instrum Meas. 2014; 63(7):1709–1721. <u>https://doi.org/10.1109/TIM.2013</u>. 2293234
- Cai S, Liang J, Gao Q, Xu C, Wei R. Particle Image Velocimetry Based on a Deep Learning Motion Estimator. IEEE Trans Instrum Meas. 2020; 69(6):3538–3554. <u>https://doi.org/10.1109/TIM.2019.</u> 2932649
- Aggarwal K, Mijwil MM, Al-Mistarehi AH, Alomari S, Gök M, Alaabdin AMZ, et al. Has the Future Started? The Current Growth of Artificial Intelligence, Machine Learning, and Deep Learning. Iraqi Journal For Computer Science and Mathematics. 2022; 3(1):115–123.
- Ghosh S, Pratihar DK, Maiti B, Das PK. Identification of flow regimes using conductivity probe signals and neural networks for counter-current gas–liquid two-phase flow. Chemical Engineering Science. 2012; 84(none):417–436. https://doi.org/10.1016/j.ces.2012.08.042
- Roman AJ, Kreitzer PJ, Ervin JS, Hanchak MS, Byrd LW. Flow pattern identification of horizontal twophase refrigerant flow using neural networks. International Communications in Heat Mass Transfer. 2016; 71:254–264. https://doi.org/10.1016/j.icheatmasstransfer.2015.12.033
- 24. April AA, Basu JK, Bhattacharyya D, Kim TH. Use of Artificial Neural Network in Pattern Recognition. Springer Berlin Heidelberg. 2020;.
- Kalyan K, Jakhia B, Lele RD, Joshi M, Chowdhary A. Artificial Neural Network Application in the Diagnosis of Disease Conditions with Liver Ultrasound Images. Advances in Bioinformatics. 2014; 2014(2014): 11–14. https://doi.org/10.1155/2014/708279
- Guo X, Xun L, Xiang L. A Stock Pattern Recognition Algorithm Based on Neural Networks. In: International Conference on Natural Computation; 2007.
- Le S, Allen A, Calvert J, Palevsky PM, Das R. Convolutional Neural Network Model for ICU Acute Kidney Injury Prediction. Kidney International Reports. 2021;(11). <u>https://doi.org/10.1016/j.ekir.2021.02</u>. 031 PMID: 34013107
- Singh RR, Conjeti S, Banerjee R. A comparative evaluation of neural network classifiers for stress level analysis of automotive drivers using physiological signals. Biomedical Signal Processing and Control. 2013; 8(6):740–754. https://doi.org/10.1016/j.bspc.2013.06.014
- Mohanty MN, Palo HK. Child emotion recognition using probabilistic neural network with effective features. Measurement. 2020; 152:107369. https://doi.org/10.1016/j.measurement.2019.107369
- Lin H, Jia J, Guo Q, Xue Y, Huang J, Cai L, et al. Psychological stress detection from cross-media microblog data using deep sparse neural network. In: 2014 IEEE International Conference on Multimedia and Expo (ICME). IEEE; 2014. p. 1–6.
- **31.** Weng CH, Huang TCK, Han RP. Disease prediction with different types of neural network classifiers. Telematics and Informatics. 2016; 33(2):277–292. https://doi.org/10.1016/j.tele.2015.08.006
- Umematsu T, Sano A, Taylor S, Picard RW. Improving students' daily life stress forecasting using LSTM neural networks. In: 2019 IEEE EMBS International Conference on Biomedical & Health Informatics (BHI). IEEE; 2019. p. 1–4.
- Li R, Liu Z. Stress detection using deep neural networks. BMC Medical Informatics and Decision Making. 2020; 20(11):1–10. https://doi.org/10.1186/s12911-020-01299-4 PMID: 33380334

- Bekesiene S, Smaliukiene R, Vaicaitiene R. Using artificial neural networks in predicting the level of stress among military conscripts. Mathematics. 2021; 9(6):626. https://doi.org/10.3390/math9060626
- Gisela D, Rabelo NE, Iara N, Kesia R. Human Resources Management Policies and Practices Scale (HRMPPS): Exploratory and Confirmatory Factor Analysis. Bar Brazilian Administration Review. 2012; 9(4):395–420.
- Shantz A, Arevshatian L, Alfes K, Bailey C. The effect of HRM attributions on emotional exhaustion and the mediating roles of job involvement and work overload. Human Resource Management Journal. 2016; 26(2):172–191. https://doi.org/10.1111/1748-8583.12096
- Prusa J, Khoshgoftaar TM, Seliya N. The effect of dataset size on training tweet sentiment classifiers. In: 2015 IEEE 14th International Conference on Machine Learning and Applications (ICMLA). IEEE; 2015. p. 96–102.
- Althnian A, AlSaeed D, Al-Baity H, Samha A, Dris AB, Alzakari N, et al. Impact of dataset size on classification performance: an empirical evaluation in the medical domain. Applied Sciences. 2021; 11 (2):796. https://doi.org/10.3390/app11020796