Published for SISSA by 🖉 Springer

RECEIVED: June 4, 2021 ACCEPTED: August 13, 2021 PUBLISHED: September 7, 2021

Heavy neutral leptons in effective field theory and the high-luminosity LHC

Giovanna Cottin,^{*a,b*} Juan Carlos Helo,^{*c,b*} Martin Hirsch,^{*d*} Arsenii Titov^{*e*} and Zeren Simon Wang^{f,g} ^aDepartamento de Ciencias, Facultad de Artes Liberales, Universidad Adolfo Ibáñez, Diagonal Las Torres 2640, Santiago, Chile ^b Millennium Institute for Subatomic Physics at High Energy Frontier (SAPHIR), Fernández Concha 700, Santiago, Chile ^cDepartamento de Física, Facultad de Ciencias, Universidad de La Serena, Avenida Cisternas 1200, La Serena, Chile ^dAHEP Group, Instituto de Física Corpuscular — CSIC/Universitat de València, Apartado 22085, E-46071 València, Spain ^eDepartament de Física Teòrica, Universitat de València, Instituto de Física Corpuscular — CSIC/Universitat de València, Dr. Moliner 50, E-46100 Burjassot, Spain ^fDepartment of Physics, National Tsing Hua University, Hsinchu 300, Taiwan ^gCenter for Theory and Computation, National Tsing Hua University, Hsinchu 300, Taiwan *E-mail*: giovanna.cottin@uai.cl, jchelo@userena.cl, mahirsch@ific.uv.es, arsenii.titov@ific.uv.es, wzs@mx.nthu.edu.tw

ABSTRACT: Heavy neutral leptons (HNLs) with masses around the electroweak scale are expected to be rather long-lived particles, as a result of the observed smallness of the active neutrino masses. In this work, we study long-lived HNLs in N_R SMEFT, a Standard Model (SM) extension with singlet fermions to which we add non-renormalizable operators up to dimension-6. Operators which contain two HNLs can lead to a sizable enhancement of the production cross sections, compared to the minimal case where HNLs are produced only via their mixing with the SM neutrinos. We calculate the expected sensitivities for the ATLAS detector and the future far-detector experiments: AL3X, ANUBIS, CODEX-b, FASER, MATHUSLA, and MoEDAL-MAPP in this setup. The sensitive ranges of the HNL mass and of the active-heavy mixing angle are much larger than those in the minimal case. We study both, Dirac and Majorana, HNLs and discuss how the two cases actually differ phenomenologically, for HNL masses above roughly 100 GeV.

KEYWORDS: Beyond Standard Model, Effective Field Theories, Neutrino Physics

ARXIV EPRINT: 2105.13851



Contents

Introduction	1
Effective field theory and heavy neutral leptons	4
2.1 Heavy neutral leptons, neutrino mixing, and neutrino mass	4
2.2 Non-renormalizable operators at $d = 6$ in N_R SMEFT	6
2.3 Ultraviolet completions for $d = 6$ operators	8
Simulations	9
3.1 Model implementations	9
3.2 ATLAS	11
3.3 Far detectors	14
Results	16
Summary	21
A timing cut at ANUBIS	22
Reinterpretation of a prompt same-sign dilepton search	24
	Effective field theory and heavy neutral leptons2.1Heavy neutral leptons, neutrino mixing, and neutrino mass2.2Non-renormalizable operators at $d = 6$ in N_R SMEFT2.3Ultraviolet completions for $d = 6$ operatorsSimulations3.1Model implementations3.2ATLAS3.3Far detectorsResults

1 Introduction

So far, searches for physics beyond the Standard Model (BSM) at the Large Hadron Collider (LHC) have focused on promptly decaying heavy new states. However, no concrete discovery of any such field has been announced yet, despite the roughly $140 \, \text{fb}^{-1}$ of statistics accumulated at both CMS and ATLAS. Perhaps mostly for this reason, attention in recent years — from both experimental and theoretical fronts — has shifted towards the study of fields that are light and very weakly coupled to SM fermions, such that they have a relatively long lifetime [1–3].

Long-lived particles (LLPs), once produced at a collider, can lead to variety of exotic signatures as their decay products are displaced from their production position [1]. For instance, charged particles nearly mass degenerate with a neutral, stable dark matter candidate can lead to a disappearing track signature. An example of such exotic signature is predicted in the Minimal Supersymmetric Standard Model (MSSM) with a compressed electro-weakino spectrum (for searches at the LHC, see refs. [4–6]). Electrically neutral LLPs, on the other hand, can lead to signals with displaced vertices. The literature abounds with candidate models. For example, in R-parity-violating supersymmetry [7– 9] the lightest SUSY particle can be long-lived [10, 11] because of the smallness of the R-parity-violating coupling due to the small neutrino masses. A particularly simple and popular class of neutral LLP models are the so-called 'portal' models. In this class of models, a new scalar, pseudoscalar, fermion or vector field is introduced, connecting the SM sector with a hidden (or dark) sector. In particular, the fermionic-portal mediator is conventionally called a 'heavy neutral lepton' (HNL) in the context of LLPs. Event numbers in such models are expected to be very small. Nevertheless, LLP searches benefit from considerably lower backgrounds than prompt searches. In addition, given that the LHC will deliver up to 3 ab^{-1} of statistics over the next decade and a half, large parts of untested parameter space of LLP models could be probed.

In the minimal HNL scenario, there is a small mixing of unspecified origin of the HNLs with the active neutrinos. This setup is motivated by the neutrino masses (and mixings) observed in oscillation experiments [12] (see also refs. [13, 14]), and the HNLs could be identified with the sterile neutrinos in a 'seesaw mechanism' [15–19]. In the classical seesaw type-I, for $\mathcal{O}(1)$ Yukawa couplings sterile neutrinos are expected to be as massive as 10^{15} GeV, which is well beyond the reach of any foreseeable experiment. However, HNLs may have masses much closer to the electroweak scale. For example, in the inverse [20] or linear [21, 22] seesaw models, sterile neutrinos can be light while keeping the mass for the active neutrinos small at the same time. Such HNLs are automatically long-lived for small mixing angles and thus possibly within the reach of present and upcoming collider and fixed-target experiments.

HNLs were searched for previously in a number of experiments. The best present limits, for HNL masses below roughly 100 GeV, come from CHARM [23], PS191 [24], JINR [25], and DELPHI [26]. CMS at the LHC has also published exclusion bounds for masses between 20 GeV and 1600 GeV [27]. ATLAS [28] excludes a long-lived HNL in a mass range between 4.5 and 10 GeV, for mixings as low as ~ 10⁻⁶. In addition, *B*-factories such as Belle [29] and Belle II [30, 31] have been shown to possess excellent sensitivity for HNLs lighter than *B*-mesons, for the copious production of mesons and the τ lepton [32–34]. In the highluminosity phase of the LHC, both LHCb and the main detectors CMS and ATLAS can extend existing limits for (or provide discovery of) HNLs, using displaced searches [35–39].

In addition, in the past few years a number of far detectors specifically designed to search for LLP decays have been proposed: ANUBIS [40], AL3X [41], CODEX-b [42], FASER and FASER2 [43, 44], MoEDAL-MAPP1 and MAPP2 [45, 46], and MATHUSLA [3, 47, 48]. Many papers already studied a variety of theoretical scenarios including the minimal HNLs for these future experiments (see e.g. refs. [49–53]).

Besides the minimal case, HNLs also appear in various models extending the SM further. This can lead to new HNL production or decay modes, affecting the sensitivity reaches at different experiments by large factors. For instance, in a model extending the SM with a new $U(1)_{B-L}$ gauge group [54, 55], the SM Higgs boson can mix with a heavy scalar and thus decay to a pair of HNLs. Additional production modes via a Z' [56, 57] can lead to pairs of displaced HNLs. Leptoquark models [58] can also yield displaced HNL signatures [59].

The best systematic way to study such "non-minimal" HNLs is to apply effective field theory (EFT). In EFT, non-renormalizable operators (NROs) with mass dimension d > 4respecting the gauge symmetries of the SM are introduced on top of the standard renormalizable terms. NROs are suppressed by a new physics (NP) scale Λ that is assumed to be higher than the electroweak scale. In this work, we denote the EFT of the SM augmented with sterile right-handed (RH) neutrinos, N_R , as N_R SMEFT [60–62] (see also refs. [63–65]). A complete classification of $d \leq 7$ operators containing N_R can be found in ref. [62].¹

At d = 5, there are two operators involving N_R . Both of them violate lepton number. Their phenomenology, and in particular, that of RH neutrino magnetic moments, was originally investigated in ref. [61]. The effects of the d = 5 Higgs- N_R operator leading to a decay of the Higgs boson to two HNLs (each of which subsequently decays to a charged lepton and two jets via active-heavy neutrino mixing) were studied in ref. [67].

Cross sections for lepton number conserving operators with d = 6 were initially discussed in ref. [60] in the context of Tevatron and LHC. These operators have been further analysed in ref. [68] in the context of both low-energy and collider experiments. In the last few years the phenomenology of N_R SMEFT was studied in different regimes. In particular, in ref. [69], constraints on the four-fermion operators involving N_R have been set from LHC searches for associated production of a charged lepton with missing energy, monojet searches, as well as pion and tau decays, assuming N_R to be stable at collider scales. A different regime, in which N_R 's decay promptly to an active neutrino and a photon via a dipole operator,² was studied in ref. [72] for operators involving the Higgs boson, and in ref. [73] for the four-fermion operators. Further collider studies of N_R SMEFT include refs. [74–78].

On the low-energy front, ref. [79] has derived constraints on the d = 6 operators coming from charged lepton flavor violation (CLFV), beta decays and coherent elastic neutrinonucleus scattering (CE ν NS). The constraints originating from the CE ν NS as well as from meson decays have been also obtained in refs. [76, 80, 81] and those from CLFV in ref. [82]. Furthermore, the effects of non-renormalizable interactions on neutrinoless double beta decay were investigated in ref. [83]. Very recently, ref. [84] has shown that, under certain conditions, a d = 6 operator inducing RH leptonic charged current can account for the observed values of the muon and electron anomalous magnetic moments. Finally, the oneloop renormalization of d = 6 operators containing N_R was performed in refs. [85–87] (see also ref. [63] for earlier partial results).

Most closely related to this work, ref. [53] has studied long-lived HNLs lighter than about 5 GeV, in the framework of N_R SMEFT, taking advantage of the copious production of bottom and charm mesons at the LHC. More concretely, in each of the various theoretical scenarios studied in that work, two separate EFT operators each with one single HNL are switched on together with the underlying electroweak charged and neutral currents, mediating the production and decay of the HNLs. Sensitivity reaches have been worked out for the fixed-target experiment SHiP [88, 89], the local ATLAS detector [90], as well as the far detectors.

In the present work, we focus on operators containing a pair of HNLs and a pair of quarks. Such interactions can enhance the production of the HNLs from parton collisions

¹For a basis of the d = 6 operators containing N_R and independent off shell, i.e. before applying equations of motion, called also Green basis, see ref. [66].

 $^{^{2}}$ For a study of different decay modes of a Majorana HNL triggered by effective interactions see refs. [70, 71].

with respect to the minimal HNL scenario. In these scenarios, the decay of HNLs is mediated largely dominantly by the usual mixing angle,³ allowing to probe HNL masses well beyond the *B*-meson threshold. In this theoretical framework, we derive the sensitivity reach of both ATLAS and possible far detectors for the NP scale Λ , the active-heavy mixing angle, as well as the HNL mass. As we will show, Λ in excess of 10 TeV and mixing angles below even type-I seesaw expectations can be probed in this setup.

The rest of this paper is organized as follows. In section 2, we introduce the model basics for HNLs including both N_R SMEFT and discussing briefly some ultraviolet (UV) complete models. In section 3, we describe in detail the simulation procedure and the analysis we perform for both ATLAS and far-detector experiments. Our numerical results are presented in section 4. Finally, in section 5, we summarize the work and provide an outlook. We added two appendices. In the first, we present the effects of a possible timing cut at ANUBIS on our analysis, while the second discusses the reinterpretation of a CMS search for HNLs [27] within our theoretical setup.

2 Effective field theory and heavy neutral leptons

In this section, we present some basic theoretical aspects of our setup. First, as a motivation, we briefly discuss different variants of electroweak seesaw mechanisms. We then turn to d = 6 NROs in " N_R SMEFT", i.e. the EFT of the SM extended by (three generations of) HNLs. Next, we briefly discuss some UV completions which can generate the d = 6operators in the effective theory. While we will present our numerical results only in terms of EFT parameters, understanding the UV models has been a necessity for our calculation, because of some limitation in MadGraph5 [91–93], as we will explain in section 3.

2.1 Heavy neutral leptons, neutrino mixing, and neutrino mass

Adding HNLs to the SM is usually motivated as an explanation for the observed (mostly) active neutrino masses. The simplest (and most well-known) model realization of this idea is the type-I seesaw mechanism [15–19]. In this case, the sterile neutrinos are Majorana particles. However, there are other realizations of the seesaw mechanism, such as the inverse [20] or linear seesaw [21, 22]. In these models, the heavy sterile neutrinos form quasi-Dirac pairs [94–96]. Since there are some interesting differences in our numerical results for Dirac and Majorana cases (see section 4), here we want to briefly discuss how either of the two possibilities can be realized in concrete models.

³The NRO's with a pair of HNLs can still induce HNL decays via suppression from the standard activeheavy neutrino mixing. We find that in general these contributions are negligible compared to the electroweak decays via the active-heavy neutrino mixing. Therefore, for the rest of this paper, we will ignore this possibility and write always that the HNL-pair NRO's can only induce the production but not the decay of the HNLs.

If we add to the SM particle content two sets of singlets, call them N_R and S_L , the most general mass matrix of the neutral fermions, in the basis (ν_L, N_R^c, S_L) ,⁴ can be written as:

$$\mathcal{M} = \begin{pmatrix} 0 & m_D^T & \epsilon^T \\ m_D & M'_M & M_R \\ \epsilon & M_R^T & \mu \end{pmatrix}.$$
 (2.1)

This setup contains a number of interesting limits. First of all, if $(M_R, M'_M) \ll \mu$ the fields S_L decouple, and we find an ordinary seesaw type-I with three heavy and three light states. Light and heavy neutrino masses as well as active-heavy mixing, in leading order in m_D/M_M , are given by:

$$m_{\nu} = -m_D^T \cdot M_M^{-1} \cdot m_D + \cdots, \qquad (2.2)$$

$$M_N = M_M + \cdots, \tag{2.3}$$

$$V = m_D^T \cdot M_M^{-1} + \cdots, \qquad (2.4)$$

where $M_M = M'_M - M_R \cdot \mu^{-1} \cdot M_R^{T.5}$ In this simplest possible setup we can assume M_M is diagonal, \hat{M}_M , without any loss of generality. All six neutral states are Majorana particles in seesaw type-I. m_{ν} is diagonalized by a (3,3) matrix U, which corresponds to the mixing matrix observed in neutrino oscillations. By V we denote the (3,3) matrix connecting the active and heavy states. Using eqs. (2.2) and (2.4), the mixing between the active and heavy sectors can be trivially estimated to be order of $V^2 \sim m_{\nu}/\hat{M}_M$. Note, however, that this estimate assumes that there are no cancellations among the different terms contributing to m_{ν} , and if this assumption is dropped, larger values of V^2 can be obtained.

In the limit $M'_M = \epsilon = 0$ and $\mu \ll M_R$ we find the inverse seesaw, while the case $M'_M = \mu = 0$ and $\epsilon \ll M_R$ corresponds to the linear seesaw. Consider, for example, the case of the inverse seesaw. Again, in leading order in m_D/M_R , light and heavy sectors mass matrices and active-heavy mixing are given as:

$$m_{\nu} = m_D^T \cdot (\hat{M}_R^T)^{-1} \cdot \mu \cdot \hat{M}_R^{-1} \cdot m_D , \qquad (2.5)$$

$$M_{\pm} = \left(\hat{M}_R + \left\{m_D \cdot m_D^T, \hat{M}_R^{-1}\right\}\right) \pm \frac{1}{2}\mu, \qquad (2.6)$$

$$V = m_D^T \cdot \hat{M}_R^{-1} \,. \tag{2.7}$$

Here, $\{a, b\}$ is the commutator of a, b, and the calculation is done in the basis where M_R is diagonal, \hat{M}_R . In this basis both, m_D and μ , can have off-diagonal elements in general. The essence of the inverse seesaw is that, since μ is small compared to M_R , V is actually expected to be *larger* than in the case of the standard type-I seesaw, as now we have $V^2 \sim m_{\nu}/\mu$. More important for us is that in the limit $\mu \to 0$, the three pairs of N_R and S_L form each a Dirac particle. Of course, strictly speaking, $\mu = 0$ is not possible

⁴Here $N_R^c \equiv C \overline{N_R}^T$ represents the charge conjugate of N_R , with C being the charge conjugation matrix. The number of singlets is, of course, arbitrary. For concreteness, here we consider the "symmetric" situation and add one flavour of N_R and S_L per SM generation of fermions. All submatrices are then (3,3) matrices. In the numerical part of the work we will consider only one generation, for simplicity.

⁵This setup [97, 98] is sometimes called "double seesaw" [99] in the literature.

for an inverse seesaw model with a consistent phenomenology, since light neutrino masses vanish in this limit. However, as was shown in ref. [100], as long as the mass splitting of the heavy states (proportional to μ) is smaller than their decay width, the heavy states are quasi-Dirac neutrinos. This implies that (i) they have only lepton-number-conserving decays, and (ii) their production cross section equals the one for Dirac neutrinos. Note that, while the formulas for neutrino mass and for the mass splitting of the heavy states are different, also in the linear seesaw the heavy neutrinos form quasi-Dirac neutrinos, so the phenomenology is qualitatively similar as for the inverse seesaw.

In our model implementations (to be detailed below), the calculation of production cross sections with MadGraph5 considers both possibilities: HNLs as Dirac or Majorana states. Parameter fits to neutrino data [12] (see also refs. [13, 14]) could be easily done for either case: for the type-I seesaw with the well-known Casas-Ibarra parametrization [101] and for more general cases with the results of refs. [102, 103]. However, since in our numerical scans we consider only one HNL within the experimentally accessible window, we will not fit neutrino oscillation data explicitly. Rather, we treat the elements of the active-heavy mixing matrix V as free parameters.

Concerning decays of HNLs to SM particles via mixing, these have been calculated several times in the literature. We will therefore not discuss the details here. In our numerical work we use the decay formulas of refs. [104, 105].

2.2 Non-renormalizable operators at d = 6 in N_R SMEFT

Adding $n_N = 3$ copies of HNLs to the SM allows new terms in the Lagrangian already at d = 3 level. Depending on whether the HNLs are Majorana or Dirac we can write down:

$$\mathcal{L}_M = -\frac{1}{2}\overline{N_R}M_M N_R^c + \text{h.c.} \qquad \text{Majorana}, \qquad (2.8)$$

$$\mathcal{L}_D = -\overline{N_R} M_R S_L + \text{h.c.} \qquad \text{Dirac.} \tag{2.9}$$

We use S_L here as the symbol for the left-handed (LH) partner of N_R , motivated by the inverse seesaw discussed above, i.e. the pair (S_L, N_R) forms a Dirac particle. We want to distinguish the LH and RH components of this particle, because in the following we will write down only NROs involving N_R . This way, the Dirac case of the NROs resembles more closely the Majorana case.⁶ At d = 4 one finds the standard Yukawa terms of the different seesaw realizations.

NROs in N_R SMEFT were studied previously in the literature at d = 5 [60, 61, 64], d = 6 [60, 63, 65], d = 7 [62, 106], and very recently at $d \leq 9$ [107]. A complete list of operators up to d = 7 can be found, e.g. in ref. [62]. As already mentioned in section 1, at the d = 5 level for Majorana N_R there are two new types of operators, in addition to the Weinberg operator [108].

⁶A complete EFT of the SM extended with a Dirac HNL would contain operators involving N_R and/or S_L . We would like to emphasise that in this work we assume the HNL itself to be either Dirac or Majorana in nature, whereas usually in the literature on the N_R SMEFT, the Dirac case corresponds to the situation where N_R is the RH counterpart of the SM LH neutrino ν_L , such that the pair (ν_L, N_R) forms a Dirac particle.

Name	Structure	$n_N = 1$	$n_N = 3$	Name	Structure (+ h.c.)	$n_N = 1$	$n_N = 3$
\mathcal{O}_{dN}	$\left(\overline{d_R}\gamma^{\mu}d_R\right)\left(\overline{N_R}\gamma_{\mu}N_R\right)$	9	81	\mathcal{O}_{duNe}	$\left(\overline{d_R}\gamma^{\mu}u_R\right)\left(\overline{N_R}\gamma_{\mu}e_R\right)$	54	162
\mathcal{O}_{uN}	$\left(\overline{u_R}\gamma^{\mu}u_R\right)\left(\overline{N_R}\gamma_{\mu}N_R\right)$	9	81	\mathcal{O}_{LNQd}	$\left(\overline{L}N_R\right)\epsilon\left(\overline{Q}d_R\right)$	54	162
\mathcal{O}_{QN}	$\left(\overline{Q}\gamma^{\mu}Q\right)\left(\overline{N_{R}}\gamma_{\mu}N_{R}\right)$	9	81	\mathcal{O}_{LdQN}	$\left(\overline{L}d_R\right)\epsilon\left(\overline{Q}N_R\right)$	54	162
\mathcal{O}_{eN}	$\left(\overline{e_R}\gamma^{\mu}e_R\right)\left(\overline{N_R}\gamma_{\mu}N_R\right)$	9	81	\mathcal{O}_{LNLe}	$\left(\overline{L}N_R\right)\epsilon\left(\overline{L}e_R\right)$	54	162
\mathcal{O}_{NN}	$\left(\overline{N_R}\gamma_\mu N_R\right)\left(\overline{N_R}\gamma_\mu N_R\right)$	1	36	\mathcal{O}_{QuNL}	$\left(\overline{Q}u_R ight)\left(\overline{N_R}L ight)$	54	162
\mathcal{O}_{LN}	$\left(\overline{L}\gamma^{\mu}L\right)\left(\overline{N_{R}}\gamma_{\mu}N_{R}\right)$	9	81	L			

Table 1. Lepton-number-conserving d = 6 four-fermion operators in N_R SMEFT, containing either two (left) or one (right) HNL(s), N_R . For each operator structure, we provide the number of independent real parameters for $n_N = 1$ and $n_N = 3$ generations of N_R . Note that operators \mathcal{O}_{LNQd} and \mathcal{O}_{LdQN} have the same particle content, but represent independent Lorentz structures.

At d = 6 level, one finds four-fermion operators and operators containing two fermions plus either derivatives, Higgses or field strength tensors, see refs. [60, 62]. The latter are not interesting to us here, since they are of minor importance for the production cross sections of N_R at the LHC. We therefore do not show these operators in table 1, where we list baryon and lepton number conserving d = 6 four-fermion operators, containing either one or two N_R . We give the particle contents of the operators, without specifying the family indices, which are in general four index tensors. For each operator structure, we provide the number of independent real parameters for $n_N = 1$ and $n_N = 3$ generations of N_R (and $n_f = 3$ generations of the SM fermions). We have checked these numbers using the Sym2Int package [109, 110]. Finally, ϵ stands for the totally antisymmetric tensor connecting SU(2)_L indices.

We note that for Majorana neutrinos there is also a lepton-number-violating operator involving four N_R , $\mathcal{O}_{N^cN} = \left(\overline{N_R^c}N_R\right)\left(\overline{N_R^c}N_R\right)$.⁷ Further, there are two types of operators which violate both, baryon number and lepton number. We do not use them, and thus, do not list them here.

Not all of the operators listed in table 1 are equally important for LHC phenomenology. From the six types of operators involving pairs of N_R , only the first three will significantly affect the production cross sections for N_R at the LHC.⁸ It is important to note that operators with pairs of N_R can not lead to decays of the lightest N_R . This has important consequences for phenomenology, since large production cross sections do not imply fast decay for the lightest HNL, if one considers only these operators.

Operators in the right part of table 1 contain only one N_R . They can lead to sizeable production cross sections for N_R too, but also mediate decays of (also the lightest) N_R to SM fermions at the same time. Thus, for these operators, cross sections and decay lengths are related, which leads to important upper limits on the cross sections, if we wish to study HNLs as long-lived particles.

⁷For $n_N = 1$ this operator vanishes identically, whereas for $n_N = 3$ it contains 12 real parameters.

⁸Operators \mathcal{O}_{eN} and \mathcal{O}_{LN} would be the equivalent for a lepton collider.

LQ state	$\mathrm{SU}(3)_C$	$\mathrm{SU}(2)_L$	$\mathrm{U}(1)_Y$	Coupling	Operator
S_d	3	1	-1/3	g_{dN}	\mathcal{O}_{dN}
S_u	3	1	2/3	g_{uN}	\mathcal{O}_{uN}
S_Q	3	2	1/6	g_{QN}	\mathcal{O}_{QN}

Table 2. Scalar LQs and the N_R pair operators they can generate in N_R SMEFT.

Thus, in this work we focus on the N_R pair operators with quarks. The corresponding d = 6 Lagrangian reads⁹

$$\mathcal{L}_{6} \supset \frac{1}{\Lambda^{2}} \left(c_{dN} \mathcal{O}_{dN} + c_{uN} \mathcal{O}_{uN} + c_{QN} \mathcal{O}_{QN} \right) = \frac{1}{\Lambda^{2}} \left(c_{dN}^{ijkl} \mathcal{O}_{dN}^{ijkl} + c_{uN}^{ijkl} \mathcal{O}_{uN}^{ijkl} + c_{QN}^{ijkl} \mathcal{O}_{QN}^{ijkl} \right),$$
(2.10)

where a sum over the flavour indices i, j = 1, 2, 3 of quarks and $k, l = 1, \ldots, n_N$ of HNLs is implied. In the numerical part of the work, for simplicity we consider only one generation of the HNLs and only the first generation of the quarks, and thus, simplify the notation to $c_{dN}^{11}, c_{uN}^{11}, c_{QN}^{11}$ and $\mathcal{O}_{dN}^{11}, \mathcal{O}_{uN}^{11}, \mathcal{O}_{QN}^{11}$, with "11" referring to the first quark generation.

2.3 Ultraviolet completions for d = 6 operators

The operators of the effective theory in table 1 can be generated in the UV by either a Z' or via leptoquarks (LQs). It is important to notice that no single BSM particle can generate all operators. Since we are mostly interested in studying the EFT limit, here we will only discuss the Z' option and three particular scalar LQs. For a complete list of all possible LQ states for generating d = 6 four-fermion operators see ref. [79].

Let us start with the LQ case, see table 2. These three LQs have been chosen, since they can generate the three different N_R pair operators with quarks in the left part of table 1. Table 2 gives the naming convention for the LQs and their quantum numbers under the SM gauge group in the order $SU(3)_C \times SU(2)_L \times U(1)_Y$, and indicates which N_R pair operator is generated by each of these states in the EFT.

The different LQs can have the following Yukawa interactions:

$$\mathcal{L}_{S_Q} = g_{QN} \overline{Q} N_R S_Q + g_{dL} \overline{d_R} L \epsilon S_Q + \text{h.c.}, \qquad (2.11)$$

$$\mathcal{L}_{S_u} = g_{uN} \overline{u_R} N_R^c S_u + \text{h.c.} , \qquad (2.12)$$

$$\mathcal{L}_{S_d} = g_{dN} \overline{d_R} N_R^c S_d + g_{ue} \overline{u_R} e_R^c S_d + g_{QL} \overline{Q} \epsilon L^c S_d + \text{h.c.}$$
(2.13)

Here, we have not written down couplings of the LQs to quark pairs, since these would lead to baryon-number-violating processes, if they were present at the same time as the terms in eqs. (2.11)-(2.13). We note that all the couplings are matrices in flavour space.

The first terms in each line of these equations will generate the N_R pair operators, while the simultaneous presence of two (or more) terms in each line will generate single N_R operators in the EFT. For example, \mathcal{L}_{S_Q} generates \mathcal{O}_{QN} with the matching condition $c_{QN}/\Lambda^2 = g_{QN}^2/(2m_{S_Q}^2)$, where again we have suppressed flavour indices; the factor of 2

⁹The operators are independent, so Λ can be different for each operator. We use a common Λ here, to simplify the discussion.

arises from a Fierz identity. It also generates \mathcal{O}_{LdQN} with $c_{LdQN}/\Lambda^2 = g_{QN}g_{dL}/m_{S_Q}^2$. Since these two operators depend on different combinations of couplings in the LQ model, it is clear that we can treat them as independent operators. Similar comments apply to S_d . Interestingly, S_u can generate only a N_R pair operator \mathcal{O}_{uN} .

The N_R pair operators of interest can also be generated by integrating out a heavy Z' boson. Here, we do not specify a concrete type of Z', but rather treat it as a massive vector boson with the following interaction Lagrangian:

$$\mathcal{L}_{Z'} = g'_N \overline{N_R} \gamma^{\mu} N_R Z'_{\mu} + g'_d \overline{d_R} \gamma^{\mu} d_R Z'_{\mu} + g'_u \overline{u_R} \gamma^{\mu} u_R Z'_{\mu} + g'_Q \overline{Q} \gamma^{\mu} Q Z'_{\mu}.$$
(2.14)

Switching on pairs of couplings (g'_N, g'_d) , (g'_N, g'_u) or (g'_N, g'_Q) , one generates \mathcal{O}_{dN} , \mathcal{O}_{uN} or \mathcal{O}_{QN} , respectively, with the matching condition $c_{qN}/\Lambda^2 = g'_q g'_N/m_{Z'}^2$, where q = d, u, Q.

Let us note that in this scenario, the pair production of N_R would proceed via *s*-channel diagrams with a resonance enhancement for $m_{Z'} = 2m_N$. Thus, for the EFT description to be valid, $m_{Z'}$ should be significantly larger than $2m_N$, contrary to the LQ case, where the N_R production occurs via *t*-channel diagrams.

3 Simulations

3.1 Model implementations

In order to estimate the sensitivity reach of the various experiments considered in this work, we make use of Monte-Carlo (MC) techniques to perform numerical simulations. The first step, common to all experiments, is the implementation of the different model setups in MadGraph5 [91-93]. We built our models in FeynRules [111, 112], which generates UFO files [113] as output, which we then couple to MadGraph5. MadGraph5 outputs LHE event files, which will be further processed in different ways for ATLAS and the far detectors. These steps will thus be explained separately in the following subsections.

We note that the FeynRules model data base already contains two independent HNL implementations [114, 115]. However, neither of these contains NROs. To include the operators of table 1, we have therefore written our own model files, which are roughly based on the original HNL model implementation of ref. [114].

The implementation including NROs is valid, strictly speaking, only for Dirac neutrinos since, as mentioned in its manual [93], MadGraph5 can not handle Majorana fermions in operators with more than two fermions. This problem can be circumvented by implementing some particular renormalizable SM extension, which includes the necessary scalar (or vector) fields, that will generate the operators under consideration in the infrared. As discussed in section 2, the simplest model to generate the operators in table 1 is adding three different scalar LQs to the HNL extended SM.

We have written two of these model files, one for Dirac and one for Majorana HNLs.¹⁰ We have checked that for Dirac neutrinos the EFT model file containing NROs and the

¹⁰For cross-checking the reliability of our **FeynRules** implementations, we have implemented the HNL+LQ models again in **SARAH** [116, 117]. **SARAH** can not handle NROs directly either, but we checked that cross section calculations, using the **SARAH** generated UFOs, agree with the **FeynRules** implementations of the HNL+LQ models.

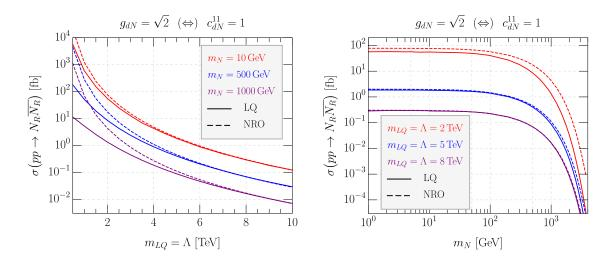


Figure 1. Cross sections for pair production of HNLs N_R via \mathcal{O}_{dN} as function of $m_{LQ} = \Lambda$ (left) and m_N (right). The plots compare the calculation using $c_{dN}^{11} = 1$ ($c_{dN}^{ij} = 0$ for $(i, j) \neq (1, 1)$) with the cross sections of a LQ model (for S_d with the first generation $g_{dN} = \sqrt{2}$). The factor $\sqrt{2}$ is due to the matching of the two models via a Fierz transformation. The plots are valid for Dirac HNLs.

HNL+LQ implementation give the same cross sections in the appropriate limits. This is shown in figure 1, where we compare cross sections for HNL pair production calculated in EFT with those calculated in a model with a scalar leptoquark, S_d . This example calculation chooses only the first generation couplings non-zero. We have repeated this check for other generation indices. As can be seen, the two calculations agree very well in the limit of large $\Lambda = m_{LQ}$ and small HNL masses. The differences between the two calculations can be sizeable, once m_N approaches m_{LQ} , as expected.¹¹ Since in the EFT total cross sections scale simply as Λ^{-4} , one can calculate LHE event files for large values of Λ (or large values of m_{LQ}) and scale the total event number to the desired value of Λ to be simulated. Note that this interchangeability is a necessary condition for us, in order to be able to apply our Majorana HNL+LQ implementation to a simulation of Majorana HNLs in EFT, where, by setting the leptoquark masses to 10 TeV in our numerical simulation, the HNL+LQ model is effectively reduced to the EFT.

In figure 2, we compare cross sections for pair production of HNLs for Dirac and Majorana cases. The calculation is done with the HNL+LQ implementation and again with non-zero coupling to the first generation quarks only. For small HNL masses, the two calculations coincide. However, for m_N larger than about 100 GeV numerically important differences show up. In order to understand this behaviour, we have calculated analytically the cross section for $\overline{d_R}d_R \rightarrow N_R N_R$. The results for Dirac and Majorana HNLs are given by

$$\sigma_D(\overline{d_R}d_R \to \overline{N_R}N_R) = \frac{c_{dN}^2}{192\pi\Lambda^4} s \sqrt{1 - \frac{4m_N^2}{s} \left[1 + \frac{1}{3}\left(1 - \frac{4m_N^2}{s}\right)\right]},\tag{3.1}$$

$$\sigma_M(\overline{d_R}d_R \to N_R N_R) = \frac{c_{dN}^2}{144\pi\Lambda^4} s \left(1 - \frac{4m_N^2}{s}\right)^{3/2},\tag{3.2}$$

¹¹We mention in passing, that we also implemented a Z' model. However, Z' exchange proceeds at the LHC in s-channel diagrams, while scalar LQs give t-channel diagrams. Thus, the EFT limit is only reached for values of $m_{Z'}$ larger than (roughly) 10 TeV.

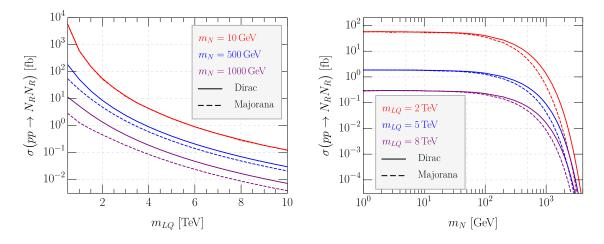


Figure 2. Cross sections for pair production of HNLs N_R as function of m_{LQ} (left) and m_N (right). The plots compare the calculation for HNLs which are Dirac particles to the one for Majorana HNLs. Only $g_{dN} = \sqrt{2}$ for first generation was chosen to be non-zero in this example. Majorana N_R cross sections are suppressed for $m_N \gtrsim 100$ GeV, see discussion.

respectively. From eq. (3.2) one can see directly the suppression of the cross section at the larger values of m_N in the Majorana case. We traced the origin of this difference to the fact that in the Majorana case the two final state N_R are interchangeable, leading to twice the number of diagrams than for the Dirac case. At larger m_N , the destructive interference effect becomes more important. Equations (3.1) and (3.2) apply to partons. We have checked, however, that they agree with the numerical result by MadGraph, once the PDFs are switched off in MadGraph. The suppression of the cross sections at larger m_N for Majorana neutrinos will lead to a reduced sensitivity, when comparing the results for Majorana and Dirac cases, see section 4.

We have also checked cross section calculations for different choices of operators. Figure 3 shows some examples. Since the LHC collides protons, one finds in general the cross section triggered by \mathcal{O}_{QN} to be larger than that induced by \mathcal{O}_{uN} , that in turn is larger than the one for \mathcal{O}_{dN} , as expected. In addition, we have calculated cross sections with all three N_R pair operators switched on at the same time. Figure 3 shows an example with all couplings to N_R set to one. This choice produces the largest cross section possible and thus represents the most optimistic assumption possible, as far as sensitivity is concerned. Typically, this choice leads to cross sections larger than the choice of only \mathcal{O}_{dN} , with $c_{dN}^{11} = 1$, by a factor of four or so. These two cases therefore span the "smallest" and the largest cross sections possible in our setup.¹²

3.2 ATLAS

For the ATLAS experiment, our analysis will focus on the HNLs decaying to e_{jj} . To enforce the HNL decays into e_{jj} and to ensure numerical stability for very small decay

 $^{^{12}}$ Of course, this statement is for fixed Λ and coefficients. One can always obtain smaller cross sections by choosing arbitrarily small coefficients. On the other hand, one can not choose arbitrarily large coefficients, since UV completions would then necessarily be non-perturbative.

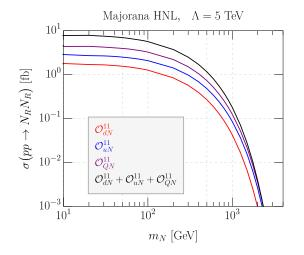


Figure 3. Cross sections for pair production of HNLs N_R as function of m_N . The plot compares different operators. For the single-operator calculation, only one coefficient has been chosen nonzero. For the three-operator calculation all c_{qN}^{11} with q = d, u, Q, are set to one simultaneously. This example is for a scale of $\Lambda = 5$ TeV.

width computation, we process the LHE file generated by MadGraph5 for the HNL decay in MadSpin [118]. The decayed LHE event files are then read by Pythia8 [119], which performs showering and hadronization. The displaced decay positions of N_R into ejj can be extracted from the properly simulated input LHE files.

We generate 100 thousand events at each grid point in a two-dimensional scan in the m_N - $|V_{eN}|^2$ plane, for which we consider 56 values of m_N from 5 GeV up to 6 TeV, and 175 values of $|V_{eN}|^2$ from 10^{-27} to 8×10^{-3} , both in logarithmic steps.

Event selection is then performed at the Pythia-event level, with a customized detector simulation to quantify the detector response to the physical objects of interest. Our displaced search design is inspired by the ATLAS inner tracker displaced-vertex (DV) search in ref. [120], for the "DV + electron" channel. In this experimental search channel, photon triggers are used for final states involving displaced electrons. As these triggers have no cuts nor vetoes on tracks in the inner detector, displaced electrons can be found within these data sets. An electron candidate with $p_T > 120$ GeV is required to have triggered the event in this channel [120].¹³ A similar search was proposed for displaced HNLs from Z' decays in ref. [57].

Our event selection starts by identifying electrons with $|\eta| < 2.47$ and $p_T > 120$ GeV. A flat efficiency of 70% is assigned for electron identification. We then select events containing *at least one* reconstructed DV. For this reconstruction, we identify the N_R displaced position at the truth-level and apply parameterized detection efficiencies as a function of DV invariant mass and number of tracks, as provided in the auxiliary material of the ATLAS

 $^{^{13}}$ As the ATLAS "DV + electron" analysis — as well as our displaced signal — does not possess a prompt isolated lepton, experimental triggers face the challenge to perform dedicated reconstruction techniques in order to enhance sensitivity to such LLP decay topologies.

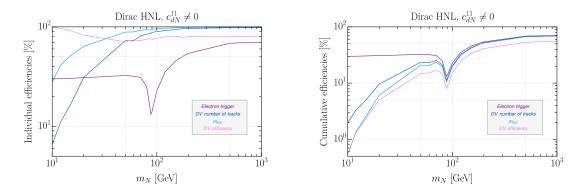


Figure 4. ATLAS selection efficiencies as a function of the mass of a Dirac HNL, excluding the requirement of the DV fiducial volume. Here as a sample scenario, only one single operator \mathcal{O}_{dN}^{11} is switched on. The left (right) panel is for individual (cumulative) cut efficiencies. In the right plot, each line is for the cumulative efficiency assuming the given cut as well as the previous cut(s) if any.

13 TeV search in ref. [121].¹⁴ A reconstructed DV must lie within the acceptance of the ATLAS inner tracker. This means selecting displaced vertices with transverse position, $r_{\rm DV}$, to be within 4 mm $< r_{\rm DV} < 300$ mm and longitudinal position, $z_{\rm DV}$, to be $|z_{\rm DV}| < 300$ mm.

We require a displaced vertex to be made from at least four charged particle tracks. Each track coming from the DV is required to have $p_T > 1$ GeV and to be displaced. The latter is ensured by requiring $|d_0| > 2$ mm, with $d_0 = r \cdot \Delta \phi$ defined as the approximate transverse impact parameter, with r corresponding to the transverse distance of the track from the interaction point (IP) and $\Delta \phi$ being the azimuthal angle between the track and direction of the long-lived N_R .

One of these displaced tracks must correspond to the electron that passed the trigger. As our electrons are reconstructed without an isolation requirement, we can match the truth-level index of the electron track with one of the displaced tracks.

The invariant mass of the DV, $m_{\rm DV}$, can then be reconstructed from the above selected tracks, and it assumes all the reconstructed tracks have the mass of a pion. The additional requirement of $m_{\rm DV} \ge 5 \,\text{GeV}$ is imposed in order to eliminate SM background from *B*-mesons. This last cut, together with the requirement of a large track multiplicity from the DV, defines a region where the signal is expected to be found free of backgrounds [120, 121].¹⁵

In figure 4, we show in two plots the individual and cumulative selection efficiencies of each cut for m_N between 10 and 1000 GeV, for a Dirac HNL in a scenario with only the \mathcal{O}_{dN}^{11} operator switched on. We have excluded the selection effect of the fiducial volume for these efficiencies, rendering the latter independent of the active-heavy mixing which has no impact on the other cuts than the DV fiducial volume one. We find a dip in the electron

 $^{^{14}}$ For the purpose of our estimations in section 4, we assume these efficiencies remain the same at 14 TeV.

¹⁵Instrumental backgrounds to this search (which are very hard to simulate outside the experimental collaborations) can arise from a LLP track that interacts with the detector material and forms a fake DV. A material veto is included in the DV efficiencies we use [121]. Random track crossings can also form fake DVs [120, 121].

trigger efficiency at $m_N \sim m_W$, where the transition between two-body and three-body decays into an on-shell and off-shell W-boson, respectively, takes place. The individual efficiencies of requirements on the number of tracks associated to the DV and on the DV invariant mass improve with increasing HNL mass, as expected. The parameterized DV efficiency cut in general passes most of the events for the shown mass range. As a result of these individual selections, the cumulative efficiencies tend to be enhanced for larger m_N , except for the drop around the W-boson mass. Moreover, the $m_{\rm DV} \geq 5$ GeV event requirement determines the lower mass reach.

The total number of signal events at the ATLAS is calculated with the following expression:

$$N_{\text{sig.}}^{\text{ATLAS}} = \sigma \cdot \mathcal{L} \cdot \text{Br} \left(N_R \to ejj \right) \cdot 2 \cdot \epsilon , \qquad (3.3)$$

where ϵ labels the efficiency of event selections including the ATLAS detector geometries, which depends on both the HNL mass and proper lifetime. Also, the cross section σ is a function of m_N and the Wilson coefficients of the operators switched on, and $Br(N_R \to ejj)$ depends on m_N only. This efficiency includes detector acceptance and corresponds to the efficiency for reconstructing one displaced vertex in an event after all the selections (whereas the efficiencies shown in figure 4 do not include the detector acceptance, i.e., equivalently, the fiducial volume requirement). Note that the factor of 2 arises from the fact that we simply require either of the two N_R 's in each event to decay to ejj with a displacement while disregarding how the other HNL decays.

Under the zero background assumption, 95% C.L. exclusion limits can be derived by requiring three signal events. These limits are provided and discussed in section 4. We note that constraints on mixing in the muon sector could also be obtained if the HNL decays to μjj . In this case, as the lepton coming from the DV is a muon, muon triggers can be used to efficiently record events, and we would expect similar exclusion reach for the muon case¹⁶ (see for instance ref. [57]). For mixing in the tau sector, we expect the sensitivity reach to be less powerful as a result of worse efficiencies and experimental difficulties in reconstructing (displaced) tau leptons.

3.3 Far detectors

Besides the default local experiments such as ATLAS and CMS, in recent years a series of far-detector (FD) experiments have been proposed with a distance of about 5–500 meters from the various IPs at the LHC: ANUBIS,¹⁷ AL3X, CODEX-b, FASER and FASER2, MoEDAL-MAPP1 and MAPP2, and MATHUSLA. In particular, MoEDAL-MAPP1 and FASER have been approved. These experiments are supposed to be shielded from the associated IP by rock, lead, or other material, removing the SM background events effectively. The other background sources include cosmic rays (especially for the on-the-ground experiment MATHUSLA), which can be eliminated by directional cuts. Consequently, in almost all the cases, essentially zero background can be assumed, and correspondingly

¹⁶This is the case, provided there are no explicit requirements that would veto displaced activity to the muon track identified in the inner tracker [120, 122].

¹⁷A brief discussion concerning a potential timing cut at ANUBIS is given in appendix A.

the 95% C.L. exclusion limits can be derived by requiring three signal events. It is also worth mentioning that these experiments are proposed to be operated in different phases of the (HL-)LHC and IPs, and so the projected integrated luminosities vary. For instance, MAPP1 is to receive $30 \,\mathrm{fb}^{-1}$ of integrated luminosity while FASER2 about 3 ab^{-1} .

The treatment of the sensitivity estimate at the far-detector experiments is somewhat different from that for the ATLAS experiment. In contrast to the ATLAS simulation, the decay of the HNLs is not simulated in this case. With MadGraph5 we generate 10 million events for 81 mass values from 0.1 GeV to 6 TeV in logarithmic steps. The LHE event files are fed into Pythia8 which simply includes the effect of initial state radiation and final state radiation. For 175 values of the mixing angle squared, $|V_{eN}|^2$, from 10^{-27} to 8×10^{-3} we then compute the decay probability of each simulated HNL in the fiducial volume (f.v.) of each far-detector experiment with the formulas below:

$$N_{\text{sig.}}^{\text{FD}} = 2 \cdot \sigma \cdot \mathcal{L} \cdot \langle P[N_R \text{ decay in f.v.}] \rangle \cdot \text{Br}(N_R \to \text{vis.}), \qquad (3.4)$$

$$\langle P[N_R \text{ decay in f.v.}] \rangle = \frac{1}{2k} \sum_{i=1}^{2k} P[N_R^i \text{ decay in f.v.}], \qquad (3.5)$$

where $\langle P[N_R \text{ decay in f.v.}] \rangle$ denotes the average decay probability of all the simulated HNLs (2 in each event) inside the fiducial volume of a far detector, $k = 10^7$ is the total number of the simulated events, and $\text{Br}(N_R \to \text{vis.})$ labels the HNL decay branching ratio into visible states, meaning all or some of the decay products are electrically charged (here we only consider the tri-neutrino final state to be invisible). $P[N_R^i \text{ decay in f.v.}]$ is the individual decay probability of the *i*th simulated N_R , and it is computed with the help of the exponential decay distribution, kinematics (boost factor and traveling direction of the HNL), and the proper decay length $c\tau$ of the HNL. These expressions have to be calculated for each experiment with the corresponding cuts on the polar and azimuthal angles, as each of them is to be placed at a different location and thus has a different geometrical acceptance. Essentially $P[N_R^i \text{ decay in f.v.}]$ is calculated with the following formula:

$$P[N_R^i \text{ decay in f.v.}] = e^{-L_1/\lambda^i} \cdot \left(1 - e^{-L_2/\lambda^i}\right), \qquad (3.6)$$

where L_1 is the distance from the IP to the point where the long-lived HNL reaches the detector, L_2 the distance the HNL travels through the internal space of the detector given its direction if it does not decay before leaving the detector chamber, and λ^i is the decay length of the *i*th simulated HNL in the lab frame. $P[N_R^i \text{ decay in f.v.}] = 0$, of course, if N_R^i would miss the detector volume. We emphasize that here, eq. (3.6) is given only in order to showcase the essence of the computation of decay probabilities of the long-lived HNLs in a far detector. Of course, the far detectors considered in this work are proposed with various and even quite complicated geometries and relative positions from their respective IPs, for which one cannot directly apply eq. (3.6). When we conduct the numerical simulation, we use more sophisticated and accurate formulas. We refer the reader to ref. [53] and the references therein, for a summary of these far-detector experiments and the explicit expressions for the computation of $P[N_R^i \text{ decay in f.v.}]$.

4 Results

Based on the computation procedure as described in section 3, we have estimated the 95% exclusion limits under zero background assumption (we will refer to them as "experimental sensitivities") on the effective operators containing two HNLs and two quarks \mathcal{O}_{dN} , \mathcal{O}_{uN} and \mathcal{O}_{QN} , for both ATLAS and future far detectors. For this purpose, we have treated the mixing with the active neutrinos $|V_{\alpha N}|^2$ with $\alpha = e, \mu, \tau$, the HNL mass m_N , and the operator coefficients $c_{\mathcal{O}}/\Lambda^2$ as independent parameters. For simplicity, we consider the case of $n_N = 1$ generation of HNLs and focus on their mixing with the active neutrinos in the electron sector only, i.e., $V_{\alpha N} = V_{eN}$.

In the theoretical framework considered in this paper, the HNL production at the LHC may occur either via the effective operators with a pair of HNLs or the mixing with the electron neutrinos (mediated by W and Z bosons). However, the decay of the HNLs can only proceed via the standard active-heavy mixing, since the HNL-pair EFT operators cannot induce the lightest HNL to decay. The HNLs can thus undergo either two-body or three-body (leptonic or semi-leptonic) decays, depending on their mass.

In figure 5, we show the estimated experimental sensitivities at the 14 TeV LHC to a long-lived Majorana HNL, in the plane $|V_{eN}|^2$ versus m_N . For our analysis we have considered different choices of operators. In the left panel, we focus on one single operator, \mathcal{O}_{dN} , choosing only the coupling with down quarks, c_{dN}^{11} , to be non-zero. In the right panel, we switch on all the three types of operators \mathcal{O}_{dN} , \mathcal{O}_{uN} and \mathcal{O}_{QN} , taking the same value for all the couplings of the first quark-generation combination, $c_{dN}^{11} = c_{uN}^{11} = c_{QN}^{11}$. These two choices lead to respectively the smallest and largest possible cross sections¹⁸ for the HNL pair production at the LHC, and thus cover the most conservative and the most optimistic scenarios. For $m_N \lesssim 5 \,\text{GeV}$, the HNLs are produced dominantly by B- and D-mesons decays. These decays can proceed via mixing with active neutrinos as well as through d = 6 interactions. A detailed study of the interplay between the minimal scenario and the effective operators containing one N_R has been performed in ref. [53]. Inclusion of the N_R pair operators in the meson decay rates goes beyond the scope of the present work and is to be performed elsewhere. Since we focus in our current numerical study on coefficients for quarks of the first generation only, we believe our figures will be affected by this approximation only in a minor way. Therefore, the inclusion of effective operators does not affect the LHC sensitivities to $|V_{eN}|^2$ and in the region $m_N \leq 5 \,\text{GeV}$, we simply reproduce the results previously derived in the literature [49–53].

For $m_N \gtrsim 5$ GeV, the HNL production is dominated by the effective operators. In this case, the mixing is only important for the HNL decays (but not for their production), and as a result, the sensitivity to the mixing grows substantially because of the much enhanced production rates of the HNLs. When the mixing and mass lead to a boosted decay length that falls well into the sensitive range of a detector, a large acceptance rate is expected. For larger m_N , only a smaller mixing angle can roughly correspond to a fixed acceptance rate. As we can see in figure 5, for operator coefficients $c_O/\Lambda^2 = 1/(2 \text{ TeV})^2$, the experiment MATHUSLA, for an integrated luminosity of 3 ab⁻¹, can reach values of the mixing down to

 $^{^{18}\}mathrm{See}$ the comment in footnote 12.

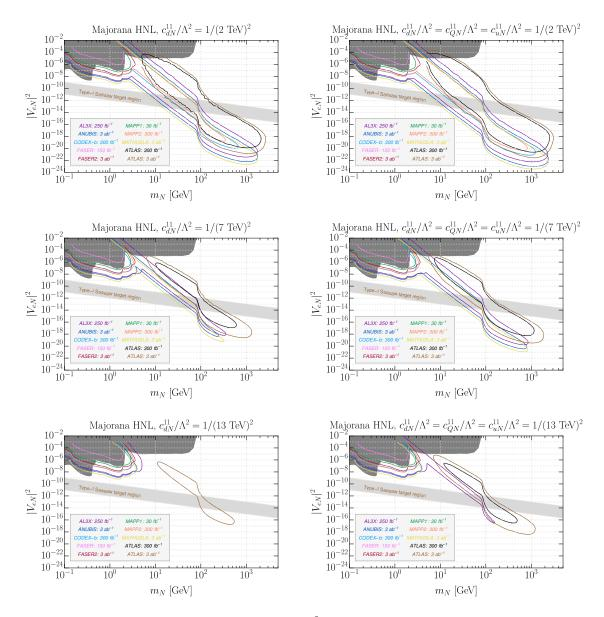


Figure 5. Experimental sensitivity reach on $|V_{eN}|^2$ as a function of m_N for Majorana HNLs. The left panel contains results for one single operator \mathcal{O}_{dN} only. The plots on the right are for the case where all the three types of effective operators are switched on simultaneously. The values of the respective operator coefficients are fixed to $c_{\mathcal{O}}/\Lambda^2 = 1/(2 \text{ TeV})^2$, $1/(7 \text{ TeV})^2$ and $1/(13 \text{ TeV})^2$. The dark gray region has been excluded by various experiments including searches from CHARM [23], PS191 [24], JINR [25], and DELPHI [26], and the light gray band corresponds to the parameter space with the type-I seesaw relation assumed for active neutrino masses between 10^{-3} and 10^{-1} eV.

 $|V_{eN}|^2 \sim 2 \times 10^{-23}$ for the single operator \mathcal{O}_{dN} and $|V_{eN}|^2 \sim 3 \times 10^{-24}$ for the most optimistic scenario in which all the three operators $\mathcal{O}_{dN}, \mathcal{O}_{uN}, \mathcal{O}_{QN}$ are simultaneously switched on. The MATHUSLA experimental sensitivity also extends considerably for the HNL mass reaching up to $m_N \sim 1.8$ (2.3) TeV for the most conservative (optimistic) choice of effective operators. Such a large mass reach is essentially allowed because the HNLs are produced from direct parton collisions of the center-of-mass energy 14 TeV. Similar limits can be set by ANUBIS for the same integrated luminosity and around one order of magnitude smaller by AL3X for an integrated luminosity of $250 \,\mathrm{fb}^{-1}$. ATLAS, on the other hand, can reach mixing limits down to $|V_{eN}|^2 \sim 10^{-21} (2.6 \times 10^{-22})$ and masses up to $m_N \sim 2.6 (3)$ TeV, for an integrated luminosity of 3 ab^{-1} , for the most conservative (optimistic) scenario. Its lower mass reach is at about 5 GeV, which is due to the $m_{\rm DV} > 5$ GeV event selection we apply. ATLAS has a sensitivity on the mixing $|V_{eN}|^2$ worse than MATHUSLA by almost two orders of magnitude, but it can reach larger masses of the HNL. This is mainly due to the distance at which MATHUSLA is planned to be located ($\sim 100 \,\mathrm{m}$ from the interaction point) which makes it sensitive to higher values of the lifetime, and in turn to smaller mixing $|V_{eN}|^2$ and masses m_N . As we can see, with the inclusion of the effective operators, these experiments can reach limits on the mixing $|V_{eN}|^2$ several orders of magnitude better than the current experimental bounds, represented here with a dark gray area at the top of each plot in figure 5.

Figure 5 also shows in each plot a light gray band labeled "Type-I Seesaw target region" corresponding to the values of the mixing $|V_{eN}|^2$ and mass m_N that lead to m_{ν} between 10^{-3} and 10^{-1} eV. For $c_{\mathcal{O}}/\Lambda^2 = 1/(2 \text{ TeV})^2$ this region can be accessed by MATHUSLA and ANUBIS for HNL masses $5 \leq m_N \leq 100 \text{ GeV}$, and by AL3X for masses of $10 \leq m_N \leq$ 120 GeV. ATLAS, on the other hand, can cover the gray band for HNL masses around $15 \lesssim$ $m_N \lesssim 700 \,\text{GeV}$ when we work with one single operator \mathcal{O}_{dN} and $14 \lesssim m_N \lesssim 1000 \,\text{GeV}$ when we simultaneously switch on the three types of operators. For $c_{\mathcal{O}}/\Lambda^2 = 1/(7 \text{ TeV})^2$ this region can be accessed by MATHUSLA and ANUBIS for HNL masses $16 \lesssim m_N \lesssim 90 \,\text{GeV}$, while AL3X can do so for masses of $\lesssim m_N \lesssim 120$ GeV, and ATLAS for $30 \lesssim m_N \lesssim 500$ GeV. For $c_{\mathcal{O}}/\Lambda^2 = 1/(13 \text{ TeV})^2$ only ATLAS with 3 ab^{-1} integrated luminosity can be sensitive to this region for $80 \leq m_N \leq 300 \,\text{GeV}$ when we work with one single operator \mathcal{O}_{dN} , in virtue of its larger geometrical acceptance. When we simultaneously switch on all the three types of operators AL3X can cover the band for $35 \lesssim m_N \lesssim 90$ GeV, while ATLAS can do so for $50 \leq m_N \leq 400 \,\text{GeV}$. Thus, the inclusion of the effective operators has a great impact on the experimental sensitivity reach to the values of mixing $|V_{eN}|^2$ and mass m_N required by the type-I seesaw mechanism to explain the neutrino masses. The future far detectors and ATLAS are complementary to each other in this regard.

Figure 6 shows the estimated experimental sensitivities of both ATLAS and future far detectors in the $|V_{eN}|^2$ versus m_N plane, for one single effective operator \mathcal{O}_{uN} . We switch on here only the coupling with the up quark, c_{uN}^{11} . The left (right) plots are for a Dirac (Majorana) HNL,¹⁹ for $c_{uN}^{11}/\Lambda^2 = 1/(2 \text{ TeV})^2$. As expected in this case, the limits are slightly better than those for \mathcal{O}_{dN} (the upper left plot of figure 5) and slightly worse than

¹⁹For Dirac HNLs with mass below about 5 GeV, the limits are recast from the Majorana ones that exist in the literature [49–53], by multiplying $|V_{eN}|^2$ with $\sqrt{2}$.

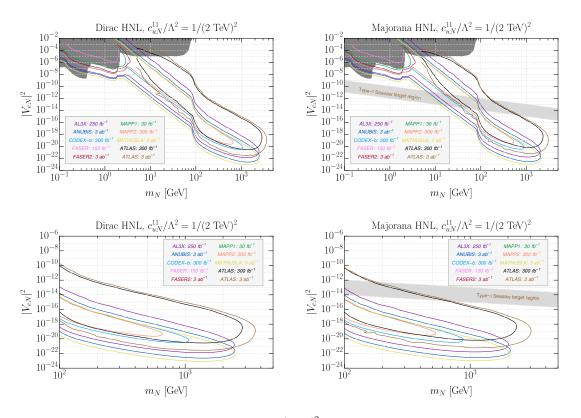


Figure 6. Experimental sensitivity reach for $|V_{eN}|^2$ as a function of m_N . The plots consider one single operator \mathcal{O}_{uN} only. The values of the operator coefficient is fixed to $c_{uN}^{11}/\Lambda^2 = 1/(2 \text{ TeV})^2$. Limits have been obtained for Dirac (left) and Majorana (right) HNLs. The plots in the bottom row zoom in to the HNL masses larger than 100 GeV.

the limits shown in the upper right plot of figure 5 (where all three operators for the first quark generation are switched on). The lower row of figure 6 contains plots which are the zoomed-in version of those in the upper row, focusing on the large-mass regime. As we can see, the range of experimental sensitivity on the HNL mass m_N is larger for the Dirac case than for the Majorana one. For instance, the mass reach of MATHUSLA, ANUBIS, and AL3X is at about 2.4 TeV for Dirac HNLs, compared to 2.0 TeV for Majorana HNLs. ATLAS, on the other hand, for an integrated luminosity of 3 ab⁻¹, can be sensitive up to masses of $m_N \sim 3.0$ (3.6) TeV for a Majorana (Dirac) HNL. This difference in the mass reach between Dirac and Majorana HNL scenarios is due to the different HNL pair production cross sections in the two cases. In particular, this difference is more perceptible for larger m_N (cf. eqs. (3.1) and (3.2), figure 2 and the related discussion in section 3.1).

Overall, the shape of the main results shown in figures 5 and 6 can be qualitatively understood as the final efficiency being bounded by the cases when the HNLs are decaying either too promptly (the upper right corner) or too far away (the lower left corner), both outside the detectors' acceptance. In addition, the upper mass reach is limited by the production cross sections.

We would like to note that Big Bang Nucleosynthesis can place further constraints on the active-heavy mixing angle in the low mass region $m_N \leq 2 \text{ GeV}$ (see, e.g., refs. [123–125]).

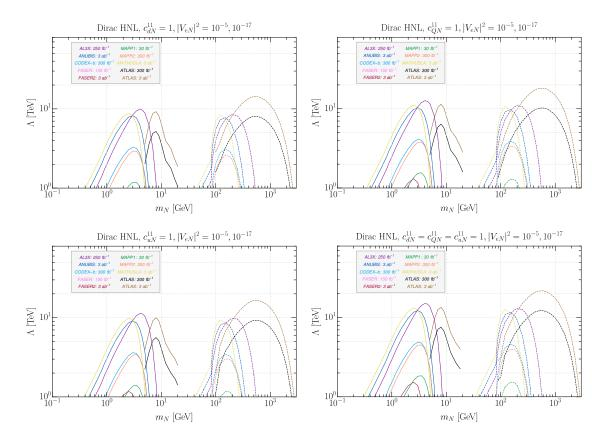


Figure 7. Experimental sensitivity reach on the new physics scale Λ as a function of m_N for Dirac HNLs. The values of the mixing with the active neutrinos have been fixed to $|V_{eN}|^2 = 10^{-5}$ (solid lines) and 10^{-17} (dashed lines). The four plots correspond to 4 different scenarios.

However, these constraints rely on the evolution of HNLs in the early Universe, discussion of which goes beyond the scope of our work. Thus, we remain agnostic about them and do not show the corresponding excluded regions in our figures.

Finally, figure 7 depicts our limits in the plane Λ versus m_N for a Dirac HNL for all four scenarios of types of EFT operators we consider. The values of the mixing with the active neutrinos are fixed to be $|V_{eN}|^2 = 10^{-5}$ or 10^{-17} . (For values between these extremes, intermediate values of m_N will be tested.) In these four plots, we fix respectively $c_{dN}^{11} = 1$, $c_{QN}^{11} = 1$, or $c_{dN}^{11} = c_{QN}^{11} = c_{uN}^{11} = 1$. In general, these plots show that FD experiments MATHUSLA, ANUBIS, and AL3X, may probe the new physics scale up to $\Lambda \leq 8-15$ TeV, depending on the effective operator scenario we considered. ATLAS, on the other hand, can probe new physics scale up to $\Lambda \leq 22$ TeV when we simultaneously switch on the three types of effective operators, and up to $\Lambda \leq 15$ TeV, when we consider the most conservative scenario with one single effective operator \mathcal{O}_{dN} . Assuming unit Yukawa couplings, our projected limits can be translated to bounds on the LQ masses of about 5 - 16 TeV. The bounds on Λ in the Majorana case are similar.

Currently the LHC could potentially reach values of $\Lambda \approx 3$ TeV when reinterpreting 13 TeV prompt searches. For a reinterpretation of the prompt same-sign dilepton search performed by CMS in ref. [27], see appendix B.

5 Summary

In this work, we have studied the phenomenology of heavy neutral leptons (HNLs) as longlived particles (LLPs) in the framework of an effective field theory (EFT). Concretely, we have studied the effects of d = 6 four-fermion operators with a pair of HNLs and a pair of quarks in the EFT of a SM extension with HNLs as "right-handed neutrinos", N_R SMEFT. We considered three different types of these operators and have studied scenarios with only one or all of them being present at the same time. While quantitatively the results depend on the assumptions made about type of operator and/or Wilson coefficient present, qualitatively all HNL pair operators behave similarly. Operators with two HNLs and two quarks lead to production cross sections at the LHC which are not suppressed by the small mixing of the HNLs with the active neutrinos. Instead, cross sections are proportional to Λ^{-4} , where Λ is the energy scale of the non-renormalizable d = 6 operators.

HNL pair operators will not cause (the lightest) HNL to decay. Thus, HNLs decay only via their mixing with the active neutrinos, V^2 . This scenario leads to one very important change in phenomenology with respect to previous works, that considered HNLs at the LHC which were produced via charged (and neutral) current diagrams induced by the mixing of the HNLs only. Namely, the total signal event number for the different experiments in our setup scales at the smallest V^2 that one can probe only as V^2 , instead of the usual V^4 .

We have estimated the sensitivity range of various LHC experiments in this setup: ATLAS and a series of proposed "far detectors", AL3X, ANUBIS, CODEX-b, FASER, MATHUSLA, and MoEDAL-MAPP. Our main result is that for Λ lower than roughly $\Lambda \simeq 10 - 15$ TeV, depending on the operator, much larger HNL masses and much smaller mixing angles, V^2 , can be probed than in the "standard" case, where both, production cross section and decay lengths, are determined by the mixing angle (and the HNL mass) only.

We have also briefly discussed some ultraviolet completions for the considered d = 6 operators: leptoquarks (LQs) and a possible Z'. While we presented our results only in terms of EFT parameters, it is clear from the numbers found in our simulation that the reach in LQ (or Z') mass in these "indirect" searches will be much larger than for direct on-shell production at the LHC.

We have also highlighted differences in the production cross sections for Dirac and Majorana HNLs and shown both, analytically and numerically, that cross sections at HNL masses larger than roughly 100 GeV are different in the two cases. The relative suppression of Majorana HNL cross section with respect to the Dirac one can not, however, be easily used to distinguish the two cases: velocity distributions for Majorana and Dirac HNLs are different at large HNL masses, but measuring these would require a rather large event number. However, this change in cross section results in a smaller sensitivity reach of the different experiments for Majorana HNLs at the largest HNL masses that can be probed at the LHC. Rather, to distinguish between Majorana and Dirac HNLs one should search for events in ATLAS, in which both N_R 's decay inside the detector. If such an event can be identified for Majorana HNLs the ratio of same-sign to opposite-sign dilepton events should equal 1. This could be checked with just very few events, in principle. It is possible to require reconstruction of both DV's in each signal events in ATLAS (not in the far detectors, however). This would also be more effective at suppressing background and hence allow for looser event selections cuts, enhancing the event selection efficiencies. However, it would also reduce the signal event number, since the probability of a N_R decaying inside the pixel detector is always smaller than one and in the extremes of parameter space that one can probe actually much smaller than one. As a result, while observing double DV events would be very interesting for establishing the Dirac/Majorana nature of the HNLs, searching for such events will not lead to the possibility to explore new parts of the parameter space of N_R SMEFT.

Finally, we close by mentioning that there are also d = 6 operators with only one HNL. Parts of the parameter space where such operators may be probed in the far detectors have already been studied in ref. [53].

Acknowledgments

We thank Oleg Brandt for useful discussions about ANUBIS. This work is supported by the Spanish grants FPA2017-85216-P (MINECO/AEI/FEDER, UE) and PROME-TEO/2018/165 grants (Generalitat Valenciana). G.C. acknowledges support from ANID FONDECYT-Chile grant No. 3190051. G.C. and J.C.H. also acknowledge support from grant ANID FONDECYT-Chile No. 1201673. A.T. is supported by the "Generalitat Valenciana" under grant PROMETEO/2019/087 and by the FEDER/MCIyU-AEI grant FPA2017-84543-P. Z.S.W. is supported by the Ministry of Science and Technology (MoST) of Taiwan with grant number MoST-109-2811-M-007-509. This work was funded by ANID — Millennium Science Initiative Program ICN2019_044.

A A timing cut at ANUBIS

In this appendix, we discuss briefly the effect of a potential timing cut at the ANUBIS experiment on the expected exclusion limits for our setup. ANUBIS [40] has been proposed to be installed inside one of the service shafts above the ATLAS detector. The relative proximity of ANUBIS to ATLAS would allow ANUBIS to trigger on the readout of ATLAS. Given the close distance from the IP, however, it is not as straightforward to implement background vetos as in some of the other proposed far-detector experiments; some discussion about backgrounds is given in the original proposal [40].

One of the possible ways to reduce background events is to make use of timing information.²⁰ Since the hard collision can be timestamped, if a DV is formed significantly later than expected, the event can be rejected with this strategy, such that background events from e.g. beam-gas and beam-collimator interactions could be reduced to a large extent. Such a timing cut is based on the idea that light LLPs (masses of a few GeV) are produced at the LHC with velocities $\beta \simeq 1$. In the EFT setup, discussed in this paper, however, HNLs with much larger masses can be probed and their velocity distributions will depart from $\beta = 1$, leading to a significant delay in arrival times of the events in ANUBIS.

 $^{^{20}\}mathrm{O.}$ Brandt, private communication.

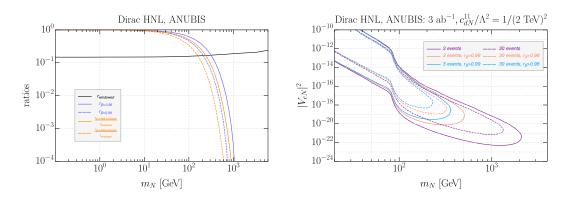


Figure 8. Left panel: ratios of the number of HNLs in the ANUBIS direction to the total event number above a certain speed threshold, as a function of the HNL mass. Here, "windowed" means the fraction of HNLs traveling inside the ANUBIS solid-angle window without cuts on β , where β denotes the speed of the HNL. Two different β cuts are applied and compared in the plot. Right panel: sensitivity limits to the Dirac HNLs with the operator \mathcal{O}_{dN}^{11} with and without timing cuts, for 3 or 30 signal events.

Here, for a rough estimate of the size of the effect, we consider two possible acceptance time windows: 1 ns and 2 ns. Note that these effectively correspond to LLP speeds of $0.99 \cdot c$ and $0.98 \cdot c$ for a distance of about 30 m which is roughly the distance of ANUBIS from the ATLAS IP. As a benchmark, we take Dirac HNLs with the single NRO \mathcal{O}_{dN}^{11} . Results for the other operators will be qualitatively very similar.

Figure 8 shows two plots to exemplify the effect of a timing cut. The left plot shows various curves for the ratios of the numbers of the HNLs traveling inside the solid angle coverage of the bottom of ANUBIS with the speed above certain thresholds to the total number of the produced HNLs, as a function of m_N . We find that for $m_N \gtrsim 200 \text{ GeV}$ the fraction of HNLs in the direction of ANUBIS with a speed larger than $0.99 \cdot c$ drops below 10% of the total number already, and for a mass close to 1 TeV the ratio even drops down to the level of 10^{-4} . The effect of this loss of events on the sensitivity reach is demonstrated in the right panel. For m_N above about 200 GeV, a timing cut will reduce the exclusion power by a significant amount. For instance, if we require 3 signal events, excluding HNLs with a speed smaller than $0.99 \cdot c$, the reach in m_N shrinks from about 2.1 TeV to only 360 GeV and in $|V_{eN}|^2$ from 5×10^{-23} to 3×10^{-20} .

The plot on the right also shows curves for two different assumptions of excluded events, 3 and 30 signal events, respectively. We conclude that for the largest HNL masses it could be advantageous to use a looser timing cut, since larger parts of parameter space could be probed this way, despite larger backgrounds. We close this discussion by noting that a more detailed MC simulation of backgrounds in ANUBIS would be necessary in order to determine the optimal cuts, which is beyond the scope of our work.

B Reinterpretation of a prompt same-sign dilepton search

Our theoretical setup changes the production cross section for HNLs at the LHC, relative to the simplest HNL models in which both, production and decay, of the HNLs are determined by their mixing with the active neutrinos. Any other LHC search for HNLs than the LLP searches we discussed in this paper will be affected by the additional NROs in our setup as well. While only the experimental collaborations can make a reliable search, specifically adapted to HNLs in N_R SMEFT, in this appendix we will present a rough estimate of the sensitivity of a recent CMS search [27] to N_R SMEFT parameters. While other searches could be reinterpreted in a similar way to the one discussed below, we have decided to concentrate on this particular search, since it is currently the most sensitive HNL search for masses $m_N \geq 100$ GeV.

CMS has presented a search [27] for same-sign dileptons plus jets, based on $\mathcal{L} = 35.9 \,\mathrm{fb}^{-1}$ of statistics taken at $\sqrt{s} = 13 \,\mathrm{TeV}$. The results are interpreted in a SM extension with one HNL mixing with either the electron or muon neutrino. No excesses were found in the data, thus upper limits on V_{eN}^2 and $V_{\mu N}^2$ are presented as a function of HNL mass, m_N .²¹ Note that this search explicitly requires same-sign leptons and thus is valid only for Majorana HNLs. One can expect limits on Dirac HNLs to be significantly weaker in such a search, since opposite-sign leptons have much larger SM backgrounds.

The search [27] assumes the HNLs decay promptly. A lower limit on Λ , calculated from this data, will therefore be valid only if $V_{\alpha N}^2$ is large enough, such that a sufficient number of events decay within the cuts used by CMS. We will quantify the range of $V_{\alpha N}^2$ as function of m_N , for which this is the case, in more details below. Let us first concentrate on how to estimate limits on Λ .

Since CMS decided to present their results only in the plane $(V_{\alpha N}^2, m_N)$, the first step in our reinterpretation is to calculate the corresponding number of excluded signal events as function of m_N . In their modeling, CMS [27] takes into account two types of Feynman diagrams for the production of HNLs: (1) *s*-channel Drell–Yan (DY) process, mediated by a *W*-boson and (2) "photon-initiated" process, which CMS also calls VBF (vector-boson-fusion) channel. The importance of the latter at large HNL masses was pointed out in refs. [128, 129]. This is due to the fact that VBF diagrams contain a *W*boson in *t*-channel, which has a softer m_N dependence than the Drell-Yan diagram at proton colliders.²² VBF diagrams do depend very sensitively on the photon content of the proton. In a recent paper, Manohar et al. [130] presented a set of PDFs that improve

²¹Also the ATLAS collaboration has published similar searches. However, [126] is based on $\sqrt{s} = 8$ TeV data, and thus no longer competitive. The analysis of [127], on the other hand, concentrates on a left-right extension of the SM in its analysis. The changes in cross section and kinematics for on-shell W_R relative to the expectations for N_R SMEFT, however, would make a reinterpretation of this paper even more unreliable than our estimates for [27]. We therefore decided to concentrate on the CMS search here.

²²The final state of the VBF diagrams contains an additional jet, which will be mostly central. The same final state can also be generated by "gluon-initiated" diagrams. These are numerically more important than the "photon-initiated" diagrams, except for m_N in excess of roughly 1 TeV. (The exact number depends very strongly on the PDF.) However, CMS does not take into account these diagrams in their modeling, so we have to exclude them in our reinterpretation too.

the calculation of the photon density over previously existing PDFs. CMS uses in the calculation the LUXQED17_PLUS_PDF4LHC15_NNL0_100 PDF set [130], which we also use for our reinterpretation for consistency.

CMS provides sample values of cross section for DY and VBF for three choices of $m_N = 40, 100$ and 1000 GeV. Using MadGraph5 [91–93], we recalculated the cross sections for these points as a cross-check of the reliability of our conversion procedure. While for $m_N = 40$ GeV we reproduce very well the numbers quoted by CMS, for larger m_N our results depart from the numbers given by CMS. At $m_N = 1$ TeV, our VBF (DY) result is ~ 75% (80%) larger than those by CMS. We can only speculate that CMS uses some additional cuts in the run_card.dat of MadGraph5, that we were unable to locate in the CMS paper. We decided therefore to use the difference of our cross section results from those of CMS as an estimate of the uncertainty for the total event number extraction in our reinterpretation procedure.

The upper limits on V_{eN}^2 plus the calculated cross sections allow us to estimate the number of excluded signal events (as a function of m_N). This number, however, includes the detector efficiencies indirectly. So, in order to extract limits on, for example, Λ in our EFT setup we have to assume that detection efficiencies are the same for both models. While this is probably a good approximation for small m_N , say below the W-threshold, our operators produce pairs of HNLs, which at large m_N affects the kinematics, and thus efficiencies. Given the uncertainty in total cross sections discussed above, we believe this to be currently a less important source of error for our estimate and will simply assume the efficiencies are the same in both cases.

We then show in figure 9 to the left limits on Λ for the operator \mathcal{O}_{dN} as a function of m_N . As in the main text, we consider only the first-generation quarks throughout this appendix. The red line is our estimate for the sensitivity of ref. [27]. Since this search is background dominated, we can estimate the future sensitivity by scaling with the square root of the luminosity increase. This results in the blue line, representing the final high-luminosity LHC result. The corresponding coloured bands are our estimate of the uncertainty of our conversion procedure, based on the cross section uncertainties. The bands are made symmetric, assuming for simplicity that our cross section has a symmetric error of the order of the difference of our calculation relative to the CMS numbers.

As mentioned above, the search by CMS assumes that the HNL decays promptly. The cuts on the impact parameter used by CMS correspond to 0.1 (0.4) mm in the transverse (longitudinal) coordinates. We therefore simply require HNLs to decay with lengths smaller than $L_{\exp} = 0.1$ mm. This allows us to estimate the range of $V_{\alpha N}$ versus m_N that could be probed, once we fix Λ (and the type of operator). An example for \mathcal{O}_{dN} and $\Lambda = 2$ TeV is shown in figure 9 on the right. Because of the fast decays for HNLs with masses larger than about 100 GeV, very small values of $V_{\alpha N}$ could be probed this way, if Λ is small enough to yield testable production cross sections. We stress, however, that already for Λ in excess of 3 TeV, currently no new constraints on $V_{\alpha N}$ could be set, beyond those already found in the CMS analysis. The results shown in figure 9 are valid for $\alpha = e$. Results for $\alpha = \mu$ should be quite similar. Also, in the example calculation we used \mathcal{O}_{dN} for production of HNLs. Results for the other HNL pair operators are qualitatively similar.

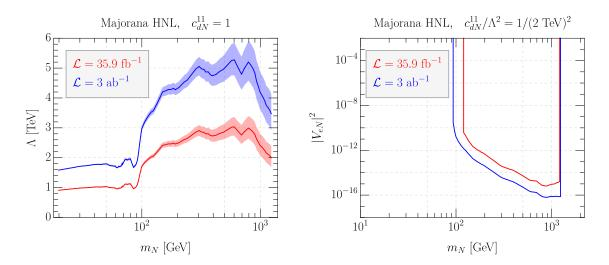


Figure 9. To the left: plot showing our estimate for the current limit on Λ for the operator \mathcal{O}_{dN} from the reinterpretation of the CMS same-sign dilepton search [27], for electron final state. The red line is the current limit, the blue line is our estimate for a future luminosity of $\mathcal{L} = 3$ ab⁻¹, based on this data. The coloured bands are a rough estimate of the error of our reinterpretation procedure. To the right: range of m_N and $|V_{eN}|^2$ that could be probed for $\Lambda = 2$ TeV by this search (see text for detail).

We close this discussion by stressing again that many HNL searches at the LHC could be used to place limits on N_R SMEFT parameters. Our reinterpretation of the CMS search [27], however, carries a large uncertainty and reinterpretation of other searches will be similarly limited. We believe only the experimental collaborations will be able to make reliable searches for our EFT scenario. The main issues we found in this reinterpretation are: (i) our conversion of the limits presented in ref. [27] into limits on cross section times branching ratio has a surprisingly large error. We therefore urge our experimental colleagues to present the "model-independent" cross section times branching ratio limits in addition to the model-dependent final results in future publications. And, (ii) for an improved estimate a better understanding of the differences in efficiencies for HNL detection in different models would be needed. However, this will require a complete Monte Carlo simulation, which is beyond the scope of our present paper.

Open Access. This article is distributed under the terms of the Creative Commons Attribution License (CC-BY 4.0), which permits any use, distribution and reproduction in any medium, provided the original author(s) and source are credited.

References

- J. Alimena et al., Searching for long-lived particles beyond the Standard Model at the Large Hadron Collider, J. Phys. G 47 (2020) 090501 [arXiv:1903.04497] [INSPIRE].
- [2] L. Lee, C. Ohm, A. Soffer and T.-T. Yu, Collider Searches for Long-Lived Particles Beyond the Standard Model, Prog. Part. Nucl. Phys. 106 (2019) 210 [arXiv:1810.12602] [INSPIRE].

- [3] D. Curtin et al., Long-Lived Particles at the Energy Frontier: The MATHUSLA Physics Case, Rept. Prog. Phys. 82 (2019) 116201 [arXiv:1806.07396] [INSPIRE].
- [4] ATLAS collaboration, Search for long-lived charginos based on a disappearing-track signature in pp collisions at $\sqrt{s} = 13$ TeV with the ATLAS detector, JHEP 06 (2018) 022 [arXiv:1712.02118] [INSPIRE].
- [5] CMS collaboration, Search for disappearing tracks as a signature of new long-lived particles in proton-proton collisions at √s = 13 TeV, JHEP 08 (2018) 016 [arXiv:1804.07321]
 [INSPIRE].
- [6] CMS collaboration, Search for disappearing tracks in proton-proton collisions at $\sqrt{s} = 13 \text{ TeV}$, Phys. Lett. B 806 (2020) 135502 [arXiv:2004.05153] [INSPIRE].
- [7] H.K. Dreiner, An introduction to explicit R-parity violation, Adv. Ser. Direct. High Energy Phys. 21 (2010) 565 [hep-ph/9707435] [INSPIRE].
- [8] R. Barbier et al., *R-parity violating supersymmetry*, *Phys. Rept.* 420 (2005) 1 [hep-ph/0406039] [INSPIRE].
- [9] R.N. Mohapatra, Supersymmetry and R-parity: an Overview, Phys. Scripta 90 (2015) 088004 [arXiv:1503.06478] [INSPIRE].
- [10] W. Porod, M. Hirsch, J. Romao and J.W.F. Valle, Testing neutrino mixing at future collider experiments, Phys. Rev. D 63 (2001) 115004 [hep-ph/0011248] [INSPIRE].
- [11] M. Hirsch and W. Porod, Neutrino properties and the decay of the lightest supersymmetric particle, Phys. Rev. D 68 (2003) 115007 [hep-ph/0307364] [INSPIRE].
- [12] P.F. de Salas et al., 2020 global reassessment of the neutrino oscillation picture, JHEP 02 (2021) 071 [arXiv:2006.11237] [INSPIRE].
- [13] I. Esteban, M.C. Gonzalez-Garcia, M. Maltoni, T. Schwetz and A. Zhou, The fate of hints: updated global analysis of three-flavor neutrino oscillations, JHEP 09 (2020) 178
 [arXiv:2007.14792] [INSPIRE].
- [14] F. Capozzi, E. Di Valentino, E. Lisi, A. Marrone, A. Melchiorri and A. Palazzo, Global constraints on absolute neutrino masses and their ordering, Phys. Rev. D 95 (2017) 096014 [Addendum ibid. 101 (2020) 116013] [arXiv:2003.08511] [INSPIRE].
- [15] P. Minkowski, $\mu \to e\gamma$ at a Rate of One Out of 10⁹ Muon Decays?, Phys. Lett. B 67 (1977) 421 [INSPIRE].
- [16] T. Yanagida, Horizontal gauge symmetry and masses of neutrinos, Conf. Proc. C 7902131 (1979) 95 [INSPIRE].
- [17] M. Gell-Mann, P. Ramond and R. Slansky, Complex Spinors and Unified Theories, Conf. Proc. C 790927 (1979) 315 [arXiv:1306.4669] [INSPIRE].
- [18] R.N. Mohapatra and G. Senjanović, Neutrino Mass and Spontaneous Parity Nonconservation, Phys. Rev. Lett. 44 (1980) 912 [INSPIRE].
- [19] J. Schechter and J.W.F. Valle, Neutrino Masses in SU(2) × U(1) Theories, Phys. Rev. D 22 (1980) 2227 [INSPIRE].
- [20] R.N. Mohapatra and J.W.F. Valle, Neutrino Mass and Baryon Number Nonconservation in Superstring Models, Phys. Rev. D 34 (1986) 1642 [INSPIRE].
- [21] E.K. Akhmedov, M. Lindner, E. Schnapka and J.W.F. Valle, Left-right symmetry breaking in NJL approach, Phys. Lett. B 368 (1996) 270 [hep-ph/9507275] [INSPIRE].

- [22] E.K. Akhmedov, M. Lindner, E. Schnapka and J.W.F. Valle, Dynamical left-right symmetry breaking, Phys. Rev. D 53 (1996) 2752 [hep-ph/9509255] [INSPIRE].
- [23] CHARM collaboration, A Search for Decays of Heavy Neutrinos in the Mass Range 0.5-GeV to 2.8-GeV, Phys. Lett. B 166 (1986) 473 [INSPIRE].
- [24] G. Bernardi et al., Further limits on heavy neutrino couplings, Phys. Lett. B 203 (1988) 332 [INSPIRE].
- [25] S.A. Baranov et al., Search for heavy neutrinos at the IHEP-JINR neutrino detector, Phys. Lett. B 302 (1993) 336 [INSPIRE].
- [26] DELPHI collaboration, Search for neutral heavy leptons produced in Z decays, Z. Phys. C 74 (1997) 57 [Erratum ibid. 75 (1997) 580] [INSPIRE].
- [27] CMS collaboration, Search for heavy Majorana neutrinos in same-sign dilepton channels in proton-proton collisions at $\sqrt{s} = 13 \text{ TeV}$, JHEP **01** (2019) 122 [arXiv:1806.10905] [INSPIRE].
- [28] ATLAS collaboration, Search for heavy neutral leptons in decays of W bosons produced in 13 TeV pp collisions using prompt and displaced signatures with the ATLAS detector, JHEP 10 (2019) 265 [arXiv:1905.09787] [INSPIRE].
- [29] BELLE collaboration, The Belle Detector, Nucl. Instrum. Meth. A 479 (2002) 117 [INSPIRE].
- [30] BELLE-II collaboration, Belle II Technical Design Report, arXiv:1011.0352 [INSPIRE].
- [31] BELLE-II collaboration, The Belle II Physics Book, PTEP 2019 (2019) 123C01 [Erratum ibid. 2020 (2020) 029201] [arXiv:1808.10567] [INSPIRE].
- [32] BELLE collaboration, Search for heavy neutrinos at Belle, Phys. Rev. D 87 (2013) 071102
 [Erratum ibid. 95 (2017) 099903] [arXiv:1301.1105] [INSPIRE].
- [33] A. Kobach and S. Dobbs, Heavy Neutrinos and the Kinematics of Tau Decays, Phys. Rev. D 91 (2015) 053006 [arXiv:1412.4785] [INSPIRE].
- [34] C.O. Dib, J.C. Helo, M. Nayak, N.A. Neill, A. Soffer and J. Zamora-Saa, Searching for a sterile neutrino that mixes predominantly with ν_{τ} at B factories, Phys. Rev. D 101 (2020) 093003 [arXiv:1908.09719] [INSPIRE].
- [35] G. Cottin, J.C. Helo and M. Hirsch, Searches for light sterile neutrinos with multitrack displaced vertices, Phys. Rev. D 97 (2018) 055025 [arXiv:1801.02734] [INSPIRE].
- [36] G. Cottin, J.C. Helo and M. Hirsch, Displaced vertices as probes of sterile neutrino mixing at the LHC, Phys. Rev. D 98 (2018) 035012 [arXiv:1806.05191] [INSPIRE].
- [37] M. Drewes and J. Hajer, Heavy Neutrinos in displaced vertex searches at the LHC and HL-LHC, JHEP 02 (2020) 070 [arXiv:1903.06100] [INSPIRE].
- [38] K. Bondarenko, A. Boyarsky, M. Ovchynnikov, O. Ruchayskiy and L. Shchutska, Probing new physics with displaced vertices: muon tracker at CMS, Phys. Rev. D 100 (2019) 075015 [arXiv:1903.11918] [INSPIRE].
- [39] J. Liu, Z. Liu, L.-T. Wang and X.-P. Wang, Seeking for sterile neutrinos with displaced leptons at the LHC, JHEP 07 (2019) 159 [arXiv:1904.01020] [INSPIRE].
- [40] M. Bauer, O. Brandt, L. Lee and C. Ohm, ANUBIS: Proposal to search for long-lived neutral particles in CERN service shafts, arXiv:1909.13022 [INSPIRE].
- [41] V.V. Gligorov, S. Knapen, B. Nachman, M. Papucci and D.J. Robinson, Leveraging the ALICE/L3 cavern for long-lived particle searches, Phys. Rev. D 99 (2019) 015023
 [arXiv:1810.03636] [INSPIRE].

- [42] V.V. Gligorov, S. Knapen, M. Papucci and D.J. Robinson, Searching for Long-lived Particles: A Compact Detector for Exotics at LHCb, Phys. Rev. D 97 (2018) 015023
 [arXiv:1708.09395] [INSPIRE].
- [43] J.L. Feng, I. Galon, F. Kling and S. Trojanowski, ForwArd Search ExpeRiment at the LHC, Phys. Rev. D 97 (2018) 035001 [arXiv:1708.09389] [INSPIRE].
- [44] FASER collaboration, FASER's physics reach for long-lived particles, Phys. Rev. D 99 (2019) 095011 [arXiv:1811.12522] [INSPIRE].
- [45] J.L. Pinfold, The MoEDAL Experiment at the LHC A Progress Report, Universe 5 (2019) 47 [INSPIRE].
- [46] J.L. Pinfold, The MoEDAL experiment: a new light on the high-energy frontier, Phil. Trans. Roy. Soc. Lond. A 377 (2019) 20190382.
- [47] J.P. Chou, D. Curtin and H.J. Lubatti, New Detectors to Explore the Lifetime Frontier, Phys. Lett. B 767 (2017) 29 [arXiv:1606.06298] [INSPIRE].
- [48] MATHUSLA collaboration, An Update to the Letter of Intent for MATHUSLA: Search for Long-Lived Particles at the HL-LHC, arXiv:2009.01693 [INSPIRE].
- [49] F. Kling and S. Trojanowski, *Heavy Neutral Leptons at FASER*, *Phys. Rev. D* 97 (2018) 095016 [arXiv:1801.08947] [INSPIRE].
- [50] J.C. Helo, M. Hirsch and Z.S. Wang, *Heavy neutral fermions at the high-luminosity LHC*, *JHEP* 07 (2018) 056 [arXiv:1803.02212] [INSPIRE].
- [51] D. Dercks, H.K. Dreiner, M. Hirsch and Z.S. Wang, Long-Lived Fermions at AL3X, Phys. Rev. D 99 (2019) 055020 [arXiv:1811.01995] [INSPIRE].
- [52] M. Hirsch and Z.S. Wang, *Heavy neutral leptons at ANUBIS*, *Phys. Rev. D* 101 (2020) 055034 [arXiv:2001.04750] [INSPIRE].
- [53] J. De Vries, H.K. Dreiner, J.Y. Günther, Z.S. Wang and G. Zhou, Long-lived Sterile Neutrinos at the LHC in Effective Field Theory, JHEP 03 (2021) 148 [arXiv:2010.07305]
 [INSPIRE].
- [54] F.F. Deppisch, W. Liu and M. Mitra, Long-lived Heavy Neutrinos from Higgs Decays, JHEP 08 (2018) 181 [arXiv:1804.04075] [INSPIRE].
- [55] S. Amrith, J.M. Butterworth, F.F. Deppisch, W. Liu, A. Varma and D. Yallup, LHC Constraints on a B - L Gauge Model using Contur, JHEP 05 (2019) 154 [arXiv:1811.11452] [INSPIRE].
- [56] F. Deppisch, S. Kulkarni and W. Liu, Heavy neutrino production via Z' at the lifetime frontier, Phys. Rev. D 100 (2019) 035005 [arXiv:1905.11889] [INSPIRE].
- [57] C.-W. Chiang, G. Cottin, A. Das and S. Mandal, Displaced heavy neutrinos from Z' decays at the LHC, JHEP 12 (2019) 070 [arXiv:1908.09838] [INSPIRE].
- [58] I. Doršner, S. Fajfer, A. Greljo, J.F. Kamenik and N. Košnik, *Physics of leptoquarks in precision experiments and at particle colliders*, *Phys. Rept.* 641 (2016) 1 [arXiv:1603.04993] [INSPIRE].
- [59] G. Cottin, O. Fischer, S. Mandal, M. Mitra and R. Padhan, Displaced Neutrino Jets at the LHeC, arXiv:2104.13578 [INSPIRE].
- [60] F. del Aguila, S. Bar-Shalom, A. Soni and J. Wudka, Heavy Majorana Neutrinos in the Effective Lagrangian Description: Application to Hadron Colliders, Phys. Lett. B 670 (2009) 399 [arXiv:0806.0876] [INSPIRE].

- [61] A. Aparici, K. Kim, A. Santamaria and J. Wudka, Right-handed neutrino magnetic moments, Phys. Rev. D 80 (2009) 013010 [arXiv:0904.3244] [INSPIRE].
- Y. Liao and X.-D. Ma, Operators up to Dimension Seven in Standard Model Effective Field Theory Extended with Sterile Neutrinos, Phys. Rev. D 96 (2017) 015012
 [arXiv:1612.04527] [INSPIRE].
- [63] N.F. Bell, V. Cirigliano, M.J. Ramsey-Musolf, P. Vogel and M.B. Wise, How magnetic is the Dirac neutrino?, Phys. Rev. Lett. 95 (2005) 151802 [hep-ph/0504134] [INSPIRE].
- [64] M.L. Graesser, Broadening the Higgs boson with right-handed neutrinos and a higher dimension operator at the electroweak scale, Phys. Rev. D 76 (2007) 075006
 [arXiv:0704.0438] [INSPIRE].
- [65] M.L. Graesser, Experimental Constraints on Higgs Boson Decays to TeV-scale Right-Handed Neutrinos, arXiv:0705.2190 [INSPIRE].
- [66] M. Chala and A. Titov, One-loop matching in the SMEFT extended with a sterile neutrino, JHEP 05 (2020) 139 [arXiv:2001.07732] [INSPIRE].
- [67] A. Caputo, P. Hernández, J. Lopez-Pavon and J. Salvado, The seesaw portal in testable models of neutrino masses, JHEP 06 (2017) 112 [arXiv:1704.08721] [INSPIRE].
- [68] V. Cirigliano, M. Gonzalez-Alonso and M.L. Graesser, Non-standard Charged Current Interactions: beta decays versus the LHC, JHEP 02 (2013) 046 [arXiv:1210.4553] [INSPIRE].
- [69] J. Alcaide, S. Banerjee, M. Chala and A. Titov, Probes of the Standard Model effective field theory extended with a right-handed neutrino, JHEP 08 (2019) 031 [arXiv:1905.11375] [INSPIRE].
- [70] L. Duarte, J. Peressutti and O.A. Sampayo, Majorana neutrino decay in an Effective Approach, Phys. Rev. D 92 (2015) 093002 [arXiv:1508.01588] [INSPIRE].
- [71] L. Duarte, I. Romero, J. Peressutti and O.A. Sampayo, Effective Majorana neutrino decay, Eur. Phys. J. C 76 (2016) 453 [arXiv:1603.08052] [INSPIRE].
- [72] J.M. Butterworth, M. Chala, C. Englert, M. Spannowsky and A. Titov, *Higgs phenomenology as a probe of sterile neutrinos*, *Phys. Rev. D* 100 (2019) 115019 [arXiv:1909.04665] [INSPIRE].
- [73] A. Biekötter, M. Chala and M. Spannowsky, The effective field theory of low scale see-saw at colliders, Eur. Phys. J. C 80 (2020) 743 [arXiv:2007.00673] [INSPIRE].
- [74] L. Duarte, G.A. González-Sprinberg and O.A. Sampayo, Majorana neutrinos production at LHeC in an effective approach, Phys. Rev. D 91 (2015) 053007 [arXiv:1412.1433]
 [INSPIRE].
- [75] L. Duarte, J. Peressutti and O.A. Sampayo, Not-that-heavy Majorana neutrino signals at the LHC, J. Phys. G 45 (2018) 025001 [arXiv:1610.03894] [INSPIRE].
- [76] T. Han, J. Liao, H. Liu and D. Marfatia, Scalar and tensor neutrino interactions, JHEP 07 (2020) 207 [arXiv:2004.13869] [INSPIRE].
- [77] D. Barducci, E. Bertuzzo, A. Caputo and P. Hernández, Minimal flavor violation in the see-saw portal, JHEP 06 (2020) 185 [arXiv:2003.08391] [INSPIRE].
- [78] D. Barducci, E. Bertuzzo, A. Caputo, P. Hernández and B. Mele, The see-saw portal at future Higgs Factories, JHEP 03 (2021) 117 [arXiv:2011.04725] [INSPIRE].

- [79] I. Bischer and W. Rodejohann, General neutrino interactions from an effective field theory perspective, Nucl. Phys. B 947 (2019) 114746 [arXiv:1905.08699] [INSPIRE].
- [80] T. Li, X.-D. Ma and M.A. Schmidt, General neutrino interactions with sterile neutrinos in light of coherent neutrino-nucleus scattering and meson invisible decays, JHEP 07 (2020) 152 [arXiv:2005.01543] [INSPIRE].
- [81] T. Li, X.-D. Ma and M.A. Schmidt, Constraints on the charged currents in general neutrino interactions with sterile neutrinos, JHEP 10 (2020) 115 [arXiv:2007.15408] [INSPIRE].
- [82] P.D. Bolton, F.F. Deppisch and C. Hati, Probing new physics with long-range neutrino interactions: an effective field theory approach, JHEP 07 (2020) 013 [arXiv:2004.08328]
 [INSPIRE].
- [83] W. Dekens, J. de Vries, K. Fuyuto, E. Mereghetti and G. Zhou, Sterile neutrinos and neutrinoless double beta decay in effective field theory, JHEP 06 (2020) 097 [arXiv:2002.07182] [INSPIRE].
- [84] V. Cirigliano, W. Dekens, J. de Vries, K. Fuyuto, E. Mereghetti and R. Ruiz, Leptonic anomalous magnetic moments in ν SMEFT, JHEP 08 (2021) 103 [arXiv:2105.11462] [INSPIRE].
- [85] M. Chala and A. Titov, One-loop running of dimension-six Higgs-neutrino operators and implications of a large neutrino dipole moment, JHEP 09 (2020) 188 [arXiv:2006.14596] [INSPIRE].
- [86] A. Datta, J. Kumar, H. Liu and D. Marfatia, Anomalous dimensions from gauge couplings in SMEFT with right-handed neutrinos, JHEP 02 (2021) 015 [arXiv:2010.12109] [INSPIRE].
- [87] A. Datta, J. Kumar, H. Liu and D. Marfatia, Anomalous dimensions from Yukawa couplings in SMNEFT: four-fermion operators, JHEP 05 (2021) 037 [arXiv:2103.04441] [INSPIRE].
- [88] SHIP collaboration, A facility to Search for Hidden Particles (SHiP) at the CERN SPS, arXiv:1504.04956 [INSPIRE].
- [89] SHIP collaboration, The experimental facility for the Search for Hidden Particles at the CERN SPS, 2019 JINST 14 P03025 [arXiv:1810.06880] [INSPIRE].
- [90] ATLAS collaboration, The ATLAS Experiment at the CERN Large Hadron Collider, 2008 JINST **3** S08003 [INSPIRE].
- [91] J. Alwall et al., MadGraph/MadEvent v4: The New Web Generation, JHEP 09 (2007) 028 [arXiv:0706.2334] [INSPIRE].
- [92] J. Alwall, M. Herquet, F. Maltoni, O. Mattelaer and T. Stelzer, MadGraph 5: Going Beyond, JHEP 06 (2011) 128 [arXiv:1106.0522] [INSPIRE].
- [93] J. Alwall et al., The automated computation of tree-level and next-to-leading order differential cross sections, and their matching to parton shower simulations, JHEP 07 (2014) 079 [arXiv:1405.0301] [INSPIRE].
- [94] L. Wolfenstein, Different Varieties of Massive Dirac Neutrinos, Nucl. Phys. B 186 (1981) 147 [INSPIRE].
- [95] S.T. Petcov, On PseudoDirac Neutrinos, Neutrino Oscillations and Neutrinoless Double beta Decay, Phys. Lett. B 110 (1982) 245 [INSPIRE].
- [96] J.W.F. Valle, Neutrinoless Double Beta Decay With Quasi Dirac Neutrinos, Phys. Rev. D 27 (1983) 1672 [INSPIRE].

- [97] R.N. Mohapatra, Mechanism for Understanding Small Neutrino Mass in Superstring Theories, Phys. Rev. Lett. 56 (1986) 561 [INSPIRE].
- [98] S.M. Barr, A different seesaw formula for neutrino masses, Phys. Rev. Lett. 92 (2004) 101601 [hep-ph/0309152] [INSPIRE].
- [99] W. Grimus and L. Lavoura, *Double seesaw mechanism and lepton mixing*, *JHEP* **03** (2014) 004 [arXiv:1309.3186] [INSPIRE].
- [100] G. Anamiati, M. Hirsch and E. Nardi, Quasi-Dirac neutrinos at the LHC, JHEP 10 (2016) 010 [arXiv:1607.05641] [INSPIRE].
- [101] J.A. Casas and A. Ibarra, Oscillating neutrinos and $\mu \rightarrow e, \gamma$, Nucl. Phys. B **618** (2001) 171 [hep-ph/0103065] [INSPIRE].
- [102] I. Cordero-Carrión, M. Hirsch and A. Vicente, Master Majorana neutrino mass parametrization, Phys. Rev. D 99 (2019) 075019 [arXiv:1812.03896] [INSPIRE].
- [103] I. Cordero-Carrión, M. Hirsch and A. Vicente, General parametrization of Majorana neutrino mass models, Phys. Rev. D 101 (2020) 075032 [arXiv:1912.08858] [INSPIRE].
- [104] A. Atre, T. Han, S. Pascoli and B. Zhang, The Search for Heavy Majorana Neutrinos, JHEP 05 (2009) 030 [arXiv:0901.3589] [INSPIRE].
- [105] K. Bondarenko, A. Boyarsky, D. Gorbunov and O. Ruchayskiy, *Phenomenology of GeV-scale Heavy Neutral Leptons*, *JHEP* 11 (2018) 032 [arXiv:1805.08567] [INSPIRE].
- [106] S. Bhattacharya and J. Wudka, Dimension-seven operators in the standard model with right handed neutrinos, Phys. Rev. D 94 (2016) 055022 [Erratum ibid. 95 (2017) 039904] [arXiv:1505.05264] [INSPIRE].
- [107] H.-L. Li, Z. Ren, M.-L. Xiao, J.-H. Yu and Y.-H. Zheng, Operator Bases in Effective Field Theories with Sterile Neutrinos: $d \leq 9$, arXiv:2105.09329 [INSPIRE].
- [108] S. Weinberg, Baryon and Lepton Nonconserving Processes, Phys. Rev. Lett. 43 (1979) 1566
 [INSPIRE].
- [109] R.M. Fonseca, The Sym2Int program: going from symmetries to interactions, J. Phys. Conf. Ser. 873 (2017) 012045 [arXiv:1703.05221] [INSPIRE].
- [110] R.M. Fonseca, Enumerating the operators of an effective field theory, Phys. Rev. D 101 (2020) 035040 [arXiv:1907.12584] [INSPIRE].
- [111] N.D. Christensen and C. Duhr, FeynRules Feynman rules made easy, Comput. Phys. Commun. 180 (2009) 1614 [arXiv:0806.4194] [INSPIRE].
- [112] A. Alloul, N.D. Christensen, C. Degrande, C. Duhr and B. Fuks, *FeynRules 2.0 A complete toolbox for tree-level phenomenology*, *Comput. Phys. Commun.* 185 (2014) 2250 [arXiv:1310.1921] [INSPIRE].
- [113] C. Degrande, C. Duhr, B. Fuks, D. Grellscheid, O. Mattelaer and T. Reiter, UFO The Universal FeynRules Output, Comput. Phys. Commun. 183 (2012) 1201 [arXiv:1108.2040]
 [INSPIRE].
- [114] C. Degrande, O. Mattelaer, R. Ruiz and J. Turner, Fully-Automated Precision Predictions for Heavy Neutrino Production Mechanisms at Hadron Colliders, Phys. Rev. D 94 (2016) 053002 [arXiv:1602.06957] [INSPIRE].
- [115] P. Coloma, E. Fernández-Martínez, M. González-López, J. Hernández-García and Z. Pavlovic, GeV-scale neutrinos: interactions with mesons and DUNE sensitivity, Eur. Phys. J. C 81 (2021) 78 [arXiv:2007.03701] [INSPIRE].

- [116] F. Staub, SARAH 3.2: Dirac Gauginos, UFO output, and more, Comput. Phys. Commun. 184 (2013) 1792 [arXiv:1207.0906] [INSPIRE].
- [117] F. Staub, SARAH 4: A tool for (not only SUSY) model builders, Comput. Phys. Commun. 185 (2014) 1773 [arXiv:1309.7223] [INSPIRE].
- [118] P. Artoisenet, R. Frederix, O. Mattelaer and R. Rietkerk, Automatic spin-entangled decays of heavy resonances in Monte Carlo simulations, JHEP 03 (2013) 015 [arXiv:1212.3460] [INSPIRE].
- [119] T. Sjöstrand et al., An introduction to PYTHIA 8.2, Comput. Phys. Commun. 191 (2015) 159 [arXiv:1410.3012] [INSPIRE].
- [120] ATLAS collaboration, Search for massive, long-lived particles using multitrack displaced vertices or displaced lepton pairs in pp collisions at $\sqrt{s} = 8$ TeV with the ATLAS detector, Phys. Rev. D 92 (2015) 072004 [arXiv:1504.05162] [INSPIRE].
- [121] ATLAS collaboration, Search for long-lived, massive particles in events with displaced vertices and missing transverse momentum in $\sqrt{s} = 13 \text{ TeV } pp$ collisions with the ATLAS detector, Phys. Rev. D 97 (2018) 052012 [arXiv:1710.04901] [INSPIRE].
- [122] ATLAS collaboration, Search for long-lived, massive particles in events with a displaced vertex and a muon with large impact parameter in pp collisions at $\sqrt{s} = 13$ TeV with the ATLAS detector, Phys. Rev. D 102 (2020) 032006 [arXiv:2003.11956] [INSPIRE].
- [123] A.C. Vincent, E.F. Martinez, P. Hernández, M. Lattanzi and O. Mena, Revisiting cosmological bounds on sterile neutrinos, JCAP 04 (2015) 006 [arXiv:1408.1956] [INSPIRE].
- [124] N. Sabti, A. Magalich and A. Filimonova, An Extended Analysis of Heavy Neutral Leptons during Big Bang Nucleosynthesis, JCAP 11 (2020) 056 [arXiv:2006.07387] [INSPIRE].
- [125] A. Boyarsky, M. Ovchynnikov, O. Ruchayskiy and V. Syvolap, Improved big bang nucleosynthesis constraints on heavy neutral leptons, Phys. Rev. D 104 (2021) 023517
 [arXiv:2008.00749] [INSPIRE].
- [126] ATLAS collaboration, Search for heavy Majorana neutrinos with the ATLAS detector in pp collisions at $\sqrt{s} = 8 \text{ TeV}$, JHEP 07 (2015) 162 [arXiv:1506.06020] [INSPIRE].
- [127] ATLAS collaboration, Search for a right-handed gauge boson decaying into a high-momentum heavy neutrino and a charged lepton in pp collisions with the ATLAS detector at $\sqrt{s} = 13 \text{ TeV}$, Phys. Lett. B **798** (2019) 134942 [arXiv:1904.12679] [INSPIRE].
- [128] P.S.B. Dev, A. Pilaftsis and U.-k. Yang, New Production Mechanism for Heavy Neutrinos at the LHC, Phys. Rev. Lett. 112 (2014) 081801 [arXiv:1308.2209] [INSPIRE].
- [129] D. Alva, T. Han and R. Ruiz, Heavy Majorana neutrinos from Wγ fusion at hadron colliders, JHEP 02 (2015) 072 [arXiv:1411.7305] [INSPIRE].
- [130] A. Manohar, P. Nason, G.P. Salam and G. Zanderighi, How bright is the proton? A precise determination of the photon parton distribution function, Phys. Rev. Lett. 117 (2016) 242002 [arXiv:1607.04266] [INSPIRE].