Int. J. Environ. Res. Public Health 2014, 11, 12575-12581; doi:10.3390/ijerph111212575

OPEN ACCESS

International Journal of Environmental Research and Public Health ISSN 1660-4601 www.mdpi.com/journal/ijerph

Commentary

Importance of All Movement Behaviors in a 24 Hour Period for Overall Health

Jean-Philippe Chaput ^{1,*}, Valerie Carson ², Casey E. Gray ¹ and Mark S. Tremblay ¹

- ¹ Healthy Active Living and Obesity Research Group, Children's Hospital of Eastern Ontario Research Institute, 401 Smyth Road, Ottawa, ON K1H 8L1, Canada; E-Mails: casgray@cheo.on.ca (C.E.G.); mtremblay@cheo.on.ca (M.S.T.)
- ² Faculty of Physical Education and Recreation, W1-34 Van Vliet Centre, University of Alberta, Edmonton, AL T6G 2H9, Canada; E-Mail: vlcarson@ualberta.ca
- * Author to whom correspondence should be addressed; E-Mail: jpchaput@cheo.on.ca; Tel.: +1-613-737-7600 (ext. 3683); Fax: +1-613-738-4800.

External Editor: Rachel Davey

Received: 9 October 2014; in revised form: 24 November 2014 / Accepted: 25 November 2014 / Published: 4 December 2014

Abstract: Physical inactivity and childhood obesity are well-recognized public health concerns that are associated with a range of adverse health outcomes. Historically, the benefits of physical activity (e.g., moderate-to-vigorous physical activity—MVPA) to overall health have dominated discussions and emerging evidence indicates that a broader, more integrated approach is needed to better understand and address current public health crises. Existing guidelines for children and youth around the world only focus on MVPA, and recently sedentary behavior, despite an accumulating body of evidence showing that light-intensity physical activity (LPA) such as walking can provide important health benefits. Furthermore, there is accumulating support for the importance of adequate sleep and that these behaviors moderate the health impact of each other. Ignoring the other components of the movement continuum (*i.e.*, sleep, sedentary time, LPA) while focusing efforts exclusively on MVPA (accounting for <5% of the time in a 24 h period) limits the potential to optimize the health benefits of movement behaviors. In order to address this limitation, experts in Canada are currently developing the world's first *Integrated 24 Hour Movement Behaviour Guidelines for Children and Youth* to help advance an integrated

healthy active living agenda that has the potential to significantly improve the overall health and well-being of children and youth.

Keywords: sleep; sedentary behavior; physical activity; exercise; health; children

1. Introduction

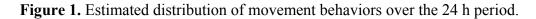
Human movement has been a necessity for survival throughout evolution. However, sitting has become the new norm in today's environment despite the fact that we have not genetically adapted to this sedentary lifestyle [1]. It is now common to refer to physical activity as having "health benefits", even though the active state is the normal biological condition for metabolic processes [2,3]. Lack of human movement should rather be perceived as "abnormal" and associated with numerous health risks [4,5].

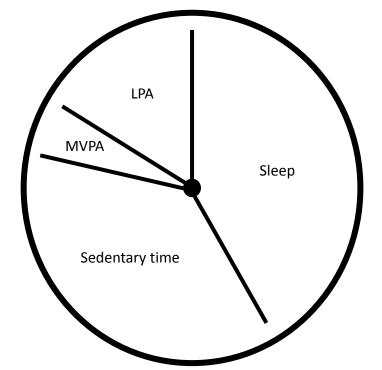
Physical inactivity and childhood obesity represent pervasive, and arguably the greatest, health challenges to our children today [6,7]. There is no easy solution to these serious public health threats and they need to be addressed by a range of strategies to maximize success. One of the strategies is to find ways to increase overall physical activity of children. However, health research has mainly focused on the impact of moderate-to-vigorous physical activity (MVPA), or even high-intensity physical activity, on various health outcomes. Although this approach has resulted in important contributions to the field, emerging evidence indicates that a broader, more inclusive and more integrated approach to understanding and promoting human movement is required to better address the current public health crisis of physical inactivity and childhood obesity.

There is no doubt that MVPA provides many important health benefits. However, MVPA only accounts for a small proportion (<5%) of the 24 h day, even among active children and youth. In contrast, sleep ($\sim40\%$), sedentary behavior ($\sim40\%$) and LPA ($\sim15\%$) make up approximately 95% of the day (Figure 1). Ignoring other components of the movement continuum while focusing efforts on MVPA limits our understanding of how habitual movement behaviors interact to impact children's health. Indeed, recent efforts to address the single-minded focus on MVPA have led to a proliferation of sedentary behavior research and to the creation of the world's first sedentary behavior guidelines for children and youth [8–10].

There is accumulating evidence that excessive sedentary behavior, particularly screen-based sedentary behavior (*e.g.*, television viewing), has unfavorable effects on various health indicators, independent of MVPA [8,9]. Likewise, short sleep duration is associated with many adverse health outcomes including obesity, type 2 diabetes, depression, suicidal ideation, and poor academic performance [11–14]. This issue is of particular concern since a decrease in sleep duration has been observed over the past decades in children and adolescents [15,16]. Finally, a growing body of evidence indicates that spending more waking hours in LPA compared to sedentary pursuits can provide health benefits [17–19]. Reallocating sedentary time to LPA (*e.g.*, TV watching to active play) is of substantial public health interest given that it is not feasible to participate in MVPA during all waking hours. Breaking up sedentary time with LPA is a more achievable and viable goal for increasing movement (*i.e.*, number of steps per day) and acquiring associated health benefits than focusing solely on MVPA. However, current physical activity guidelines only focus on MVPA

(and recently sedentary behavior) and do not take into consideration other important movement/ non-movement behaviors that occur throughout the day. This issue is important because having one "unhealthy" movement behavior can moderate the health benefits of another. For example, the health benefits of MVPA can be mitigated if children have poor sleep habits and/or engage in excessive sedentary behavior [20]. Conversely, increased physical activity could well decrease the detrimental effects of insufficient sleep and/or extended periods of sitting in some individuals [21,22].





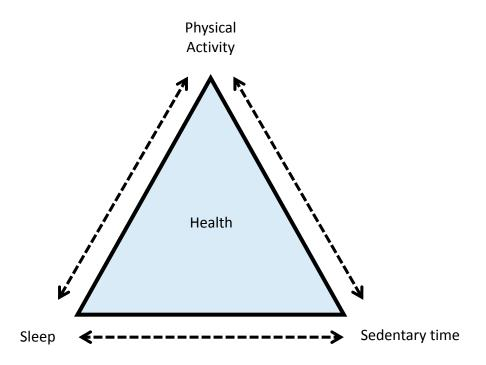
LPA, light-intensity physical activity; MVPA, moderate-to-vigorous physical activity.

2. Is There a Need for 24 Hour Movement Behavior Guidelines?

Within a 24 h period, movement occurs on a continuum from sleep (*i.e.*, no/low movement) to vigorous-intensity physical activity (*i.e.*, high movement). However, current guidelines are missing information on at least two important movement behaviors: LPA and sleep. Ignoring important components of the 24 h day is unfortunate as new research shows that all movement behaviors and how they interact in a 24 h period have important health implications [23,24]. A body of behavior change research indicates that an integrated or holistic approach, which incorporates all movement behaviors, will result in a larger impact on health indicators compared to an approach that only focuses on single behaviors [25]. Based on Rogers' diffusion of innovations theory [26], integrated guidelines are more likely to be adopted if they are perceived to offer a relative advantage over individual guidelines. Indeed, preliminary work by our group indicates that less than 40% of pediatricians surveyed across Canada reported they almost always make physical activity and sedentary behavior recommendations to parents/caregivers of children and youth at regular checkups [27], whereas 76% stated they would be more likely to counsel patients on physical activity, sedentary behavior and sleep if one integrated guideline document outlining recommendations for all these behaviors existed.

Given the current inactivity and obesity crisis, a new approach that can have a larger impact over our current approaches is desperately needed. Therefore, it is time that we adopt a paradigm that integrates, not segregates, movement behaviors (Figure 2).

Figure 2. Interactions between movement and non-movement behaviors to collectively impact health.



In order to address this issue, experts in Canada are currently developing the world's first *Integrated 24 Hour Movement Behaviour Guidelines for Children and Youth* (aged 5–17 years). These guidelines will include all intensities of physical activity (light, moderate, vigorous), sedentary behavior, and sleep. They also follow established protocols for clinical practice guideline development [28], and involve a large team of researchers, knowledge users, and international collaborators. These new guidelines will help children, youth, parents, educators, public health/health care professionals, and governments easily understand the importance of all movement behaviors in a 24 h period. This evidence-informed approach will help to advance an integrated healthy active living agenda that has the potential to significantly contribute to the improvement of overall health and well-being among children and youth in Canada and worldwide.

3. Conclusions

The clustering and interactions among movement and non-movement behaviors suggest that all components of the 24 h movement continuum should be targeted to maximize health benefits. Participating in regular MVPA and minimizing sedentary behaviors (especially screen time) have been shown to provide numerous important health benefits [4,5,8,9]. In a similar manner, having healthy sleep hygiene and reallocating sedentary time to LPA have also been reported to provide valuable positive health benefits [13,14,17,19]. However, no recommendations or guidelines exist at present that follow an integrated approach including all components of the 24 h day. We believe that it is time

to adopt a more holistic approach in this field of research and hope that other jurisdictions around the world will also follow this direction.

Acknowledgments

Jean-Philippe Chaput holds a Junior Research Chair in Healthy Active Living and Obesity Research.

Author Contributions

Jean-Philippe Chaput wrote the first draft of the manuscript. Valerie Carson, Casey E. Gray and Mark S. Tremblay helped to write the final manuscript and revised it critically.

Conflicts of Interest

The authors declare no conflict of interest.

References

- 1. Dunstan, D.W.; Howard, B.; Healy, G.N.; Owen, N. Too much sitting—A health hazard. *Diabetes Res. Clin. Pract.* **2012**, *97*, 368–376.
- 2. Hawley, J.A.; Holloszy, J.O. Exercise: It's the real thing! Nut. Rev. 2009, 67, 172–178.
- 3. Booth, F.W.; Lees, S.J. Physically active subjects should be the control group. *Med. Sci. Sport. Exercise* **2006**, *38*, 405–406.
- 4. Chaput, J.P.; Klingenberg, L.; Rosenkilde, M.; Gilbert, J.A.; Tremblay, A.; Sjödin, A. Physical activity plays an important role in body weight regulation. *J. Obes.* **2011**, *2011*, 1–11.
- 5. Tremblay, A.; Therrien, F. Physical activity and body functionality: Implications for obesity prevention and treatment. *Can. J. Physiol. Pharmacol.* **2006**, *84*, 149–156.
- Hallal, P.C.; Anderssen, L.B.; Bull, F.C.; Guthold, R.; Haskell, W.; Ekelund, U.; Lancet Physical Activity Series Working Group. Global physical activity levels: Surveillance progress, pitfalls, and prospects. *Lancet* 2012, *380*, 247–257.
- Swinburn, B.A.; Sacks, G.; Hall, K.D.; McPherson, K.; Finegood, D.T.; Moodie, M.L.; Gortmaker, S.L. The global obesity pandemic: Shaped by global drivers and local environments. *Lancet* 2011, 378, 804–814.
- 8. Tremblay, M.S.; Colley, R.C.; Saunders, T.J.; Healy, G.N.; Owen, N. Physiological and health implications of a sedentary lifestyle. *Appl. Physiol. Nutr. Metab.* **2010**, *35*, 725–740.
- Tremblay, M.S.; LeBlanc, A.G.; Kho, M.E.; Saunders, T.J.; Larouche, R.; Colley, R.C.; Goldfield, G.; Gorber, S.C. Systematic review of sedentary behaviour and health indicators in school-aged children and youth. *Int. J. Behav. Nutr. Phys. Act.* 2011, *8*, doi:10.1186/1479-5868-8-98.
- Tremblay, M.S.; LeBlanc, A.G.; Janssen, I.; Kho, M.E.; Hicks, A.; Murumets, K.; Colley, R.C.; Duggan, M. Canadian sedentary behaviour guidelines for children and youth. *Appl. Physiol. Nutr. Metab.* 2011, *36*, 59–64.
- Owens, J.; Adolescent Sleep Working Group and Committee on Adolescence. Insufficient sleep in adolescents and young adults: An update on causes and consequences. *Pediatrics* 2014, *134*, 921–932.

- 12. Schmid, S.M.; Hallschmid, M.; Schultes, B. The metabolic burden of sleep loss. *Lancet Diabetes Endocrinol.* **2014**, in press.
- 13. Chaput, J.P.; Tremblay, A. Insufficient sleep as a contributor to weight gain: An update. *Curr. Obes. Rep.* **2012**, *1*, 245–256.
- Gruber, R.; Wiebe, S.T.; Wells, S.A.; Cassoff, J.; Monson, E. Sleep and academic success: Mechanisms, empirical evidence, and interventional strategies. *Adolesc. Med. State Art Rev.* 2010, 21, 522–541.
- 15. Matricciani, L.; Olds, T.; Petkov, J. In search of lost sleep: Secular trends in the sleep time of school-aged children and adolescents. *Sleep Med. Rev.* **2012**, *16*, 203–211.
- 16. Leger, D.; Beck, F.; Richard, J.B.; Godeau, E. Total sleep time severely drops during adolescence. *PLoS One* **2012**, *7*, doi:10.1371/journal.pone.0045204.
- Buman, M.P.; Winkler, E.A.; Kurka, J.M.; Hekler, E.B.; Baldwin, C.M.; Owen, N.; Ainsworth, B.E.; Healy, G.N.; Gardiner, P.A. Reallocating time to sleep, sedentary behaviors, or active behaviors: Associations with cardiovascular disease risk biomarkers, NHANES 2005–2006. *Amer. J. Epidemiol.* 2014, 179, 323–334.
- 18. Stone, M.R.; Faulkner, G.E. Outdoor play in children: Associations with objectively-measured physical activity, sedentary behavior and weight status. *Prev. Med.* **2014**, *65*, 122–127.
- Carson, V.; Ridgers, N.D.; Howard, B.J.; Winkler, E.A.; Healy, G.N.; Owen, N.; Dunstan, D.W.; Salmon, J. Light-intensity physical activity and cardiometabolic biomarkers in U.S. adolescents. *PLoS One* 2013, *8*, doi:10.1371/journal.pone.0071417.
- Chaput, J.P.; Leduc, G.; Boyer, C.; Bélanger, P.; LeBlanc, A.G.; Borghese, M.M.; Tremblay, M.S. Objectively measured physical activity, sedentary time and sleep duration: independent and combined associations with adiposity in Canadian children. *Nutr. Diabetes* 2014, *4*, doi:10.1038/nutd.2014.14.
- Zagaar, M.; Dao, A.; Alhaider, I.; Alkadhi, K. Regular treadmill exercise prevents sleep deprivation-induced disruption of synaptic plasticity and associated signaling cascade in the dentate gyrus. *Mol. Cell. Neurosci.* 2013, 56, 375–383.
- Mônico-Neto, M.; Antunes, H.K.; Dattilo, M.; Medeiros, A.; Souza, H.S.; Lee, K.S.; de Melo, C.M.; Tufik, S.; de Mello, M.T. Resistance exercise: A non-pharmacological strategy to minimize or reverse sleep deprivation-induced muscle atrophy. *Med. Hypotheses* 2013, *80*, 701–705.
- 23. Ferrar, K.; Chang, C.; Li, M.; Olds, T.S. Adolescent time use clusters: A systematic review. *J. Adolesc. Health* **2013**, *52*, 259–270.
- 24. Schuit, A.J.; van Loon, A.J.; Tijhuis, M.; Ocke, M. Clustering of lifestyle risk factors in a general adult population. *Prev. Med.* **2002**, *35*, 219–224.
- 25. Prochaska, J.O. Multiple health behavior research represents the future of preventive medicine. *Prev. Med.* **2008**, *46*, 281–285.
- 26. Rogers, E.M. Diffusion of Innovations, 5th ed.; Free Press: New York, NY, USA, 2003.
- 27. Carson, V.; Leblanc, C.M.; Moreau, E.; Tremblay, M.S. Paediatricians' awareness of, agreement with and use of the new Canadian Physical Activity and Sedentary Behaviour Guidelines for children and youth zero to 17 years of age. *Paediatr. Child. Health* **2013**, *18*, 538–542.

 Tremblay, M.S.; Haskell, W.L. From science to physical activity guidelines. In *Physical Activity* and *Health*, 2nd ed.; Bouchard, C., Blair, S.N., Haskell, W.L., Eds.; Human Kinetics: Champaign, IL, USA, 2012, pp. 359–378.

 \bigcirc 2014 by the authors; licensee MDPI, Basel, Switzerland. This article is an open access article distributed under the terms and conditions of the Creative Commons Attribution license (http://creativecommons.org/licenses/by/4.0/).