

# NIH Public Access Author Manuscript

J Int Neuropsychol Soc. Author manuscript; available in PMC 2013 July 01.

Published in final edited form as:

J Int Neuropsychol Soc. 2012 July ; 18(4): 773–780. doi:10.1017/S1355617712000446.

# Increased Capacity to Delay Reward in Anorexia Nervosa

Joanna Steinglass<sup>1</sup>, Bernd Figner<sup>2,3</sup>, Staci Berkowitz<sup>4</sup>, H. Blair Simpson<sup>1</sup>, Elke U. Weber<sup>2,5</sup>, and B. Timothy Walsh<sup>1</sup>

<sup>1</sup>Department of Psychiatry, Columbia University Medical Center/New York State Psychiatric Institute, New York, New York <sup>2</sup>Center for Decision Sciences, Columbia University, New York, New York <sup>3</sup>Department of Psychology, University of Amsterdam, The Netherlands <sup>4</sup>Department of Psychology, Drexel University, Philadelphia, Pennsylvania <sup>5</sup>Graduate School of Business, Columbia University, New York, New York

# Abstract

Individuals with anorexia nervosa (AN) are often characterized as possessing excessive selfcontrol and are unusual in their ability to reduce or avoid the consumption of palatable foods. This behavior promotes potentially life-threatening weight loss and suggests disturbances in reward processing. We studied whether individuals with AN showed evidence of increased self-control by examining the tendency to delay receipt of a monetary, non-food related, reward. Underweight AN (n=36) and healthy controls (HC, n=28) completed a monetary intertemporal choice task measuring delay discounting factor. Individuals with AN reduced the value of a monetary reward over time significantly less than HC (F[1,61]=5.03, p=0.029). Secondary analyses indicated that the restricting subtype of AN, in particular, showed significantly less discounting than HC (F[1,46]=8.3, p=0.006). These findings indicate that some individuals with AN show less temporal discounting than HC, suggestive of enhanced self-control that is not limited to food consumption. This is in contrast to other psychiatric disorders, e.g. substance abuse, which are characterized by greater discounting. Though preliminary, these findings suggest that excessive self-control may contribute to pathological processes and individuals with AN may have neuropsychological characteristics that enhance their ability to delay reward and thereby may help to maintain persistent food restriction.

#### Keywords

eating disorders; temporal discounting; neuroeconomics; self-control; delay discounting; neuropsychology

# INTRODUCTION

As many as 1% of young women develop anorexia nervosa (AN), and 1/10<sup>th</sup> as many men (Hudson, Hiripi, Pope, & Kessler, 2007). The mortality rate among these young people is considerably elevated, and has been estimated to be 18-fold higher than that of individuals

<sup>&</sup>lt;sup>1</sup>Corresponding Author: Joanna Steinglass, MD, 1051 Riverside Drive, Unit 98, New York, NY 10032, Phone: 212–543–6742, Fax: 212–543–5607, Js1124@columbia.edu.

Financial Disclosures

Dr Walsh has received research support from AstraZeneca. Drs. Figner, Steinglass and Weber and Staci Berkowitz report no biomedical financial interests or potential conflicts of interest.

A preliminary report on these data was presented at the Annual Meeting of the Eating Disorders Research Society, Boston, MA, Oct 7–9, 2010.

Steinglass et al.

of similar age in the general population (Arcelus, Mitchell, Wales, & Nielsen, 2011; Sullivan, 1995). This illness is often chronic, with 30–50% of hospitalized patients requiring re-hospitalization within one year of discharge (Channon, DeSilva, Hemsley, & Perkins, 1989; Eckert, Halmi, Marchi, Grove, & Crosby, 1995). AN is characterized behaviorally by maintenance of an abnormally low body weight and repetitive, ritualized behaviors to control eating. In addition to denying primary impulses (e.g., the consumption of food), individuals are often described as eschewing other pleasures (Frank, et al., 2005; Kaye, Fudge, & Paulus, 2009). For example, the lives of some Italian saints who avoided food intake as a symbol of "denial of the flesh" may reflect early cases of AN (Bell, 1985). Psychoanalytic formulations described individuals with AN as highly self-controlled, "good girls" (Bruch, 1978) with perfectionist temperaments (Deep, Nagy, Weltzin, Rao, & Kaye, 1995; Strober, 1980). Although self-starvation is currently thought to be culturally influenced by ideals of thinness, this core behavioral manifestation of AN has been unchanged through history (Keel & Klump, 2003). Individuals with AN make decisions that defy rational explanation – they persistently choose to restrict food intake (e.g., to avoid meals and the consumption of highly palatable food) in the interest of a potential future reward (further weight loss), even when such behavior is life-threatening.

The current study draws on advances in the understanding of decision making, specifically from the fields of psychology and behavioral economics, in an attempt to better understand the persistent maladaptive behavior characteristic of AN. Motivated behaviors often include a choice between immediate and delayed consumption of rewards. Extensive research in humans and animals has demonstrated that a delayed reward typically is not considered to be as valuable as an immediate reward of equal magnitude (Cardinal, 2006; Hardisty & Weber, 2009; Mazur, 1987). This de-valuing of a reward in the future is termed "delay discounting" or "temporal discounting." Individuals differ in the degree to which they discount, or reduce, the value of a delayed reward. An individual's tendency to discount is stable over time (Kirby, 2009a; Mischel, Shoda, & Rodriguez, 1989) and has trait-like characteristics (Odum, 2011). Discount rates, assessed even with simple monetary choices, have meaningful behavioral correlates (Chabris, Laibson, Morris, Schuldt, & Taubinsky, 2008): greater discounting is associated with impulsive shopping, smoking, and gambling (Bickel, Odum, & Madden, 1999; Kirby, 2009b), and delay of reward in preschool children has been shown to predict higher achievement in adolescence and adulthood (Ayduk, et al., 2000; Mischel, et al., 1989). Many maladaptive health-related behaviors involve the choice of an immediate reward (e.g., cigarettes, drugs) without appropriate consideration of future rewards (i.e., health). Discounting of value has been shown to be greater in populations with substance abuse disorders(Bickel, et al., 2007; Kirby & Petry, 2004; Mackillop, et al., 2011), and other "impulsive" disorders (Madden, Francisco, Brewer, & Stein, 2011). AN may be relatively unusual among behavioral disorders in that the maladaptive behavior involves foregoing the immediate reward of food in favor of a future, potential reward (further weight loss). Whether excessive self-control can contribute to psychopathology has not been explored.

Temporal discounting can be assessed by asking individuals to make a series of choices between an immediately available amount of money versus a greater amount available after some time delay. Such tasks have been extensively used in behavioral economics and decision-making research (Berns, Laibson, & Loewenstein, 2007). The rate at which an individual reduces the value of future rewards can be mathematically modeled, allowing calculation of an individual's discount rate (Cardinal, 2006). We are aware of only one study of temporal discounting among individuals with eating disorders. Davis et al recently reported that individuals with binge eating disorder showed greater discounting compared to controls (Davis, Patte, Curtis, & Reid, 2010), a finding similar to studies of individuals with substance use and other impulse-control disorders (Mackillop, et al., 2011).

Based on their seemingly excessive self-control, we hypothesized that individuals with AN would show greater ability to delay reward, compared with healthy controls; that is, the tendency to discount future rewards would be less than that of healthy controls.

## METHOD

#### Participants

Participants were individuals with AN or healthy controls (HC) presenting between January 2009 and June 2011 to the New York State Psychiatric Institute/Columbia University Eating Disorders Research Clinic. Eligible patients met DSM IV (APA, 2000) criteria for AN and expressed interest in participating in an inpatient treatment program. Patients who were menstruating were included, consistent with recommendations for DSM-5 (Attia & Roberto, 2009). HC called the clinic in response to advertisements. All participants were screened over the phone for diagnostic eligibility by experienced and trained research assistants, using a semi-structured interview. These phone assessments have been documented to be of high reliability for DSM-IV diagnoses of eating disorders, especially for AN (Sysko R, personal communication). Individuals were excluded if they had a known history of a neurological disorder or injury, history of learning or developmental disability, or reported drug or alcohol abuse in the last 6 months. HC were included if they had no current or past psychiatric illness, including any history of an eating disorder, and had a BMI in the normal range (18–25 kg/m<sup>2</sup>). Additional exclusion criteria for HC were significant medical illness, or current psychotropic medication. This study was approved by the New York State Psychiatric Institute Institutional Review Board, and all participants gave written informed consent.

#### Procedures

All study procedures occurred on one day. Height and weight were measured on a beam balance scale (Detecto, Webb City, MO). Participants were administered the Wechsler Test of Adult Reading (WTAR) (Wechsler, 2001) to estimate pre-morbid IQ, a demographics questionnaire, and the Intertemporal Choice Task (Weber, et al., 2007).

The demographics questionnaire provided self-report information on education, employment, and household income. As the primary outcome in this study measures decision-making around monetary choices, socioeconomic status was assessed in several ways: household income, employment status, financial independence and degree of education. Household income was measured on a scale with the following categories, 1 = <\$10,000, 2 = \$10,000–19,999, 3 = \$20,000–34,999, 4 = \$35,000–49,999, 5 = \$50,000–99,999, 6 = \$100,000–199,999, and 7 = \$200,000. Employment status was categorized as unemployed, employed part time, or employed full time. Education level was assessed both as years of education and highest level of education achieved (high school or less, college degree, graduate degree). The intertemporal choice task is described below.

#### Intertemporal Choice Task

An intertemporal choice titration procedure was used to assess participants' discount factor (Weber, et al., 2007), i.e., the magnitude of reduction in the present value of a future reward. Participants were asked to choose between an amount of money (in the form of an Amazon.com gift certificate) available immediately ("smaller-sooner") versus a larger amount offered later in time ("larger-later"). The task had real-life consequences to elicit true preferences. Participants were instructed that they had a 1 in 3 chance of receiving an actual Amazon.com gift card corresponding to their indicated preference, determined by a random draw upon completion of the task. Economists describe such compensation schemes as making the elicitation of true preferences "incentive compatible," meaning that the task

has real-life consequences. All participants were additionally compensated \$10 for study participation.

The task consists of a series of binary choices in which participants indicate their preferred option in each of 13 choices, each between a smaller-sooner and a larger-later reward. In this titration procedure, the time frame is the same for each choice (now or 3 months from now) and the discount factor is derived by determining the switch-point (see below). Two sets of 13 choices were administered to each participant, resulting in a total of 26 binary choices. One set used Accelerate-framing, the other Delay-framing of the decision. In the Accelerate set, participants were instructed that they would receive a gift certificate of \$80 in three months (larger-later), but that they could instead choose to receive a gift certificate for a smaller amount of money immediately (smaller-sooner); the larger-later amount was fixed while the smaller-sooner amount increased from \$25 to \$80 in \$5 increments, resulting in a total of 13 Accelerate binary choices. In the Delay set, participants were instructed that they would receive a \$45 gift certificate immediately (smaller-sooner), but that they could choose to receive a larger amount of money in 3 months (larger-later); the smaller-sooner was fixed while larger-later increased from \$45 to \$100 in \$5 increments, resulting in a total of 13 Delay binary choices. A separate discount factor was determined for each individual for each of the two choice sets. The discount factor was derived as implied by participants' indifference point between smaller-sooner and larger-later, when they switched from lagerlater to smaller-sooner (in the Accelerate set) or from smaller-sooner to larger-later (in the Delay set). Discount factor was calculated as  $\delta = (x_1/x_2)^{(1/(t^2-t^1))}$  (Read, 2001; Weber, et al., 2007), where the amount to be received immediately was  $x_1$  and the amount to be received in 3 months was x<sub>2</sub>; and t2-t1 referred to the difference in time to receive the amount, which in this study was 1/4 year. If there is no discounting, the discount factor is 1. Values closer to 0 (smaller numbers) indicate greater discounting, which can be understood as a greater tendency to choose the immediate reward. To illustrate, larger numbers such as a discount factor of 0.99, indicate that the individual assesses the delayed reward as closer to its numeric value. This procedure for assessing a discount factor is independent of hyperbolic modeling or area under the curve analyses, and has been shown to be a sensitive measure of temporal discounting (Weber, et al., 2007).

#### **Data Analysis**

Demographic characteristics were compared between diagnostic groups (AN vs. HC) using independent sample *t*-tests for continuous variables (age, years of education, WTAR standardized score and BMI). Ethnicity and marital status were compared using Chi-square analyses. Non-parametric tests (Mann-Whitney U test) were used to compare ordinal variables (household income, level of education, employment status, and financial independence). Clinical characteristics were compared across subtype (HC, AN-R and AN-BP) with ANOVA for continuous variables and with Kruskall Wallis for ordinal measures.

The primary analysis was a repeated-measures ANCOVA with discount factor as the dependent variable, diagnosis (AN vs. HC) as a between-subjects variable, framing (Accelerate versus Delay) set as within-subjects variable, and substance abuse history as a covariate. Although recent history of substance abuse (within 6 months) was an exclusion criterion, some individuals with AN had a prior history of substance abuse or dependence (n=6). Given the known relationship between substance abuse and delay discounting (Mackillop, et al., 2011), the presence of a prior history of substance abuse or dependence was included as a covariate, and analyses were repeated excluding these individuals. In addition, repeated measures ANCOVA was used to compare the discount factor across 3 groups, with AN divided by subtype: AN, restricting (AN-R), AN, binge purge (AN-BP), and HC. Significant effects of subtype were followed by post-hoc repeated measures ANCOVAs for pair-wise comparisons. Association between discount factor (Accelerate and

Delay) and BMI was assessed using Pearson's correlation. Statistical tests were two-tailed with level of significance set at  $\alpha$ =0.05. Data analyses were conducted using SPSS version 18.0.

## RESULTS

Recruitment consisted of 39 individuals with AN and 32 HC; all participants were female. Of these, 4 HC and 3 AN completed only part of the task (among HC, 2 were missing the Accelerate set and 2 were missing the Delay set; among AN, 2 were missing the Accelerate set and 1 was missing the Delay set). These individuals were not included in data analyses, thus the final sample included 36 AN and 28 HC. Clinical characteristics are described in Table 1. Six individuals were found to have a prior history of substance abuse, 3 with restricting subtype and 3 with binge-purge subtype. All participants scored within the normal range on the WTAR estimate of pre-morbid IQ. While there was no significant group difference on the WTAR standardized score, there was a significant difference between groups in years of education (see Table 1), with AN having on average fewer years of education. There was no association between years of education and discount factor in this sample (Accelerate: r(61)=0.10, p = 0.44; Delay: r(61)=-0.01, p = 0.93). Age has been shown to be associated with discount rate (Steinberg, et al., 2009), but in this sample there was no relationship between age and discount factor (Accelerate: r(62)=-0.19, p=0.13; Delay: r(62) = -0.04, p = 0.78) and age did not differ between groups. Groups did not differ in household income, employment, financial dependence, or level of education.

Clinical and demographic characteristics were also compared across HC, AN-R and AN-BP. There were no significant differences between these three groups in age (F[2,61]=0.73, p=0.49), years of education (F[2,60]=2.71, p = 0.08), or WTAR (F[2,58]=2.97, p=0.06). BMI differed significantly, as expected, (F[2,61]=53.0, p<0.001) but post-hoc tests showed no difference in BMI between AN-R and AN-BP (LSD=0.77, p=0.49). Non-parametric tests showed no difference between groups in household income (X<sup>2</sup>=3.1, p=0.21), employment status (X<sup>2</sup>=0.6, p=0.74), financial dependence (X<sup>2</sup>=2.1, p=0.34), or level of education (X<sup>2</sup>=4.8, p=0.09).

Mean discount factors are shown in Figures 1 and 2. The mean discount factor was significantly greater in AN compared to HC, indicating that the value of the reward remained closer to its numeric value for the AN group (F[1,61]=5.03, p=0.029), see Figure 1.

There was also a significant effect of framing (F[1,61]=12.2, p = 0.001) and of history of substance abuse (F[1,61]=4.40, p=0.04). Delay (vs. Accelerate) framing and a history of substance abuse were each associated with greater discounting. There was no significant interaction between framing and either history of substance abuse (F[1,61]=0.38, p=0.54) or diagnosis (F[1,61]=0.08, p=0.13). A significant difference was also observed across HC, AN-R and AN-BP in mean discount factor, see Figure 2 (F[2,60]=3.62, p =0.033), with a significant effect of framing (F[1,60]=13.6, p <0.001) and no interaction effect between framing and subtype (F[2,60]=1.22, p = 0.30) or substance abuse history (F[1,60]=0.30, p=0.59). Post-hoc repeated measures ANCOVAs revealed a significant difference between AN-R and HC only (F[1,46]=8.3, p=0.006; HC v AN-BP: F[1,40]=0.5, p=0.51; AN-R v AN-BP: F[1,33]=1.61, p=0.21).

When individuals with a history of substance abuse are excluded from the sample, the significant effect of diagnosis persists (F[1,58]=4.59, p=0.04), as does the effect of subtype (F[2,57]=3.8, p=0.03).

In the full sample, there was no significant correlation between discount factor and BMI (Accelerate: r(62)=-0.07, p=0.57, Delay r(62)=-0.02, p=0.85). Among AN, there was a significant positive association between BMI and discount factor (Accelerate: r(34)=0.46, p=0.005, Delay r(34)=0.43, p=0.009), such that higher BMI was associated with greater tendency to choose larger-later reward.

#### DISCUSSION

This study found that individuals with AN discount rewards in the future *less* than HC. Put simply, one dollar in three months was worth more for the AN group than it was for the HC group. To our knowledge, this is the first study to show less temporal discounting compared with HC in a psychiatric population. Unlike several other psychiatric populations, such as those with substance use disorders, patients with AN are prone to *excessive* self-control: they override the fundamental biological drive to eat and thereby maintain extremely, and dangerously, low body weights. The current results suggest that individuals with AN possess an abnormal ability to maintain the value of a reward over time, which can also be described as an ability to delay receipt of reward that may contribute to the hallmark persistent dieting behavior. While these results will require replication, this preliminary study suggests that the delay discounting construct has implications for psychopathology such that both ends of the spectrum (both impulsivity and excessive self-control) may contribute to psychiatric illness.

The significant difference in temporal discounting was largely attributable to individuals with the restricting subtype of AN. This secondary finding suggests that there may be a difference between AN subtypes such that delay of reward is a more prominent feature of restricting AN. Clinically, these individuals are often described as more "self-controlled." Features of impulsivity, including behavior and cognitive functioning, are more commonly associated with the binge-purge subtype of AN (Waxman, 2009). Furthermore, rates of substance abuse are reported as more common among the binge-purge subtype, and, as noted, substance abuse is associated with greater discounting. Future studies may examine what aspects of AN-restricting subtype are most associated with this abnormal ability to delay reward.

In this sample BMI was positively correlated with discount factor among AN, such that individuals who presented with a lower BMI were more likely to have a smaller discount factor (i.e., greater devaluing of later reward). This finding is somewhat counterintuitive, both because, overall, a higher discount factor was found among AN, and because obesity has been associated with a lower discount factor (Ikeda, Kang, & Ohtake, 2010; Weller, Cook, Avsar, & Cox, 2008). The relationship between BMI and discount factor among AN in this study suggests that starvation may impact temporal discounting. Among HC, temporal discounting is trait-like in that it remains generally stable over time and is associated with other phenomena(Mischel, et al., 1989). Nonetheless, discounting is influenced by contextual factors (Peters & Buchel, 2011), as observed in the framing effect in this study (discussed below). As starvation is known to impact cognition among individuals with AN in other ways (Green, Elliman, Wakeling, & Rogers, 1996), and as blood glucose level has been shown to be associated with less discounting of a future reward among healthy controls (Wang & Dvorak, 2010), it is possible that the acute state of starvation influences the discount factor. It may be that the individual with AN has a greater ability to delay reward – a capacity that may confer benefit in many areas of functioning. This trait is associated with dieting and low weight (Hare, Camerer, & Rangel, 2009; Ikeda, et al., 2010), and may thereby contribute to illness. While underweight, starvation may influence decision making in the opposite direction, pulling the individual toward greater preference for more immediate rewards.

Framing the choices as Accelerate or Delay had a significant effect on discount factor for both groups, consistent with the findings of Weber et al (Weber, et al., 2007), that individuals discount the future more when asked to delay the receipt of reward than when given the opportunity to accelerate the receipt of reward (Lowenstein, 1988). This phenomenon has been proposed to be mediated by the preponderance of thoughts about immediate consumption (Weber, et al., 2007). The presence of this finding in the AN population suggests that their general information processing is not aberrant, i.e., they show the same pattern of behavior as found in the general population. Asymmetric discounting has also been posited to reflect a difference in calculation of loss versus gain (Kahneman & Tversky, 1979). This possibility is worthy of further study in AN, and specifically AN, restricting subtype, where differences in sensitivity to loss and gain have been found in other neurocognitive studies (Wagner, et al., 2007). In the interest of obtaining a broad AN sample in this pilot study, we did not administer a full neurocognitive battery. It is therefore a limitation of the current study that we are not able to evaluate the presence of other cognitive deficits in this group that may have contributed to these findings. In future studies of temporal discounting, other cognitive domains will need to be assessed, as well.

In non-eating disordered populations, some probes of temporal discounting have used quantities of food as the reward, as food can be considered a "primary reward." In general, these studies found that individuals discount food more steeply than money (McClure, Ericson, Laibson, Loewenstein, & Cohen, 2007; Odum, Baumann, & Rimington, 2006). One study has shown that higher percent body fat, among healthy individuals, predicts greater discounting of food (but not money) (Rasmussen, Lawyer, & Reilly, 2009). Interestingly, one study has demonstrated an ability to model delay discounting in food choices among self-reported dieters (Hare, et al., 2009). The reward properties of food in ANare likely to be very complex: among acutely ill patients it is not clear to what degree patients find food subjectively rewarding (Garfinkel, Moldofsky, & Garner, 1979; Santel, Baving, Krauel, Munte, & Rotte, 2006), and whether the value of food reward could be considered similar between patients and controls. Monetary delay discounting tasks are advantageous as a probe of reward functioning that measures the behavior of interest (self-control) yet bypasses the conundrum of food reward. While it is possible that individuals with AN do not assign money the same reward value as their healthy counterparts do, there is less reason for concern as the central pathology of the illness is not related to economics. The temporal discounting paradigm in this study has the advantage that choice preference does not involve learning processes, and therefore findings are not confounded by other cognitive abnormalities among individuals with AN(Green, et al., 1996).

The investigation of delay discounting among acutely ill individuals seeking inpatient treatment is a limitation of this study. It is possible that temporal discounting was impacted by the expectation of starting treatment, and assumptions individuals may have about the utility of money received immediately versus later in the treatment process. This concern is mitigated by the finding that the restricting subtype differed from the binge-purge subtype and these groups were assessed in the same context. While there is no known association between mood and anxiety disorders and discount factor, an additional limitation is the possibility that comorbid diagnoses, which were not formally assessed among the AN group, may have contributed to the findings. Further evaluation of temporal discounting before and after treatment, or compared with other food-restricted populations, would be useful.

The current findings require replication and should be interpreted cautiously. If true, however, the increased self-control implied by the finding of decreased temporal discounting in AN has potentially important implications. Neuroimaging studies have yielded insight into neurobiology underlying the process of decision making between immediate and delayed rewards. Converging evidence across several studies (e.g., (Kable &

Glimcher, 2007; McClure, et al., 2007; McClure, Laibson, Loewenstein, & Cohen, 2004); for overviews, see (Carter, Meyer, & Huettel, 2010)and(Peters & Buchel, 2011)) implicates neural structures involved in reward processing, including dopaminergic midbrain regions and their subcortical and cortical targets such as the ventral striatum and medial prefrontal cortex. In addition, brain regions commonly implicated in control processes such as the lateral prefrontal cortex have also been implicated in temporal discounting (e.g., (Ballard & Knutson, 2009)). Most relevant to our study, a recent brain stimulation study found that transient disruption of lateral prefrontal cortex function in healthy adults resulted in reduced self-control, leading to increased choice of smaller-sooner rewards (Figner, et al., 2010) and thus causally implicating the lateral prefrontal cortex as crucial substrate for self-control in intertemporal choice. The behavioral finding that individuals with AN are prone to choosing the larger-later reward suggests that these individuals may have abnormal functioning in the lateral prefrontal cortex, with excessive activation of this area relative to the mesolimbic dopamine system. That this is particularly true for the patients whose pathology is limited to restrictive intake relative to caloric requirements (without binge eating or compensatory behaviors) suggests that there may be neurocognitive differences that differentiate AN by subtype. Recent studies suggest that the impulsivity characteristic of adolescence is related to the slower maturation of areas of the prefrontal cortex (that play a control role) relative to limbic sub-cortical structures (that play an emotional or motivational role) (Casey, Getz, & Galvan, 2008). Others have shown that impulsivity in adolescence and substance use share common mechanisms (Gladwin, Figner, Crone, & Wiers, 2011). Neuroimaging studies in AN provide support for the possibility that there is abnormal functioning in frontal regions, and hypotheses suggesting abnormal relative functioning between medial and dorsolateral frontal regions have been proposed (Kaye, et al., 2009; Steinglass & Walsh, 2006). As AN commonly begins during adolescence, this neurobiological hypothesis is particularly intriguing.

Further studies of temporal discounting in AN are needed to evaluate the specificity of this finding in AN, neural systems abnormalities that may underlie the tendency to delay receipt of reward, and implications for treatment.

### Acknowledgments

This work was supported by the National Institute of Mental Health (JS, K23 MH076195), the United States National Science Foundation (EW, BF, SES–0922743) and the Swiss National Science Foundation (BF, PA001–15327).

The authors wish to acknowledge Yaakov Stern, PhD for his assistance with direction in this project and Larry Amsel, MD for his comments on the manuscript.

#### References

- APA. Diagnostic and Statistical Manual of Mental Disorders. 4. Washington, D.C: American Psychiatric Association Press; 2000. Text Revision
- Arcelus J, Mitchell AJ, Wales J, Nielsen S. Mortality Rates in Patients With Anorexia Nervosa and Other Eating Disorders: A Meta-analysis of 36 Studies. Archives of General Psychiatry. 2011; 68(7):724–731. [PubMed: 21727255]
- Attia E, Roberto CA. Should amenorrhea be a diagnostic criterion for anorexia nervosa? International Journal of Eating Disorders. 2009; 42(7):581–589. [PubMed: 19621464]
- Ayduk O, Mendoza-Denton R, Mischel W, Downey G, Peake PK, Rodriguez M. Regulating the interpersonal self: strategic self-regulation for coping with rejection sensitivity. Journal of Personality and Social Psychology. 2000; 79(5):776–792. [PubMed: 11079241]
- Ballard K, Knutson B. Dissociable neural representations of future reward magnitude and delay during temporal discounting. Neuroimage. 2009; 45(1):143–150. [PubMed: 19071223]

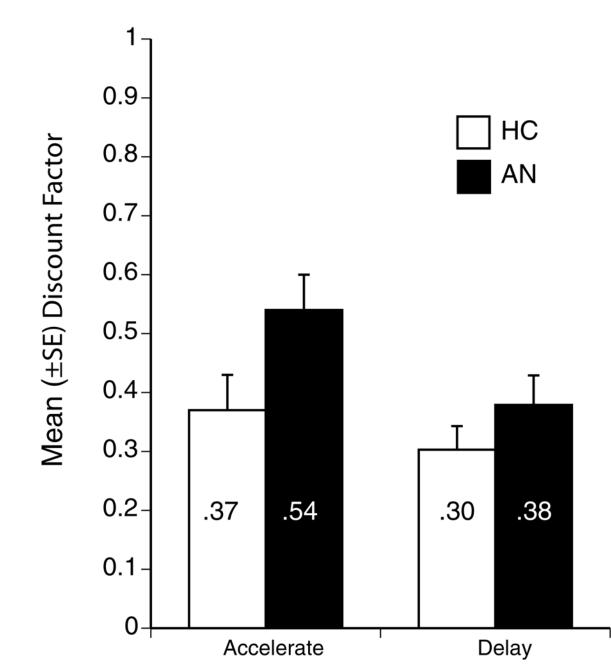
Bell, RB. Holy Anorexia. Chicago: University of Chicago Press; 1985.

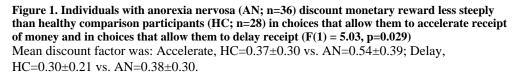
- Berns GS, Laibson D, Loewenstein G. Intertemporal choice--toward an integrative framework. Trends in Cognitive Sciences. 2007; 11(11):482–488. [PubMed: 17980645]
- Bickel WK, Miller ML, Yi R, Kowal BP, Lindquist DM, Pitcock JA. Behavioral and neuroeconomics of drug addiction: competing neural systems and temporal discounting processes. Drug and Alcohol Dependence. 2007; 90(Suppl 1):S85–91. [PubMed: 17101239]
- Bickel WK, Odum AL, Madden GJ. Impulsivity and cigarette smoking: delay discounting in current, never, and ex-smokers. Psychopharmacology (Berl). 1999; 146(4):447–454. [PubMed: 10550495]
- Bruch, Hilde. The Golden Cage: The Enigma of Anorexia Nervosa. New York: Vintage Books; 1978.
- Cardinal RN. Neural systems implicated in delayed and probabilistic reinforcement. Neural Networks. 2006; 19(8):1277–1301. [PubMed: 16938431]
- Carter RM, Meyer JR, Huettel SA. Functional neuroimaging of intertemporal choice models: A review. Journal of Neuroscience, Psychology, and Economics. 2010; 3:27–45.
- Casey BJ, Getz S, Galvan A. The adolescent brain. Developmental Review. 2008; 28(1):62–77. [PubMed: 18688292]
- Chabris CF, Laibson D, Morris CL, Schuldt JP, Taubinsky D. Individual laboratory-measured discount rates predict field behavior. Journal of Risk and Uncertainty. 2008; 37(2–3):237–269. [PubMed: 19412359]
- Channon S, DeSilva WP, Hemsley D, Perkins R. A controlled trial of cognitive-behavioral and behavioral treatment of anorexia nervosa. Behavioral Research and Therapy. 1989; 27:529–535.
- Davis C, Patte K, Curtis C, Reid C. Immediate pleasures and future consequences. A neuropsychological study of binge eating and obesity. Appetite. 2010; 54(1):208–213. [PubMed: 19896515]
- Deep AL, Nagy LM, Weltzin TE, Rao R, Kaye WH. Premorbid onset of psychopathology in long-term recovered anorexia nervosa. International Journal of Eating Disorders. 1995; 17(3):291–297. [PubMed: 7773266]
- Eckert E, Halmi KA, Marchi P, Grove W, Crosby R. Ten-year follow-up of anorexia nervosa: clinical course and outcome. Psychological Medicine. 1995; 25:143–156. [PubMed: 7792349]
- Figner B, Knoch D, Johnson EJ, Krosch AR, Lisanby SH, Fehr E, Weber EU. Lateral prefrontal cortex and self-control in intertemporal choice. Nature Neuroscience. 2010; 13(5):538–539.
- Frank GK, Bailer UF, Henry SE, Drevets W, Meltzer CC, Price JC, Kaye WH. Increased Dopamine D2/D3 Receptor Binding After Recovery from Anorexia Nervosa Measured by Positron Emission Tomography and [(11)C]Raclopride. Biological Psychiatry. 2005; 58(11):908–912. [PubMed: 15992780]
- Garfinkel PE, Moldofsky H, Garner DM. The stability of perceptual disturbances in anorexia nervosa. Psychological Medicine. 1979; 9(4):703–708. [PubMed: 515269]
- Gladwin TE, Figner B, Crone EA, Wiers RW. Addiction, adolescence, and the integration of control and motivation. Developmental Cognitive Neuroscience. 2011; 1:364–376. [PubMed: 22436562]
- Green MW, Elliman NA, Wakeling A, Rogers PJ. Cognitive functioning, weight change and therapy in anorexia nervosa. Journal of Psychiatric Research. 1996; 30(5):401–410. [PubMed: 8923343]
- Hardisty DJ, Weber EU. Discounting future green: money versus the environment. J Exp Psychol Gen. 2009; 138(3):329–340. [PubMed: 19653793]
- Hare TA, Camerer CF, Rangel A. Self-control in decision-making involves modulation of the vmPFC valuation system. Science. 2009; 324(5927):646–648. [PubMed: 19407204]
- Hudson JI, Hiripi E, Pope HG Jr, Kessler RC. The prevalence and correlates of eating disorders in the National Comorbidity Survey Replication. Biological Psychiatry. 2007; 61(3):348–358. [PubMed: 16815322]
- Ikeda S, Kang MI, Ohtake F. Hyperbolic discounting, the sign effect, and the body mass index. Journal of Health Economics. 2010; 29(2):268–284. [PubMed: 20167384]
- Kable JW, Glimcher PW. The neural correlates of subjective value during intertemporal choice. Nature Neuroscience. 2007; 10(12):1625–1633.
- Kahneman D, Tversky A. Prospect theory: An analysis of decision under risk. Econometrica. 1979; 47:263–291.

- Kaye WH, Fudge JL, Paulus M. New insights into symptoms and neurocircuit function of anorexia nervosa. Nature Reviews Neuroscience. 2009; 10(8):573–584.
- Keel PK, Klump KL. Are eating disorders culture-bound syndromes? Implications for conceptualizing their etiology. Psychological Bulletin. 2003; 129(5):747–769. [PubMed: 12956542]
- Kirby KN. One-year temporal stability of delay-discount rates. Psychon Bull Rev. 2009a; 16(3):457– 462. [PubMed: 19451368]
- Kirby KN. One-year temporal stability of delay-discount rates. Psychonomic Bulletin and Review. 2009b; 16(3):457–462. [PubMed: 19451368]
- Kirby KN, Petry NM. Heroin and cocaine abusers have higher discount rates for delayed rewards than alcoholics or non-drug-using controls. Addiction. 2004; 99(4):461–471. [PubMed: 15049746]
- Lowenstein G. Frames of mind in intertemporal choice. Management Science. 1988; 34:200-214.
- Mackillop J, Amlung MT, Few LR, Ray LA, Sweet LH, Munafo MR. Delayed reward discounting and addictive behavior: a meta-analysis. Psychopharmacology (Berl). 2011; 216(3):305–321. [PubMed: 21373791]
- Madden GJ, Francisco MT, Brewer AT, Stein JS. Delay discounting and gambling. Behavioural Processes. 2011; 87(1):43–49. [PubMed: 21352902]
- Mazur, JE. An adjusting procedure for studying delayed reinforcement. In: Commons, ML.; Mazur, JE.; Nevin, JA.; Rachlin, H., editors. Quantitative analyses of behavior: The effect of delay and intervening events on reinforcement value. Vol. 5. Hillsdale, NJ: Erlbaum; 1987. p. 55-73.
- McClure SM, Ericson KM, Laibson DI, Loewenstein G, Cohen JD. Time discounting for primary rewards. The Journal of Neuroscience. 2007; 27(21):5796–5804. [PubMed: 17522323]
- McClure SM, Laibson DI, Loewenstein G, Cohen JD. Separate neural systems value immediate and delayed monetary rewards. Science. 2004; 306(5695):503–507. [PubMed: 15486304]
- Mischel W, Shoda Y, Rodriguez MI. Delay of gratification in children. Science. 1989; 244(4907):933–938. [PubMed: 2658056]
- Odum AL. Delay discounting: trait variable? Behavioural Processes. 2011; 87(1):1–9. [PubMed: 21385637]
- Odum AL, Baumann AA, Rimington DD. Discounting of delayed hypothetical money and food: effects of amount. Behavioural Processes. 2006; 73(3):278–284. [PubMed: 16926071]
- Peters J, Buchel C. The neural mechanisms of inter-temporal decision-making: understanding variability. Trends in Cognitive Sciences. 2011; 15:227–239. [PubMed: 21497544]
- Rasmussen EB, Lawyer SR, Reilly W. Percent body fat is related to delay and probability discounting for food in humans. Behavioural Processes. 2009
- Read D. Is time-discounting hyperbolic or sub-additive? Journal of Risk and Uncertainty. 2001; 23:5–32.
- Santel S, Baving L, Krauel K, Munte TF, Rotte M. Hunger and satiety in anorexia nervosa: fMRI during cognitive processing of food pictures. Brain Research. 2006; 1114(1):138–148. [PubMed: 16919246]
- Steinberg L, Graham S, O'Brien L, Woolard J, Cauffman E, Banich M. Age differences in future orientation and delay discounting. Child Development. 2009; 80(1):28–44. [PubMed: 19236391]
- Steinglass J, Walsh BT. Habit learning and anorexia nervosa: a cognitive neuroscience hypothesis. International Journal of Eating Disorders. 2006; 39(4):267–275. [PubMed: 16523472]
- Strober M. Personality and symptomatological features in young, nonchronic anorexia nervosa patients. Journal of Psychosomatic Research. 1980; 24:353–359. [PubMed: 7205724]
- Sullivan PF. Mortality in anorexia nervosa. American Journal of Psychiatry. 1995; 152(7):1073–1075. [PubMed: 7793446]
- Wagner A, Aizenstein H, Venkatraman VK, Fudge J, May JC, Mazurkewicz L, Kaye WH. Altered reward processing in women recovered from anorexia nervosa. American Journal of Psychiatry. 2007; 164(12):1842–1849. [PubMed: 18056239]
- Wang XT, Dvorak RD. Sweet future: fluctuating blood glucose levels affect future discounting. Psychological Science. 2010; 21(2):183–188. [PubMed: 20424042]
- Waxman SE. A systematic review of impulsivity in eating disorders. European Eating Disorders Review. 2009; 17(6):408–425. [PubMed: 19548249]

- Weber EU, Johnson EJ, Milch KF, Chang H, Brodscholl JC, Goldstein DG. Asymmetric discounting in intertemporal choice: a query-theory account. Psychological Science. 2007; 18(6):516–523. [PubMed: 17576265]
- Wechsler, D. Wechsler Test of Adult Reading. San Antonio, TX: The Psychological Corporation; 2001.
- Weller RE, Cook EW 3rd, Avsar KB, Cox JE. Obese women show greater delay discounting than healthy-weight women. Appetite. 2008; 51(3):563–569. [PubMed: 18513828]

Steinglass et al.





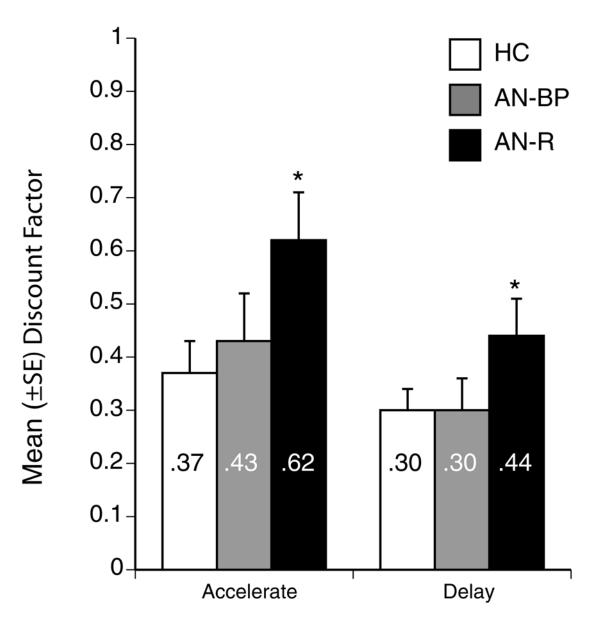


Figure 2. Comparing by subytpe, groups differ in delay discounting, F(2) = 3.62, p=0.033. Individuals with AN, restricting subtype (AN-R, n=21), discount the value of delayed reward significantly less than healthy controls (HC, n=28). AN, binge purge subtype (AN-BP, n=15) do not differ from the other groups

By subtype, mean discount factor was: Accelerate,  $HC=0.37\pm0.30$  vs.  $AN-R=0.62\pm0.40$  vs.  $AN-BP=0.43\pm0.36$ ; Delay,  $HC=0.30\pm0.21$  vs.  $AN-R=0.44\pm0.33$  vs.  $AN-BP=0.30\pm0.24$ . \*Significant difference between AN-R and HC (F[1,46]=8.3, p=0.006).

# Table 1

Demographic and Clinical Characteristics of Participants in a Study of Delay Discounting in Anorexia Nervosa (AN) versus Healthy Controls (HC)

Steinglass et al.

		HC, n=28	=28	AN, n=36	36			
		Mean	SD	Mean	SD	t	df	d
Age (years)		25.9	6.7	24.8	6.4	0.68	62	0.50
Education (years)		16.0	2.3	14.6	2.7	2.12	61	0.04
WTAR		113.8	11.1	111.4	12.4	0.789	59	0.43
BMI (kg/m <sup>2</sup> )		21.5	2.4	16.3	1.6	<i>L</i> .6	44	<0.001
		Ν	%	Ν	%	X <sup>2</sup>	df	d
Married		1	3.6	4	11.1	1.2	1	0.27
Caucasian		19	67.9	30	83.3	2.5	1	0.11
		N	%	N	%	U <sup>a</sup>		р
Household Income b	1	7	21.9	5	12.8	550.5	5	0.61
	2	3	9.4	1	2.6			
	3	9	18.8	11	28.2			
	4	3	9.4	9	15.4			
	5	8	25.0	6	23.1			
	9	2	15.6	3	<i>T.T</i>			
	7	0	0.0	2	5.1			
Level of Employment	None	17	60.7	22	61.1	581.5	5	0.58
	Part Time	4	14.3	4	11.1			
	Full Time	7	25.0	10	27.8			
Financial Dependence	None	11	39.3	11	30.6	472.0	0	0.13
	Partial	7	25.0	8	22.2			
	Full	6	32.1	17	47.2			
Highest Level of Education	High school	9	21.4	17	47.2	482.0	0	0.09
	College	14	50.0	12	33.3			
	Graduate	8	28.6	7	19.4			

<sup>a</sup>Mann Whitney U test

b befined as 1 = <\$10,000, 2 = \$10,000 - 19,999, 3 = \$20,000 - 34,999, 4 = \$35,000 - 49,999, 5 = \$50,000 - 99,999, 6 = \$100,000 - 199,999, and 7 = >\$200,000 - 199,000 - 19

Steinglass et al.