Interaction Driven Topological Phase Transition in Monolayer CrCl₂(pyrazine)₂

Xuecong Ji,^{1, 2, *} Jiacheng Gao,^{1, 2, *} Changming Yue,³ Zhijun

Wang,^{1,2} Hua Wu,^{4,5} Xi Dai,^{6,†} and Hongming Weng^{1,2,7,‡}

¹Beijing National Laboratory for Condensed Matter Physics,

and Institute of Physics, Chinese Academy of Sciences, Beijing 100190, China

² University of Chinese Academy of Sciences, Beijing 100049, China

³Department of Physics, University of Fribourg, 1700 Fribourg, Switzerland

⁴Laboratory for Computational Physical Sciences (MOE), State Key Laboratory of Surface Physics,

and Department of Physics, Fudan University, Shanghai 200433, China

⁵Collaborative Innovation Center of Advanced Microstructures, Nanjing 210093, China

⁶Department of Physics, Hong Kong University of Science and Technology, Kowloon 999077, Hong Kong, China

⁷Songshan Lake Materials Laboratory, Dongguan, Guangdong 523808, China

(Dated: August 2, 2022)

The quadratic band crossing points (QBCPs) at Fermi level in two-dimension have been proposed to be unstable under electron-electron interaction. The possible interaction driven states include quantum anomalous Hall (QAH) state and various nematic ordered states. In this work, motivated by the discovery of ferromagnetic van der Waals layered metal-organic framework $CrCl_2(pyrazine)_2$, we theoretically propose that the single layer of $CrCl_2(pyrazine)_2$ might realize one or some of these interaction driven states based on the QBCP protected by C_4 symmetry. By introducing the shortrange density-density type repulsion interactions into this system, we have found the phase diagram depending on different interaction range and strength. The exotic phases include the staggered chiral flux state manifesting QAH effect, the site-nematic insulator and the site-nematic Dirac semimetal state. The QAH state is robust against perturbations breaking the QBCP but it is weakened by increasing temperature. The metal-organic framework is tunable by changing the transition-metal elements, which might improve the gap size and stability of this interaction induced QAH state.

I. INTRODUCTION

In the past decades, the quantum anomalous Hall (QAH) states have aroused great interests in the condensed matter physics community [1–8]. Different from quantum Hall effect, the chiral edge state of QAH insulator is resulted from the breaking of time reversal symmetry (TRS) without introducing external magnetic field. Recently, the QAH effect has been realized in magnetically-doped [3, 7, 9] or intrinsic two-dimensional ferromagnetic topological insulator [10–12] at extremely low temperature. The improvement of critical temperature is highly needed for extensive study and potential application, but it is quite challenge. One of the reason is that in these realizations the bulk gap is opened and limited by the effective strength of spin-orbit coupling (SOC) of the inverted valence and conduction bands, which leads to nonzero Chern number.

This band gap limitation might be avoided in the interaction induced QAH insulator state proposed in various schemes. [13–22] Especially, the quadratic band crossing point (QBCP) in two-dimensional systems is proved to be unstable against arbitrarily weak short-range repulsive interactions [18–24]. The resulting gaped phases are QAH or nematic state depending on the interaction parameters and temperature. The QBCP semimetal state requires the protection of fourfold or sixfold rotational symmetry [18, 19]. In the typical checkerboard lattice model satisfying C_4 rotation symmetry, a fairly large next nearest-neighbor (NNN) hopping parameter is assumed. Otherwise, the QAH phase would be dominated by the nematic phase even in low temperature, or the QAH order parameters are too small to be observed [18, 19].

Recently, the ferromagnetic van der Waals layered metal-organic framework $CrCl_2(pyz)_2$ has been synthesized and the Curie temperature is found to be 55 K [25]. The first-principles calculations [26, 27] and experimental measurements [25, 28] all confirm its ferromagnetic ground state. While the first-principles calculations give a semimetal band structure [26, 27], the conductivity measurement [25] suggests an insulating ground state. In this work, we proposed $CrCl_2(pyz)_2$ to be the material realizing the two-dimensional spinless QBCP model on the checkerboard lattice. To achieve the insulating ground state, the short-range Coulomb interactions have been taken into consideration under mean-field level. In this realistic system, the amplitude of NNN hopping is fairly small compared to the nearest-neighbor (NN) hopping. To explore more possible phases in this system, we added two types of NNN interactions have been considered based on the crystal structure of $CrCl_2(pvz)_2$. The QAH state appears in the phase diagram when the strength of NNN interaction is close to the NN hopping amplitude. Besides, we found another type of nematic phase with Dirac points. In addition, we find the sitenematic Dirac semimetal state is also possible.

^{*} These authors contributed equally to this work.

[†] daix@ust.hk

[‡] hmweng@iphy.ac.cn

II. FIRST-PRINCIPLES CALCULATIONS

The first-principles calculations are based on density functional theory (DFT) [29] using the Vienna Ab-initio Simulation Package (VASP) [30]. The wave function is expressed with the plane-wave basis set and the exchange and correlation effect are described by the generalized gradient approximation (GGA) with the Perdew-Burke-Ernzerhof(PBE) functional [31, 32]. The kinetic energy cutoff for the plane-wave basis is set to 500 eV. In the selfconsistent calculation, the Monkhorst–Pack [33] k-mesh of $9 \times 9 \times 1$ are used for the Brillouin zone integration. We use GGA+U method [34] with Hubbard U = 4.0 eV and Hund exchange J = 0.9 eV for the 3d orbitals of Cr [26].

The monolayer $CrCl_2(pyz)_2$ is crystallized in space group P4/nbm[27] with the four-fold rotation axis perpendicular to the layer and pass through Cr atoms. There are four pyrazine rings in each primitive cell as shown in Fig. 1(a). The arrows are the in-plane projections of the normal vectors of pyrazine rings. They are along the diagonal lines of the cell. Within the GGA+Ufirst-principles calculation, the ferromagnetic order on Cr gives out a semimetal-type band structure, as shown in Fig. 1(b). The four bands around the Fermi level are dominantly contributed by the spin-down *p*-orbitals from the C and N atoms on the pyrazine rings, separating from the spin-up conducting bands. The gap between spinup bands and spin-down bands doesn't change with the on-site Hubbard-U but the bandwidth of the spin-down bands around Fermi level is slightly decreased by increasing the value of U. The SOC effect is fairly weak because these bands are coming from the 2p orbitals of C and N atoms and they are strongly spin-polarized. The polarization of pyrazine rings is opposite to Cr ions and it is also looked as a ferrimagnetic state [25].

The QBCP at Γ point is protected by the \tilde{C}_4 symmetry $(\tilde{C}_4 = \{C_4|1/2, 0, 0\})$. A slight breaking of \tilde{C}_4 but preserving \tilde{C}_2 would split the QBCP into two Dirac points with linear dispersion[19]. The parities of the Bloch states on the time-reversal invariant momenta (TRIM) around Fermi level are labeled in Fig 1(b), from which we can deduce that a gaped state of the system without further band inversion at M would lead to a QAH state. From the topological quantum chemistry analysis [35– 37], these four bands come from the elementary band representation (EBR) $A_u@4f$. The Wyckoff position 4fexactly sits at the center of four pyrazine rings, which indicates the low energy bands come from the effective molecular orbitals of pyrazine rings. The site symmetry group of the ring center is 2/m, in which the two fold rotational axis is along the diagonal axis of the primitive cell. Thus, the A_u representation on each site is embed by any p orbital perpendicular to this in-plane C_2 rotation axis. For such a reason, we choose the p orbitals parallel to the arrows in Fig. 1(a) to construct the effective model Hamiltonian.

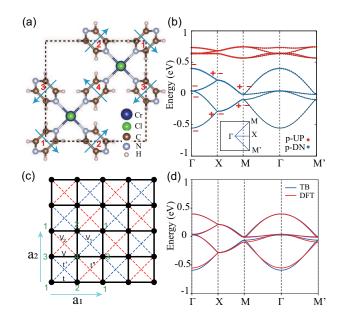


FIG. 1. (a) The top view of monolayer $CrCl_2(pyz)_2$. The arrows represent the in-plane projection of pyrazine rings normal vectors. We label the four rings from 1 to 4. (b) The DFT band structure of ferromagnetic $CrCl_2(pyz)_2$. The red and blue dots represent the spin up and down p-orbital weight from C and N atoms. On each TRIM, the parities of the four states around Fermi level are labled with + and - for even and odd, respectively. The inset is the Brillouin zone(BZ) and high symmetry points. (c) The graphic plot of the low-energy effective model. The black solid lines represent hopping amplitude t and interaction strength V among NN sites. The blue dashed lines represent NNN hopping t' and interaction V_1 with Cr atoms as intermediate site, while the red dashed lines represent t'' and V_2 without intermediating Cr. (d) The fitted band structure of the four bands near the Fermi level with effective tight-binding Hamiltonian.

III. MODEL AND RESULTS

We construct the four-band tight-binding (TB) model by fitting the band structure to the ab-initio results. The model parameters contain NN hopping amplitude $t,\,\rm NNN$ hopping t' and t'' with and without intermediating Cr atoms, respectively, as shown in 1(c). This model is similar to the common checkerboard lattice model except that there are four sites in one primitive cell. The extension of primitive cell in $CrCl_2(pyz)_2$ is due to the four different norm vector directions of pyrazine rings. The directed vector on lattice sites leads to a non-symmorphic space group because all rotational axes, including the out-plane four-fold rotation axis and the in-plane two-fold rotation axis, pass through Cr atoms but the inversion centers are at the pyrazine ring centers. This non-symmorphic property doubles the primitive cell compared to the checkerboard lattice and causes the degeneracy along XM highsymmetry line. We construct the TB model respecting all symmetrical operations mentioned above. Besides, the four bands around Fermi level are fully spin polarized in

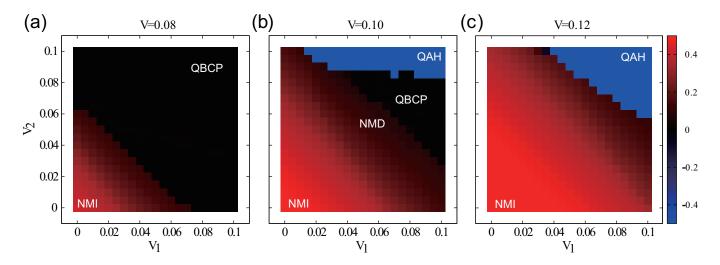


FIG. 2. (a-c) The mean-field phase diagram under different NN interaction V values. The order parameters of nematic phase, including site nematic insulator (NMI) and nematic Dirac semimetal (NMD), is colored in red and QAH order parameter is colored in blue. The ground states with negligible QAH and site-nematic order parameters are colored in black, where the QBCP at Γ persists.

spin down channel. By ignoring SOC terms, the model can be constructed without considering the spin degree of freedom. Thus, this spinless model preserves the time reversal symmetry as manifested by the real number hopping parameters. Compared to the two-site checkerboard lattice model, the QBCP on M point now folds to Γ due to the doubling of the unit cell as shown in Fig. 1(c). As we know the QBCP is unstable against short-range interaction in the checkerboard lattice model, in the following we add the interaction terms in this doubled model to check which phase is the ground state under various interaction parameters when QBCP is gapped or split.

The interaction driven phase transition on the two-site checkerboard lattice has been discussed in Ref. [18, 19] and in those works only the NN repulsion V is investigated. Similarly, if only V is considered in this case, the realistic hopping parameters, namely t'/t =-0.187, t''/t = -0.070, will make the area of V-driven QAH phase quite small and a tiny increasing of temperature would kill it. Furthermore, the chemical potential does not pass the QBCP exactly, which weakens the instability of QBCP. To find a stable and relatively large portion of QAH phase region, two types of NNN repulsion interaction are considered to compete with the NN repulsion (Fig. 1). Therefore, the total Hamiltonian reads as

$$\hat{H}_{\rm T} = \hat{H}_{\rm TB} + V \sum_{\langle ij \rangle} \hat{n}_i \hat{n}_j + V_1 \sum_{\langle \langle ij \rangle \rangle'} \hat{n}_i \hat{n}_j + V_2 \sum_{\langle \langle ij \rangle \rangle''} \hat{n}_i \hat{n}_j$$
(1)

where \hat{n}_i is the density operator on site i, $\langle ij \rangle$ stands for the pair of NN sites, and $\langle \langle ij \rangle \rangle' (\langle \langle ij \rangle \rangle'')$ stands for the NNN site-pair with (without) Cr atom at the intersite. Details about the model can be found in the Supplementary Materials. This model was solved by using the Hartree-Fock variational method [38]. The mean-filed Hamiltonian with variational parameters on every bond is used to provide the single-particle ground state. By searching the minimal point of total energy in the variational parameter space, one can get the ground state within mean-field approximation level. Fig. 2 and 3 show the phase diagram of the model within various interaction parameters. When the NNN repulsion interactions V_1 and V_2 are not applied, the observable phase transition occurs at V = 0.053eV (Fig. 3a) from the normal state to the site-nematic insulator (NMI) phase. The order parameter describing the nematic phase is defined as

$$\rho_{\rm NMI} = \bar{n}_1 - \bar{n}_2 \tag{2}$$

where \bar{n}_i is the charge density on site *i*. At this phase, the charge redistribution on the four sites in one unit cell breaks the four-fold rotation into two-fold one. Two sites connected by one of the diagonal line accommodate more electrons than the other two as schematically shown in the inset of Fig. 3. The energy gap in that phase is quite large and the occupied states do not hold nontrivial topological property as can be seen from the parities of the occupied state in Fig. 3(c). This topological trivial phase can be well understood by the EBR analysis. Without four-fold rotation, the two sites with more electron accumulation can form a complete EBR in the new phase, as being topologically equivalent to an atomic insulator. Note that the QAH phase is hard to be observed in this model with only NN repulsion because t'/t is fairly small as shown in Fig. 2(a), which is consistent with previous results. [18, 19]

Introducing the NNN repulsion leads to the competition between NMI and other states. As we can see from Fig. 2, with a relatively small V value, the growing of V_1

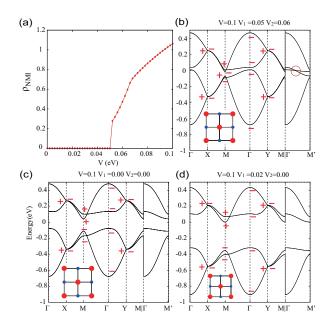


FIG. 3. (a)The order parameter of NMI state evolves with V, and the other two interaction parameters are $V_1 = V_2 = 0$. The phase transition occurs at V = 0.053 eV from the normal state to the NMI phase. Fixing V=0.1 eV, the dependence of the band structures on V_1 and V_2 is shown in (b) for NMD state, (c) and (d) for NMI state. The insets are graphical plots of the corresponding ordered state in real space with the dot size representing the charge disproportion among the sites. The red circle in (b) marks the Dirac point. On each TRIM, the even and odd parities of the occupied bands are labeled with + and -, respectively.

and V_2 recovers the normal state with QBCP within the mean-field calculation. This is easy to understand because the increase of charge on the diagonal two atoms would save energy when only NN repulsion is applied. But as the NNN repulsion increasing, it would cost more energy to maintain an imbalanced charge distribution. When introducing the NNN repulsion, the NMI still exist in the area where the NNN repulsion is weak. We also find a nematic Dirac semimetal (NMD) state as a transition state between NMI and normal state as shown in Fig. 2(b). In that phase, the redistribution of charge tends to cause a band inversion at M point to recover an atomic insulator and the splitting of QBCP into two Dirac points along $\Gamma M'$ [Fig. 3(b)]. As the parameters are approaching the NMI phase, the Dirac points move towards the M' point. Finally they merge at M' or Mand open a gap. The band inversion happens at the same time and make the NMI phase trivial. Notice that the NMD state has not been found in the two-site checkerboard lattice model because it needs the fine tuning of the interaction strength and hopping amplitude.

Interestingly, for some proper V values, the time reversal symmetry breaking QAH phase would appear spontaneously in a considerable large parameter space. The order parameter describing the QAH phase is defined as

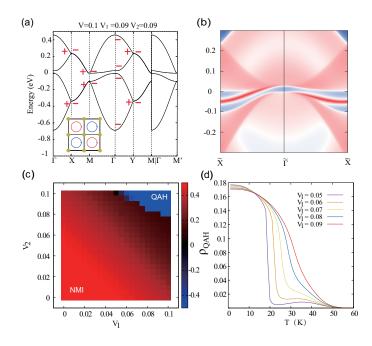


FIG. 4. (a)The band structures of QAH phase, the charge is distributed equally, but there exist imaginary part of hopping on the nearest bonds, which forms a staggered flux pattern as shown in the inner window. (d) The chiral edge state of the QAH state in (a).(c) The phase diagram of the C₄ breaking model with m = 0.0025. (d) The order parameter of QAH state evolve with temperature. The other two interaction parameters are V = 0.1, $V_2 = 0.09$.

$$\rho_{\text{QAH}} = \text{Im} \sum_{\langle ij \rangle} \sum_{n,k} \left(\langle p_i | \psi_{n,k} \rangle \langle \psi_{n,k} | p_j \rangle \right)$$
(3)

where $|p_i\rangle$ means the local orbital on site *i* in the homecell and $|\psi_{n,k}\rangle$ is the eigen function of nth band at k. $\langle ij \rangle$ runs over NN bond pair of $\langle 12 \rangle, \langle 24 \rangle, \langle 43 \rangle, \langle 31 \rangle$. n is the occupied bands and k samples the whole BZ. The nonzero order parameter indicates the existence of imaginary part of NN hopping, which causes a staggered chiral flux pattern and breaks the time reversal symmetry. The flux configuration is shown in Fig 3(a) with its band structure. In QAH phase, all in-plane C_2 symmetries are broken but C_4 and inversion are preserved. This set of symmetry operations do not protect any two-fold degeneracy at Γ and the system becomes gaped. Due to the C_4 symmetry, charges still distribute equally on the four sites, and the occupied two bands can not form a complete EBR. The occupied states must possess non-trivial topological properties. As show in Fig. 3(a), we label the parity on every TRIM points for the bands. The parity of Chern number can be calculated by using the following formula [39]

$$(-1)^{\text{Chern}} = \prod_{\mathbf{K}_{\text{TRIM}}} \xi(\mathbf{K}_{\text{TRIM}})$$
(4)

where $\xi(\mathbf{K}_{\text{TRIM}}) = \prod_n \xi_n(\mathbf{K}_{\text{TRIM}})$ and $\xi_n(\mathbf{K}_{\text{TRIM}})$ is the

TABLE I. Symmetry properties for the various ordered states.

	Ι	$\tilde{C}_{4,001}$	$C_{2,110}$	$\tilde{C}_{2,010}$
QBCP	\checkmark	\checkmark	\checkmark	\checkmark
QAH	\checkmark	\checkmark	X	X
NMI	\checkmark	X	\checkmark	X
NMD	\checkmark	X	\checkmark	X

parity of the *n*th occupied Bloch state at TRIM point \mathbf{K}_{TRIM} . The chiral edge state [40] of the QAH phase is shown in Fig. 3(b).

To illustrate the stability of this interaction induced QAH state, we further investigate the perturbations of breaking C_4 symmetry and increasing temperature. We find that although the QBCP is protected by the C_4 symmetry, the QAH phase can still emerge under proper interaction parameters when C_4 breaking terms are added to the model. Fig. 4(c) shows the phase diagram when including the following perturbation term

$$\delta H(k) = m\sigma_z \otimes \sigma_z,\tag{5}$$

which is k-independent as long as the perturbation is onsite term. Therefore, the ground state only preserves the inversion symmetry because the QAH order and nematic charge distribution appear simultaneously. In Fig. 4(b), it is shown that the QAH phase is suppressed by increasing temperature. The model with larger interaction strength will lead to stabler QAH ground state against the temperature, which is consistent with previous study [18, 19].

In Table I, we summarized the preserved and broken symmetries of all the phases mentioned above. There exists other types of phases such as stripe charge order when V_1 or V_2 is set to be much larger than V. But under a reasonable assumption that the interaction with the shorter distance would have the larger strength, we do not discuss these cases in this work.

IV. CONCLUSION

In summary, the first-principles calculations of the ferromagnetic van der Waals layered metal-organic framework $CrCl_2(pyz)_2$ exhibit a quadratic band crossing at Γ point when C_4 is preserving. To describe the low energy bands, we established a C_4 symmetric TB model by using the effective *p*-type molecular orbitals sitting on the center of each pyrazine ring. Due to the insulating ground state indicated by the experiments, we added the shortranged repulsive interactions on the TB model. There are fruitful ordered phases to be the ground state as we tune the interaction parameters, including QAH, NMI and NMD states. The QAH state is prominent by the spontaneously appearing of time-reversal breaking staggered chiral flux. The QAH phase is stable against the C_4 breaking perturbation in the TB model. These ordered phases may appear in this family of metal-organic frameworks with different transition-metal elements or bond length, which can tune several things including the interaction strength or hopping amplitude.

ACKNOWLEDGMENTS

This work was supported by the National Natural Science Foundation of China (Grant No. 11974395, 11925408, 11921004 and 12188101), the Ministry of Science and Technology of China (Grant No. 2018YFA0305700), the Chinese Academy of Sciences (Grant No. XDB33000000) and the Informatization Plan of Chinese Academy of Sciences (Grant No. CAS-WX2021SF-0102), the Hong Kong Research Grants Council (Project No. GRF16300918 and No. 16309020) and the Center for Materials Genome.

- [1] F. D. M. Haldane, Phys. Rev. Lett. 61, 2015 (1988).
- [2] X.-L. Qi, Y.-S. Wu, and S.-C. Zhang, Phys. Rev. B 74, 085308 (2006).
- [3] R. Yu, W. Zhang, H.-J. Zhang, S.-C. Zhang, X. Dai, and Z. Fang, Science **329**, 61 (2010).
- [4] G. Xu, H. Weng, Z. Wang, X. Dai, and Z. Fang, Phys. Rev. Lett. 107, 186806 (2011).
- [5] K.-Y. Yang, Y.-M. Lu, and Y. Ran, Phys. Rev. B 84, 075129 (2011).
- [6] Z. Qiao, X. Li, W.-K. Tse, H. Jiang, Y. Yao, and Q. Niu, Phys. Rev. B 87, 125405 (2013).
- [7] C.-Z. Chang, J. Zhang, X. Feng, J. Shen, Z. Zhang, M. Guo, K. Li, Y. Ou, P. Wei, L.-L. Wang, Z.-Q. Ji, Y. Feng, S. Ji, X. Chen, J. Jia, X. Dai, Z. Fang, S.-C. Zhang, K. He, Y. Wang, L. Lu, X.-C. Ma, and Q.-K. Xue, Science **340**, 167 (2013).

- [8] H. Weng, R. Yu, X. Hu, X. Dai, and Z. Fang, Advances in Physics 64, 227 (2015).
- [9] J. G. Checkelsky, R. Yoshimi, A. Tsukazaki, K. S. Takahashi, Y. Kozuka, J. Falson, M. Kawasaki, and Y. Tokura, Nature Physics 10, 731 (2014).
- [10] Y. Gong, J. Guo, J. Li, K. Zhu, M. Liao, X. Liu, Q. Zhang, L. Gu, L. Tang, X. Feng, D. Zhang, W. Li, C. Song, L. Wang, P. Yu, X. Chen, Y. Wang, H. Yao, W. Duan, Y. Xu, S.-C. Zhang, X. Ma, Q.-K. Xue, and K. He, Chinese Physics Letters **36**, 076801 (2019).
- [11] J. Li, Y. Li, S. Du, Z. Wang, B.-L. Gu, S.-C. Zhang, K. He, W. Duan, and Y. Xu, Science Advances 5, eaaw5685 (2019).
- [12] Y. Deng, Y. Yu, M. Z. Shi, Z. Guo, Z. Xu, J. Wang, X. H. Chen, and Y. Zhang, Science **367**, 895 (2020).
- [13] S. Raghu, X.-L. Qi, C. Honerkamp, and S.-C. Zhang, Phys. Rev. Lett. **100**, 156401 (2008).

- [14] W. Zhu, S.-S. Gong, T.-S. Zeng, L. Fu, and D. N. Sheng, Phys. Rev. Lett. **117**, 096402 (2016).
- [15] Y. Wang, Z. Wang, Z. Fang, and X. Dai, Phys. Rev. B **91**, 125139 (2015).
- [16] K. Sun and E. Fradkin, Phys. Rev. B 78, 245122 (2008).
- [17] X. Feng, K. Jiang, Z. Wang, and J. Hu, Science Bulletin 66, 1384 (2021).
- [18] K. Sun, H. Yao, E. Fradkin, and S. A. Kivelson, Phys. Rev. Lett. **103**, 046811 (2009).
- [19] H.-Q. Wu, Y.-Y. He, C. Fang, Z. Y. Meng, and Z.-Y. Lu, Phys. Rev. Lett. **117**, 066403 (2016).
- [20] J. M. Murray and O. Vafek, Phys. Rev. B 89, 201110 (2014).
- [21] S. Sur, S.-S. Gong, K. Yang, and O. Vafek, Phys. Rev. B 98, 125144 (2018).
- [22] Q.-F. Liang, J. Zhou, R. Yu, X. Wang, and H. Weng, Phys. Rev. B 96, 205412 (2017).
- [23] W.-F. Tsai, C. Fang, H. Yao, and J. Hu, New Journal of Physics 17, 055016 (2015).
- [24] D. Wu, Y. Huang, S. Sun, J. Gao, Z. Guo, H. Weng, Z. Fang, K. Jiang, and Z. Wang, Science China Physics, Mechanics & Astronomy 65, 256811 (2022).
- [25] K. S. Pedersen, P. Perlepe, M. L. Aubrey, D. N. Woodruff, S. E. Reyes-Lillo, A. Reinholdt, L. Voigt, Z. Li, K. Borup, M. Rouzières, *et al.*, Nature chemistry **10**, 1056 (2018).
- [26] W. Hu, K. Yang, A. Stroppa, A. Continenza, and H. Wu, J. Mater. Chem. C 9, 5985 (2021).
- [27] H. Xie, Y. Qie, I. Muhammad, and Q. Sun, Journal of Physics: Condensed Matter 32, 135801 (2019).
- [28] P. Perlepe, I. Oyarzabal, A. Mailman, M. Yquel, M. Platunov, I. Dovgaliuk, M. Rouzieres, P. Negrier, D. Mondieig, E. A. Suturina, M.-A. Dourges, S. Bonhommeau, R. A. Musgrave, K. S. Pedersen, D. Chernyshov, F. Wilhelm, A. Rogalev, C. Mathoniere, and R. Clerac, Science **370**, 587 (2020).
- [29] W. Kohn and L. J. Sham, Phys. Rev. 140, A1133 (1965).
- [30] G. Kresse and J. Furthmüller, Phys. Rev. B 54, 11169 (1996).
- [31] J. P. Perdew, K. Burke, and M. Ernzerhof, Phys. Rev. Lett. 77, 3865 (1996).
- [32] J. P. Perdew, K. Burke, and M. Ernzerhof, Phys. Rev. Lett. 78, 1396 (1997).
- [33] H. J. Monkhorst and J. D. Pack, Phys. Rev. B 13, 5188 (1976).
- [34] S. L. Dudarev, G. A. Botton, S. Y. Savrasov, C. J. Humphreys, and A. P. Sutton, Phys. Rev. B 57, 1505 (1998).
- [35] B. Bradlyn, L. Elcoro, J. Cano, M. G. Vergniory, Z. Wang, C. Felser, M. I. Aroyo, and B. A. Bernevig, Nature 547, 298 (2017).
- [36] J. Cano, B. Bradlyn, Z. Wang, L. Elcoro, M. G. Vergniory, C. Felser, M. I. Aroyo, and B. A. Bernevig, Phys. Rev. B 97, 035139 (2018).
- [37] J. Gao, Q. Wu, C. Persson, and Z. Wang, Computer Physics Communications 261, 107760 (2021).
- [38] J. Liu and X. Dai, Phys. Rev. B 103, 035427 (2021).
- [39] Y. J. Jin, R. Wang, B. W. Xia, B. B. Zheng, and H. Xu, Phys. Rev. B 98, 081101 (2018).
- [40] Q. Wu, S. Zhang, H.-F. Song, M. Troyer, and A. A. Soluyanov, Computer Physics Communications 224, 405 (2018).

TIGHT-BINDING MODEL

The details of TB model in this paper are as follows

I.

$$H_{\rm TB} = \begin{pmatrix} m & \gamma_1 & \gamma_2 & \gamma_3 \\ \gamma_1^* & m & \gamma_4 & \gamma_2 \\ \gamma_2^* & \gamma_4^* & m & \gamma_1 \\ \gamma_3^* & \gamma_2^* & \gamma_1^* & m \end{pmatrix}$$

$$\gamma_1 = t(1 + e^{-ik_x})$$

$$\gamma_2 = t(1 + e^{-ik_y})$$

$$\gamma_3 = t'(1 + e^{-ik_x - ik_y}) + t''(e^{-ik_x} + e^{-ik_y})$$

$$\gamma_4 = t'(1 + e^{ik_x - ik_y}) + t''(e^{ik_x} + e^{-ik_y})$$

(6)

where m is the on site energy, t is the NN hopping amplitude, t' and t'' are the NNN hopping amplitude passing through Cr atoms or not. The values of them fitted with DFT band structure are shown in Table 1

TABLE 1. The hopping parameters in the TB model.

m	t	t'	$t^{\prime\prime}$
-0.03462	0.12359	-0.02313	-0.0086

II. HARTREE-FOCK METHOD

After mean field approximation, the four-fermion operators in \hat{H}_{T} can be wirte as single particle operator with parameter as equation 10. So apply the Hartree-Fock variational method, we can transform the the \hat{H}_{T} to the following mean field Hamiltonian with variational parameters λ_{a} and single particle operators \hat{O}_{a} has been used to determine the variational ground state wave function

$$H_{\rm MF} = H_{\rm TB} + \sum_{a} \lambda_a \hat{O}_a$$

= $H_{\rm TB} + \sum_{l, \mathbf{k}} h'_l \hat{O}_{2l}(\mathbf{k}) + h''_l \hat{O}_{2l+1}(\mathbf{k}) + \sum_{m, \mathbf{k}} \epsilon_m \hat{n}_m(\mathbf{k})$ (7)

and

$$\hat{O}_{2l}(k) = \hat{c}_{j}^{\dagger}(k)\hat{c}_{k}(k)e^{-ik\cdot\tau} + h.c.$$

$$\hat{O}_{2l+1}(k) = i(\hat{c}_{j}^{\dagger}(k)\hat{c}_{k}(k)e^{-ik\cdot\tau} - h.c.)$$
(8)

The index m, l runs over all sites and bond. where the site i, j are connected by the bond l, τ is the connected vector. The operators \hat{O}_a is chosen this form to make \hat{O}_a to be Hermitian and λ_a to be real. To be more specific, there are 4 sites and 16 bonds in one primitive cell in the model of $\operatorname{CrCl}_2(\operatorname{pyz})_2$. In this case, there are 36 variational parameters to be determined. The mean field Hamiltonian has been used to determine the variational ground state wave function. The ground state $|\psi\{\lambda_a\}\rangle$ of the single particle Hamiltonian H_{MF} can be gotten by diagonalization. The variational parameters are determined by minimizing the total energy

$$E_{\rm T} = \langle \psi\{\lambda_a\} | \hat{H}_{\rm T} | \psi\{\lambda_a\} \rangle. \tag{9}$$

The form of \hat{H}_{T} is written in the main text. To start the minimization procedure, one must set initial values of the variational parameters $\{\lambda_a\}$. Notice that the minimization results will definitely depend on the initial input. In our work, for each interaction parameter, we perform several calculations starting from all kinds of ordered inputs, including QAH, NMI, charge stripe orders and so on. Besides, inputs with random values have also been performed. The ground state is determined by comparing the total energy starting from different input values.

The results have been checked by the self-consistent mean filed program, which gives out the same results. In the self-consistent procedure, the four-fermion operators in \hat{H}_{T} are decoupled as

$$\hat{c}_{i}^{\dagger} \hat{c}_{j}^{\dagger} \hat{c}_{k} \hat{c}_{l} \mapsto \langle \hat{c}_{j}^{\dagger} \hat{c}_{k} \rangle \hat{c}_{i}^{\dagger} \hat{c}_{l} + \langle \hat{c}_{i}^{\dagger} \hat{c}_{l} \rangle \hat{c}_{j}^{\dagger} \hat{c}_{k} - \langle \hat{c}_{i}^{\dagger} \hat{c}_{l} \rangle \langle \hat{c}_{j}^{\dagger} \hat{c}_{k} \rangle - \langle \hat{c}_{j}^{\dagger} \hat{c}_{l} \rangle \hat{c}_{i}^{\dagger} \hat{c}_{k} - \langle \hat{c}_{i}^{\dagger} \hat{c}_{k} \rangle \hat{c}_{j}^{\dagger} \hat{c}_{l} + \langle \hat{c}_{i}^{\dagger} \hat{c}_{k} \rangle \langle \hat{c}_{j}^{\dagger} \hat{c}_{l} \rangle.$$

$$(10)$$

The expectation values in above equation are calculated self-consistently after initial values are given. Besides, the self-consistent mean field program has been used to get the effective single-particle Hamiltonian and wave function under the mean field approximation. Different from the variational method, the self-consistent procedure keeps the proper symmetry of the Hamiltonian and wave function. The edge state and the parity of the occupied states are calculated by using the self-consistent mean field results.

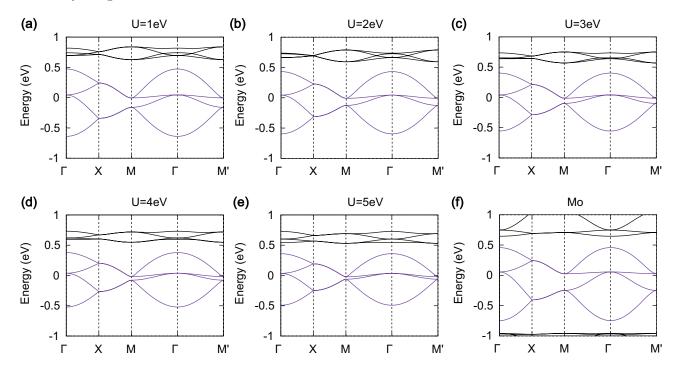


FIG. S1. The DFT band structure of ferromagnetic $CrCl_2(pyz)_2$ with different value of U. The black and purple lines represent the spin up and spin down polarized bands, respectively. (a)-(e) The band width of the spin-down bands around Fermi level is slightly decreased with the increasing value of U. (f) The DFT band structure of ferromagnetic $MoCl_2(pyz)_2$.

Г