University of Massachusetts Amherst ScholarWorks@UMass Amherst

Astronomy Department Faculty Publication Series

Astronomy

2010

Mapping far-IR emission from the central kiloparsec of NGC 1097

K Sandstrom

O Krause

H Linz

E Schinnerer

G Dumas

See next page for additional authors

Follow this and additional works at: https://scholarworks.umass.edu/astro faculty pubs



Part of the Astrophysics and Astronomy Commons

Recommended Citation

Sandstrom, K; Krause, O; Linz, H; Schinnerer, E; Dumas, G; Meidt, S; Rix, H; Sauvage, M; Walter, F; Kennicutt, R; and Calzetti, D, "Mapping far-IR emission from the central kiloparsec of NGC 1097" (2010). Astronomy and Astrophysics. 964. 10.1051/0004-6361/201014583

This Article is brought to you for free and open access by the Astronomy at ScholarWorks@UMass Amherst. It has been accepted for inclusion in Astronomy Department Faculty Publication Series by an authorized administrator of ScholarWorks@UMass Amherst. For more information, please contact scholarworks@library.umass.edu.

Authors K Sandstrom, O Kra and D Calzetti	ause, H Linz, E Schinnerer, G Dumas, S Meidt, H Rix, M Sauvage, F Walter, R Kennicutt,

Mapping far-IR emission from the central kiloparsec of NGC 1097*

K. Sandstrom¹, O. Krause¹, H. Linz¹, E. Schinnerer¹, G. Dumas¹, S. Meidt¹, H.-W. Rix¹, M. Sauvage², F. Walter¹, R. C. Kennicutt³, D. Calzetti⁴, P. Appleton⁵, L. Armus⁶, P. Beirão⁶, A. Bolatto⁷, B. Brandl⁸, A. Crocker⁴, K. Croxall⁹, D. Dale¹⁰, B. T. Draine¹¹, C. Engelbracht¹², A. Gil de Paz¹³, K. Gordon¹⁴, B. Groves⁸, C.-N. Hao¹⁵, G. Helou⁵, J. Hinz¹², L. Hunt¹⁶, B. D. Johnson³, J. Koda¹⁷, A. Leroy¹⁸, E. J. Murphy⁶, N. Rahman⁷, H. Roussel¹⁹, R. Skibba¹², J.-D. Smith⁹, S. Srinivasan¹⁹, L. Vigroux¹⁹, B. E. Warren²⁰, C. D. Wilson²¹, M. Wolfire⁷, and S. Zibetti¹

(Affiliations can be found after the references)

Preprint online version: May 13, 2010

ABSTRACT

Using photometry of NGC 1097 from the *Herschel* PACS (Photodetector Array Camera and Spectrometer) instrument, we study the resolved properties of thermal dust continuum emission from a circumnuclear starburst ring with a radius ~ 900 pc. These observations are the first to resolve the structure of a circumnuclear ring at wavelengths that probe the peak (i.e. $\lambda \sim 100~\mu m$) of the dust spectral energy distribution. The ring dominates the far-infrared (far-IR) emission from the galaxy—the high angular resolution of PACS allows us to isolate the ring's contribution and we find it is responsible for 75, 60 and 55% of the total flux of NGC 1097 at 70, 100 and 160 μm , respectively. We compare the far-IR structure of the ring to what is seen at other wavelengths and identify a sequence of far-IR bright knots that correspond to those seen in radio and mid-IR images. The mid- and far-IR band ratios in the ring vary by less than $\pm 20\%$ azimuthally, indicating modest variation in the radiation field heating the dust on ~ 600 pc scales. We explore various explanations for the azimuthal uniformity in the far-IR colors of the ring including a lack of well-defined age gradients in the young stellar cluster population, a dominant contribution to the far-IR emission from dust heated by older (> 10 Myr) stars and/or a quick smoothing of local enhancements in dust temperature due to the short orbital period of the ring. Finally, we improve previous limits on the far-IR flux from the inner ~ 600 pc of NGC 1097 by an order of magnitude, providing a better estimate of the total bolometric emission arising from the active galactic nucleus and its associated central starburst.

1. Introduction

The central regions of galaxies host some of the most intense star-formation that we can observe in the local Universe in circumnuclear starburst rings. Starburst rings are believed to be the consequence of the pile-up of inflowing gas and dust, driven by a non-axisymmetric potential from a stellar bar, on orbits located near the Inner Lindblad Resonance of the bar (Combes & Gerin 1985; Athanassoula 1992). The high surface densities that exist in the ring lead to high star-formation rates. Indeed starburst rings are one of few regions in non-interacting galaxies where the formation of "super star clusters" commonly occurs (Maoz et al. 1996). The stars formed in the ring can be numerous enough to drive the structural evolution of the galaxy (Norman et al. 1996; Kormendy & Kennicutt 2004) and can be the dominant power source for the galaxy's infrared (IR) emission.

Star-formation in circumnuclear rings occurs under conditions not normally found in the disks of galaxies: in addition to their high gas surface densities, these regions have dynamical timescales that are comparable to the lifetimes of massive stars. Understanding star formation in circumnuclear rings has been a long-standing problem (Combes 1996). There are two main models: the "popcorn" model (Elmegreen 1994), where star-formation is driven by stochastic gravitational fragmentation along the ring, and the "pearls on a string" model, where gas flowing into the ring is compressed near the contact points

(i.e. locations where the dust lanes intersect the ring) and then forms stars a short distance downstream (e.g., Böker et al. 2008). The "pearls on a string" model predicts a gradient in the ages of young stellar clusters as one moves away from the contact points. This has been observed in a number of starburst rings (e.g., Mazzuca et al. 2008; Böker et al. 2008). Conversely, many well-studied rings show no evidence for an age gradient (Maoz et al. 2001). It is not obvious, however, that a single mode of star-formation must occur in all rings or even at all times in a given ring (van de Ven & Chang 2009).

KINGFISH (Key Insights into Nearby Galaxies: A Far-Infrared Survey with *Herschel*, PI R. Kennicutt) is an Open-Time Key Program to study the interstellar medium (ISM) of nearby galaxies with far-IR/sub-mm photometry and spectroscopy. Among the unique aspects of the KINGFISH science program is the ability to observe thermal dust emission at unprecedented spatial resolution (~ 5.6 , 6.8 and 11.3"at 70, 100 and 160 μ m) using PACS (Photodetector Array Camera and Spectrometer) imaging. High spatial resolution is crucial for observing processes occurring in the central regions of galaxies. These regions represent our best opportunity to study in detail the interplay between dynamics, star-formation and feedback that regulate the fueling of nuclear activity, be it a starburst or an active galactic nucleus (AGN).

Below we present PACS imaging of the galaxy NGC 1097, one of the first KINGFISH targets observed during the *Herschel* Science Demonstration Program (SDP) (for PACS spectroscopy of NGC 1097 see Beirão et al. 2010 and for *SPIRE* observations see Engelbracht et al. 2010). The source NGC 1097 is a barred spiral galaxy located at a distance of 19.1 Mpc (Willick et al.

^{*} Herschel is an ESA space observatory with science instruments provided by European-led Principal Investigator consortia and with important participation from NASA.

1997, 1"≈ 92 pc). In its central kpc it hosts an intensely star-forming ($\sim 5~M_{\odot}~\rm yr^{-1}$; Hummel et al. 1987) ring with a radius of $\sim 900~\rm pc$. The ring's rotation speed of $\sim 300~\rm km~s^{-1}$ (corrected for inclination, Storchi-Bergmann et al. 1996), corresponds to a rotation period of $\sim 18~\rm Myr$. The galaxy's nucleus is classified as a LINER from optical emission line diagnostics (Phillips et al. 1984), but is shown to be a Seyfert 1 by its double-peaked H α profile (Storchi-Bergmann et al. 1993). UV spectroscopy has revealed a few Myr old burst of star-formation in the central 9 pc of the galaxy (Storchi-Bergmann et al. 2005). With the high spatial resolution of *Herschel PACS*, we can resolve the starburst ring and inner 600 pc of NGC 1097 for the first time at wavelengths near the peak of the dust spectral energy distribution (SED).

2. Observations and data reduction

The galaxy NGC 1097 was observed with the PACS instrument (Poglitsch et al. 2010) on the *Herschel* Space Observatory (Pilbratt et al. 2010) on 2009 December 20 during the SDP. We obtained 15′ long scan-maps in two orthogonal directions at the medium scan speed (20″s⁻¹). The scan position angles (45° relative to the scan direction) provide homogeneous coverage over the mapped region. The total on-source times per pixel were approximately 150, 150, and 300 seconds for 70, 100 and 160 μ m, respectively.

The raw data were reduced with HIPE (Ott 2010), version 3.0, build 455. Besides the standard steps leading to level-1 calibrated data, second-level deglitching and correction for offsets in the detector sub-matrices were performed. The data were then highpass-filtered using a median window of 5' to remove the effects of bolometer sensitivity drifts and 1/f noise. We masked out emission structures (visible in a first iteration of the mapmaking) with a 5'-wide mask before computing this running median to prevent subtraction of source emission. Although the filtering may remove some extended flux from the galaxy, because we are primarily interested in the very bright central 1' of NGC 1097 this effect will be negligible. Finally, the data were projected onto a coordinate grid with 1" pixels.

After pipeline processing we applied flux correction factors from the PACS team to adjust the calibration. The current calibration has uncertainties of ~ 10 , 10, and 20% for the 70, 100 and 160 μ m bands, respectively (Poglitsch et al. 2010). Because we aim to compare our PACS observations with ancillary data at other wavelengths, we adjusted the relative astrometry of the PACS observations to match that of the Spitzer 24 μm from SINGS (Spitzer Infrared Nearby Galaxies Survey: Kennicutt et al. 2003). This was done by measuring the positions of background point-sources in the MIPS 24 µm (Multi-Band Imaging Photometer) and PACS 100 μ m images, adjusting the PACS 100 μ m astrometry, assuming the relative astrometry for the PACS bands is well-calibrated and transferring the solution to the other bands. The offset between the PACS and MIPS astrometry was $\sim 2''$. The one-sigma surface brightness sensitivities per pixel of the final maps are 5.9, 6.2 and 3.3 MJy sr⁻¹. In Fig 1 we show the three PACS images with a logarithmic stretch to highlight the spiral arms. Note that below we extract photometry from the images at their native resolution using apertures larger than the beam size of the lowest resolution map.

3. Herschel PACS observations of the circumnuclear ring in NGC 1097

The most prominent far-IR structure in NGC 1097 is its circumnuclear starburst ring, shown in Fig 2 at a variety of wavelengths. The PACS angular resolution allows us to clearly separate the contribution of the ring and nucleus from the galaxy's emission for the first time at wavelengths that probe the peak of the dust SED. Summing the emission within a radius of $20^{\prime\prime}(1.8~{\rm kpc})$ of the center and comparing it with the total flux from the galaxy, we find that the ring and nucleus emit 75, 60 and 55% of the total flux of NGC 1097 at 70, 100 and 160 $\mu{\rm m}$, respectively (there is some galactic emission within 1.8 kpc that is not associated with the ring or nucleus, but this component is negligible). These measurements imply that the SED of the more extended galactic emission peaks at longer wavelengths than the SED of the ring. Indeed, by fitting a modified blackbody to the MIPS and SPIRE photometry of the galaxy, Engelbracht et al. (2010) find that the central region of NGC 1097 is 22% warmer than the disk.

The mid- and far-IR images of the ring in Fig 2 show similar structures. The ring is continuous (i.e. no obvious gaps) with a series of bright knots. The same knots are visible in each PACS image, although at $160 \, \mu \text{m}$ they are not well-resolved. At 70 and $100 \, \mu \text{m}$, the surface brightness of the ring varies by less than $\pm 15\%$ about the mean on $600 \, \text{pc}$ scales. The variations at $24 \, \mu \text{m}$ on the same spatial scales are $\pm 25\%$. The similarities from midto far-IR suggest that dust temperatures are not varying substantially in the ring, which we quantify below.

It is interesting to note that the same pattern of bright knots is not observed in carbon monoxide (CO) (shown in panel h of Fig 2) or other dense gas tracers at comparable resolution (Kohno et al. 2003; Hsieh et al. 2008). Instead the CO intensity peaks near the contact points and is much fainter over the rest of the ring. The differences between the far-IR and CO emission may be due to different CO excitation mechanisms in the shocked gas near the contact points or by the consumption and/or dissociation of molecular gas by star-formation events shortly downstream from the contact points. Three of the bright knots are also prominent in 3.5 cm radio continuum (as shown in panel f of Fig 2). Beck et al. (2005) showed that the radio knots have a flatter radio spectral index than the rest of the ring, most likely due to either a contribution from free-free emission from H II regions or synchrotron emission from young supernova remnants (SNRs), which has an intrinsically flatter spectrum. Because young SNRs will heat only a small fraction of the dust, an enhancement of thermal radio continuum and dust heating in and around H II regions may be the best explanation for the origin of the coincident bright radio and far-IR knots.

In Fig 3 we show the mid- and far-IR band ratios as a function of azimuthal angle. The surface brightness was measured in 9 azimuthal bins with inner and outer radii of 5 and 15" to adequately sample the PSF out to 100 μ m. The largest variations are in the 24/70 ratio, which peaks shortly downstream from the northernmost contact point, and varies by $\pm 15\%$. The 70/100 ratio varies by less than $\pm 5\%$ around the ring. If there is a welldefined age gradient along the ring as predicted by the "pearls on a string" model, one might expect a gradient in dust temperatures moving away from the contact points. In the youngest star-forming regions, the radiation field will be more intense due to the presence of the most massive and short-lived stars and the regions will be more compact. Both of these effects lead to hotter dust temperatures. For instance, Groves et al. (2008) modeled the spectra of the H II regions plus surrounding photodissociation region for star clusters with ages between 0.1-10 Myr. They find that for a cluster mass of $\sim 10^5~M_{\odot}$ and an ISM pressure of P/k $\sim 10^6$ K cm⁻³ (approximately what has been deduced for the ISM in the circumnuclear ring by Hsieh et al. 2008), the 24/70 and 70/100 band ratios decrease by 90 and 70% (factors of ~ 7 and 3, respectively) as the cluster ages from 1

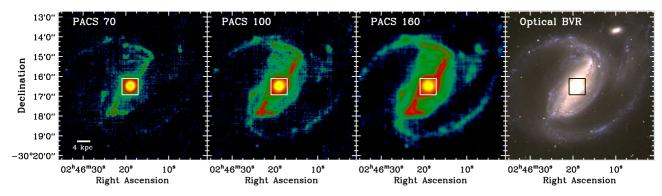


Fig. 1. PACS observations of NGC 1097 and an optical BVR image from the SINGS ancillary observations (Kennicutt et al. 2003) for comparison. The 70, 100 and 160 μ m bands are shown with a logarithmic stretch that highlights the spiral arms. The white square in each panel shows the location of the region presented in Fig 2.

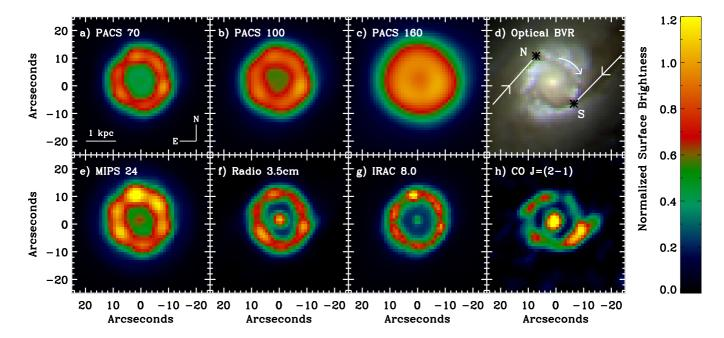


Fig. 2. Circumnuclear ring of NGC 1097 at a variety of wavelengths. Each image is shown at its native resolution: \sim 6, 7 and 12" for PACS 70, 100 and 160; \sim 6" for MIPS 24; \sim 4" for the 3.5 cm radio continuum (Beck et al. 2005) and CO J=(2-1) (Hsieh et al. 2008); \sim 2" for IRAC 8.0 μ m; and \sim 1" for the optical B, V, and R imaging (Kennicutt et al. 2003). All images, except the three-color BVR image, are normalized to the surface brightness of the ring at the location (-8",-1"), i.e. the brightest knot in the PACS 70 image. The approximate locations of the dust lanes that feed the circumnuclear ring are overlayed on the BVR three-color image and the locations of the contact points are identified with black asterisks and labeled with "N" and "S". Material in the ring rotates clockwise as shown with the arrow in panel h. Note that at this stretch the central source is not visible at 70 μ m.

to 10 Myr. The Groves et al. (2008) models represent an upper bound to the band ratio variation we could expect if the ring was comprised solely of a well-defined sequence of aging clusters between 1–10 Myr old.

That we do not see large mid- and far-IR band ratio gradients does not rule out the existence of "pearls on a string" in favor of "popcorn" in NGC 1097, however. It may be the case that dust in the ring is predominantly heated by the radiation field from older stars (e.g. B stars with lifetimes of 10-100 Myr), which are uniformly distributed around the ring after a number of revolutions. Stellar population studies of the central kpc of NGC 1097 have shown that intermediate age stars make a considerable con-

tribution to the UV radiation field in the vicinity of the ring (e.g. Bonatto et al. 1998). In this situation, the variation due to an age gradient would be diluted depending on the relative contribution of young clusters to the total dust heating. In addition, one might expect that given the fast dynamical time in the ring that local enhancements of dust heating are quickly wiped out. Stars and interstellar matter in NGC 1097's ring traverses the distance between the two contact points in ~ 9 Myr. Even assuming that the cluster formation happens instantaneously after entering the ring, there will still be an abundance of massive stars by the time the cluster crosses half the ring.

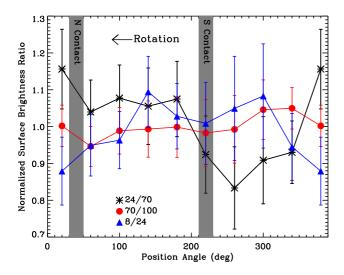


Fig. 3. Azimuthal variations of the mid- and far-IR band ratios with azimuth in the ring. The x-axis shows the position angle from North through East (increasing counter-clockwise from North on Fig 2). Note that the first point is repeated at 380°. The band ratios are normalized to their mean values: 0.487, 0.069, and 0.776 for the 8.0/24, 24/70 and 70/100 ratios, respectively. The contact points of the dust lanes and the direction of rotation for the ring are labeled on the plot.

4. Limits on the nuclear flux in the far-IR

High resolution imaging at mid- and near-IR wavelengths of the nucleus of NGC 1097 shows an unresolved central point source (Prieto et al. 2005; Mason et al. 2007) which contains a nuclear starburst (Storchi-Bergmann et al. 2005) and the AGN. No observations can yet resolve the AGN or central starburst, but it is still possible to distinguish the contributions of the different sources to some degree. Mason et al. (2007), for instance, found that the 12 and 18 μ m emission arises primarily from dust heated by the nuclear starburst rather than the AGN torus. In NGC 1097, previous far-IR flux limits for the nucleus were dominated by the starburst ring and provide limited information about the nuclear starburst or the AGN. With our Herschel observations, we can place limits on the flux arising in the central ~ 600 pc. We use the PACS PSF observations of Vesta with a 20"s⁻¹ scan speed scaled to match the peak intensity of the point source we see in the center. Our scaled-PSF photometry is possible at 70 and 100 μ m, but not at 160 μ m where the central source is not well-resolved. The best scaled PSF has a total flux of 3.5 and 7.3 Jy at 70 and 100 μ m. Without more detailed modeling of the nuclear region these measurements should only be considered upper limits. However, they improve constraints on the nuclear flux by more than an order of magnitude as shown in Fig 4, which presents the SED of the nucleus from a compilation by Prieto et al. (2010).

5. Conclusions

We have presented *Herschel* PACS observations from KINGFISH of the inner kpc of the barred spiral galaxy NGC 1097. These are the first observations to resolve a starburst ring at wavelengths probing the peak of the dust SED. We show a comparison of the ring in a variety of tracers and find similar bright knots in the mid- and far-IR and radio continuum. These

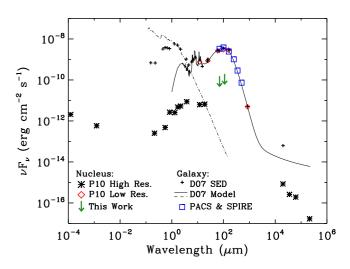


Fig. 4. SED of the nuclear region from the compilation of Prieto et al. (2010) (P10) and the SED of the whole galaxy from Dale et al. (2007) (D07). The black crosses show the D07 SED overlaid with their best-fit model to the MIPS observations. The blue squares show PACS and *SPIRE* fluxes for NGC 1097 from KINGFISH observations (see Engelbracht et al. 2010 for discussion of the *SPIRE* observations). The black asterisks show observations at high spatial resolution (on the order of 1" or less). The red points are lower resolution IR measurements of the central region which are dominated by the flux from the starburst ring. The green arrows show the new limits we can place on the nuclear flux using our PACS observations.

knots do not correspond to the same knots traced by CO. We find modest variation azimuthally in the mid- and far-IR band ratios suggesting that either there is no azimuthal age gradient, as would be predicted by the "pearls on a string" mode of star-formation, that dust heating is dominated by an older stellar population and/or that the dust heating variations get quickly erased over the short ring orbital period (~ 18 Myr). Finally, we place an order-of-magnitude tighter constraint on the far-IR emission originating in the central ~ 600 pc of the galaxy.

Acknowledgements. The authors thank R. Beck for the radio continuum data and P.-Y. Hsieh for the CO data. K.S. would like to thank G. van de Ven and L. Burtscher for useful discussions. PACS has been developed by a consortium of institutes led by MPE (Germany) and including UVIE (Austria); KU Leuven, CSL, IMEC (Belgium); CEA, LAM (France); MPIA (Germany); INAF- IFSI/OAA/OAP/OAT, LENS, SISSA (Italy); IAC (Spain). This development has been supported by the funding agencies BMVIT (Austria), ESA-PRODEX (Belgium), CEA/CNES (France), DLR (Germany), ASI/INAF (Italy), and CICYT/MCYT (Spain).

References

Athanassoula, E. 1992, MNRAS, 259, 345
Beck, R., Fletcher, A., Shukurov, A., et al. 2005, A&A, 444, 739
Beirão et al. 2010

Böker, T., Falcón-Barroso, J., Schinnerer, E., Knapen, J. H., & Ryder, S. 2008, AJ, 135, 479

Bonatto, C., Pastoriza, M. G., Alloin, D., & Bica, E. 1998, A&A, 334, 439 Combes, F. 1996, in ASP Conf. Ser., Vol. 91, IAU Colloq. 157: Barred Galaxies, ed. R. Buta, D. A. Crocker, & B. G. Elmegreen, 286–+

Combes, F. & Gerin, M. 1985, A&A, 150, 327

Dale, D. A., Gil de Paz, A., Gordon, K. D., et al. 2007, ApJ, 655, 863 Elmegreen, B. G. 1994, ApJ, 425, L73 Engelbracht et al. 2010

Groves, B., Dopita, M. A., Sutherland, R. S., et al. 2008, ApJS, 176, 438

Hsieh, P., Matsushita, S., Lim, J., Kohno, K., & Sawada-Satoh, S. 2008, ApJ, 683 70

Hummel, E., van der Hulst, J. M., & Keel, W. C. 1987, A&A, 172, 32

Kennicutt, Jr., R. C., Armus, L., Bendo, G., et al. 2003, PASP, 115, 928

Kohno, K., Ishizuki, S., Matsushita, S., Vila-Vilaró, B., & Kawabe, R. 2003, PASJ, 55, L1

Kormendy, J. & Kennicutt, Jr., R. C. 2004, ARA&A, 42, 603

Maoz, D., Barth, A. J., Ho, L. C., Sternberg, A., & Filippenko, A. V. 2001, AJ, 121, 3048

Maoz, D., Barth, A. J., Sternberg, A., et al. 1996, AJ, 111, 2248

Mason, R. E., Levenson, N. A., Packham, C., et al. 2007, ApJ, 659, 241 Mazzuca, L. M., Knapen, J. H., Veilleux, S., & Regan, M. W. 2008, ApJS, 174,

Norman, C. A., Sellwood, J. A., & Hasan, H. 1996, ApJ, 462, 114

Ott, S. 2010, in ASP Conf. Ser., Astronomical Data Analysis Software and Systems XIX, ed. Y. Mizumoto, K.-I. Morita, & M. Ohishi, in press

Phillips, M. M., Pagel, B. E. J., Edmunds, M. G., & Diaz, A. 1984, MNRAS, 210, 701

Pilbratt et al. 2010

Poglitsch et al. 2010

Prieto, M. A., Maciejewski, W., & Reunanen, J. 2005, AJ, 130, 1472

Prieto, M. A., Reunanen, J., Tristram, K. R. W., et al. 2010, MNRAS, 402, 724

Storchi-Bergmann, T., Baldwin, J. A., & Wilson, A. S. 1993, ApJ, 410, L11

Storchi-Bergmann, T., Nemmen, R. S., Spinelli, P. F., et al. 2005, ApJ, 624, L13 Storchi-Bergmann, T., Wilson, A. S., & Baldwin, J. A. 1996, ApJ, 460, 252 van de Ven, G. & Chang, P. 2009, ApJ, 697, 619

Willick, J. A., Courteau, S., Faber, S. M., et al. 1997, ApJS, 109, 333

- ¹ Max-Planck-Institut für Astronomie, Königstuhl 17, 69117 Heidelberg, Germany e-mail: sandstrom@mpia.de
- ² CEA/DSM/DAPNIA/Service d'Astrophysique, UMR AIM, CE Saclay, 91191 Gif sur Yvette Cedex
- ³ Institute of Astronomy, University of Cambridge, Madingley Road, Cambridge CB3 0HA, UK
- ⁴ Department of Astronomy, University of Massachusetts, Amherst, MA 01003, USA
- ⁵ NASA Herschel Science Center, IPAC, California Institute of Technology, Pasadena, CA 91125, USA
- ⁶ Spitzer Science Center, California Institute of Technology, MC 314-6, Pasadena, CA 91125, USA
- Department of Astronomy, University of Maryland, College Park, MD 20742, USA
- ⁸ Leiden Observatory, Leiden University, P.O. Box 9513, 2300 RA Leiden, The Netherlands
- ⁹ Department of Physics and Astronomy, University of Toledo, Toledo, OH 43606, USA
- Department of Physics & Astronomy, University of Wyoming, Laramie, WY 82071, USA
- ¹¹ Department of Astrophysical Sciences, Princeton University, Princeton, NJ 08544, USA
- ¹² Steward Observatory, University of Arizona, Tucson, AZ 85721, USA
- ¹³ Departamento de Astrofisica, Facultad de Ciencias Fisicas, Universidad Complutense Madrid, Ciudad Universitaria, Madrid, E-28040, Spain
- ¹⁴ Space Telescope Science Institute, 3700 San Martin Drive, Baltimore, MD 21218, USA
- ¹⁵ Tianjin Astrophysics Center, Tianjin Normal University, Tianjin 300387, China
- ¹⁶ INAF Osservatorio Astrofisico di Arcetri, Largo E. Fermi 5, 50125 Firenze, Italy
- ¹⁷ Department of Physics and Astronomy, SUNY Stony Brook, Stony Brook, NY 11794-3800, USA
- ¹⁸ Hubble Fellow, National Radio Astronomy Observatory, 520 Edgemont Road, Charlottesville, VA 22903, USA
- ¹⁹ Institut d'Astrophysique de Paris, UMR7095 CNRS, Université
 Pierre & Marie Curie, 98 bis Boulevard Arago, 75014 Paris, France
 ²⁰ ICRAR, M468, University of Western Australia, 35 Stirling Hwy,
 Crawley, WA 6009 Australia
- ²¹ Department of Physics & Astronomy, McMaster University, Hamilton, Ontario L8S 4M1, Canada