ALICE M. AGOGINO

Engineer, General Electric Company, Advanced Reactor Systems Department, Sunnyvale, Calif. 94086

Notch Effects, Stress State, and Ductility

A review of the literature on testing of notched specimens is provided with emphasison short-term notched bar tension tests. The effects of notch geometry, stress state, on smooth-bar tensile properties on notched ductility, notch sensitivity, and mode of fracture are discussed. For design against failure due to notch weakening, a simple criterion based on a limiting value of notched ductility is proposed. Notched ductility, for the metals considered in this study, can be approximated by the reduction in areafrom a smooth tension test divided by a tensile stress triaxiality factor that is propotional to the ratio of hydrostatic to octahedral shearing stresses associated with the notch

Introduction

The introduction of a notch in a test specimen or design component results in stress concentrations, a state of triaxial stresses, and reduced ductility. Notched-bar impact, tension, and bending tests have been performed on metals for over a century in attempts to understand the response of metals to notches and stress concentrations. The results have been used to describe a number of design parameters including impact toughness, notched ductility, fracture susceptibility, notch sensitivity, fatigue strength with stress concentrations, and notch creeprupture.

Notched specimen impact testing was performed as early as the mid-nineteenth century [1]. In these early tests, the brittleness of a specimen was recognized by lack of significant deformation and by the "crystalline"¹ appearance of the surface of fracture [4]. Russel [5] in 1897 tested notched specimens in three point bending and measured energy absorption by means of an impact testing machine. Controlled impact testing on notched rectangular bars was developed at the beginning of the twentieth century much through the work of Izod [6] in 1903, Charpy [7] in 1909, and others.

The use of cylindrical notched specimens in impact testing was proposed by Philpot [8] in 1918. Although the cylindrical geometry did not replace rectangular bars in impact testing, it did become popular for use in notched tension testing. The effect of notches on the tensile behavior of cylindrical steel specimens was described by Ludwik and Scheu [9] in 1923. Emphasis was placed on the role of triaxial tensile stresses in restricting plastic flow and thus promoting the ductile-to-brittle transition in steels. Cylindrical specimens of mild steel of varying notch depth and notch radii were tested under tensile loading. The increase in tensile strength and decrease in notched ductility observed were attributed to the presence of transverse stresses (and thus triaxiality), the magnitude of which were assumed to increase with the sharpness of the notch.

During the 1920's and 1930's, much debate centered on the role of other variables on the ductile-brittle transition in notched specimens. Based on both notch impact tests and notched tension tests, the effects of geometry [10–15], strain rate [12, 15, 16, 23, 24], temperature [14, 17–23, 25], heat treatment [14, 17, 20, 22], and composition [14, 19–23] were investigated. Although the effects of notches on the fatigue failures of railway axles were recognized by Rankine as early as 1843 [2], considerable fatigue testing of notched specimens was not performed until the early twentieth century [25–28].

During the first half of the twentieth century considerable advances were made in obtaining elastically calculated stress distributions around points of stress concentrations and notches [29]. Heyn [30] in 1921 describes optical experiments based on the investigations of Kirsch, Inglis, and Coker to determine the effects of holes and notches on the distribution of stress. Of particular interest were the elastic stress distributions obtained by Neuber [31] in 1937 for bars containing notches of simple idealized shapes. His early solutions applied only to elliptical internal notches and hyperbolic external notches under tensile loading conditions. Neuber's later publications, however, included solutions for more complicated conditions, such as the bending and torsion of notched bars of rectangular cross-section.

During the 1940's much attention was placed on the effects of these elastically calculated stress concentrations or "stress raisers" on engineering design. Stress raisers [32] were attributed to a number of notch geometries, such as surface dents, grooves, holes, keyways, and section changes. It was also recognized that inherent external and internal notches can be caused by slag inclusions, metal defects, and graphite flakes in cast iron. With the increasing use of welded construction during this period, the notch sensitivity due to welds and welding defects was also of concern [33]. Much of the notched tension testing performed

Copyright © 1978 by ASME

¹Rankine [2] in 1843 and Kirkaldy [3] in 1861 refuted the idea that metals failed because they had crystallized. Even after Kirkaldy's published arguments that a fracture surface could have either a fibrous or crystalline appearance solely by altering the shape of the specimen or varying the strain rate, the misconception that the metal actually "crystallizes" persists even in the present.

Contributed by the Materials Division for publication in the JOURNAL OF ENGINEERING MATERIALS AND TECHNOLOGY. Manuscript received by the Materials Division June 12, 1978; revised manuscript received July 7, 1978.

around World War II was done by Sachs at the Case School of Applied Science and by Lubahn at the General Electric Research Laboratory [32, 34-42].

The advent of higher temperature machinery after World War 1 for more efficient energy conversion and for improved chemical production capabilities led to the development of high temperajure alloys and growing concern about temperature effects on engineering design [43]. The phenomenon of embrittlement of steel subject to high temperatures was recognized along with the potential of notches and high tensile stresses in accelerating this embrittlement. In 1952, much of the information on notch effects at elevated temperatures was collected at the fifty-fifth annual meeting of the American Society for Testing Materials. Based on notched tension tests at elevated temperatures over an extended time period, the influence of notches on the static and rupture strength of high temperature metals was addressed [44-52]. The recognized influence of numerous variables such as , geometry, temperature, strain rate, metallurgical state, notch preparation, composition, time, mode of fracture, and ductility, along with the contradictory results of some of the investigations, emphasized the extreme complexity of the subject. Although still in a limited state of knowledge, loss of ductility at elevated temperatures, compounded by the embrittling effects of notches, continues to be of concern in such applications as nuclear reactors and high temperature turbines.

Due to introduction of cryogenic propellants such as liquid oxygen and liquid hydrogen (boiling points -183°C and -253°C, respectively) in missiles and space vehicles, the properties of high-strength structural materials at extremely low temperatures became of extreme importance to the aerospace industries in the 1950's. At reduced temperatures, some metals ordinarily classified as ductile become brittle, and the effects of stress concentrations due to welding defects, tool marks, assembly eccentricities, sharp corners, and notches can be significant. The number of low-temperature notched tension tests performed during the 1950's and 1960's attests to the growing concern about notch effects in these applications [53-71]. Another interesting application of notched tension tests at low temperature involved feasibility studies of nuclear powered rockets. The combined effects of low temperature and irradiation caused even ductile 300-series austenitic stainless steels to be notch sensitive (i.e., notched tensile strength lower than unnotched tensile strength) [72].

The involvement of the areospace industry in notched tension testing has not been limited to cryogenic applications. In order to maximize strength-to-weight ratios, relatively light, high strength metals are often subject to severe tensile loading conditions with potential for large stress concentrations. Notched tension tests on titanium, aluminum, and magnesium alloys have been used as screening tests in numerous alloy development programs. The application of much of this work has been to correlate plane-strain fracture toughness with notched tensile properties [73].

Most of the applications of notched tension tests have been

-Nomenclature

- d = net diameter in notched specimen
- NSR = notch strength ratio, defined in equation (1)

r =notch root radius

- RA = reduction in area in a smooth specimen tension test
- $(RA_n) = notched reduction in area$

 $S_u =$ ultimate strength

- $(S_u)_n$ = notched ultimate strength
- TF = triaxiality factor, defined in equation (2)

$$\sigma = \text{stress}$$

 $\sigma_1, \sigma_2, \sigma_3 = \text{ principal stresses}$

Journal of Engineering Materials and Technology

Notch Geometry and Stress State

Notched-bar tension tests are performed on notched specimens of either rectangular cross-section, with varying thicknesses, or circular cross-section, with varying radii. For either type of specimen, the stress state will vary with the notch depth and notch root radius. The notch contour is classified as shallow or deep, external or internal, single or multiple, and blunt or sharp.

The most comprehensive collection of elastically calculated stress concentrations and stress distributions around notches is provided in the work of Neuber [31]. For all geometries studied, at the notch root the transverse stress is zero and the longitudinal or axial stress is a maximum. As shown in Fig. 1 for the external deep circumferential notch under tension, the tangential stress " σ_2 " and the radial stress " σ_3 " are approximately equal at points away from the proximity of the notch root.

Bridgman in 1943 [78] obtained a plastic stress distribution of the neck of a tension specimen by applying the von Mises conditions of plasticity. Because he approximated the contour of a tension specimen and the lines of principal stress at the neck by a circle, the Bridgman solution has been used to approximate the stress distribution in tensile specimens with circular notches (see Fig. 2). Recent numerical solutions obtained by Benzley, et al. [77] indicate that the Bridgman solution approximates the stress state of bluntly notched cylindrical specimens, loaded beyond general yielding, relatively well. The Bridgman solution, however, appears to provide a poor approximation of the stress state of sharply notched specimens because of the extreme strain gradients at the notch tip. It appears that finite element techniques must be used to correctly model the nonlinear material behavior and the large but finite strains associated with sharp notches.

Notch Sensitivity

The tendency for reduced ductility in the presence of a triaxial stress field and steep stress gradients is often termed "notch sensitivity" [79], and a material is classified as notch sensitive or notch weakened if its notch strength ratio (NSR) is

 $\sigma_m = \text{mean stress} = \frac{\sigma_1 + \sigma_2 + \sigma_3}{3}$

 $\bar{\sigma} = \text{effective stress}$

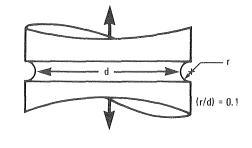
$$= \frac{1}{\sqrt{2}} \sqrt{(\sigma_1 - \sigma_2)^2 + (\sigma_1 - \sigma_3)^2 + (\sigma_2 - \sigma_3)^2}$$

In notched specimens,

 σ_1 = axial or longitudinal principal stress

 σ_2 = tangential principal stress

 σ_3 = radial principal stress



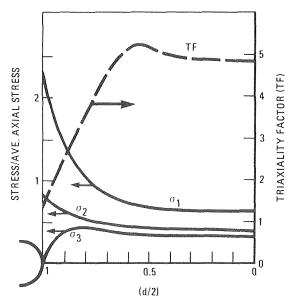


Fig. 1 Variation of elastically-calculated stress state across a notched round bar in tension (courtesy of D. V. Nelson, GE-ARSD)

less than unity:

$$NSR = \frac{(S_{u_n})}{S_u} \tag{1}$$

where: NSR = notch strength ratio $\begin{cases} >1 \text{ notch strengthened} \\ <1 \text{ notch weakened} \end{cases}$

 (S_{u_n}) = ultimate tensile strength in notched specimen

 S_u = ultimate strength in smooth tension specimen.

McClintock [80] in 1961 proposed that the maximum load calculated from a plastic analysis for nonstrain hardening materials be used as a standard by which actual behavior of notched specimens could be compared. McClintock reports that, theoretically, for a deep enough notch, the notch strength ratio for a cylindrical specimen might be as large as 2.7. In other words, the load carrying capacity of a notched cylindrical specimen could be 2.7 times that of a corresponding smooth specimen of the same cross-sectional area if enough ductility were present in the material to adequately accommodate plastic flow. However, as reported by McClintock and Irwin [81], the maximum notch strength ratio reported in the literature of notched tension testing is around 1.7. For example, consider the recent experimental work on ductile failure initiation by MacKenzie, et al. [82]. The maximum notch strength ratio achieved from these tests is around 1.7 for a high strength steel with the chemical composition of HY-130 and a smooth bar reduction in area of 74 percent.

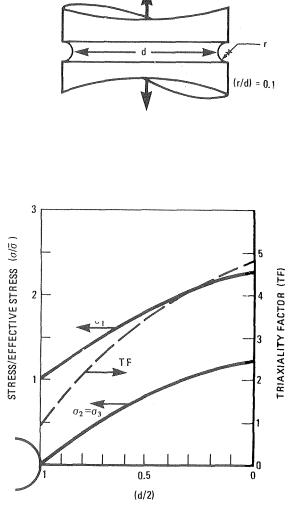


Fig. 2 Bridgman stress distribution across a notched round bar in tension (courtesy of D. V. Nelson, GE-ARSD)

The work done by Fried and Sachs [38] on annealed AISI 1025 silicon killed steel (smooth-bar reduction in area of 55 percent) shows that the notch strength ratio of notched cylindrical specimens will increase with notch sharpness up to a certain point ($\simeq 1.3-1.5$) and then decrease for greater notch sharpness. Associated with the shift from increasing to decreasing notch strength ratio with increasing notch sharpness is a shift in the location of fracture initiation from the center for bluntly notched specimens to the notch tip for the sharply notched specimens.

Christian [71] shows that ductile 300-series stainless steels (301, 304, and 310) and 2014-T6 aluminum at room temperature can be made notch sensitive by using extremely sharp notched specimens with an elastic stress concentration factor of 19. Thus it must be concluded that notch sensitivity is not a material property but will vary with both material properties (such as ductility and strain hardening capacity) and geometry. As will be discussed in the next section of this paper, the geometrical considerations and size effects of notched tension specimens may be explained, at least in part, by considering the notched state of stress, which will vary with notch sharpness and depth.

Ductility and Stress State

It has long been recognized that stress state can affect ductility. As shown by the early work of Ludwik and Scheu [9],

350 / Vol. 100, OCTOBER 1978

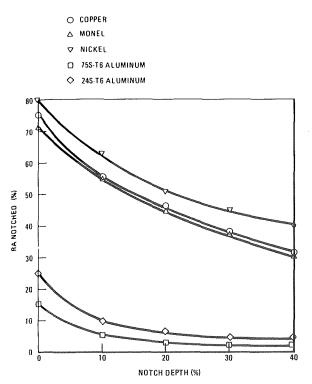


Fig. 3 Notched ductility as a function of notch depth for a variety of face-centered cubic metals in liquid Nitrogen (-196°C)

tensile stress triaxiality tends to reduce fracture ductility. The opposite trend is observed for compressive stresses. The work by Bridgman [78] shows that the ductility of a material, tested under combined tension and high hydrostatic pressure, is increased by increasing the pressure.

Traditionally the degree of stress triaxiality has been defined as the ratio of σ_3/σ_1 where σ_1 and σ_2 are the maximum and minimum principal stresses, respectively. This has the disadvantage that not all three principal stresses are represented. The following triaxiality factor introduced by Davis and Connelly [83] will be used to describe the state of stress for the purposes of this paper:

$$TF = \frac{\sqrt{2}(\sigma_1 + \sigma_2 + \sigma_3)}{[(\sigma_1 - \sigma_2)^2 + (\sigma_1 - \sigma_3)^2 + (\sigma_2 - \sigma_3)^2]^{1/2}} = \frac{3\sigma_m}{\bar{\sigma}}$$
(2)

where: $\sigma_1, \sigma_2, \sigma_3$ = principal stresses.

This triaxiality factor can be considered as a measure of the ratio of hydrostatic to octahedral shearing stresses. The triaxiality factor will become +1 for uniaxial tension, 0 for pure shear, and -1 for uniaxial compression. Fig. 1 shows the elastically calculated axial, radial, and circumferential stresses along with the associated triaxiality factor for a notched round bar in tension.

To illustrate how triaxial stress states develop in notched specimens, consider the notched cylindrical bar in Fig. 1. Under tensile loading, the small volume of highly stressed material near the notch tends to deform plastically at a lower load than the material in the regions of larger diameter. The bulk of the less stressed material away from the notch restricts plastic flow, that is, it prevents the radial distortion which accompanies the axial strain ("Poisson effect"), and a state of tensile triaxial stress is developed. This restriction to plastic flow contributes to the reduced ductility measured in notched tension specimens at fracture.

Over the years, many investigators have considered the ef-

NOTE: SOLID SYMBOLS REPRESENT NOTCH WEAKNENING OPEN SYMBOLS REPRESENT NOTCH STRENGTHENING

Δ	Q1 (≈HY-80)	O HY-130
∇	ESR (≈HY-130)	304 STAINLESS STEEL IRRADIATIED (ROOM TEMPERATURE TO 1100°F)

 ∇ ESR (≈HY-130) \Diamond MARREL (≈HT-110)

1 24 ST ALUMINUM

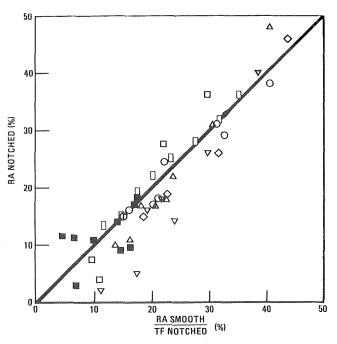


Fig. 4 Reduction in area of notched specimens versus reduction in area of corresponding smooth tension specimens divided by triaxiality factor for notched specimens

fects of stress state on fracture ductility [e.g., 9, 37, 77, 78, 82– 89]. Ripling [84] tested six face-centered cubic metals and alloys (copper, AISI 310 stainless steel, monel, nickel, and 24S-T4 and 75S-T6 aluminum) and measured notched ductility (notched reduction in area at fracture) for sharply notched specimens (notch radius < 0.03 mm) with varying notch depths. The test results illustrated in Fig. 3 show decreasing notched ductility with increasing notch depth and thus increasing tensile stress triaxiality. Manjoine [87] has proposed that elevated temperature failure strain should vary inversely with the triaxiality factor defined in equation (2). Recently the use of the triaxiality factor to account for the effect of stress state on fracture ductility has been utilized by Nelson, et al. [85] in a strain limit intended to protect against localized cracking in low ductility material.

It is proposed that notched ductility be used as a measure of susceptibility to notch weakening. Because values of notched ductility will vary with component geometry, it would be convenient to estimate notched-bar ductility from smooth-bar data. For design purposes, the author proposes that notched-bar reduction in area can be approximated by the reduction in area from a smooth tension test divided by the average tensile stress triaxility factor for the notch according to:

$$(\mathrm{RA}_n \simeq \frac{\mathrm{RA}}{\mathrm{TF}} \tag{3}$$

where: $(RA)_n$ = notched reduction in area

RA = smooth reduction in area

TF = triaxiality factor, as defined in equation (2).

Journal of Engineering Materials and Technology

Fig. 4 shows $(RA)_n$ plotted versus RA/TF for a variety of high strength steels [82] and 24ST aluminum [89] tested at room temperature as well as highly irradiated 304 stainless steel tested at temperatures ranging from room temperature to 1100°F [90]. Solid symbols represent notch weakening (NSR < 1) and open symbols represent notch strengthening (NSR > 1). The triaxiality factors for the cylindrical specimens were approximated by the Bridgman solution [78] at the centerline for the bluntly notched specimens and from the cross-sectionaveraged elastic solution for the sharply notched specimens. A plane stress zone was assumed for the bluntly notched thin sheet specimens with necking assumed in the thickness direction only (TF $\simeq 2.77$ [91]). It is realized that the stress calculations are not as accurate as might be desired. However, considering the large scatter in fracture ductility data, more sophisticated finiteelement inelastic analyses do not appear justified for this study.

For the data plotted in Fig. 4, the relationship in equation (3) seems reasonable. Note that notch weakening occurs only for values of $(RA)_n < 20$ percent. Because the available ductility that a material possesses under the influence of a particular stress state plays an important role in determining whether the material is notch weakened or strengthened, the straight-forward relationship presented has potential in design against notch failure if it can be shown to apply in general for other materials and different notch geometries.

Proposed Criterion for Notch Weakening

As the "ductility state" of a material is reduced with high triaxiality (e.g., due to notches) or embrittling operating conditions (e.g., high energy neutron irradiation [85], corrosive environmental conditions, and cryogenic temperatures [71]) a point is reached after which it may be necessary to limit the maximum principal stress to avoid "brittle" failure. Based on the pattern of notch weakening at low values of notched ductility in Fig. 4, it is proposed that notched reduction in area be used as a measure of a material's ability to accomodate plastic flow under high levels of stress concentration and thus avoid notch weakening. To illustrate, the data in Fig. 4 are reproduced in different form in Fig. 5. The number next to each data point is the associated notch strength ratio. Although there is some scatter in the data, no notch weakening occurs for RA/TF > 20percent. On the other hand, there is notch sensitivity for RA/TF < 10 percent, and all failures are characterized as brittle of either a transgranular cleavage or intergranular type. In the range 10 percent < RA/TF < 20 percent, notch sensitivity is indeterminate.

Based on the above empirical observations, it is proposed that when RA/TF > 20 percent, no limit be imposed on the maximum principal stress provided that other stress limits to protect against different failure modes are satisfied. However, to protect against notch weakening at points of stress concentration in components subject to short-term tensile loading, it is proposed that the maximum principal stress be limited to the ultimate strength when RA/TF < 20 percent. To be conservative, it is recommended that no credit be given for compressive stress states with TF < 1. In such cases let TF = 1.

Discussion

Notched reduction in area appears to be a useful indicator of susceptibility to notch weakening. Its approximation from the reduction in area from a smooth tension test divided by a triaxiality factor for the notch also makes it convenient for use in design. However, most of the supporting data comes from tests conducted at room temperature and standard strain rates. Its use at elevated temperature and at high strain rates must be viewed with caution. In addition, the approximation could prove nonconservative in use with ferritic steels at a temperature close

352 / Vol. 100, OCTOBER 1978

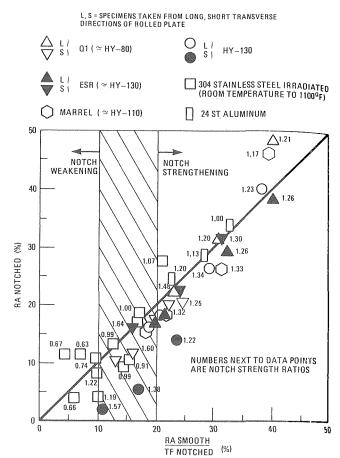


Fig. 5 Reduction in area of notched specimens versus reduction in area of corresponding smooth tension specimens divided by triaxiality factor for notched specimens

to the transition temperature. Because triaxiality is reported to raise the transition temperature of metals, the use of smoothbar reduction in area in the transition region may not adequately represent the ductility of a material subject to triaxial tension even with the recommended triaxiality correction factor.

In limiting the maximum principal stress to the ultimate strength, the proposed criterion for notch weakening may severely limit the allowable nominal stress in components with sharp notches and high stress concentrations. The intent is to discourage designs with sharp notches in materials of limited ductility. However, this criterion may be unduly conservative for metals less sensitive to stress state than those considered in Figs. 4 and 5.

Conclusions

(1) The current study shows that notched-bar reduction in area can be approximated by reduction in area from a smooth tension test divided by a tensile stress triaxiality factor for the notch.

(2) Based on data from notched tension tests for a variety of high strength steels (including highly irradiated AISI 304 stainless steel) and one aluminum alloy, no notch sensitivity occurs for values of RA/TF > 20 percent.

(3) The results of the study suggest that a material may exhibit "brittle" behavior for values of notched reduction in area less than 20 percent and that the maximum principal stress at

the notch root be limited to the ultimate strength of the material 10 protect against notch weakening.

Acknowledgment

Research leading to this paper was sponsored by the U.S. Department of Energy as part of a program to develop design criteria for breeder reactor core components. The author wishes to thank M. M. Abo-El-Ata² and D. V. Nelson³ for their critical review of this paper. In addition, the author is particularly grateful to D. V. Nelson for his support, encouragement, and recommendations concerning this study.

References

1 Finnie, I., Personal Communication and Lecture Notes for Course on Fracture Mechanics at the University of California, Berkeley, 1978.

Rankine, W. J., "On the Cause of Unexpected Breakage of the Journals of Railway Axles and on the Means of Preventing or the southas of running rates and on the Means of TheVenting Such Accidents by Observing the Law of Continuity in their Construction," *Institution of Civil Engineers, London, Minutes* of Proceedings, Vol. 2, 1843, p. 105. Reference was obtained by personal communication with D. V. Nelson, General Electric Commun. Advanced Reactor Systems: Decomposite (CE ADSIN) Company, Advanced Reactor Systems Department (GE-ARSD),

Company, Advanced Reactor Systems Department (GE-ARSD), Sunnyvale, Calif., 1978.
3 Kirkaldy, D., "Results of an Experimental Inquiry into the Comparative Tensile Strength and Other Properties of Various Kinds of Wrought-Iron and Steel," Proc. Scot. Ship-builders Assoc. (Glasgow) 1860–1861, pp. 1–187, with Appendix, pp. 189–212. Reference obtained from I. Finnie [1].
4 Wells, A. A., "The Mechanics of Notch Brittle Fracture," Welding Research, Vol. 7, No. 2, Apr. 1953, p. 34.
5 Russel, S. B., "Experience with a New Machine for Test-ing Materials by Impact," Proc. Am. Soc. Civil Engrs., Vol. 23, 1807. pp. 550–577.

1897, pp. 550-577.

(897, pp. 550-577.
6 Izod, E. G., "Testing Brittleness of Steel," Engineering, Vol. 76, 1903, pp. 431-432.
7 Charpy, G., "Report on Impact Tests of Metals," Proc. Int. Assoc. for Testing Materials, Vol. 1, Report III, 1909.
8 Philpot, H. P., "Some Experiments on Notched Bars," paper presented to the April 10th meeting of the Institute of Automobile Engineers and summarized by The Engineer, Vol. 125, Apr. 19, 1918, p. 338.
9 Ludwik, P., and Scheu, R., "Notch Effects in Tests of

425, Apr. 19, 1918, p. 338.
9 Ludwik, P., and Scheu, R., "Notch Effects in Tests of Mild Steel Material," Stahl und Eisen, Vol. 43, August 2, 1923, pp. 999–1001. Summarized by The Journal of the Iron and Steel Institute, Vol. 108, No. II, 1923, p. 457.
10 Pommerenke, H., "Brittleness in Steels and the Bend Test with a Single Blow on Notched Bars," Revue de Metallurgie, Mémoires, Vol. 19, December, 1922, pp. 741–747. Summarized by The Journal of the Iron and Steel Institute, Vol. 108, No. II, 1923 up. 456–457. 1923, pp. 456-457.

Mailänder, R., "Influence of the Width of Test-Piece on the Notch Toughness of Mild Steel," Stahl und Eisen, Vol. 45,

the Notch Toughness of Mild Steel," Staht und Ersen, Vol. 45, Sept. 17, 1925, p. 1607. Summarized by The Journal of the Iron and Steel Instituté, Vol. 112, No. 11, 1925, p. 480. 12 Laszlo, F., "The Utilization of the Impact Bending Test on Notched Bars," Stahl und Eisen, Vol. 45, Aug. 20, Sept. 3, 1925, pp. 1413–1422, pp. 1521–1522. Summarized by The Journal of the Iron and Steel Institute, Vol. 112, No. II, 1925, p. 190 480.

13 Bach, J., "Contribution on the Notch-Sensitiveness of Cast Iron," *Giesserei*, Vol. 21, August 17, 1934, pp. 342–345. Summarized by *The Journal of the Iron and Steel Institute*, Vol.

Summarized by The Journal of the Iron and Steel Institute, Vol. 130, No. II, 1934, pp. 632–633.
14 Jenkins, C. H. M., "The Behavior of Mild Steel Under Prolonged Stress at 300°C," The Journal of the Iron and Steel Institute, Vol. 132, No. II, 1935, pp. 281–289.
15 Ludwik, P., "What is the Value of the Notched Bar Impact Test?," Stahl und Eisen, Vol. 43, Nov. 15, 1923, pp. 1427–1425.

1428.

¹⁶ Moser, M., "What is the Value of the Notched-Bar Impact Test?," Stahl und Eisen, Vol. 43, July 19, 1923, pp. 935-942. Summarized by The Journal of the Iron and Steel Institute, Vol.

²Professor of Engineering, San Francisco State University; currently Consultant to the General Electric Company, Advanced Reactor Systems Department (GE-ARSD)

^{Sc}inior Engineer, General Electric Company, Advanced Reactor Systems Department (GE-ARSD)

108, No. II, 1923, p. 457.
17 "Temperature and the Izod Impact Test," Machinery,
Vol. 26, May 28, 1925, p. 280. Summarized by The Journal of the Iron and Steel Institute, Vol. 112, No. II, 1925, p. 481.
18 Greaves, R. H., and Jones, J. A., "The Effect of Temperature on the Behavior of Iron and Steel in the Notched-Bar

Impact Test," The Journal of the Iron and Steel Institute, Vol. 112, 1925, pp. 123-165.

19 Herty, C. H., and McBride, D. L., "Effect of Deoxidation on the Impact Strength of Carbon Steels at Low Temperatures," *Co-operative Bulletin No. 67*, Mining and Metallurgical Investiga-tions, 1934. Summarized by *The Journal of the Iron and Steel*

tions, 1934. Summarized by The Journal of the Iron and Steel Institute, Vol. 131, No. I, 1935, pp. 478–479. 20 Körber, F., and Pomp, A., "Influence of Heat Treatment on the Mechanical Properties of Carbon and Alloy Steels, Par-ticularly as Regards Notch Toughness at Low and High Tem-peratures," Mitteilungen a.d. Kaiser-Wilhelm-Institut für Eisen-forschung, Vol. 7, Part 4, 1925, pp. 43–57. Summarized by The Journal of the Iron and Steel Institute, Vol. 112, No. II, 1925, p. 481 p. 481.

p. 481. 21 Langenberg, F. C., "Investigation of the Influence of Temperature on the Charpy Impact Value of a Group of Steels of Varying Composition," paper read before the American Iron and Steel Institute, October, 1923. Summarized by *The Journal* of the Iron and Steel Institute, Vol. 108, No. II, 1923, p. 457. 22 Scott, H., "Factors Determining the Impact Resistance of Hardened Carbon Steels," *Preprint No. 13*, American Society for Metals Oct. 1934. Summarized by *The Journal of the Iron* and

Metals, Oct. 1934. Summarized by The Journal of the Iron and

Steel Institute, Vol. 130, No. II, 1934, p. 652. 23 Welter, G., "Notching—Its Effect on Coarse and Fine Crystalline Materials at Low and Elevated Temperatures," Metallurgia, Vol. 21, Apr. 1940, pp. 179–186. Summarized by The Journal of the Iron and Steel Institute, Vol. 142, No. II, 1940, p. 67A.

24 Späth, W., "The Investigation of Notch Effects on Static Tensile Tests," *Metallwirtschaft*, Vol. 17, Oct., 1938, pp. 1133– 1134. Summarized by *The Journal of the Iron and Steel Institute*,

Vol. 139, No. 1, 1939, pp. 109A-110A.
25 Schwinning, W., "The Strength Properties of Materials at Low Temperatures," Zeitschrift des Vereines deutscher Ingen-ieure, Vol. 79, Jan. 12, 1935, pp. 35-40. Summarized by The Journal of the Iron and Steel Institute, Vol. 131, No. 1, 1935, pp. 478, 479 478 - 479.

26 Thum, A., and Buchmann, W., "Notch-Sensitiveness of Steels," Archiv für das Eisenhüttenwesen, Vol. 7, May, 1934, pp. 627–632. Summarized by The Journal of the Iron and Steel In-

stitute, Vol. 130, No. II, 1934, p. 653. 27 Thum, A., and Bautz, W., "Increase of the Life of Notched Structural Parts by Self-Stresses," Zeitschrift des Vereines deutscher Ingenieure, Vol. 78, Aug. 4, 1934, pp. 921–925. Sum-marized by The Journal of the Iron and Steel Institute, Vol. 130, No. II, 1934, p. 653.

28 McAdam, D. J., and Clyne, R. W., "Influence of Chem-ically and Mechanically Formed Notches on Fatigue of Metals,"

ically and Mechanically Formed Notches on Fatigue of Metals," Journal of Research of the National Bureau of Standards, Vol. 13, Oct., 1934, pp. 527-572. Summarized by The Journal of the Iron and Steel Institute, Vol. 131, No. I, 1935, p. 479.
29 Timoshenko, S. P., Theory of Elasticity, McGraw-Hill New York, N. Y., 1934.
30 Heyn, E., "Recent Researches on the Notch Effect in Particular by Optical Methods," Stahl und Eisen, Vol. 40, Apr.
21, 1921, pp. 541-546, May 5, 1921, pp. 661-667. Summarized by The Journal of the Iron and Steel Institute, Vol. 104, No. II, 1921, p. 401.

1921, p. 401.
31 Neuber, H., Kerbspannungslehre, Springer, 1937.
32 Sachs, G., "Stress Raisers," Iron Age, Vol. 146, Aug. 1, 1940, pp. 31-34.

1940, pp. 51-54.
33 Gensamer, M., Saibel, E., Ransom, J. T., and Lowrie,
R. E., *The Fracture of Metals*, American Welding Society, 1947.
34 Sachs, G., and Lubahn, J., "Effects of Notching on Strained Metals," *The Iron Age*, Vol. 150, No. 15, Oct. 8, 1942, pp.

31 - 38.

35 Sachs, G., and Lubahn, J. D., "Notched Bar Tensile Tests on Heat Treated Low Alloy Steels," *Transactions ASM*.

Vol. 31, 1943, American Society for Metals, pp. 125–160. 36 Sachs, G., and Lubahn, J. D., "Bursting Tests on Notched Alloy Steel Tubing," *Transactions ASM*, Vol. 31, 1943, American Society for Metals, pp. 71–88.

37 Sachs, G., and Lubahn, J. D., "The Effect of Triaxiality on the Technical Cohesive Strength of Steels," ASME Journal of Applied Mechanics, Vol. 12, No. 4, Dec. 1945, pp. A-241 - A-252.

Fried, M. L., and Sachs, G., "Notched Bar Tension Tests 38 on Annealed Carbon Steel Specimens of Various Sizes and Con-tours," Symposium on Deformation of Metals as Related to Forming and Service, ASTM STP No. 87, June 1948, American

Journal of Engineering Materials and Technology

Society for Testing and Materials, pp. 83-117. 39 Sachs, G., and Lubahn, J. D., "Effects of Notching on Strained Metals," *The Iron Age*, Vol. 150, No. 16, Oct. 15, 1942, pp. 48–52.

pp. 48-52.
40 Sachs, G., Lubahn, J. D., and Ebert, L. J., "The Effects of Notches on Varying Depth on the Strength of Heat Treated Low Alloy Steels," *Transactions ASM*, 1945, Vol. 34, American Society for Metals, pp. 517-544.
41 Sachs, G., Lubahn, J. D., Ebert, L. J., and Aul, E. L., "The Effect of Fiber on Notched Bar Tensile Strength Properties of a Heat Treated Low Alloy Steel," *Transactions ASM*, 1945, Vol. 34, American Society for Metals, Cleveland, Ohio, pp. 505-516

42 Lubahn, J. D., "Notch Tensile Testing," Fracturing of Metals, American Society for Metals, Cleveland, Ohio, Oct. 1947, pp. 90–132.

43 Finnie, I., "Reflections on the Past and Future of Creep," Creep in Structures, IUTAM Symposium in Gothenburg, 1970, International Union of Theoretical and Applied Mechanics, pp. 8 - 17

S-17.
44 Sachs, G., and Brown, W. F., Jr., "A Survey of Embrittle-ment and Notch Sensitivity of Heat Resisting Steels," Sym-posium on Strength and Ductility of Metals at Elevated Tempera-tures, ASTM STP, No. 128, 1952, pp. 6-20.
45 Brown, W. F., Jr., Jones, M. H., and Newman, D. P., "Influence of Sharp Notches on the Stress-Rupture Character-istics of Several Heat-Resisting Alloys," ibid., pp. 25-45.
46 Siegfried, W., "Investigations into the Influence of Notches on Creen Strength at High Temperatures" ibid. pp.

Notches on Creep Strength at High Temperatures," ibid., pp. 93 - 130.

47 Glen, J., "An Experimental Study of the Strength and Ductility of Steel at Elevated Temperatures," ibid., pp. 184–221.
48 Hull, F. C., Hann, E. K., and Scott, H., "Effect of a Notch and of Hardness on the Rupture Strength of Discaloy,"

ibid., pp. 49-58.

49 Furman, D. E., and Talbot, A. M., "Notch Rupture Tests on Inconel X and Nimonic 80A," ibid., pp. 59-66.
50 Davis, E. A., and Manjoine, M. J., "Effect of Notch Geometry on Rupture Strength at Elevated Temperatures," ibid., pp. 67-92.

51 Frey, D. N., "Theory of Time-Dependent Rupture and

51 Frey, D. N., "Theory of Time-Dependent Rupture and Interpretation of Some Stress-Rupture Data," ibid., pp. 131-141.
52 Toolin, P. R., "The Effect of Grain Size Upon the Fatigue Properties at 80, 1200, and 1600 °F of 'Precision Cast' Alloy X-40," ibid., pp. 142-162.
53 Ripling, E. J., "Notch Sensitivity of Steels," Symposium on Effect of Temperature on the Britlle Behavior of Metals with Particular Reference to Low Temperatures, ASTM STP No. 158, June 28-30, 1953. American Society for Testing and Materials June 28-30, 1953, American Society for Testing and Materials,

June 28-30, 1953, pp. 365-373. 54 Gensamer, M., "Fundamentals of Fractures in Metals," ibid., pp. 170-175.

Roop, W. P., "Brittleness, Triaxiality, and Localization," 55 ibid., pp. 195–202.

^{101d.}, pp. 195-202.
⁵⁶ Rinebolt, J. A., "Effect of Metallurgical Structures on the Impact Properties of Steels," ibid., p. 203.
⁵⁷ Gilbert, G. N., "Ductile and Brittle Failure in Ferritic Nodular Irons (Nickel-Magnesium Type)," ibid., pp. 415-431.
⁵⁸ Weiss, V., and Sessler, J. G., "Analysis of Effects of Test Temperature on the Notch Strength of High-Strength Sheet Alloys," Symposium on Evaluation of Metallic Materials in Design for Low-Temperature Service, ASTM STP No. 302, June 1961,

American Society for Testing and Materials, pp. 3-20. 59 Strawley, J. E., and Beachem, C. D., "Fracture of High-Strength Sheet Steel Specimens Containing Small Cracks," ibid., pp. 69–84.

60 Hodge, J. M., "Steels of Improved Fracture Toughness," ibid., pp. 96–112.

61 Markovich, R., and Schwartzberg, F., "Testing Tech-niques and Evaluation of Materials for Use at Liquid Hydrogen

niques and Evaluation of Materials for Use at Enquire Hydrogen. Temperature," ibid., pp. 113-128. 62 Watson, J. F., Christian, J. L., Tanalski, T. T., and Hurlich, A., "Correlation of Notched: Unnotched Tensile Ratios with Tensile Fatigue Properties of Complex Welded Joints in High-Strength 300 Series Stainless Steels at Cryogenic Tem-peratures," ibid., pp. 129-139.

63 Epsey, G. B., Jones, M. H., and Brown, W. F., Jr., "Factors Influencing Fracture Toughness of Sheet Alloys for Use in Lightweight Cryogenic Tankage," ibid., pp. 140–171. 64 Yukawa, S., "Testing and Design Considerations in

64 Yukawa, S., "Testing and Brittle Fracture," ibid., pp. 193–212.

65 Repko, A. J., Jones, M. H., and Brown, W. F., Jr., "In-fluence of Sheet Thickness on Sharp-Edge-Notch Properties of a β Titanium Alloy at Room and Low Temperatures," ibid., pp. 213 - 230

66 Hanson, M. P., Stickley, G. W., and Richards, H. T.,

"Sharp-Notch Behavior of Some High-Strength Sheet Aluminum "Sharp-Notch Behavior of Some High-Strength Sneet Auminum Alloys and Welded Joints at 75, -320, and -423°F," Symposium on Low-Temperature Properties of High-Strength Aircraft and Missile Materials, ASTM STP No. 287, June 1960, pp. 3-22. 67 Epsey, G. B., Jones, M. H., and Brown, W. F., Jr., "Sharp-Edge-Notch Tensile Characteristics of Several High-Strength Distribution Short Alloys at Poom and Cryospenic Temperature in

Titanium Sheet Alloys at Room and Cryogenic Temperatures."

Titanium Sheet Alloys at Room and Cryogenic Temperatures,"
ibid., pp. 74-107.
68 Sachs, G., and Sessler, J. G., "Effect of Stress Concentrations on Tensile Strength of Titanium and Steel Alloy Sheet at Various Temperatures," ibid., pp. 122-135.
69 Watson, J. F., and Christian, J. L., "Low-Temperature Properties of Cold-Rolled AISI Types 301, 302, 304ELC, and 310 Stainless Steel Sheet," ibid., pp. 170-195.
70 Klier, E. P., "Effect of Carbon Content on the Notch Properties of 43XX-Vanadium Modified and 5 Per Cent Chromium Sheet Steels." ibid., pp. 196-214.

Properties of 45.X.- vanadium Moduled and 5 Per Cent Chromi-um Sheet Steels," ibid., pp. 196–214.
 71 Christian, J. L., Physical and Mechanical Properties of Pressure Vessel Materials for Application in a Cryogenic Environ-ment, Technical Document Report No. ASD-TDR-62-258, Mar.

ment, Technical Document Report No. ASD-1 DR-62-288, Mar.
1962, General Dynamics/Astronautics, San Diego, Calif.
72 Kangilaski, J. M., "The Effects of Neutron Radiation on Structural Materials," REIC Report No. 45, June, 1967, Radia-tion Effects Information Center, Battelle Memorial Institute, Columbus, Ohio, pp. 199–206.
73 Bucci, R. J., Collins, S. F., Kohm, R. F., and Kaufman, J. G., "Sharply Notched Cylindrical Tension Specimen for Screening Plane-Strain Fracture Toughness—Part II," Develop-ments in Fracture Mechanics Test Methods Standardization AST W

ments in Fracture Mechanics Test Methods Standardization, ASTM STP 632, American Society for Testing and Materials, 1977, pp. 134 - 152.

74 Irwin, G. R., "Fracture Dynamics," Fracturing of Metals,

1948, American Society for Metals, Cleveland, Ohio, pp. 147–166, 75 McClintock, F. A., "A Criterion for Ductile Fracture by Growth of Holes," ASME Journal of Applied Mechanics, Vol. 25 1060 p. 262

35, 1968, p. 363.
76 Rice, J. R., and Tracey, D. M., "On the Ductile Enlargement of Voids in Triaxial Stress Fields," J. Mech. Phys. Solids, Vol. 17, 1969, p. 201.

77 Benzley, S. E., Priddy, T. G., and Hickerson, J. P., "An Experimental-Analytical Comparison of the Ductile Failure of Notched Tensile Bars," SAND77-0727, Sandia Laboratories, Albuquerque, N.M.

Abuquerque, N.M.
78 Bridgman, P. W., "The Stress Distribution at the Neck of a Tension Specimen," *Transactions of the American Society for Metals*, Vol. 32, 1944, pp. 553–574.
79 Dieter, G. E., *Mechanical Metallurgy*, McGraw-Hill, New York, N. V. 1976.

York, N. Y., 1976. 80 McClintock, F. A., "On Notch Sensitivity," Welding Journal Research Supplement, Vol. 40, No. 5, May 1961, pp. 202-s - 208-

81 McClintock, F. A., and Irwin, G. R., "Plasticity Aspects of Fracture Mechanics," ASTM STP No. 381, 1965, pp. 84-113. 82 MacKenzie, A. C., Hancock, J. W., and Brown, D. K.,

"On the Influence of State of Stress on Ductile Failure Initiation in High Strength Steels," *Engineering Fracture Mechanics*, Vol. 9, 1977, pp. 167-188.

9, 1977, pp. 167-188.
83 Davis, E. A., and Connelly, F. M., "Stress Distribution and Plastic Deformation in Rotating Cylinders of Strain Hard-ening Materials," ASME Journal of Applied Mechanics, Vol. 26, Mar. 1959, pp. 25-30.
84 Ripling, E. J., "Notch Tensile Behavior of Face Centered Cubic Metals," Proceedings ASTM, Vol. 56, 1956, American Carity for Division and Materials on Conference of Participants.

Society for Testing and Materials, pp. 662-671. S5 Nelson, D. V., Abo-El-Ata, M. M., Stephen, J. D., and Sim, R. G., "Development of Structural Design Criteria for Highly Irradiated Core Components," ASME Paper No. 78-PVP-78, June 1978, The American Society of Mechanical En-gineers. gineers

^{ginets.}
 ⁸⁶ Manjoine, M. J., "Multiaxial Stress and Fracture," in *Fracture: An Advanced Treatise*, Vol. III, Academic Press, New York, N.Y., 1971.
 ⁸⁷ Manjoine, M. J., "Ductility Indices at Elevated Tem-perature," ASME JOURNAL OF ENGINEERING MATERIALS AND TREWNORS, Vol. 96, Apr. 1975, pp. 156-161.

TECHNOLOGY, Vol. 96, Apr. 1975, pp. 156–161. 88 Davis, E. A., "The Effect of the State of Stress on the Strain at Englishing" ACLES of Stress on the 88 Davis, E. A., "The Effect of the State of Stress on the Strain at Fracture," ASME JOURNAL OF ENGINEERING MA-TERIALS AND TECHNOLOGY, Vol. 96, July 1974, pp. 190-194. 89 Dana, A. W., Aul, E. L., and Sachs, G., "The Tension

Properties of Aluminum Alloys in the Presence of Stress Raisers-Part I: The Effects of Triaxial Stress States on the Fracturing Characteristics of 24ST," Final Report to the NACA, May, 1947. Information from this reference is also described by Lubahn in Reference 42.

90 Fish, R. L., "Notch Effect on the Tensile Properties of Fast-Reactor-Irradiated Type 304 Stainless Steel," Nuclear

354 / Vol. 100, OCTOBER 1978

 $\begin{array}{l} Technology, \ Vol. \ 31, \ Oct. \ 1976, \ pp. \ 85-95. \\ 91 \quad Hahn, \ G. \ T., \ and \ Rosenfield, \ A. \ R., \ `Sources \ of \ Fracture \\ Toughness: \ The Relation \ Between \ K_{1c} \ and \ the \ Ordinary \ Tensile \end{array}$

Properties of Metals," Applications Related Phenomena in Titani-um Alloys, ASTM STP 432, American Society for Testing and Materials, 1968, pp. 5-32.

Journal of Engineering Materials and Technology