REVIEW



Perspectives for integrated insect pest protection in oilseed rape breeding

Christian Obermeier 1 • Annaliese S. Mason • Torsten Meiners • Georg Petschenka • Michael Rostás • Torsten Will • Benjamin Wittkop • Nadine Austel

Received: 2 December 2021 / Accepted: 1 March 2022 / Published online: 16 March 2022 © The Author(s) 2022

Abstract

In the past, breeding for incorporation of insect pest resistance or tolerance into cultivars for use in integrated pest management schemes in oilseed rape/canola (*Brassica napus*) production has hardly ever been approached. This has been largely due to the broad availability of insecticides and the complexity of dealing with high-throughput phenotyping of insect performance and plant damage parameters. However, recent changes in the political framework in many countries demand future sustainable crop protection which makes breeding approaches for crop protection as a measure for pest insect control attractive again. At the same time, new camera-based tracking technologies, new knowledge-based genomic technologies and new scientific insights into the ecology of insect—*Brassica* interactions are becoming available. Here we discuss and prioritise promising breeding strategies and direct and indirect breeding targets, and their time-perspective for future realisation in integrated insect pest protection of oilseed rape. In conclusion, researchers and oilseed rape breeders can nowadays benefit from an array of new technologies which in combination will accelerate the development of improved oilseed rape cultivars with multiple insect pest resistances/tolerances in the near future.

Communicated by Rajeev K. Varshney.

- Christian Obermeier christian.obermeier@agrar.uni-giessen.de
- Department of Plant Breeding, Justus Liebig University, Heinrich-Buff-Ring 26-32, 35392 Giessen, Germany
- Plant Breeding Department, University of Bonn, Katzenburgweg 5, 53115 Bonn, Germany
- ³ Institute for Ecological Chemistry, Plant Analysis and Stored Product Protection, Julius Kühn Institute, Koenigin-Luise-Str. 19, 14195 Berlin, Germany
- Department of Applied Entomology, University of Hohenheim, Otto-Sander-Straße 5, 70599 Stuttgart, Germany
- Division of Agricultural Entomology, University of Göttingen, Grisebachstr. 6, 37077 Göttingen, Germany
- Insitute for Resistance Research and Stress Tolerance, Julius Kühn Insitute, Erwin-Baur-Str. 27, 06484 Quedlinburg, Germany

Oilseed rape breeding and production within changing environments

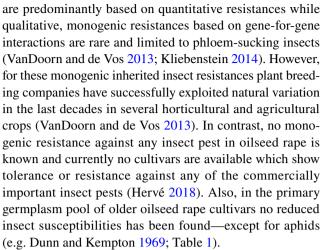
Oilseed rape/canola (Brassica napus) is a very young cultivated species originating from interspecific hybridisation of its natural ancestors B. oleracea (cabbage) and B. rapa (turnip rape) a few thousand years ago through domestication and intensive artificial selection by humans (Chalhoub et al. 2014). Natural wild forms of *B. napus* are not known (Mason and Snowdon 2016). Oilseed rape is a major crop in central Europe, Canada, China, South Asia and Australia and has significant economic value (e.g. Neik et al. 2017). Moreover, oilseed rape plays an important role in the improvement in soil structure and disease suppression for cereal crops (Angus et al. 2015) and is thus a favourable preceding or break crop in rotation schemes in cereal-dominated agricultural production systems (e.g. Sieling and Christen 2015). Due to the strong and constant selection for some major traits (e.g. low erucic acid and glucosinolate seed content) and the extensive crossbreeding of cultivars in rapeseed breeding programs worldwide over the last 70 years, severe genetic bottlenecks were imposed and the genetic diversity of modern cultivars has been enormously reduced (Mason and Snowdon 2016). This loss of genetic diversity may also



have been accompanied by a loss of defence compounds and resistance against fungal pathogens and insects in modern elite cultivars (Gols et al. 2008a; Chen et al. 2015). Oilseed rape is susceptible to many fungal diseases and insect pests (e.g. Hegedus and Erlandson 2012; Neik et al. 2017). A global survey among 22 experts from 10 countries on major biotic constrains of oilseed rape production in 2019 revealed 16 diseases and 37 insect pests, as well as nematodes, slugs and snails, to be present in oilseed rape or mustard since 2016 (Zheng et al. 2020). Globally, insect pests play a more important role than fungal diseases in oilseed rape production, except for Australia. With 17 insect pests, Europe has the highest diversity compared to China, Canada and Australia. Only one single insect, the diamondback moth (Plutella xylostella), has been reported to occur worldwide. Damage by insect pests is resulting in an annual yield loss in oilseed rape production of 15% on a European scale (Milovac et al. 2017). In contrast with the management of fungal diseases, management of insect pests in oilseed rape has relied on pesticides in the last decades due to the lack of effective methods of crop rotation, tillage, biocontrol and cultivar resistance (Zheng et al. 2020). The frequent use of a limited number of insecticides sharing the same mode of action resulted in insect populations with resistance against various classes of insecticides (e.g. pyrethroids) within the last decade worldwide including populations of the diamondback moth, of the pollen beetle (Brassicogethes aeneus), of the cabbage stem flea beetle (Psylliodes chrysocephala) and of the cabbage seed weevil (Ceutorhynchus obstricus, syn. assimilis) (Hervé 2018). In Europe, the ban of neonicotinoid seed treatments in 2013 resulted in an increased insect damage and decreased yield of oilseed rape production (e.g. in the UK, Dewar 2017). Also, new product approvals for conventional crop protection products are declining (Phillips McDougall 2018). At the same time, climate change is resulting in changes of insect populations and, consequently, movement of insect pests into so far nonaffected oilseed rape production areas has been predicted (Bale et al. 2002). These developments are currently threatening oilseed rape cultivation. Because insect pest management strategies exclusively relying on insecticides are not sustainable, a fundamental shift towards innovative and integrated management approaches is urgently required.

Challenges and chances for breeding towards effective insect resistance

For maize, rice and wheat, it has been reported that publicly funded crop breeding for insect resistance is a long story of success, and according to Smith (2021) conventional breeding of insect-resistant crop plants is still the best way to feed the world population. Known resistances against insects



Another reason why oilseed rape breeding companies and research institutions did not get engaged in insect resistance breeding in the past is the phenotyping bottleneck which prevented screening of hundreds of accessions in parallel (Goggin et al. 2015). Phenotyping for insect resistance is challenging because (i) major insect pest species are difficult to rear in the laboratory, (ii) plant-insect interactions depend strongly on the plant developmental stage and on the environment and (iii) phenotyping in the field relies on natural insect populations infesting the fields, which vary strongly between years and locations. However, in the last years methods have been developed that try to overcome this bottleneck and might enable more efficient insect resistance breeding by screening large plant populations of oilseed rape and other crops more rapidly and precisely. The development and application of low-cost high-throughput phenotyping (HTP) methods in combination with newly generated large genomics datasets are of critical importance for the future success of breeding insect-resistant oilseed rape cultivars. For plant diseases and insect pests, the application potential application of sensors in HTP has been rated low compared to other crop phenotyping traits under field conditions (Jin et al. 2020). The direct measurement of insect activity in the field by sensor-based HTP methods is challenging. Thus, for application in commercial breeding or pre-breeding indirect traits have to be identified which are simple and costeffective to measure in high-throughput in the greenhouse or field and which are strongly correlated with the complex target traits mediating insect resistance and co-vary with insect performance (Goggin et al. 2015). These proxy traits should preferably be less susceptible to genotype x environment $(G \times E)$ interactions than insect performance, e.g. leaf surface temperature, photosynthetic activity and other physiological characteristics of crops will change under insect infestation and are associated with specific spectral features. For this reason, unmanned aerial vehicle phenotyping platforms have been considered a good choice for developing HTP platforms for insect resistance screening



Table 1 Literature summary for reduced susceptibility and resistance against insect pests recorded in (1) B. napus, (2) in its progenitor species and (3) in wider relatives

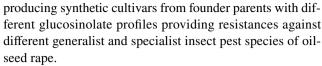
Insect pest	Reduced susceptibility in B. napus	Reduced susceptibility in B. rapa, B. oleracea, resynthesized B. napus	Resistance/tolerance in other brassicaceae species
Pollen beetle (Brassicogethes aeneus, Meligethes aeneus)	No (Åhman 1993; Hervé and Cortesero 2016; Hervé et al. 2014; Austel et al. 2021)	Some (Austel et al. 2021)	S. alba, E. sativa, D. tenuifolia, B. vulgaris (Hervé and Cortesero 2016; Austel et al. 2021)
Cabbage stem weevil (Ceutorhynchus pallidactylus)	Some (Eickermann and Ulber 2010)	Some (Eickermann et al. 2011)	
Rape stem weevil (<i>C. napi</i>) Cabbage seedpod weevil (<i>C. obstricus</i> , syn. <i>C. assimilis</i>)	No (Schaefer et al. 2017) No (Åhman 1993)	Some (Schaefer-Koesterke et al. 2017)	S. alba (Ross et al. 2008; Tansey et al. 2010a; Lee et al. 2014)
Cabbage stem flea beetle (Psylliodes chryso-cephalus)		Some (Döring and Ulber 2020)	S. alba, R. sativa (Döring and Ulber 2020)
Crucifer flea beetle (Phyllotreta cruciferae)	Some (Heath 2017)		S. alba, T. arvense, C. sativa, Crambe ssp. (Gavloski et al. 2000; Soroka and Grenkow 2013)
Striped flea beetle (Pyllotetra striolata) Vellow, etrined flea beetle (Pyllotetra nemo.	Some (Heath 2017)		R vuloavis (Kuzina et al 2011)
rum)			D. vargaris (reasing or an. 2011)
Diamondback moth (Plutella xylostella) Bertha armyworm (Mamestra configurata)		Some (Kim et al. 2013)	T. arvense, M. sativa, S. alba, B. juncea (Dosdall and Ulmer 2004; Ulmer et al. 2001 and 2002)
Cabbage moth (M. brassicae)		Some (Cartea et al. 2010; Carmona et al. 2011)	
Cabbage whitefly (Aleyrodes proletella)		Some (Pelgrom et al. 2015)	B. villosa, B. incana, B. montana (Pelgrom et al. 2015)
Brassica pod midge (Dasineura brassicae) Cabbage root fly (Delia radicum)	No (Åhman 1993) No (Dosdall et al. 1994)	Yes (Dosdall et al. 2000; Santolamazza-Carhone et al. 2017)	B. fruiticolosa, B. spinescens, B. villosa, B. montana R. hilarionis R. macrocarna (Shu-
Green peach aphid (Myzus persicae)	Some (Palmer 1953; Sarwar and Sattar 2013;		hang et al. 2016)
Cabbage aphid (Brevicoryne brassicae)	Kordan et al. 2021) Some (Palmer 1953; Dunn and Kempton 1969, Ellis and Farrel 1995)		B. fruiticolosa, B. spinescens (Ellis and Farrell 1995)
Mustard aphid (<i>Lipaphis erysimi</i>)			E. sativa, B. carinata, B. fruiticolosa (Kumar and Sangha 2017; Kumar and Banga 2017)
Small and large white butterfly (<i>Pieris brassicae</i> and <i>P. rapae</i>)			B. nigra (Fatouros et al. 2014; Afentoulis et al. 2021)

Also see summaries in Hervé and Cortesero (2016), Hervé (2018) and Quezada-Martinez et al. (2021)



in the field in the future (Song et al. 2021b). Kloth et al. (2015) demonstrated that under controlled conditions highthroughput phenotyping for aphid feeding on leaf discs by an automated video tracking system is feasible using 344 A. thaliana accessions. Chen et al. (2012) screened large Arabidopsis populations by an indirect approach, using ELISA to detect Turnip yellows virus (TuYV) transmission, and used virus titers as a proxy trait for possible aphid resistance. This approach can be easily transferred to oilseed rape. Also, Kirkeby et al. (2021) showed that camera-based recognition of insect species affecting oilseed rape by machine learning approaches can be applied and might in the near future allow local spraying on field sections and local automated counting of insect species for evaluating insect genotype preferences on a plot basis in the field. The emerging high-throughput phenotyping technologies together with knowledge-based identification of breeding targets from fundamental studies on molecular/metabolomic networks (trait discovery) are also critical to enable us to breed for integrated insect pest protection by targeting and screening for plant-insect-antagonist interactions in the greenhouse and field. However, simplified and indirect approaches, as presented by Chen et al. (2012), carry the risk of not being able to identify some resistant genotypes, e.g. phloem-localised resistance mechanisms do not necessarily prevent an infection with TuYV.

Although breeding and host plant resistance always have been considered to be a key step in integrated pest management (IPM), it has been rarely addressed in the framework of biocontrol or biopesticides. IPM has mainly been dominated by individual isolated measures that have been used as replacements for chemicals, but not based on true integration of different management strategies (Thomas 1999; Deguine et al. 2021). Nevertheless, breeding seems to be the most promising technology within IPM, besides crop rotation. Therefore, breeding for insect resistance should be developed as a central part of an integrated protection strategy against insect pests in the future. To implement oilseed rape cultivars with a high resilience to combined biotic and abiotic stresses within IPM regimes, cultivar mixtures, diversified cultivars and intercropping have been suggested (Lamichhane et al. 2018). Synthetic cultivars are 1 type of diversified cultivars, which are produced based on random mating of a number of selected inbred lines with a superior general combining ability and subsequent propagation of bulked seed (Becker 1988). The cultivation of these heterogeneous synthetic cultivars might result in local adaptation, buffering across certain environments, e.g. by providing resilience against diverse insect pests, reduction in pest damage and stabilisation of yield—however, providing only a reduced yield level compared to modern homogeneous hybrid cultivars. For oilseed rape, the cultivation of synthetic cultivars is underexplored (Falk et al. 1998; Niemelä et al 2006), but might be one long-term strategy, e.g. by



Rapidly developing high-throughput phenotyping methods together with the increasing availability of resequencing and other genomic data for many B. napus lines, resynthesised B. napus, and interspecific and intergeneric Brassica crosses open up new perspectives have recently emerged (Hu et al. 2021). The integration of genetic and genomic data to complement phenotyping data and the use of predictive algorithms in breeding is a process sometimes also referred to as Breeding 3.0. Soon, we will be entering a new phase in breeding for many crops including oilseed rape, termed Breeding 4.0. This breeding phase, which will be catalysed by major technical advances in high-throughput phenotyping, genetics and information systems, represents a new chance to develop insect resistant oilseed rape cultivars (Wallace et al. 2018). In the following parts (i) promising breeding resources and breeding strategies and (ii) target traits conferring insect resistance are discussed. The identified target traits have been classified based on their level of technological maturity and the time perspectives for realisation in breeding. Time perspectives for insect resistant breeding lines to be available for plant breeding companies addressing different breeding targets have been classified as short term with 5-15 years, medium term with 15-25 years and long term with more than 25 years (Table 2, Fig. 1).

Breeding resources and breeding strategies

Novel resistances from interspecific hybridisation

The primary germplasm pool of *B. napus* is thought to lack resistances to many insect pests (Hervé 2018 and summarised in Table 1). However, interspecific hybridisation has historically been widely used in the Brassica genus to introgress useful traits into crops (reviewed by Katche et al. 2019; Quezada-Martinez et al. 2021). Therefore, moving useful insect resistances from related species into B. napus via resynthesis and interspecific hybridisation is an approach which should be considered to address this problem. B. napus as an allotetraploid species with the A and C genomes shares a subgenome with progenitor species B. rapa (2n = AA) and B. oleracea (2n = CC), as well as with its sister allopolyploid species Indian mustard (B. juncea; 2n = AABB) and Ethiopian mustard (B. cari*nata*; 2n = BBCC). Interspecific hybridisation to produce hybrids between B. napus and each of these species is relatively straightforward and has been achieved by hand pollination in each case without the need for embryo rescue or other interventions (reviewed by FitzJohn et al. 2007).



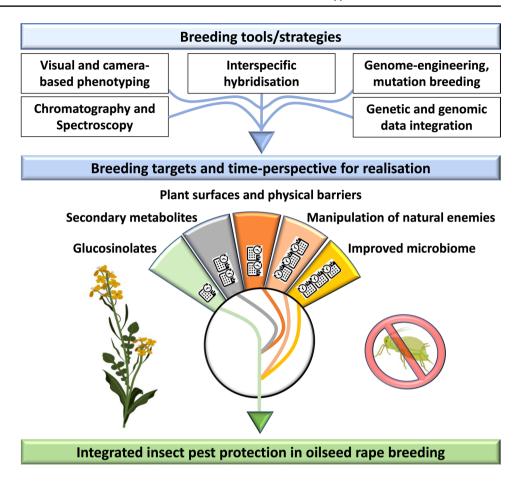
Table 2 Overview on breeding targets, time-perspective for future realisation/availability of insect resistant breeding lines and recent bottlenecks for breeding towards insect resistance in oilseed

rape (also see Fig. 1)		•			
Direct and indirect breeding targets	Time-perspective for realisation	Breeding bottlenecks	Available new HTP methods	Most promising breeding targets suitable for HTP	References
Co-varying glucosinolates	Short-term	Phenotyping is HPLC based	NIRS	High overall GSL, see Table 3 Font et al. (2005); Beckmann for details et al. (2007); Toledo-Martír et al. (2017)	Font et al. (2005); Beckmann et al. (2007); Toledo-Martín et al. (2017)
Co-varying secondary metabolites	Medium to long-term	Phenotyping is mostly HPLC/ Chromatography GC based, lack of monofunctional metabolites	Chromatography	Terpenoids, alkaloids, phenolics	Boulogne et al. (2012); Lebot et al. (2021)
Plant surfaces and physical barriers	Medium-term	Visual phenotyping is low throughput	Camera-based leaf disc assessment, enzyme assay (virus titer as proxy for aphid resistance)	Trichomes for crucifer flea beetle, diamondback moth, aphids	Kloth et al. (2015); Chen et al. (2012); Alahakoon et al. (2016b); Mei et al. (2017); Divilov et al. (2017)
Manipulation of natural enemies: volatiles, plant-derived semiochemicals, insect repellents, attractants	Long-term	Phenotyping is mostly HPLC/ GC based, lack of relevant field data, understanding	Camera-based laboratory tracking	Alkenyl glucosinolates, isothiocyanates, nitriles	Mauchline et al. (2018); Tansey et al. (2010a); de Bruijn et al. (2018)
Manipulation of natural enemies: tritrophic interactions, antagonist reinforcement	Long-term	Visual phenotyping is low throughput, lack of relevant field data, understanding	Multi-camera field monitoring Unknown	Unknown	de Bruijn et al. (2021)
Microbiome improvement	Long-term	Phenotyping, lack of field studies, lack of genetic studies for plant populations, lack of functional understanding	16S rRNA sequencing	Antagonistic, growth-promot- Rochefort et al. (2021) ing effects	Rochefort et al. (2021)

Short-term = 5-15 years, medium-term = 15-25 years, long-term = more than 25 years



Fig. 1 Schematic representation of major breeding tools/strategies and breeding targets with time-perspective for future realisation and availability of insect resistant breeding lines in integrated insect pest protection of oilseed rape. Short-time perspective (5–15 years), medium-time perspective (15–25 years), long-time perspective (more than 25 years). Pictures are obtained from BioRender.com



Although crossing success is highly genotype dependent, the easiest cross is considered to be B. $napus \times B$. rapa, followed by crosses with B. juncea, then B. carinata and finally B. oleracea. An additional major advantage of hybridisation with species which share a subgenome with B. napus is that resistances can be readily transferred via homologous recombination between chromosomes from the shared subgenome in the interspecific hybrid (reviewed by Mason and Chevre 2016). Hypothetically, even quantitative resistances could be transferred via A-A chromosome pairing from B. rapa and B. juncea to B. napus and via C-C chromosome pairing from B. oleracea and B. carinata to B. napus. The recombination between shared subgenomes approach is by far the easiest way to use interspecific hybridisation for rapeseed crop improvement and has been successfully used in the past for a number of traits (see Katche et al. 2019; Quezada-Martinez et al. 2021 for review). Unfortunately, these genomes are also less likely to contain useful resistances that are not present in rapeseed already than more distantly related species, due to the high level of gene conservation between the Brassica subgenomes present in the different species (Chalhoub et al. 2014). So far, some evidence suggests this also applies to insect resistance traits (Austel et al. 2021).

Thus, we may need to also consider the wider relatives when breeding for insect resistance (Table 1).

Although there are many species which can hybridise with B. napus and for which we know there is at least a chance of chromosome introgression, there are several major barriers which need to be considered. Firstly, production of interspecific hybrids in the first place may require tissue culture intervention (rescue of fertilised ovules or embryos), or more exotic techniques such as somatic fusion (for very distantly related species, where sexual reproduction between species is not possible). Secondly, interspecific hybrids produced may only very rarely undergo recombination between subgenomes during meiosis (e.g. Gaebelein et al. 2019). This recombination is critical to transfer small chromosome segments containing the desired introgression locus from the wild relative to the crop. Transfer of a whole chromosome and subsequent production of disomic addition lines is generally undesirable due to linkage drag, i.e. the relatively high chance that many agronomically deleterious alleles or genes will also be transferred into the crop with the addition of this chromosome. However, recombination frequency is dictated both by sequence similarity (which generally decreases with increasing phylogenetic distance) and by a number of as-yet-unknown or not well-characterised



genetic factors which may be specific to species or lineages (reviewed by Pelé et al. 2018; Mason and Wendel 2020). Therefore, recombination may either take place extremely infrequently, such that recovery of introgressed segments is a gamble and/or requires huge populations, or there may be little to no chance of recombination occurring between the target region containing the "wild" locus of interest and B. napus, due to poor homoeology or recombination rates in the target area (see e.g. Adamczyk-Chauvat et al. 2017). Despite these challenges, there are some examples of the use of wild relatives which do not have a shared genome for Brassica crop improvement (reviewed by Katche et al. 2019). For example, resistance to mustard aphid (Lipaphis erysimi) was recently successfully introgressed from wild species B. fruticulosa (F genome) into B. juncea (2n = AABB) (Agrawal et al. 2021). Furthermore, introgression of *Sinapis alba* into B. napus seems to be a promising strategy, as intergeneric hybrids were resistant to seed pod weevil (Ceutorhynchus obstrictus) and root maggots (Delia radicum, Delia floralis) (Dosdall et al. 2000; Dosdall and Kott 2006). However, due to the phylogenetical distance, this is a labour and timeintensive approach with a long-term perspective to gain stable hybrid B. napus lines.

An additional barrier to the use of interspecific hybridisation for improvement in insect resistance in B. napus is that we know very little about the underlying genetics or physiology of the insect resistance that has been identified in wild relatives. This is not 100% prohibitive, since we can carry out interspecific hybridisation without a good understanding of the genetics underlying a specific trait, as plant breeders have done for the last hundred or more years. However, a better understanding of the inheritance of the resistance and the utility in the field will help targeting traits for which interspecific hybridisation is a good choice of method, i.e. traits which are highly heritable, and which confer qualitative, monogenic (single locus) resistances with little environmental variance. Interspecific hybridisation is a breeding strategy which can be realised within a short term (use of resynthesised lines) to long-term range (secondary and tertiary germplasm) (Fig. 1). Wide *Brassica* relatives of B. napus show high potential for use (Table 1), but both prevalence of resistance and mechanisms of resistance in wild relatives are still very under-studied.

Transgenic, genome engineering and mutation breeding approaches

In the past, transgenesis has been broadly applied to protect some major crop species against coleopteran and lepidopteran insect pests. Genes for endotoxins (Cry toxins) derived from the bacterium *Bacillus thuringiensis* (Bt) have been used commercially in transgenic crops (genetically modified organisms, GMOs) since the mid-1990s, most commonly

in maize and cotton, but not in oilseed rape (Sanahuja et al. 2011). Although the first Bt oilseed rape lines, effective in the control of the diamondback moth and the cabbage looper (Trichoplusia ni), were developed at the same time when most other Bt crops were obtained (Hervé 2018), Bt oilseed rape lines were not marketed until today. However, Bt oilseed rape has been found to be effective also in field experiments against the diamondback moth and the corn earworm Helicoverpa zea (Ramachandran et al. 1998). One well-known problem of transgenesis is that in Bt crops the development of insect populations with resistance against Bt toxins is a common phenomenon. Populations of P. xylostella have been shown to develop resistance against microbial Bt formulations, and populations of Cry1A-resistant P. xylostella have been shown to survive on transgenic crucifers including oilseed rape (Sayyed et al. 2003). Other transgenes used in oilseed rape to create insect resistant plants were protease inhibitors, lectins and chitinases which showed varying effectivity (summarised in Hervé 2018).


Recent developments that focus on the application of agrobiotechnological approaches focus on RNA interference (RNAi), a cell-based mechanism leading to a strong silencing of gene expression (knock down) of a selected gene in a target organism. This mechanism can be exploited for crop protection by delivery of double stranded (ds) RNA to crop plants via spraying (spray induced gene silencing, SIGS) and via expression of ds RNA coding constructs in transgenic plants (Zotti et al. 2018; Liu et al. 2020a, b; Chung et al. 2021). The agrobiotechnological approach that uses RNAi technology mediated by dsRNA expressing transgenic plants is also termed host-induced gene silencing. However, although many studies showed insect growth inhibition as well as an increasing lethality as a consequence of dsRNA feeding for many insect pest species, indicating a high potential of this approach for efficient insect pest control, only a few of these approaches have been transferred into commercial products as genetically engineered plants and none as commercially available spray applications. This suggests that more research into the efficient delivery, reduced degradation and reduced off-target effects in beneficial species is required (Chung et al. 2021).

More recently, powerful highly specific genome engineering (or genome-editing, GE) technologies, especially CRISPR/Cas9-based gene editing, have become available and have been applied to manipulate genes in oilseed rape increasing the toolbox for agrobiotechnology. In contrast with RNAi-based approaches which are leading to a knock down of expression GE approaches can lead to a complete knock out of the expression of selected genes. These GE technologies might have a promising perspective for application in molecular breeding of oilseed rape (summarised in Chang et al. 2021; Gocal 2021). Many examples for different plant species exist where genome editing was used to induce



plant resistance against fungal pathogens, e.g. Sclerotinia sclerotiorum in oilseed rape (Sun et al. 2018), powdery mildew in tomato (Nekrasov et al. 2017), Magnaporthe oryzae in rice (Wang et al. 2016) and Phytophthora infestans in potato (Kieu et al. 2021). In all these examples, different susceptibility genes, e.g. *mlo* genes (Nekrasov et al. 2017), were knocked out. Research and breeding in crops including oilseed rape have been focusing for a long time on plant resistance genes (R genes), e.g. for development of improved oilseed rape cultivars with resistance against fungal pathogens (Lv et al. 2020). However, single dominant R genes are often overcome in the field by pathogens' evolution within a few seasons (Rouxel and Balesdent 2017). Enhancing natural immunity by understanding and implementing 'susceptibility' gene-mediated natural pathogen and insect resistance mechanism by CRISPR/Cas9-based knockout is an attractive alternative to the nowadays commonly applied timeconsuming breeding for R gene-mediated resistance (Pavan et al. 2010; Zaidi et al. 2018). 'Susceptibility' genes are coding for plant factors which are targeted by pathogen/pest effector proteins controlling plant susceptibility. Insect proteins can be found inside the saliva/oral secretions, which, for example, function as effector proteins suppressing plant defence responses. Most insect effectors were identified for aphids in Arabidopsis so far, e.g. for the green peach aphid (M. persicae) (Bos et al. 2010; Elzinga et al. 2014; Mugford et al. 2016; Wang et al. 2021). Only rarely the function of effectors has been elucidated, often because knock down of 'susceptibility' genes only provides quantitative effects and a slight decrease in susceptibility (Ahman et al. 2019). GE is still an emerging tool and for insect resistance there are only a few examples where GE was applied to plants making them resistant against economically important insect pests (e.g. Tyagi et al. 2020). CRISPR/Cas9 holds large promise as a breeding tool for specific and fast editing of target genes. In cases where suitable target genes have been identified, it has a short-term perspective for realisation in engineering insect resistance in oilseed rape. In most cases, more research is required to identify the most suitable target genes exhibiting strong effects on insect resistance of oilseed rape in the field also considering the polyploid nature of the crop (Mason and Snowdon 2016). Although GE by CRISPR/Cas9 is suggested to have a high economic potential as a new breeding technique, its commercial exploitation in breeding is financially risky and unattractive for companies in the near future due to current regulations by process-based criteria in the European Union according to the rules for genetically modified organisms (GMOs). This is not the case in many other countries like the USA, Argentina, Canada and China where GE is regulated by product-based criteria or on a case-bycase basis (Zhang et al. 2020).

Progress in random mutagenesis approaches like TILL-ING (Targeting-Induced Local Lesions in Genomes)



The improvement in specificity and throughput of genome editing and genome-wide mutation analysis technologies achieved in recent years makes the introduction of new insect resistance traits into oilseed rape via these technologies a breeding strategy with a promising short-term perspective (except for Europe for GE due to legalisations issues, Fig. 1).

In the following sections, we are presenting promising breeding targets based on the current knowledge on their involvement in insect resistance/tolerance in oilseed rape.

Breeding targets conferring insect resistance

Breeding for modified glucosinolate profiles in non-seed plant organs

Glucosinolates (GSL) are involved in the defence of plants against pathogens and herbivorous insect (Ahuja et al. 2010; Liu et al. 2021). Brassicaceae species react upon insect herbivory with a "mustard oil bomb" consisting of GSL and their hydrolyzing enzymes (myrosinases) to release toxic degradation products that act as insect deterrents and toxins (Matile 1980; Chhajed et al. 2020). Glucosinolates, their breakdown products and plant volatile compounds (see below) hold great prospects for application in integrated pest management (Ahuja et al. 2010). However, some specialist insects have developed metabolic countermeasures to handle this "mustard oil bomb" and are even attracted by certain GSL and their hydrolytic products as cues for oviposition and feeding (Giamoustaris and Mithen 1995; Björkman et al. 2011). Oilseed rape has undergone severe genetic bottlenecks in the 1970s and 1980s due to intensive



breeding for seed nutritional quality improvement for cultivars with low levels of seed GSL and low levels of seed erucic acid (00 cultivars). Selection for low total seed GSL content is performed as a standard selection approach on a regular basis by commercial breeders using non-destructive near infrared-reflectance spectroscopy (NIRS) technology (Hom et al. 2007). Besides the reported general positive correlation of seed and leaf GSL concentrations, low seed GSL (00) oilseed rape cultivars tend to contain similar concentrations of GSL in the leaves compared to high seed GSL (0) oilseed rape cultivars suggesting that breeding for the low seed GSL trait did not indirectly select for reduced total leaf GSL content or modified leaf GSL profiles in B. napus (Schilling and Friedt 1991; Mithen et al. 1992; Beckmann et al. 2007; Liu et al. 2020a, b). In addition, 00 cultivars have been shown to exhibit similar susceptibilities to pests and pathogens compared to 0 cultivars (Mithen 1992). Some studies in A. thaliana and B. napus also suggest that GSL produced in seeds and vegetative tissues are regulated independently (Fieldsend and Milford 1994; Li et al. 1999; Rosa 1997; Brown et al. 2003). Recently, Liu et al. (2020a, b) identified a candidate gene on chromosome A03 responsible for high leaf and low seed GSL concentrations and reported an independent inheritance of seed and leaf GSL in B. napus. Moreover, this candidate gene explains about 30% of the leaf GSL variation in low seed GSL genotypes and seems not to be fixed during the selection in double-low oilseed rape breeding programs (Liu et al. 2020a, b). Tan et al. (2021) recommended the mining for further alleles involved in the transport of GSL for the breeding of *B. napus* cultivars possessing low seed GSL and high GSL concentrations in vegetative tissues and identified BnaC02.GTR2 as another potential candidate for altering seed and leaf GSL profiles. However, between resynthesised oilseed rape lines the total as well as individual GSL concentrations in the leaves differ substantially (Cleemput and Becker 2012). It was also found that these differences in leaves and stems of resynthesised B. napus are associated with reduced susceptibility against the cabbage stem weevil (Ceutorhynchus pallidactylus) and the rape stem weevil (Ceutorhynchus napi) (Eickermann et al. 2011; Schaefer-Koesterke et al. 2017; Schaefer et al. 2017). Similarly, it was found that in interspecific crosses of B. napus with S. alba the modified GSL profiles were associated with resistance to the cabbage seedpod weevil (McCaffrey et al. 1999; Dosdall and Kott 2006). Yet, breeding for modified GSL levels in vegetative tissues of oilseed rape has been described as a "double-edged sword." Depending on the individual GSL compositions and concentrations, certain GSL might increase resistance to generalist pest herbivores, whereas they might at the same time also make plants more susceptible to specialist pest herbivores (Björkman et al. 2011; Bruce 2014; Hopkins et al. 2009). Thus, the nature of the GSL components addressed as indirect breeding targets for increasing insect resistance must be carefully chosen. Although some insects have developed strategies to overcome the toxicity of the glucosinolate-myrosinase system (Winde and Wittstock 2011), high concentrations of total GSL can affect even specialist insects and this may result in plant resistance (Hopkins et al. 2009; Björkman et al. 2011). GSL levels can be induced by herbivore damage, mainly by chewing insects which increase jasmonic acid levels in the plant, having positive or negative effects on subsequent herbivory (Bartlet et al. 1999; Ponzio et al. 2017; Badenes-Pérez 2021). As many glucosinolates and isothiocyanates are released upon tissue damage by the glucosinolate-myrosinase system chewing insects are more affected compared to phloem-sucking insects. Phloem-sucking insects are able to avoid most contact with myrosinase by feeding from the phloem (Sun et al. 2020), and some of them even sequester glucosinolates to use them against their enemies like the specialised cabbage aphid (Brevicoryne brassicae) (Kazana et al. 2007). However, non-specialised aphid species like the green peach aphid M. persicae are affected by an increase in indol GSL levels in leaves of A. thaliana (Kim et al. 2008). Elevated and reduced concentrations of total, isothiocyanate releasing and specific GSL in vegetative tissue of oilseed rape have been identified as suitable breeding targets for resistance against different generalist and specialist insect pest (summarised in Table 3). Mithen (1992) suggested to increase the overall leaf GSL levels without changing the relative proportions of different GSLs, and to increase concentrations of gluconapin, glucobrassicanapin and sinigrin, which are hydrolysed to isothiocyanates with high bioactivity against most tissue-damage causing pathogens and generalist insect pests. We suggest to breed for a decrease in glucobrassicin and neoglucobrassicin to provide resistance against weevils and root flies, to breed for a decrease in gluconasturtiin and propenyl isothyocyanates to provide resistance against weevils, to breed for a decrease in progoitrin to provide resistance against flea beetles and aphids and to breed for an increase in total GSL to provide resistance against aphids in B. napus elite cultivars (Table 3). Due to the high diversity of pest insects, there will be no particular glucosinolate compounds, which are active against all pest insects.

Besides these feeding related glucosinolates, Brassicaceae emit volatile glucosinolate breakdown products such as isothiocyanates, thiocyanates, nitriles, and epithionitriles (Halkier and Gershenzon 2006). The emission of constitutive oilseed rape VOCs (volatile organic compounds), i.e. volatiles emitted by the undamaged plant, could be manipulated by breeding to achieve a lower emission of pest-attracting VOCs. For instance, different Brassicaceae species vary in their attractiveness to the pollen beetle for oviposition. These differences can be attributed mostly to scent compounds from the flower buds, which are preferred



Table 3 Summary of reported effects and correlations of GSL groups and individual GSLs and breakdown products with resistance/reduced susceptibility in Brassicaceae species

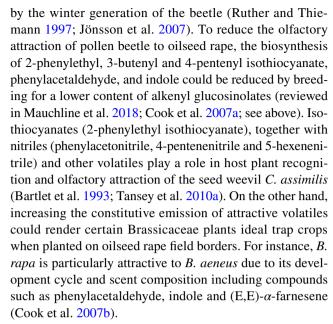
)	-	•	
Insect pest		Metabolome-insect association	Direct influence of single compounds on insect performance/behaviour	Reference(s)
Taxon	Species	Reduced susceptibility correlated with	negative-neutral-positive	
Coleoptera/nitidulidae	Broad spectrum insects (and fungi)	Increased: overall GSL, glucobrassi- canapin, gluconapin, sinigrin Decreased: none		Mithen (1992; and references therein)
	Pollen beetle (Brassicogethes aeneus syn. Meligethes aeneus)	Increased: glucobarbarin, glucotropaeo- lin, dimeric glucosativin, sinalbin, sulforaphane	Glucobarbarin—negative Glucotropaeolin—neutral Sinalbin—neutral	Mithen (1992; and references therein); Smart and Blight (2000); Austel et al. (2021)
		Decreased: propenyl isothyocyanates	2-phenylethyl isothiocyanate—positive Propenyl isothiocyanates—positive 5-hexenenitrile—positive 3-phenylpropionitrile—positive Indole—positive	
Coleoptera/curculionidae	Cabbage stem weevil (Ceutorhynchus pallidactylus)	Increased: 4-hydroxy-glucobrassicin Decreased: glucobrassicin, 4-methoxy- glucobrassicin, gluconasturtiin	2-phenylethyl isothiocyanate—positive	Eickermann et al. (2011); Walczak et al. (1998)
	Rape stem weevil (C. napi)	Increased: none Decreased: glucoalyssin, gluconasturtiin, glucobrassicanapin, glucobrassicin & neoglucobrassicin	2-phenylethyl isothiocyanate—positive	Schaefer-Koesterke et al. (2017); Schaefer et al. (2017); Walczak et al. (1998)
	Cabbage seedpod weevil (C. obstricus, syn. C. assimilis)	Increased: neoglucobrassicin, glucosi- nalbin, gluconapin Decreased: gluconasturtiin, neogluco- brassicin	3-butenyl isothiocyanate—positive 4-pentenyl isothiocyanate—positive 2-phenylethyl isothiocyanate—positive	Ulmer and Dosdall (2006); Evans and Allen-Williams (1998); Tansey et al. (2010a and 2010b)
Coleoptera/alticini	Cabbage stem flea beetle (Psylliodes chrysocephalus syn. P. chrysocephala)	Increased: none Decreased: progoitrin, 4-hydroxy- glucobrassicin, none	Sinigrin—neutral Glucobrassicin—positive Gluconapin—positive Glucotropaeolin—positive	Döring and Ulber (2020); Bartlet et al. (1994 and 1996)
	Crucifer flea beetle (Phyllotetra cruciferae)	Increased: sinalbin, gluconapin Decreased: progoitrin	Sinalbin—negative Glucoheirolin—neutral Glucocapparin—positive Glucoiberin—positive Glucotropaeolin—positive Sinigrin—positive	Bodnaryk (1991); Hicks (1974); Soroka and Grenkow (2013)



Table 3 (continued)				
Insect pest		Metabolome-insect association	Direct influence of single compounds on insect performance/behaviour	Reference(s)
Taxon	Species	Reduced susceptibility correlated with	negative-neutral-positive	
Lepidoptera	Diamondback moth (Plutella xylostella)	Increased: none Decreased: total GSL, glucobarbarin, gluconasturtiin	Allyl isothiocyanate—negative Sinigrin—neutral Glucobarbarin—positive Gluconasturtiin—positive	Badenes-Pérez et al. (2020 and 2014); Hariprasad and van Emden (2010); Li et al. (2000)
	Bertha armyworm (Mamestra configurata)	Increased: isothiocyanate-releasing GSL, sinalbin, sinigrin Decreased: none	Allyl isothiocyanate—negative Sinalbin—negative Sinigrin—negative Indole-3-carbinol—neutral	McCloskey and Isman (1993); Bodnaryk (1991)
	Cabbage moth (M. brassicae)	Increased: total GSL, aliphatic GS, total indolic GLS, gluconapin, sinigrin, glucolberin, glucobrassicin Decreased: sinigrin, glucolberin	Glucobarbarin—negative Gluconasturtin—negative	Gols et al. (2008b); Ahuja et al. (2015); Santolamazza-Carbone et al. (2016); Badenes-Pérez and Cartea (2021); Müller et al. (2018)
	Turnip sawfiy (Athalia rosae)	Increased: indole GSL Decreased: aliphatic GSL	Glucosinalbin- neutral	Abdalsamee and Müller (2012); Müller (2009)
	Small and large white butterfly (Pieris brassicae and P. rapa)	Increased: glucoiberin Decreased: indole GSL, neoglucobrassicin, glucoiberin, glucobrassicin, sinigrin	Propenyl isothiocyanates—positive	Mithen (1992; and references therein); Gols et al. (2008b); Santolamazza- Carbone et al. (2016)
Diptera	Turnip root fly (Delia floralis)	Increased: none to total GLS Decreased: none to total GLS	Progoitin—neutral Glucoerucin—neutral Glucoberin—neutral Neoglucobrassicin—neutral Glucobrassicin—positive Glucobrassicanapin—positive Gluconapin—positive Gluconastrurtiin—positive & negative Glucotropaeolin—positive Sinalbin—positive Sinalbin—positive	Birch et al. (1992); Hopkins et al. (1997); Simmonds et al. (1994), Gouinguené and Städler (2006)
	Cabbage root fly (Delia radicum)	Increased:— Decreased: benzyl and indolyl glucosinolates, glucobrassicin	Glucobrassicanapin—neutral Gluconapin—neutral Gluconasturtiin-neutal Glucotropaeolin—neutral Progoitrin—neutral Sinigrin—neutral Glucobrassicin—positive	Roessingh et al. (1992); Gouinguené and Städler (2006)



Table 3 (continued)				
Insect pest		Metabolome-insect association	Direct influence of single compounds on insect performance/behaviour	Reference(s)
Taxon	Species	 Reduced susceptibility correlated with 	negative-neutral-positive	
Sternorrhyncha	Cabbage whitefly (Aleyrodes proletella)	Increased: none to total and single GLS, sinigrin Decreased: none to total and single GLS		Hondelmann et al. (2020); Newton et al. (2010)
	Green peach aphid (Myzus persicae)	Increased: indole GSLs, total GSL, gluconapin Decreased: none, progoitrin, sinalbin, glucobrassicin	Di-indolyl-methylcysteines—negative Glucobrassicin—negative Indolyl-methylcysteine—negative	Kim et al. (2008); Kim and Jander (2007); Mezgebe and Azerefegne (2021); Cole (1997)
	Cabbage aphid (Brevicoryne brassicae)	Increased: total GSL, indole GSLs, gluconapin, glucobrassicin Decreased: progoitrin, sinalbin	Sinigrin—positive & negative	Kazana et al. (2007); Newton et al. (2010); Mezgebe and Azerefegne (2021); Cole (1997)
	Mustard aphid (<i>Lipaphis erysimi</i>)	Increased: Hydroxy-glucobrassicin, total GLS Decreased: gluconapin		Dilawari et al. (2003); Kumar et al. (2017)



The major bottleneck for breeding for modified GSL content in non-seed organs of oilseed rape to enhance insect pest resistance is currently the lack of simple and cost-efficient high-throughput analytical methods for individual GSL. For seed GSL profiles, NIRS analysis has been applied broadly. For non-seed organs, a widely distributed method is based on reversed phase high-performance liquid chromatography (RP-HPLC) which is time- and labour-consuming and requires special equipment (Ishida et al. 2014). NIRS-based methods for quantifying GSL profiles and individual GSL in stems and leaves have been evaluated in Brassicaceae species and oilseed rape, but not broadly applied in breeding (Font et al. 2005; Toledo-Martín et al. 2017) and should be further developed for oilseed rape. Beckman et al. (2007) reported a preliminary NIRS calibration for leaf GSL in a reduced set of B. napus genotypes with good prediction accuracies at least for the total GSL contents and showed the potential of this method as an HTP selection tool for B. napus genotypes with altered leaf GSL profiles. Because these methods dealing with vegetative tissues might require freeze drying or handling of samples under cool conditions of samples, it will allow less throughput compared to NIRS analysis of seeds, but will allow a substantially higher throughput than sample preparation and analysis by HPLC of stem and leave or other non-seed organs of oilseed rape.

Many genes involved in GSL biosynthesis and their genetic controls are well described in the model plant *A. thaliana*, in *B. napus* and other Brassicaceae species (Kittipol et al. 2019; Mitreiter and Gigolashvili 2021). Mutations within GSL biosynthesis genes which disrupt expression can be efficiently identified by TILLING-by-Sequencing approaches (see "Transgenic, genome-engineering and mutation breeding approaches" section). The genomic and genetic knowledge together with the genetic resources and



the perspectives for developing simple HTP phenotyping methods makes modified glucosinolate content as a proxy for insect resistance an excellent breeding target with a short-term perspective (Table 2, Fig. 1).

Breeding for modified profiles of other secondary plant metabolites

Brassica plants contain, in addition to glucosinolates, many other groups of secondary metabolites which are sometimes lineage specific. Secondary metabolites can have multifunctional roles and are often associated with adaptive evolution to changing environments including regulation of growth, development and plant defence (Erb and Kliebenstein 2020). Major groups of secondary metabolites in the Brassicaceae involved in interaction with insects include terpenoids, phytosterols, flavonoids, phenolics, cyanogenic compounds and alkaloids (Hegedus and Erlandson 2012). A meta-analysis of plant-insect interactions including diverse plant taxa showed that higher foliar content of flavones and saponines are mainly involved in anti-herbivore defence at the constitutive level, whereas upregulation of anthocyanins, flavonoids, quinones, alkaloids and other compounds are involved in induced defence (Sardans et al. 2021). One of the largest groups of these metabolites are phenolics originating from the shikimate-phenylpropanoids-flavonoids pathways (Lattanzio et al. 2006). There is a multitude of reports on the role of polyphenols and secondary metabolites in plant-insect interactions and plant defences for diverse plant species (e.g. Singh et al. 2021). However, studies that have validated the anti-herbivory effects of secondary metabolites in crops under field situations are very limited (Kortbeek et al. 2019). A literature review on secondary metabolites for which anti-insect activity has most often been reported across all plant species revealed isoprene-derived terpenoids followed by alkaloids and phenolic compounds at the first 3 positions (Boulogne et al. 2012). Most of the studies on Brassicaceae species are addressing the effects of glucosinolates (e.g. Kliebenstein 2014; Kumar 2017). Detailed functional studies on the anti-herbivory effects of other secondary metabolites in oilseed and vegetable Brassica species are scarce (e.g. Ahuja et al. 2010). Terpenoids including triterpene saponins play a role in specialist insect resistance in the Brassicaceae genera Lunaria (honesty), Thlaspi (pennycress) and Barbarea (winter cress) for resistance against the striped flea beetle (*Pyllotetra striolata*), the diamondback moth, the cabbage butterfly (*P. rapae*) (reviewed in Hussain et al. 2019) and pollen beetles (Austel et al. 2021). Tetracyclic triterpene steroids from *Iberis* species (candytuft) are involved in resistance against several species of flea beetles (Nielsen 1978) as well. Because these Brassicaceae species cannot be crossed with B. napus, generation of resistance in oilseed rape would require a gene transfer approach.

Phytosterols including brassicasterol are found in B. napus and have been shown to adversely affect the insect species Bertha armyworm (Mamestra configurata) and crucifer flea beetle (Phyllotetra cruciferae), but not the green peach aphid (Hegedus and Erlandson 2012). Diverse types of flavonoids are bioactive against specialist insect herbivores in Brassica species and B. napus. However, some show adverse effects on some insect species while being stimulatory to other insect species, e.g. quercetin and/or kaempferol glycosides and their derivates deterred the Bertha armyworm and the cabbage seedpod weevil, but stimulated the diamondback moth and the horseradish flea beetle (P. armoraciae) (Hegedus and Erlandson 2012; Lee et al. 2014). B. napus leaves contain only traces of quercetin glycosides, but large amounts of kaempferol glycosides (Gruber et al. 2018), which would enable targeted breeding for increased quercetin glycoside levels. The phenylpropanoid ester chlorogenic acid confers broad-spectrum resistance against many pathogens and insect pests in many plant species including B. napus (Lattanzio et al. 2006; Obermeier et al. 2013; Kundu and Vadassery 2019; Singh et al. 2021). Sinapic acid and its derivates are highly abundant in different tissues of Brassica species, especially in seeds. These compounds are involved in multiple biological processes including adaptation to stress and protection against UV radiation (Nguyen et al. 2021). Sinapic acid has antimicrobial activities. It also has been described to reduce spruce budworm (Choristoneura fumiferana) oviposition (Grant and Langevin 2002) and cabbage root fly (Delia radicum) oviposition on cauliflower (B. oleracea) (Jones et al. 1988). Sinapic acid is a precursor of sinapate esters. Sinapate esters have been shown to be involved in disease resistance against the soil-borne pathogen Verticillium longisporum in Arabidopsis (König et al. 2014). The sinapate ester sinapoyl malate was shown to be induced in B. rapa by herbivory of both larvae of the generalist beet armyworm (S. exigua) and the specialist diamondback moth in leaves (Widarto et al. 2006). Tannins are polyphenolic compounds showing antifungal activity against many filamentous fungi and are at the same time deleterious to many phytophagous insects (Lattanzio et al. 2006). However, no reports for the anti-herbivory activity of tannins or condensed tannins (proanthocyanidins) in Brassica species and B. napus exist. The alkaloid camalexin is involved in resistance of Arabidopsis against fungal pathogens, against the green peach aphid and against the cabbage aphid (Kettles et al. 2013; Kuśnierczyk et al. 2008). Only very few plant species of the Brassicaceae family are known to produce cyanogenic compounds. However, the cyanogenic compound alliarinoside found in the *Brassica* species Alliaria petiolata (garlic mustard) has been described to strongly inhibit the feeding of the Mustard White butterfly (Pieris napi oleracea) (Renwick et al. 2001). Resistance to the flea beetle *Pyllotetra nemorum* has been introduced to



Arabidopsis by transferring the entire pathway for synthesis of the cyanogenic glucoside dhurrin from *Sorghum bicolor* (Tattersall et al. 2001). Glucosinolate breakdown products are implicated in callose accumulation, a polysaccharide produced to enhance cell walls after stress or damage induction (Erb and Kliebenstein 2020). Callose accumulation is involved in resistance to phloem-sucking aphids and has been well studied in Arabidopsis (Kuśnierczyk et al. 2008; Shoala et al. 2018). In *B. rapa* and *B. nigra* callose accumulation also has been induced by the cabbage butterfly (Caarls et al. 2021; preprint).

Oilseed rape and other Brassicaceae emit various monoand sesquiterpenoids, green leaf volatiles and benzenoids (Himanen et al. 2017; Dudareva et al. 2013). While oilseed rape is limited in (volatile) chemical diversity due to a long breeding history with specific bottlenecks (Mason and Snowdon 2016), other Brassicaceae species offer a higher diversity of volatile compounds. Breeding could aim for increasing the emission of specific VOCs that act as repellents for non-adapted herbivores. Plant species that are phylogenetically distant from B. napus, and repel Brassica specialists, might be sources for breeding (Stratton et al. 2019). It is known that some Brassicaceae genera like Raphanus and Eruca are less attractive and cause high larval mortality in the pollen beetle (Veromann et al. 2014). However, for most of these *Brassicaceae* species interspecific crossing success is low. Thus, it has been suggested that by using GMO approaches repellent non-host volatiles from non-Brassicaceae species such as Lavandula spp. or Mentha spp. could be introduced, subsequently masking host plant volatiles of B. napus to reduce its attractiveness to herbivores (reviewed in Mauchline et al. 2018; Li et al. 2019; Guo et al. 2020).

Companion plants can alter the VOC environment encountered by pests, and cultural control can involve trap crops and intercrops, with VOC emissions, potentially optimised by breeding. Pollen beetles, for instance, are attracted by visual and olfactory cues of *B. rapa*, which was successfully used as trap crop surrounding plots of *B. napus* (Cook et al. 2007a). Optimising VOC blends in oilseed rape can be achieved through classical or precision plant breeding or through genetic modification of VOC biosynthetic pathways, including new breeding techniques such as CRISPR/Cas (Chen et al. 2019).

Phenotyping for most secondary metabolites is based on analytical methods like HPLC and GC–MS, which require specialised laboratory equipment and expertise and are comparatively slow and expensive. In addition, some secondary metabolites are degraded after plant material is sampled and require freeze-drying of the material before analytical processing. This represents a severe bottleneck for high-throughput in breeding. Due to the multifunctional roles of most secondary metabolites, breeding for a modified

profile of secondary metabolites with enhanced insect resistance has also to consider the potentially negative aspects for development, quality and yield of oilseed rape (e.g. Ahuja et al. 2010). There is a knowledge gap for the multifunctional roles and pleiotropic effects of most secondary metabolites, which requires more research before integration into commercial breeding is reasonable. Currently, the most promising secondary metabolites for integration into breeding programs towards insect resistance seem phenylpropanoid esters, e.g. chlorogenic acid. For breeding sweet potato for insect resistance, it has been demonstrated that a rapid and reliable analytical technique for chlorogenic acid based on thin layer chromatography can be adopted for screening large accessions of breeding material (Lebot et al. 2021). The current lack of advanced knowledge on the diverse multiple functions and variation in secondary metabolites in oilseed rape together with the lack of high-throughput phenotyping methods make breeding for modified secondary metabolite profiles for insect resistance a breeding target with a medium- to long-term perspective (Table 2, Fig. 1).

Breeding for modification of plant surfaces and enhancement of physical barriers

The leaf or stem surface is the first physical barrier an aboveground herbivore is facing during close range host plant orientation. The waxiness and thus the adhesiveness of the plant surface as well as the tissue toughness and hairiness are three important physical properties. Glossy (waxless) phenotypes of *Brassica* ssp. can lead to increased resistance in various insect species (e.g. for L. erysimi and B. brassicae) as well as to increased susceptibility (e.g. greater feeding damage by the crucifer flea beetle P. crucifera) (Stoner 1992; Eigenbrode and Espelie 1995; Hegedus and Erlandson 2012; Lammerts van Bueren et al. 2021). Leaf toughness has a negative effect on feeding damage by chewing herbivores (Choong 1996; Malishev and Sanson 2015; Caldwell et al. 2016), whereas sap sucking or mining insects are mostly not affected (Caldwell et al. 2016). This has been demonstrated for several plant taxa, but no studies have been conducted for the Brassicaceae (Caldwell et al. 2016; Hao et al. 2020). Due to contrary effects on herbivores, breeding for modified epicuticular wax composition or leaf toughness might not be a suitable breeding target to create oilseed rape with resistance against multiple insect pests, although a reduced wax bloom has positive effects on predatory insects (see "Breeding for manipulation of natural enemies of insect pests" section).

Non-glandular trichomes have been shown to be efficient physical barriers against herbivorous pests for a number of plant species within the Brassicaceae family (Müller 2006; van Poecke 2007), e.g. against *P. xylostella* (Løe et al. 2007) and flea beetles (Brown et al. 1997). Contrasting reports exist whether the degree of specialisation of herbivores to *A*.



thaliana is associated with the involvement of trichome density in plant defence (Handley et al. 2005; Pfalz et al. 2007). A number of genes involved in trichome formation, trichome density and its modulation by environmental factors have been identified and well characterised in A. thaliana (Hülskamp 2004; Hauser 2014; Vadde et al. 2019). Trichome density can be increased after induction by herbivore attack in Brassicaceae species (Traw and Dawson 2002; Travers-Martin and Müller 2008; Mathur et al. 2011, 2013). Genes involved in trichome formation have also been characterised in R. sativus (Li et al. 2013), B. villosa (Nayidu et al. 2014), B. rapa and B. napus (Tian et al. 2018). Molecular markers useful for marker-assisted selection in breeding have been identified in B. oleraceae (Mei et al. 2017) and in B. napus (Xuan et al. 2019). Genetic transfer of one of the A. thaliana genes involved in hairiness into B. napus has resulted in ultra-hairy lines showing strong feeding deterrence to crucifer flea beetles and modest resistance to larvae of the diamondback moth (Soroka et al. 2011; Hegedus and Erlandson 2012; Alahakoon et al. 2016a, 2016b; Gruber et al. 2018). However, growth in these genetically modified B. napus plants was negatively affected. In the past, most studies have focused mainly on trichome formation on leaf surfaces. Future studies are required that tackle trichome formation on shoots to efficiently target stem flea beetle and stem weevil resistance, on flower buds to target pollen beetle resistance or on seed pods to target bug and weevil resistance. Furthermore, the role of trichomes is not limited to providing physical barriers to insects; they can also mediate chemical defence as well. From A. thaliana it is known that non-glandular trichomes accumulate phenylpropanoids and glucosinolates (Sinlapadech et al. 2007; Jakoby et al. 2008).

A high-throughput phenotyping method for automated assessment of trichome density on leaves has been developed for grapevine (Divilov et al. 2017) which could be adapted to oilseed rape. The extensive molecular knowledge of trichome development in *A. thaliana* and the availability of molecular markers from *Brassica* species and HTP technologies makes hairiness of leaves and other plant organs a promising trait for breeding oilseed rape with resistance to flea beetles and other insect pests with a good short-term perspective (Table 2, Fig. 1).

Other herbivore-induced physical defence mechanisms which might be exploitable to create insect-resistant oil-seed rape cultivars in the future are insect-egg killing traits, including the expression of hypersensitive response (HR)-like necrosis by the host plant on the leave beneath deposited Lepidopteran and Coleopteran eggs. Because egg-killing traits kill an immobile stage of the pest before feeding damage occurs, breeding for this trait might provide a highly effective plant protection strategy in cases where larvae cause significant feeding damage (Fatouros et al. 2016). Due to the expression of HR-like necrosis, eggs desiccate and/

or drop off from the plant. This type of defence has been described for several plant taxa including Brassicaceae. An egg-killing effects has been described in *B. nigra* against the eggs of the cabbage white butterflies, *Pieris rapae* and *Pieris brassicae* displaying variation in different wild black mustard populations (Fatouros et al. 2014; Griese et al. 2017, 2021). Against the cabbage moth (*Mamestra brassicae*) and the diamondback moth, the insect-killing traits were found to be less effective in *B. nigra* (Griese et al. 2021). In *B. napus*, HR-like necrosis with a less severe phenotype has been observed in 9 out of 10 tested genotypes against *P. brassicae* eggs considered as intermediate—strong HR responses (Griese et al. 2021; Afentoulis et al. 2021).

Breeding for manipulation of natural enemies of insect pests

Predators and parasitoids constitute an important dimension of natural pest control. Conceptually, tri- or multitrophic interactions across crop plants, pest insects and their natural antagonists are mediated by a multitude of plant and insect traits which may provide breeding targets to improve natural pest control and may represent promising strategies in a pesticide free agriculture (Agrawal 2000). Direct plant defences against insect pests and plant volatiles mediating interactions between plants and pests have been discussed elsewhere in the manuscript (see above). In addition, there are several rather basic plant traits such as physical and chemical plant characteristics affecting natural antagonists. It has been shown that very basic plant characteristics such as plant size can affect herbivores and interactions of herbivores, pollinators and natural enemies (see Schlinkert et al. 2015, 2016 for examples from the Brassicaceae), and it is well known that size and plant architecture influence the interactions between herbivores and their natural antagonists (see Frazer and McGregor 1994; and additional references in White and Eigenbrode 2000). On a smaller scale, especially plant surface traits such as cuticular waxes and trichomes appear to be critical determinants of the efficiency of predators and parasitoids of herbivores (see "Breeding for modification of plant surfaces and enhancement of physical barriers" section). An example from the Brassicaceae includes the interaction of 4 ladybird species with the cabbage aphid across 3 species of Brassica and Hirschfeldia incana (shortpod mustard). While the predation rates across ladybird species were not different, there was a difference across plant species. Among other differences, especially the frequency of falling off mediated by the plant surface differed strongly across plant species (Grevstad and Klepetka 1992). It has been demonstrated mechanistically, that the attachment force of predatory lacewing larvae depends on the waxiness of B. oleracea leaves. On cabbage leaves with a glossy phenotype ('glossy' mutations, leading to a reduced wax bloom)



adhesive force was 20 to 200-fold greater compared to phenotypes with a normal wax bloom. This pattern was reflected by the predation efficiency on larvae of the Brassicaceae pest *P. xylostella* which was substantially higher on glossy leaves (Eigenbrode et al. 1995). The effect of trichomes on predatory insects have been reviewed by Riddick and Simmons (2014) over a wide range of agricultural plants, but not in Brassicacea. They concluded that trichomes have more harmful than beneficial effects on predatory insects, but most harmful effects are sublethal.

Attracting natural enemies (parasitoids, predators) by volatiles is another plant protection strategy in oilseed rape, which could be exploited by breeders in the future. A dozen parasitoid species of the most common oilseed rape pests are sufficiently widespread and abundant across Europe to be of potential economic importance for conservation biological control (Ulber et al. 2010). Attracting natural enemies involves the emission of herbivore-induced plant volatiles (HIPVs). In addition to the emission of constitutive volatiles from undamaged plants, oilseed rape and other Brassicaceae species typically respond to the oviposition or feeding activity of insect herbivores by releasing a range of volatiles into the environment (Himanen et al. 2017). Such HIPVs are emitted in greater quantities compared to undamaged plants, and the HIPV mixture provides a chemical signal that predatory and parasitic insects can use to locate an individual plant on which their prey or host is located (Heil 2014; Hilker and Meiners 2006; Turlings and Erb 2018). In B. napus, leaf feeding by diamondback moth caterpillars leads to higher emission rates of various monoterpenes such as α -thujene, sabinene, limonene, the homoterpene dimethylnonatriene, or the sesquiterpenes β -elemene and (E,E)- α farnesene (Himanen et al. 2009; Ibrahim et al. 2008). The induced HIPV mixture is very attractive to the solitary wasp Cotesia vestalis (Himanen et al. 2009). Similar results have been reported with pollen beetle-infested B. napus and several of its parasitoids. However, in this case HIPVs were collected from plants at the bud stage, resulting in a much richer mixture containing flower-specific volatiles in addition to HIPVs released from vegetative tissues (Jönsson and Anderson 2008; Jönsson et al. 2005). Such specificity of HIPV mixtures indeed plays an important role in HIPVmediated interactions, as natural enemies rely on the correct odor gestalt to find their prey or host (Bruce and Pickett 2011). This issue of specificity is particularly relevant for specialised parasitoids, whereas generalists tend to learn existing odors as conditioned stimuli when they encounter their victims. Understanding the information content of specific HIPV mixtures for carnivorous insects in a tritrophic environment is therefore a prerequisite before breeding for improved HIPV emission can commence. The quantity and composition (quality) of the HIPVs emitted by a given plant depend on several factors, including the herbivore species,

its feeding mode (Rowen and Kaplan 2016; Turlings and Erb 2018), the infested plant part, the age of the plant, or the simultaneous presence of herbivores and microbes. Abiotic stresses such as drought, nutrient availability, soil salinity, or ozone concentration have been found to alter the amount of all or some HIPVs. However, such changes do not always reduce the attractiveness of the altered mixture to natural enemies (Becker et al. 2015; Wäschke et al. 2013). Several studies have demonstrated strong intraspecific differences in HIPV mixtures that result in differential attraction to natural enemies (Aartsma et al. 2019; Degen et al. 2004; Kappers et al. 2011). Domestication and breeding efforts may inadvertently have resulted in modern plant genotypes that emit HIPV mixtures with relatively low attraction potential (Rasmann et al. 2005; Tamiru et al. 2011). Glucosinolate-derived HIPVs play a role in the attraction of the third trophic level in the Brassicaceae (Hopkins et al. 2009). Wild and cultivated B. oleracea showed significant differences in HIPV mixtures and attraction to the cabbage whitefly parasitoid Cotesia rubecola. It was suggested that isothiocyanates, volatile degradation products of glucosinolates emitted only by wild B. oleracea, might be the key compounds (Gols et al. 2011). A meta-analysis of HIPVs emitted by Brassicaceae and Solanaceae species revealed that domesticated species in general release higher amounts of green leaf volatiles and terpenes than wild species, but their HIPV blends are less divers (Rowen and Kaplan 2016). The latter point seems to be crucial for pest control, since increased emission per se does not necessarily affect natural enemies. It is rather the presence or absence of specific compounds and the ratio of volatiles that are important for attraction (D'Alessandro et al. 2006; Bruce and Pickett 2011; Beyaert et al. 2010). When aiming for improving the attraction of oilseed rape to predators or parasitoids one option is the improvement in the production and emission of HIPVs by breeding, maybe even by changing it from an inducible to a constitutive mode (van Lenteren 1986). For example, modified cis-jasmone concentrations are activating defence and volatile emission in a range of cultivars of B. napus, B. rapa and B. oleracea and are making these plants less attractive to and less suitable for the aphid M. persicae, but more attractive to the parasitoid *Diaeretiella rapae* (Ali et al. 2021).

In general, breeding for specific HPVs or constitutive volatile compounds needs to take environmental factors into account that may affect the emission and stability of the volatile signals. Simultaneously, these factors may affect the responding insects as well. Knowledge on these interactions needs to be collected and provided by biologists as the consequences of manipulating specific volatiles has to be evaluated in a broader ecological context. Changing volatile emission might not only repel herbivores or attract natural enemies more efficiently. As an unwanted side effect, it could also promote the success of plant pathogens. For example,



Arabidopsis mutants with increased monoterpene emission were more susceptible to Verticillium longisporum than wild type plants (Roos et al. 2015). Changing volatile emission by breeding can also lead to other unwanted side effects and might negatively affect successful habitat or host location of predators, parasitoids or pollinators. A conventionally bred-resistant cultivar of Brussels sprout supported lower parasitism rates of the cabbage aphid because the plant produced less of specific glucosinolate precursors of volatile cues, which reduced its attractiveness to females of the aphid parasitoid Diaeretiella rapae (van Emden 1995). Metabolic engineering of plant volatiles can furthermore lead to less attractive flowers for pollinators (Dudareva et al. 2013). It can also cause elevated human or animal consumer irritations or allergies due to the enhanced production of allergenic compounds (McEwan and Macfarlane Smith 1998). Another option is the modification of plant VOC emission and natural enemy attraction via exogenous application of defence elicitors or plant strengtheners (Rostás and Turlings 2008; Sobhy et al. 2014). The responsiveness of oilseed rape to these elicitors could also be an aim of breeders.

Besides indirect defences via natural enemy attraction, secondary compounds involved in plant tolerance or resistance can indirectly affect the 3rd trophic level via the sequestration of plant compounds as a defence by insect pests (Hopkins et al. 2009; Opitz and Müller 2009; Petschenka and Agrawal 2016). Remarkably, several insects specialised on Brassicaceae are known to sequester glucosinolates including important pest species such as the cabbage aphid and the mustard aphid (Kazana et al. 2007), the turnip sawfly (A. rosae) (Müller and Wittstock 2005), and flea beetles (*P. chrysocephala*, *P. armoraciae*, *P. striolata*) (Beran et al. 2014, 2018; Sporer et al. 2020). While glucosinolates in plants are known to confer tolerance against some insects (Hopkins et al. 2009; Jeschke et al. 2017), they have been shown to impair predators (Kos et al. 2012; Sun et al. 2019) and can even affect the fourth trophic level (hyperparasitoids) (Harvey et al. 2003). Consequently, breeding to reinforce glucosinolates in oilseed rape as a defence against herbivores may negatively affect biocontrol of specialised insects (Gols and Harvey 2009). In line with this, the survival of predatory ladybird larvae (Adalia bipunctata) depends on the Brassica host plant species of its specialist aphid prey B. brassicae and may be mediated by the plants' glucosinolate content. In contrast, for the generalist aphid pest *M. persicae* no such differences across B. napus, B. nigra and S. alba plant species were observed (Francis et al. 2001). Plant-mediated effects on predators are not only observed across plant species but also occur within *Brassica* species. Across four cultivars of white cabbage (B. oleracea), Kos et al. (2011) found differences in the performance of the hoverfly Episyrphus balteatus and the lacewing Chrysoperla carnea preying upon the aphid B. brassicae. Moreover, differences in the performance of predators matched differences in the glucosinolate profiles sequestered by the aphids. Across three populations of wild B. oleracea, the performance of the endoparasitoids Cotesia rubecula and Microplitis mediator reflected the performance of their hosts, the cabbage butterfly and the cabbage moth which was affected by plant quality (Gols et al. 2008b). A screening across 10 oilseed rape/canola cultivars revealed > 35-fold differences in fecundity of the cabbage aphid between the most susceptible and the most resistant cultivar. A comparison between the most susceptible and one of the most resistant oilseed rape cultivars revealed that performance of the aphid decreased by 93% while the performance of its parasitoid Diaeretiella rapae only decreased by 20% (Karami et al. 2018).

Currently, methods for high-throughput screening for use in breeding to characterise phenotypes affecting tri- or multitrophic interactions are not available. The efficiency of parasitisation and predation could be assessed in the future by video-based solutions. Experiments involving video technology for observing several replicates of predation experiments simultaneously were already described 20 years ago (Meyhöfer 2001) and can be used to observe parasitoid behaviour under field conditions (de Bruijn et al. 2021) or for high throughput recording of insect behaviour (de Bruijn et al. 2018). Especially experiments with invertebrate predators such as lacewing larvae can be carried out in small Petri dishes (Pokharel et al. 2020) and probably even multiwell plates and thus would allow the conversion into a high throughput screening methods. Other traits influencing the efficiency of natural antagonists such as the attachment force of predators on leaf surfaces could be quantified via simple centrifugal devices as described by Eigenbrode et al. (1999). Although we have good knowledge about multiple traits mediating tritrophic interactions in the Brassicaceae, quantification of variation across genotypes will require the development of novel technologies for high throughput screening, and therefore, most of the traits outlined above can be integrated into breeding only under a long-term perspective (Table 2, Fig. 1).

Breeding for an improved microbiome

The integration of plant microbiomes for improved crop protection has been advocated frequently within the last years (e.g. Sessitsch and Mitter 2015; Trivedi et al. 2021). A number of approaches for manipulating the microbiome which are useful for insect pest management have been identified and future opportunities for the discovery of new biopesticides have been described, including plant-derived protectants and semiochemicals (Qadri et al. 2020). Direct or indirect selection and breeding for improved plant–microbe interactions to enhance biotic stress tolerance has been



suggested as a new concept to manipulate the microbiome of crop plants (e.g. Gopal and Gupta 2016; Clouse and Wagner 2021). Microbiome-targeted approaches for crop improvement have been classified as first-generation approaches defined as applying single microorganisms to improve plant growth or control pathogens and pests. These approaches have been applied for more than 100 years. In contrast, second-generation future approaches have been defined as engineering of whole microbial communities and breeding of crop plants for enhanced interaction with beneficial microorganisms (French et al. 2021). Microbiome research has focused in the past mainly on plant-associated belowground microbiome composition and less on above-ground microbiome composition with regard to plant interaction with pathogens and insect pests. For the involvement in the interaction of plants and insects, most recent studies have been focusing on the soil and rhizosphere microbiome and its indirect manipulation (e.g. by crop rotation and breeding) has been suggested as a target for suppression of aboveground insect pests (Pineda et al. 2017).

Currently, quantitative data generated from next-generation sequencing approaches are the most suitable highthroughput proxy traits for microbiome phenotyping. Mostly amplicon next-generation sequencing of variable regions of conserved marker genes like bacterial 16S rRNA genes or fungal Internal Transcribed Spacer regions of rRNA genes are used (Beilsmith et al. 2019). However, the microbial community-wide sequence data generation within large plant populations for genetic mapping of plant loci involved in controlling the abundance of specific microbial taxa under different environmental conditions is still in its infancy and HTP approaches useful for commercial breeding are not available yet. Until now, 16S rRNA next-generation sequencing data from plant populations has only been used in Arabidopsis and sorghum to identify genetic loci controlling whole phyllosphere and rhizosphere bacterial and fungal communities by genome-wide association analysis (Horton et al. 2014; Deng et al. 2021). To substantially extend these kinds of studies in the future in oilseed rape and other crops, it is necessary to identify and further characterise putative target loci for breeding towards an improved microbiome.

The oilseed rape rhizosphere and root microbiomes are different from the microbiomes of other crops (Lay et al. 2018; Morales Moreira et al. 2021). Its composition in rhizosphere, roots, leaves and seeds depends on a combination of factors including environmental conditions, agronomic treatments (e.g. fertilisation and seeding density), plant developmental stage and is also cultivar-dependent (e.g. Rybakova et al. 2017; Taye et al. 2020; Morales Moreira et al. 2021). Taye et al. (2020) reported that across different oilseed rape growth stages in the field 16–37% of the variation between 16 diverse *B. napus* genotypes was either directly or indirectly due to genetics which would allow to manipulate

its composition through targeted breeding. Studies on the composition and genotype-specific association of the oilseed rape microbiome with resistance against pathogens and insects are rare. It has been shown that root endophytic bacterial communities of oilseed rape or its soil microbiome are associated with genotype-specific resistance against the soil-borne fungal pathogen Verticillium longisporum (Glaeser et al. 2019) and Plasmodiophora brassicae (Daval et al. 2020). The soil-borne endophyte A. alternatum is producing phytosterols in B. oleracea which has been shown to inhibit the growth of P. brassicae and the diamondback moth (Jäschke et al. 2010; Raps and Vidal 1998). The influence of the soil microbiome composition on development of the cabbage root fly in roots and above-ground parts of oilseed rape was only marginal (Lachaise et al. 2017). In B. oleracea, in contrast, resistance to the cabbage root fly was significantly reduced by rhizobacterium Pseudomonas simiae added to the soil (Friman et al. 2021). For Boechera stricta (Drummond's rockcress), it has been shown that the disruption of the rhizosphere microbiome composition increases the susceptibility against the green peach aphid and the crucifer flea beetle (Hubbard et al. 2019). Aside from a few studies on Brassicacea discussed above, no other research exists describing plant-microbiome-insect interaction in relation to oilseed rape genotypes.

For a number of reason the most promising actual target for microbiome manipulation through breeding for insect resistance seems to be the seed microbiome. First of all, it has been shown for B. napus that a large component of the seed microbiome is cultivar dependent (Morales Moreira et al. 2021). Second, B. napus cultivars harbouring higher indigenous seed microbiome diversity were characterised as having a higher colonisation resistance against beneficial and pathogenic microorganisms (Rybakova et al. 2017). Third, B. napus seeds have been shown to be involved in the vertical submission of endophytic microbiota to seedlings and the next generation (Rochefort al. 2021). Finally, seeds are easy to sample and analyse in high throughput assays adaptable to commercial breeding schemes. The plant genotype together with the cropping environment has an impact on the seed microbiome composition in B. napus (Rochefort et al. 2019). However, the seed microbiome is a lot less diverse and abundant compared to the rhizosphere and root microbiome. Transmission of microbiota to the roots and shoots of the seedling is driven mainly by the soil microbiome, but to a much lower extent by the seed microbiome due to a soil microbial mass effect. However, B. napus is selecting rare seed-borne microbiota in the seedlings which suggests that these rare taxa increase the fitness of the plants (Rochefort et al. 2021). For barley, a plant genotype-dependent endophytic seed microbiome was found with most of the isolated endophytes showing diverse plant beneficial characteristics in vitro (Bziuk et al. 2021). The feasibility of this concept



and its large economic success has been shown in cool season grass (Lolium perenne) breeding in New Zealand, Australia and the USA. Cool season grass cultivars have been successfully bred and commercialised whose seeds are inoculated with compatible strains of the fungal endophyte Epichloë. These endophyte strains are producing selected alkaloids (pyrrolizidines) in the plants with anti-herbivore effects without the toxic effects on animals and other vertebrates (Caradus and Johnson 2020; Lee et al. 2021). In addition, for many Brassicaceae species the association with beneficial endophytic microorganisms has been shown (Card et al. 2015). Detailed studies and understanding of seedtransmitted microbiota and their genotype-specific influence on plant performance might enable a targeted breeding strategy towards seed microbiome mediated insect resistance in oilseed rape.

Breeding for an improved microbiome firstly requires understanding of host genetic control of the microbiome in different plant organs, its variability and its interaction with insect performance in different genotypes under field conditions. The current lack of knowledge on the genetics, variability and on the effect of the microbiome on plant performance in oilseed rape together with the lack of simple and cost-efficient high-throughput phenotyping methods make breeding for a modified microbiome for insect resistance a breeding target with a long-term perspective (Table 2, Fig. 1).

Conclusion

Ensuring environmentally sustainable rapeseed production despite increasing threats from insect predation is a major challenge. Not only is rapeseed the target of approximately 40 species of insects worldwide, but very little resistance against insect predation has been so far identified in this species, and few effective control methods have been established. Phenotyping for resistance is also challenging; resistances are generally quantitative, and use of the few known chemical treatments or sprays is strictly regulated. In this review, we comprehensively outline different strategies for targeted research and breeding which may allow continued rapeseed production and propose an integrated strategy for future rapeseed crop protection against insect pests. Specifically, we highlight possible methods to identify (automated and high-throughput phenotyping, screening for secondary metabolite production) and transfer resistances (interspecific hybridisation, genetic engineering), suggest breeding targets (glucosinolates, volatiles and production of other secondary metabolites, microbiome features, plant surface barriers) and propose management strategies (identification of biological control methods such as insect predators and novel insect repellent compounds). Due to the high diversity

of pest insects, no single compound or compound class will be a suitable breeding target for creating oilseed rape lines with multiple insect species resistances. By targeting a range of possible insect control methods, we hope that new, integrated protection strategies for rapeseed will be developed over the short, medium and long term, sustaining production of this major oil crop species.

Acknowledgements The authors would like to thank Tanja Gerjets from the GFPi (German Federation for Plant Innovation) for providing a discussion forum by organising a workshop on plant—insect interactions and plant breeding.

Author Contribution statement All authors contributed to writing and critical revision of the manuscript.

Funding Open Access funding enabled and organized by Projekt DEAL. Reseach work of NA and TM was supported by the German Federal Ministry of Food and Agriculture (BLE) via Fachagentur Nachwachsende Rohstoffe e. V. (FNR) and the German Federation for Plant Innovation (GFPi) (Grant No. 2219NR153).

Declarations

Conflict of interest The authors have no relevant financial or non-financial interests to disclose.

Open Access This article is licensed under a Creative Commons Attribution 4.0 International License, which permits use, sharing, adaptation, distribution and reproduction in any medium or format, as long as you give appropriate credit to the original author(s) and the source, provide a link to the Creative Commons licence, and indicate if changes were made. The images or other third party material in this article are included in the article's Creative Commons licence, unless indicated otherwise in a credit line to the material. If material is not included in the article's Creative Commons licence and your intended use is not permitted by statutory regulation or exceeds the permitted use, you will need to obtain permission directly from the copyright holder. To view a copy of this licence, visit http://creativecommons.org/licenses/by/4.0/.

References

Aartsma Y, Leroy B, van der Werf W, Dicke M, Poelman EH, Bianchi FJJA (2019) Intraspecific variation in herbivore-induced plant volatiles influences the spatial range of plant–parasitoid interactions. Oikos 128:77–86. https://doi.org/10.1111/oik.05151

Abdalsamee MK, Müller C (2012) Effects of indole glucosinolates on performance and sequestration by the sawfly *Athalia rosae* and consequences of feeding on the plant defense system. J Chem Ecol 38:1366–1375. https://doi.org/10.1007/s10886-012-0197-4

Adamczyk-Chauvat K, Delaunay S, Vannier A, François C, Thomas G, Eber F, Lodé M, Gilet M, Huteau V, Morice J, Nègre S, Falentin C, Coriton O, Darmency H, Alrustom B, Jenczewski E, Rousseau-Gueutin M, Chèvre A-M (2017) Gene introgression in weeds depends on initial gene location in the crop: *Brassica napus-Raphanus raphanistrum* model. Genetics 206:1361–1372. https://doi.org/10.1534/genetics.117.201715

Afentoulis DG, Cusumano A, Greenberg LO, Caarls L, Fatouros NE (2021) Attraction of *Trichogramma* wasps to butterfly



- oviposition-induced plant volatiles depends on *Brassica* species, wasp strain and leaf necrosis. Front Ecol Evol 9:703134. https://doi.org/10.3389/fevo.2021.703134
- Agrawal AA (2000) Mechanisms, ecological consequences and agricultural implications of tri-trophic interactions. Curr Opin Plant Biol 3(3):29–35. https://doi.org/10.1016/S1369-5266(00)00089-3
- Agrawal N, Gupta M, Atri C, Akhatar J, Kumar S, Heslop-Harrison PJS, Banga SS (2021) Anchoring alien chromosome segment substitutions bearing gene(s) for resistance to mustard aphid in *Brassica juncea-B. fruticulosa* introgression lines and their possible disruption through gamma irradiation. Theor Appl Genet 134:3209–3224. https://doi.org/10.1007/s00122-021-03886-z
- Åhman I (1993) A search for resistance to insects in spring oilseed rape. IOBC-WPRS Bull 16:36–46
- Åhman I, Kim S-Y, Zhu L-H (2019) Plant genes benefitting aphids—potential for exploitation in resistance breeding. Front Plant Sci 10:1452. https://doi.org/10.3389/fpls.2019.01452
- Ahuja I, Rohloff J, Bones AM (2010) Defence mechanisms of brassicaceae: implications for plant-insect interactions and potential for integrated pest management a review. Agron Sustain Dev 30:311–348. https://doi.org/10.1051/agro/2009025
- Ahuja I, vanDam NM, WingeP TM, Heydarova A, Rohloff J, Langaas M, Bones AM (2015) Plant defence responses in oilseed rape MINELESS plants after attack by the cabbage moth *Mamestra brassicae*. J Exp Bot 66:579–592. https://doi.org/10.1093/jxb/eru490
- Alahakoon U, Adamson J, Grenkow L, Soroka J, Bonham-Smith P, Gruber M (2016a) Field growth traits and insect-host plant interactions of two transgenic canola (brassicaceae) lines with elevated trichome numbers. Can Entomol 148:603–615. https://doi.org/10.4039/tce.2016.9
- Alahakoon UI, Taheri A, Nayidu NK, Epp D, Yu M, Parkin I, Hegedus D, Bonham-Smith P, Gruber MY (2016b) Hairy Canola (*Brasssica napus*) re-visited: down-regulating TTG1 in an AtGL3-enhanced hairy leaf background improves growth, leaf trichome coverage, and metabolite gene expression diversity. BMC Plant Biol 16:12. https://doi.org/10.1186/s12870-015-0680-5
- Ali J, Covaci AD, Roberts JM, Sobhy IS, Kirk WD, Bruce TJ (2021) Effects of cis-jasmone treatment of brassicas on interactions with Myzus persicae aphids and their parasitoid Diaeretiella rapae. Front Plant Sci 12:711896. https://doi.org/10.3389/fpls.2021. 711896
- Angus JF, Kirkegaard JA, Hunt JR, Ryan MH, Ohlander L, Peoples MB (2015) Break crops and rotations for wheat. Crop Pasture Sci 66:523–552. https://doi.org/10.1071/CP14252
- Austel N, Böttcher C, Meiners T (2021) Chemical defence in brassicaceae against pollen beetles revealed by metabolomics and flower bud manipulation approaches. Plant Cell Environ 44:519–534. https://doi.org/10.1111/pce.13949
- Badenes-Pérez FR, Cartea ME (2021) Glucosinolate induction and resistance to the cabbage moth, *Mamestra brassicae*, differs among kale genotypes with high and low content of sinigrin and glucobrassicin. Plants 10:1951. https://doi.org/10.3390/plant s10091951
- Badenes-Pérez FR, Reichelt M, Gershenzon J, Heckel DG (2014)
 Using plant chemistry and insect preference to study the potential of *Barbarea* (brassicaceae) as a dead-end trap crop for diamondback moth (lepidoptera: plutellidae). Phytochemistry 98:137–144. https://doi.org/10.1016/j.phytochem.2013.11.009
- Badenes-Pérez FR, Gershenzon J, Heckel DG (2020) Plant glucosinolate content increases susceptibility to diamondback moth (Lepidoptera: Plutellidae) regardless of its diet. J Pest Sci 93:491–506. https://doi.org/10.1007/s10340-019-01139-z
- Bale JS, Masters GJ, Hodkinson ID, Awmack C, Martijn Bezemer T, Brown VK, Butterfield J, Buse A, Coulson JC, Farrar J, Good

- JEG, Harrington R, Hartley S, Hefin Jones T, Lindroth RL, Press MC, Symrnioudis I, Watt AD, Whittake JB (2002) Herbivory in global climate change research: direct effects of rising temperature on insect herbivores. Glob Change Biol 1:1–16. https://doi.org/10.1046/i.1365-2486.2002.00451.x
- Bartlet E, Blight MM, Hick AJ, Williams IH (1993) The responses of the cabbage seed weevil (*Ceutorhynchus assimilis*) to the odour of oilseed rape (*Brassica napus*) and to some volatile isothiocyanates. Entomol Exp Appl 68:295–302. https://doi.org/10.1111/j. 1570-7458.1993.tb01716.x
- Bartlet E, Parsons D, Williams IH, Clark SJ (1994) The influence of glucosinolates and sugars on feeding by the cabbage stem flea beetle, *Psylliodes chrysocephala*. Entomol Exp Appl 73:77–83. https://doi.org/10.1111/j.1570-7458.1994.tb01841.x
- Bartlet E, Mithen R, Clark SJ (1996) Feeding of the cabbage stem flea beetle *Psylliodes chrysocephala* on high and low glucosinolate cultivars of oilseed rape. Entomol Exp Appl 80:87–89. https://doi.org/10.1111/j.1570-7458.1996.tb00892.x
- Bartlet E, Kiddle G, Williams I, Wallsgrove R (1999) Wound-induced increases in the glucosinolate content of oilseed rape and their effect on subsequent herbivory by a crucifer specialist. Entomol Exp Appl 91:163–167. https://doi.org/10.1046/j.1570-7458. 1999.00479.x
- Becker HC (1988) Breeding synthetic varieties of crop plants. Plant Genet Breed Rev 1:31–54
- Becker C, Desneux N, Monticelli L, Fernandez X, Michel T, Lavoir AV (2015) Effects of abiotic factors on HIPV-mediated interactions between plants and parasitoids. BioMed Res Int 2015:342982. https://doi.org/10.1155/2015/342982
- Beckmann K, Möllers C, Becker HC, Kopisch-Obuch FJ (2007) Genetic variation of glucosinolates in young leaves of winter rapeseed (*Brassica napus* L.). In: Proceedings of the 12th international rapeseed congress, vol I. Wuhan, Science Press USA, Monmoth Junction, pp 258–260
- Beilsmith K, Thoen MPM, Brachi B, Gloss AD, Khan MH, Bergelson B (2019) Genome-wide association studies on the phyllosphere microbiome: embracing complexity in host–microbe interactions. Plant J 97:164–181. https://doi.org/10.1111/tpj.14170
- Beran F, Pauchet Y, Kunert G, Reichelt M, Wielsch N, Vogel H, Reinecke A, Svatoš A, Mewis I, Schmid D, Ramasamy S, Ulrichs C, Hansson BS, Gershenzon J, Heckel DG (2014) *Phyllotreta striolata* flea beetles use host plant defense compounds to create their own glucosinolate-myrosinase system. Proc Natl Acad Sci USA 111:7349–7354. https://doi.org/10.1073/pnas.1321781111
- Beran F, Sporer T, Paetz C, Ahn S-J, Betzin F, Kunert G, Shekhov A, Vassão DG, Bartram S, Lorenz S, Reichelt M (2018) One pathway is not enough: the cabbage stem flea beetle *Psylliodes chrysocephala* uses multiple strategies to overcome the glucosinolate-myrosinase defense in its host plants. Front Plant Sci 9:1754. https://doi.org/10.3389/fpls.2018.01754
- Beyaert I, Wäschke N, Scholz A, Varama M, Reinecke A, Hilker M (2010) Relevance of resource-indicating key volatiles and habitat odour for insect orientation. Anim Behav 79:1077–1086. https://doi.org/10.1016/j.anbehav.2010.02.001
- Birch ANE, Griffiths DW, Hopkins RJ, Macfarlane Smith WH, McKinlay RG (1992) Glucosinolate responses of swede, kale, forage and oilseed rape to root damage by turnip root fly (*Delia floralis*) larvae. J Sci Food Agric 60:1–9. https://doi.org/10.1002/jsfa.2740600102
- Björkman M, Klingen I, Birch ANE, Bones AM, Bruce TJA, Johansen TJ, Meadow R, Mølmann J, Seljåsen R, Smart LE, Stewart D (2011) Phytochemicals of brassicaceae in plant protection and human health–influences of climate, environment and agronomic practice. Phytochemistry 72:538–556. https://doi.org/10.1016/j.phytochem.2011.01.014



- Blight MM, Pickett JA, Wadhams LJ, Woodcock CM (1995) Antennal perception of oilseed rape, *Brassica napus* (brassicaceae), volatiles by the cabbage seed weevil *Ceutorhynchus assimilis* (coleoptera, curculionidae). J Chem Ecol 21:1649–1664. https://doi.org/10.1007/BF02033667
- Bodnaryk RP (1991) Developmental profile of sinalbin (*p*-hydroxybenzyl glucosinolate) in mustard seedlings, *Sinapis alba* L., and its relationship to insect resistance. J Chem Ecol 17:1543–1556. https://doi.org/10.1007/BF00984687
- Bos JIB, Prince D, Pitino M, Maffei ME, Win J, Hogenhout SA (2010) A functional genomics approach identifies candidate effectors from the aphid species *Myzus persicae* (green peach aphid). PLoS Genet 6:e1001216. https://doi.org/10.1371/journal.pgen. 1001216
- Boulogne I, Petit P, Ozier-Lafontaine H, Desfontaines L, Loranger-Merciris G (2012) Insecticidal and antifungal chemicals produced by plants: a review. Environ Chem Lett 10:325–347. https://doi.org/10.1007/s10311-012-0359-1
- Brown J, Brown AP, Davis JB, Erickson D (1997) Intergeneric hybridization between *Sinapis alba* and *Brassica napus*. Euphytica 93:163–168. https://doi.org/10.1023/A:1002905816 887
- Brown PD, Tokuhisa GJ, Reichelt M, Gershenzon J (2003) Variation of glucosinolate accumulation among different organs and developmental stages of *Arabidopsis thaliana*. Phytochemistry 62:471–481. https://doi.org/10.1016/s0031-9422(02)00549-6
- Bruce TJA (2014) Glucosinolates in oilseed rape: secondary metabolites that influence interactions with herbivores and their natural enemies. Ann Appl Biol 164:348–353. https://doi.org/10.1111/aab.12128
- Bruce TJA, Pickett JA (2011) Perception of plant volatile blends by herbivorous insects–finding the right mix. Phytochemistry 72:1605–1611. https://doi.org/10.1016/j.phytochem.2011.04.011
- Bziuk N, Maccario L, Straube B, Wehner G, Sørensen SJ, Schikora A, Smalla K (2021) The treasure inside barley seeds: microbial diversity and plant beneficial bacteria. Environ Microbiome 16:20. https://doi.org/10.1186/s40793-021-00389-8
- Caarls L, Bassetti N, van Doesburg F, Verbaarschot P, van Loon JJA, Schranz ME, Fatouros NE (2021) Deciphering brassica plant defence responses to cabbage white butterfly egg-associated molecular patterns. bioRxiv. https://doi.org/10.1101/2021.03. 29.437462
- Caldwell E, Read J, Sanson GD (2016) Which leaf mechanical traits correlate with insect herbivory among feeding guilds? Ann Bot 117:349–361. https://doi.org/10.1093/aob/mcv178
- Caradus JR, Johnson LJ (2020) Epichloë fungal endophytes—from a biological curiosity in wild grasses to an essential component of resilient high performing ryegrass and fescue pastures. J Fungi 6:322. https://doi.org/10.3390/jof6040322
- Card SD, Hume DE, Roodi D, McGill CR, Millner JP, Johnson RD (2015) Beneficial endophytic microorganisms of brassica–a review. Biol Control 90:102–112. https://doi.org/10.1016/j.biocontrol.2015.06.001
- Carmona D, Lajeunesse MJ, Johnson MTJ (2011) Plant traits that predict resistance to herbivores. Funct Ecol 25:358–367. https://doi.org/10.1111/J.1365-2435.2010.01794.X
- Cartea ME, Franciso M, Lema M, Soengas P, Velasco P (2010) Resistance of cabbage (*Brassica oleracea* capitata group) crops to *Mamestra brassicae*. J Econ Entomol 103:1866–1874. https://doi.org/10.1603/EC09375
- Chalhoub B, Denoeud F, Liu S, Parkin IAP, Tang H, Wang X, Chiquet J, Belcram H, Tong C, Samans B, Corréa M, Da Silva C, Just J, Falentin C, Koh CS, Le Clainche I, Bernard M, Bento P, Noel B, Labadie K, Alberti A, Charles M, Arnaud D, Guo H, Daviaud C, Alamery S, Jabbari K, Zhao M, Edger PP, Chelaifa H, Tack D, Lassalle G, Mestiri I, Schnel N, Le Paslier M-C, Fan

- G, Renault V, Bayer PE, Golicz AA, Manoli S, Lee T-H, Dinh Thi VH, Chalabi S, Hu Q, Fan C, Tollenaere R, Lu Y, Battail C, Shen J, Sidebottom CHD, Wang X, Canaguier A, Chauveau A, Bérard A, Deniot G, Guan M, Liu Z, Sun F, Lim YP, Lyons E, Town CD, Bancroft I, Wang X, Meng J, Ma J, Pires JC, King GJ, Brunel D, Delourme R, Renard M, Aury J-M, Adams KL, Batley J, Snowdon RJ, Tost J, Edwards D, Zhou Y, Hua W, Sharpe AG, Paterson AH, Guan C, Wincker P (2014) Early allopolyploid evolution in the post-neolithic *Brassica napus* oilseed genome. Science 345:950–953, https://doi.org/10.1126/science.1253435
- Chang T, Guan M, Zhou B, Peng Z, Xing M, Wang X, Guan C (2021) Progress of CRISPR/Cas9 technology in breeding of *Brassica napus*. Oil Crop Sci 6:53–57. https://doi.org/10.1016/j.ocsci. 2021.03.005
- Chen X, Vosman B, Visser RG, van der Vlugt RA, Broekgaarden C (2012) High throughput phenotyping for aphid resistance in large plant collections. Plant Methods 8:33. https://doi.org/10.1186/1746-4811-8-33
- Chen YH, Gols R, Benrey B (2015) Crop domestication and its impact on naturally selected trophic interactions. Annu Rev Entomol 60:35–58. https://doi.org/10.1146/annurev-ento-010814-020601
- Chen K, Wang Y, Zhang R, Zhang H, Gao C (2019) CRISPR/Cas genome editing and precision plant breeding in agriculture. Annu Rev Plant Biol 70:667–697. https://doi.org/10.1146/annurev-arplant-050718-100049
- Chhajed S, Mostafa I, He Y, Abou-Hashem M, El-Domiaty M, Chen S (2020) Glucosinolate biosynthesis and the glucosinolate–myrosinase system in plant defense. Agronomy 10:1786. https://doi.org/10.3390/agronomy10111786
- Choong MF (1996) What makes a leaf tough and how this affects the pattern of *Castanopsis fissa* leaf consumption by caterpillars. Funct Ecol 10:668–674. https://doi.org/10.2307/2390178
- Chung SH, Feng H, Jander G (2021) Engineering pest tolerance through plant-mediated RNA interference. Curr Opin Plant Biol 60:102029. https://doi.org/10.1016/j.pbi.2021.102029
- Cleemput S, Becker HC (2012) Genetic variation in leaf and stem glucosinolates in resynthesized lines of winter rapeseed (*Brassica* napus L.). Genet Resour Crop Evol 59:539–546. https://doi.org/ 10.1007/s10722-011-9701-x
- Clouse KM, Wagner MR (2021) Plant genetics as a tool for manipulating crop microbiomes: opportunities and challenges. Front Bioeng Biotechnol 9:442. https://doi.org/10.3389/fbioe.2021.567548
- Cole RA (1997) The relative importance of glucosinolates and amino acids to the development of two aphid pests *Brevicoryne brassicae* and *Myzus persicae* on wild and cultivated brassica species. Entomol Exp Appl 85:121–133. https://doi.org/10.1046/j. 1570-7458.1997.00242.x
- Cook SM, Khan ZR, Pickett JA (2007a) The use of push and pull strategies in integrated pest management. Annu Rev Entomol 52(3):75–400. https://doi.org/10.1146/annurev.ento.52.110405.
- Cook SM, Rasmussen HB, Birkett MA, Murray DA, Pye BJ, Watts NP, Williams IH (2007b) Behavioural and chemical ecology underlying the success of turnip rape (*Brassica rapa*) trap crops in protecting oilseed rape (*Brassica napus*) from the pollen beetle (*Meligethes aeneus*). Arthropod Plant Interact 1:57–67. https://doi.org/10.1007/s11829-007-9004-5
- D'Alessandro M, Held M, Triponez Y, Turlings TCJ (2006) The role of indole and other shikimic acid derived maize volatiles in the attraction of two parasitic wasps. J Chem Ecol 32:2733–2748. https://doi.org/10.1007/s10886-006-9196-7
- Daval S, Gazengel K, Belcour A, Linglin J, Guillerm-Erckelboudt A-Y, Sarniguet A, Manzanares-Dauleux MJ, Lebreton L, Mougel C (2020) Soil microbiota influences clubroot disease by modulating Plasmodiophora brassicae and Brassica napus transcriptomes.



- Biotechnology 13:1648-1672. https://doi.org/10.1111/1751-7915.13634
- de Bruijn JAC, Vet LEM, Jongsma MA, Smid HM (2018) Automated high-throughput individual tracking system for insect behavior: applications on memory retention in parasitic wasps. J Neurosci Methods 309:208–217. https://doi.org/10.1016/j.jneumeth.2018. 09.012
- de Bruijn JAC, Vosteen I, Vet LEM, Smid HM, de Boer JG (2021) Multi-camera field monitoring reveals costs of learning for parasitoid foraging behaviour. J Anim Ecol 90:1635–1646. https://doi.org/10.1111/1365-2656.13479
- Degen T, Dillmann C, Marion-Poll F, Turlings TCJ (2004) High genetic variability of herbivore-induced volatile emission within a broad range of maize inbred lines. Plant Physiol 135:1928– 1938. https://doi.org/10.1104/pp.104.039891
- Deguine J-P, Aubertot J-N, Flor RJ, Lescourret F, Wyckhuys KAG, Ratnadass A (2021) Integrated pest management: good intentions, hard realities a review. Agron Sustain Dev 41:38. https://doi.org/10.1007/s13593-021-00689-w
- Deng S, Caddell DF, Xu G, Dahlen L, Washington L, Yang J, Coleman-Derr D (2021) Genome wide association study reveals plant loci controlling heritability of the rhizosphere microbiome. ISME J. https://doi.org/10.1038/s41396-021-00993-z
- Dewar AM (2017) The adverse impact of the neonicotinoid seed treatment ban on crop protection in oilseed rape in the United Kingdom. Pest Manag Sci 73:1305–1309. https://doi.org/10.1002/ps.4511
- Dilawari VK, Singh N, Kumari A, Dhaliwal GS (2003) Effect of glucosinolates on the feeding behaviour of mustard aphid *Lipaphis erysimi* (Kaltenbach). Allelopath J 12:221–228
- Divilov K, Wiesner-Hanks T, Barba P, Cadle-Davidson L, Reisch BI (2017) Computer vision for high-throughput quantitative phenotyping: a case study of grapevine downy mildew sporulation and leaf trichomes. Phytopathology 107:1549–1555. https://doi.org/10.1094/PHYTO-04-17-0137-R
- Döring A, Ulber B (2020) Performance of cabbage stem flea beetle larvae (*Psylliodes chrysocephala*) in brassicaceous plants and the effect of glucosinolate profiles. Entomol Exp Appl 168:200–208. https://doi.org/10.1111/eea.12891
- Dosdall LM, Kott LS (2006) Introgression of resistance to cabbage seedpod weevil to canola from yellow mustard. Crop Sci 46:2437–2445. https://doi.org/10.2135/cropsci2006.02.0132
- Dosdall LM, Ulmer BJ (2004) Feeding, development, and oviposition of Bertha armyworm (lepidoptera: noctuidae) on different host plant species. Environ Entomol 33:756–764. https://doi.org/10.1603/0046-225X-33.3.756
- Dosdall LM, Herbut MJ, Cowle NT (1994) Susceptibilities of species and cultivars of canola and mustard to infestation by root maggots (*Delia* spp.) (Diptera: anthomyiidae). Can Entomol 126:251–260. https://doi.org/10.4039/Ent126251-2
- Dosdall LM, Good A, Keddie BA, Ekuere U, Stringam G (2000) Identification and evaluation of root maggot (*Delia* spp.) (Diptera: anthomyiidae) resistance within brassicaceae. Crop Prot 19:247–253. https://doi.org/10.1016/S0261-2194(00)00015-6
- Dudareva N, Pichersky E (2008) Metabolic engineering of plant volatiles. Curr Opin Biotechnol 19:181–189. https://doi.org/ 10.1016/j.copbio.2008.02.011
- Dudareva N, Klempien A, Muhlemann JK, Kaplan I (2013) Biosynthesis, function and metabolic engineering of plant volatile organic compounds. New Phytol 198:16–32. https://doi.org/10.1111/nph.12145
- Dunn JA, Kempton DPH (1969) Resistance of rape (*Brassica napus*) to attack by the cabbage aphid (*Brevicoryne brassicae* L.). Ann Appl Biol 64:203–212. https://doi.org/10.1111/j.1744-7348. 1969.tb02870.x

- Eickermann M, Ulber B (2010) Screening of oilseed rape and other brassicaceous genotypes for susceptibility to *Ceutorhynchus pallidactylus* (Mrsh.). J Appl Entomol 134:542–550. https://doi.org/10.1111/j.1439-0418.2009.01449.x
- Eickermann M, Ulber B, Vidal S (2011) Resynthesized lines and cultivars of *Brassica napus* L. provide sources of resistance to the cabbage stem weevil (*Ceutorhynchus pallidactylus* (Mrsh.)). Bull Entomol Res 101:287–294. https://doi.org/10.1017/S0007485310000489
- Eigenbrode SD, Espelie KE (1995) Effects of plant epicuticular lipids on insect herbivores. Annu Rev Entomol 40:171–194
- Eigenbrode SD, Moodie S, Castagnola T (1995) Predators mediate host plant resistance to a phytophagous pest in cabbage with glossy leaf wax. Entomol Exp Appl 77:335–342. https://doi.org/10.1111/j.1570-7458.1995.tb02331.x
- Eigenbrode SD, Kabalo NN, Stoner KA (1999) Predation, behavior, and attachment by *Chrysoperla plorabunda* larvae on *Brassica oleracea* with different surface waxblooms. Entomol Exp Appl 90:225–235. https://doi.org/10.1046/j.1570-7458.1999. 00443.x
- Ellis PR, Farrell JA (1995) Resistance to cabbage aphid (*Brevicoryne brassicae*) in six brassica accessions in New Zealand. NZ J Crop Hortic 23:25–29. https://doi.org/10.1080/01140671.1995.95138
- Elzinga DA, de Vos M, Jander G (2014) Suppression of plant defenses by a *Myzus persicae* (green peach aphid) salivary effector protein. Mol Plant Microbe Interact 27:747–756. https://doi.org/10.1094/MPMI-01-14-0018-R
- Erb M, Kliebenstein DJ (2020) Plant secondary metabolites as defenses, regulators, and primary metabolites: the blurred functional trichotomy. Plant Physiol 184:39–52. https://doi.org/10.1104/pp.20.00433
- Evans KA, Allen-Williams LJ (1998) Response of cabbage seed weevil (*Ceutorhynchus assimilis*) to baits of extracted and synthetic host-plant odor. J Chem Ecol 24:2101–2114. https://doi.org/10. 1023/A:1020741827544
- Falk KC, Rakow GFW, Downey RK (1998) The utilization of heterosis for seed yield in hybrid and synthetic cultivars of summer turnip rape. Can J Plant Sci 78:383–387
- Fatouros NE, Pineda A, Huigens ME, Broekgaarden C, Shimwela CMM, Figueroa Candia IA, Verbaarschot P, Bukovinszky T (2014) Synergistic effects of direct and indirect defences on herbivore egg survival in a wild crucifer. Proc R Soc B 281:20141254. https://doi.org/10.1098/rspb.2014.1254
- Fatouros NE, Cusumano A, Danchin EGJ, Colazza S (2016) Prospects of pest-killing defenses for sustainable crop protection. Ecol Evol 6:6906–6918. https://doi.org/10.1002/ece3.2365
- Fieldsend J, Milford GFJ (1994) Changes in glucosinolates during crop development in single- and double-low genotypes of winter oilseed rape (*Brassica napus*): production and distribution in vegetative tissues and developing pods during development and potential role in the recycling of sulphur within the crop. Ann Appl Biol 124:531–542. https://doi.org/10.1111/j.1744-7348. 1994.tb04157.x
- FitzJohn RG, Armstrong TT, Newstrom-Lloyd LE, Wilton AD, Cochrane M (2007) Hybridisation within brassica and allied genera: evaluation of potential for transgene escape. Euphytica 158:209–230. https://doi.org/10.1007/s10681-007-9444-0
- Font R, del Río-Celestino M, Cartea E, de Haro-Bailón A (2005) Quantification of glucosinolates in leaves of leaf rape (*Brassica napus ssp. pabularia*) by near-infrared spectroscopy. Phytochemistry 66:175–185. https://doi.org/10.1016/j.phytochem.2004.11.011
- Francis F, Lognay G, Wathelet J-P, Haubruge E (2001) Effects of allelochemicals from first (brassicaceae) and second (*Myzus persicae* and *Brevicoryne brassicae*) trophic levels on *Adalia bipunctata*. J



- Chem Ecol 27:243–256. https://doi.org/10.1023/A:1005672220
- Frazer BD, McGregor R (1994) Searching behaviour of adult female coccinellidae (coleoptera) on stem and leaf models. Can Entomol 126:389–399. https://doi.org/10.4039/Ent126389-2
- French E, Kaplan I, Iyer-Pascuzzi A, Nakatsu CH, Enders L (2021) Emerging strategies for precision microbiome management in diverse agroecosystems. Nat Plants 7:256–267. https://doi.org/ 10.1038/s41477-020-00830-9
- Friman J, Karssemeijer PN, Haller J, de Kreek K, van Loon JJA, Dicke M (2021) Shoot and root insect herbivory change the plant rhizosphere microbiome and affects cabbage–insect interactions through plant–soil feedback. New Phytol. https://doi.org/10.1111/nph.17746
- Gaebelein R, Alnajar D, Koopmann B, Mason AS (2019) Hybrids between *Brassica napus* and *B. nigra* show frequent pairing between the B and A/C genomes and resistance to blackleg. Chromosome Res 27:221–236. https://doi.org/10.1007/s10577-019-09612-2
- Gavloski JE, Ekuere U, Keddie A, Dosdall L, Kott L, Good AG (2000) Identification and evaluation of flea beetle (*Phyllotreta cruciiferae*) resistance within brassicaceae. Can J Plant Sci 80:881–887. https://doi.org/10.4141/P99-164
- Giamoustaris A, Mithen R (1995) The effect of modifying the glucosinolate content of leaves of oilseed rape (*Brassica napus* ssp. *oleifera*) on its interaction with specialist and generalist pests. Ann Appl Biol 126:347–363. https://doi.org/10.1111/j. 1744-7348.1995.tb05371.x
- Gilchrist EJ, Sidebottom CHD, Koh CS, MacInnes T, Sharpe AG, Haughn GW (2013) A mutant *Brassica napus* (canola) population for the identification of new genetic diversity via TILLING and next generation sequencing. PLoS ONE 8:e84303. https://doi.org/10.1371/journal.pone.0084303
- Glaeser SP, Gabur I, Haghighi H, Bartz J-O, Kämpfer P, Rod S, Obermeier C (2019) Endophytic bacterial communities of oilseed rape associate with genotype-specific resistance against *Verticillium longisporum*. FEMS Microbiol Ecol 96:fiz188. https://doi.org/10.1093/femsec/fiz188
- Gocal GFW (2021) Gene editing in *Brassica napus* for basic research and trait development. In Vitro Cell Dev Biol Plant 57:731–748. https://doi.org/10.1007/s11627-021-10212-1
- Goggin FL, Lorence A, Topp CN (2015) Applying high-throughput phenotyping to plant–insect interactions: picturing more resistant crops. Curr Opin Insect Sci 9:69–76. https://doi.org/10.1016/j.cois.2015.03.002
- Gols R, Harvey JA (2009) Plant-mediated effects in the brassicaceae on the performance and behaviour of parasitoids. Phytochem Rev 8:187–206. https://doi.org/10.1007/s11101-008-9104-6
- Gols R, Bukovinszky T, van Dam NM, Dicke M, Bullock JM, Harvey JA (2008a) Performance of generalist and specialist herbivores and their endoparasitoids differs on cultivated and wild brassica populations. J Chem Ecol 34:132–143. https://doi.org/10.1007/s10886-008-9429-z
- Gols R, Wagenaar R, Bukovinszky T, van Dam NM, Dicke M, Bullock JM, Harvey JA (2008b) Genetic variation in defense chemistry in wild cabbages affects herbivores and their endoparasitoids. Ecology 89:1616–1626. https://doi.org/10.1890/ 07-0873.1
- Gols R, Bullock JM, Dicke M, Bukovinszky T, Harvey JA (2011) Smelling the wood from the trees: non-linear parasitoid responses to volatile attractants produced by wild and cultivated cabbage. J Chem Ecol 37:795–807. https://doi.org/10.1007/ s10886-011-9993-5
- Gopal M, Gupta A (2016) Microbiome selection could spur next-generation plant breeding strategies. Front Microbiol 7:1971. https://doi.org/10.3389/fmicb.2016.01971

- Gouinguené SPD, Städler E (2006) Comparison of the egg-laying behaviour and electrophysiological responses of *Delia radicum* and *Delia floralis* to cabbage leaf compounds. Physiol Entomol 31:382–389. https://doi.org/10.1111/j.1365-3032.2006.00532.x
- Grant GG, Langevin D (2002) Oviposition responses of four choristoneura (lepidoptera: tortricidae) species to chemical and physical stimuli associated with host and nonhost foliage. Environ Entomol 23:224–456. https://doi.org/10.1093/ee/23.2.447
- Grevstad S, Klepetka BW (1992) The influence of plant architecture on the foraging efficiencies of a suite of ladybird beetles feeding on aphids. Oecologia 92:399–404
- Griese E, Dicke M, Hilker M, Fatouros NE (2017) Plant response to butterfly eggs: inducibility, severity and success of egg-killing leaf necrosis depends on plant genotype and egg clustering. Sci Rep 7:7316. https://doi.org/10.1038/s41598-017-06704-z
- Griese D, Caarls L, Bassetti N, Mohammadin S, Verbaarschot P, Bukovinskine'Kiss G, Poelman EH, Gols R, Schranz ME, Fatourous NE (2021) Insect egg-killing: a new front on the evolutionary arms-race between brassicaceous plants and pierid butterflies. New Phytol 230:341–353. https://doi.org/10.1111/nph.17145
- Gruber M, Alahakoon U, Taheri A, Nagubushana N, Zhou R, Aung B, Sharpe A, Hannoufa A, Bonham-Smith P, Hegedus DD (2018) The biochemical composition and transcriptome of cotyledons from *Brassica napus* lines expressing the AtGL3 transcription factor and exhibiting reduced flea beetle feeding. BMC Plant Biol 18:64. https://doi.org/10.1186/s12870-018-1277-6
- Guo D, Kang K, Wang P, Li M, Huang X (2020) Transcriptome profiling of spike provides expression features of genes related to terpene biosynthesis in lavender. Sci Rep 10:6933. https://doi.org/10.1038/s41598-020-63950-4
- Halkier BA, Gershenzon J (2006) Biology and biochemistry of glucosinolates. Annu Rev Plant Biol 57:303–333. https://doi.org/ 10.1146/annurev.arplant.57.032905.105228
- Handley R, Ekbom B, Ågren J (2005) Variation in trichome density and resistance against a specialist insect herbivore in natural populations of *Arabidopsis thaliana*. Ecol Entomol 30:284–292. https://doi.org/10.1111/j.0307-6946.2005.00699.x
- Hao ZP, Zhan HX, Gao LL, Huang F, Zhu LN, Hou SM (2020) Possible effects of leaf tissue characteristics of oilseed rape *Brassica napus* on probing and feeding behaviors of cabbage aphids *Brevicoryne brassicae*. Arthropod Plant Interact 14:733–744. https://doi.org/10.1007/s11829-020-09782-5
- Hariprasad KV, van Emden HF (2010) Mechanisms of partial plant resistance to diamondback moth (*Plutella xylostella*) in brassicas. Int J Pest Manag 56:15–22. https://doi.org/10.1080/09670870902980834
- Harloff H-J, Lemcke S, Mittasch J, Frolov A, Wu J, Dreyer F, Leckband G, Jung C (2012) A mutation screening platform for rapeseed (*Brassica napus* L.) and the detection of sinapine biosynthesis mutants. Theor Appl Genet 124:957–969. https://doi.org/10.1007/s00122-011-1760-z
- Harvey JA, van Dam NM, Gols R (2003) Interactions over four trophic levels: foodplant quality affects development of a hyperparasitoid as mediated through a herbivore and its primary parasitoid. J Anim Ecol 72:520–531. https://doi.org/10.1046/j.1365-2656. 2003.00722.x
- Hauser MT (2014) Molecular basis of natural variation and environmental control of trichome patterning. Front Plant Sci 5:320. https://doi.org/10.3389/fpls.2014.00320
- Haynes KF, Millar JG (eds) (1998) Methods in chemical ecology volume 2: bioassay methods. Springer Science and Business Media, Berlin
- Heath JR (2017) Evaluation of flea beetle (*Phyllotreta* spp.) resistance in spring and winter-type Canola (*Brassica napus*). Dissertation, University of Guelph, Ontario, Canada, https://atrium.lib.



- uoguelph.ca/xmlui/bitstream/handle/10214/11616/Heath_Julian_ 201709_PhD.pdf, assessed 23.06.2021
- Hegedus DD, Erlandson M (2012) Genetics and genomics of insect resistance in brassicaceae crops. In: Edwards D, Batley J, Parkin I, Kole C (eds) Genetics, genomics and breeding of oilseed brassicas. CRC Press, Boca Raton, pp 319–372. https://doi.org/ 10.1201/b11406
- Heil M (2014) Herbivore-induced plant volatiles: targets, perception and unanswered questions. New Phytol 204:297–306. https://doi. org/10.1111/nph.12977
- Hervé MR, Cortesero AM (2016) Potential for oilseed rape resistance in pollen beetle control. Arthropod Plant Interact 10:463–475. https://doi.org/10.1007/s11829-016-9438-8
- Hervé MR, Delourme R, Gravot A, Marnet N, Berardocco S, Cortesero AM (2014) Manipulating feeding stimulation to protect crops against insect pests? J Chem Ecol 40:1220–1231. https://doi.org/10.1007/s10886-014-0517-y
- Hervé MR (2018) Breeding for insect resistance in oilseed rape: challenges, current knowledge and perspectives. Plant Breed 137:27–34. https://doi.org/10.1111/pbr.12552
- Hicks K (1974) Mustard oil glucosides: feeding stimulants for adult cabbage flea beetles, *Phyllotreta cruciferae* (coleoptera: chrysomelidae). Ann Entomol Soc Am 67:261–264. https://doi. org/10.1093/aesa/67.2.261
- Hilker M, Meiners T (2006) Early herbivore alert: insect eggs induce plant defense. J Chem Ecol 32:1379–1397. https://doi.org/10. 1007/s10886-006-9057-4
- Himanen SJ, Nerg AM, Nissinen A, Pinto DM, Stewart CN, Poppy GM, Holopainen JK (2009) Effects of elevated carbon dioxide and ozone on volatile terpenoid emissions and multitrophic communication of transgenic insecticidal oilseed rape (*Brassica napus*). New Phytol 181:174–186. https://doi.org/10.1111/j. 1469-8137.2008.02646.x
- Himanen SJ, Li T, Blande JD, Holopainen JK (2017) Volatile organic compounds in integrated pest management of brassica oilseed crops. In: Reddy GVP (ed) Integrated management of insect pests on canola and other brassica oilseed crops. CABI Publishing, England, pp 281–294
- Holme IB, Gregersen PL, Brinch-Pedersen H (2019) Induced genetic variation in crop plants by random or targeted mutagenesis: Convergence and differences. Front Plant Sci 10:1468. https://doi.org/10.3389/fpls.2019.01468
- Hom NH, Becker HC, Möllers C (2007) Non-destructive analysis of rapeseed quality by NIRS of small seed samples and single seeds. Euphytica 153:27–34. https://doi.org/10.1007/s10681-006-9195-3
- Hondelmann P, Paul C, Schreiner M, Meyhöfer R (2020) Importance of antixenosis and antibiosis resistance to the cabbage whitefly (*Aleyrodes proletella*) in brussels sprout cultivars. Insects 11:56. https://doi.org/10.3390/insects11010056
- Hopkins RJ, Birch ANE, Griffiths DW, Baur R, Städler E, McKinlay RG (1997) Leaf surface compounds and oviposition preference of turnip root fly Delia floralis: the role of glucosinolate and nonglucosinolate compounds. J Chem Ecol 23:629–643. https:// doi.org/10.1023/B:JOEC.0000006400.59702.2f
- Hopkins RJ, van Dam NM, van Loon JJA (2009) Role of glucosinolates in insect-plant relationships and multitrophic interactions. Annu Rev Entomol 54:57–83. https://doi.org/10.1146/annurev.ento.54. 110807.09062
- Horton MW, Bodenhausen N, Beilsmith K, Meng D, Muegge BD, Subramanian S, Vetter MM, Vilhjálmsson BJ, Nordborg M, Gordon JI, Bergelson J (2014) Genome-wide association study of *Arabidopsis thaliana* leaf microbial community. Nat Commun 5:5320. https://doi.org/10.1038/ncomms6320

- Hu D, Jing J, Snowdon RJ, Mason AS, ShenJ MJ, Zou J (2021) Exploring the gene pool of *Brassica napus* with exotic introgressions by genomics-based approaches. Plant Biotech J 19:1693–1712. https://doi.org/10.1111/pbi.13636
- Hubbard CJ, Li B, McMinn R, Brock MT, Maignien L, Ewers BE, Kliebenstein D, Weinig C (2019) The effect of rhizosphere microbes outweighs host plant genetics in reducing insect herbivory. Mol Ecol 28:1801–1811. https://doi.org/10.1111/mec. 14989
- Hülskamp M (2004) Plant trichomes: a model for cell differentiation.

 Nat Rev Mol Cell Biol 5:471–480. https://doi.org/10.1038/nrm14
- Hussain M, Debnath B, Qasim M, Bamisile BS, Islam W, Hameed MS, Wang L, Qiu D (2019) Role of saponins in plant defense against specialist herbivores. Molecules 24:2067. https://doi.org/10.3390/molecules24112067
- Ibrahim MA, Stewart-Jones A, Pulkkinen J, Poppy GM, Holopainen JK (2008) The influence of different nutrient levels on insect-induced plant volatiles in Bt and conventional oilseed rape plants. Plant Biol (stuttg) 10:97–107. https://doi.org/10.1111/j.1438-8677.2007.00013.x
- Ishida M, Hara M, Fukino N, Kakizaki T, Morimitsu Y (2014) Glucosinolate metabolism, functionality and breeding for the improvement of brassicaceae vegetables. Breed Sci 64:48–59. https://doi. org/10.1270/jsbbs.64.48
- Jakoby MJ, Falkenhan D, Mader MT, Brininstool G, Wischnitzki E, Platz N, Hudson A, Hülskamp M, Larkin J, Schnittger A (2008) Transcriptional profiling of mature arabidopsis trichomes reveals that NOECK encodes the MIXTA-like transcriptional regulator MYB106. Plant Physiol 148:1583–1602. https://doi.org/10.1104/ pp.108.126979
- Jäschke D, Dugassa-Gobena D, Karlovsky P, Vidal S, Ludwig-Müller J (2010) Suppression of clubroot (*Plasmodiophora brassicae*) development in *Arabidopsis thaliana* by the endophytic fungus *Acremonium alternatum*. Plant Pathol 59:100–111. https://doi. org/10.1111/j.1365-3059.2009.02199.x
- Jeschke V, Kearney EE, Schramm K, Kunert G, Shekhov A, Gershenzon J, Vassão DG (2017) How glucosinolates affect generalist lepidopteran larvae: growth, development and glucosinolate metabolism. Front Plant Sci 8:1995. https://doi.org/10.3389/fpls. 2017.01995
- Jin X, Zarco-Tejada PJ, Schmidhalter U, Reynolds MP, Hawkesford MJ, Varshney RK, Yang T, Nie C, Li Z, Ming B, Xiao Y, Xie Y, Li S (2020) High-throughput estimation of crop traits. A review of ground and aerial phenotyping platforms. IEEE Trans Geosci Remote Sens 9:200–231. https://doi.org/10.1016/j.tplants.2021. 03.010
- Jones TH, Cole RA, Finch S (1988) A cabbage root fly oviposition deterrent in the frass of garden pebble moth caterpillars. Entomol Exp Appl 49:277–282. https://doi.org/10.1111/j.1570-7458. 1988.tb01189.x
- Jönsson M, Anderson P (2008) Emission of oilseed rape volatiles after pollen beetle infestation, behavioural and electrophysiological responses in the parasitoid *Phradis morionellus*. Chemoecology 17:201–207. https://doi.org/10.1007/s00049-007-0379-7
- Jönsson M, Lindkvist A, Anderson P (2005) Behavioural responses in three ichneumonid pollen beetle parasitoids to volatiles emitted from different phenological stages of oilseed rape. Entomol Exp Appl 115:363–369. https://doi.org/10.1111/j.1570-7458.2005. 00271.x
- Jönsson M, Rosdahl K, Anderson P (2007) Responses to olfactory and visual cues by overwintered and summer generations of the pollen beetle, *Meligethes aeneus*. Physiol Entomol 32:188–193. https://doi.org/10.1111/j.1365-3032.2007.00562.x



- Kappers IF, Hoogerbrugge H, Bouwmeester HJ, Dicke M (2011) Variation in herbivory-induced volatiles among cucumber (*Cucumis sativus* L.) varieties has consequences for the attraction of carnivorous natural enemies. J Chem Ecol 37:150–160. https://doi.org/10.1007/s10886-011-9906-7
- Karami A, Fathipour Y, Talebi AA, Reddy GVP (2018) Canola quality affects second (*Brevicoryne brassicae*) and third (*Diaeretiella rapae*) trophic levels. Arthropod Plant Interact 12:291–301. https://doi.org/10.1007/s11829-017-9576-7
- Katche E, Quezada-Martinez D, Katche EI, Vasquez-Teuber P, Mason AS (2019) Interspecific hybridization for brassica crop improvement. Crop Breed Genet Genomics 1:e190007. https://doi.org/ 10.20900/cbgg20190007
- Kazana E, Pope TW, Tibbles L, Bridges M, Pickett JA, Bones AM, Powell G, Rossiter JT (2007) The cabbage aphid: a walking mustard oil bomb. Proc R Soc B 274:2271–2277. https://doi.org/10. 1098/rspb.2007.0237
- Kettles GJ, Drurey C, Schoonbeek HJ, Maule AJ, Hogenhout SA (2013) Resistance of *Arabidopsis thaliana* to the green peach aphid, *Myzus persicae*, involves camalexin and is regulated by microRNAs. New Phytol 198:1178–1190. https://doi.org/10. 1111/nph.12218
- Kieu NP, Lenman M, Wang ES, Petersen BL, Andreasson E (2021) Mutations introduced in susceptibility genes through CRISPR/ Cas9 genome editing confer increased late blight resistance in potatoes. Sci Rep 11:4487. https://doi.org/10.1038/ s41598-021-83972-w
- Kim JH, Jander G (2007) Myzus persicae (green peach aphid) feeding on arabidopsis induces the formation of a deterrent indole glucosinolate. Plant J 49:1008–1019. https://doi.org/10.1111/j. 1365-313X.2006.03019.x
- Kim JH, Lee BW, Schroeder FC, Jander G (2008) Identification of indole glucosinolate breakdown products with antifeedant effects on *Myzus persicae* (green peach aphid). Plant J 54:1015–1026. https://doi.org/10.1111/j.1365-313X.2008.03476.x
- Kim JK, Choi SR, Lee J, Park S-Y, Song SY, Na J, Kim SW, Kim S-J, Nou I-S, Lee YH, Park SU, Kim HR (2013) Metabolic differentiation of diamondback moth (*Plutella xylostella* (L.)) resistance in cabbage (*Brassica oleracea* L. ssp. *capitata*). J Agric Food Chem 61:11222–11230. https://doi.org/10.1021/jf403441t
- Kirkeby C, Rydhmer K, Cook SM, Strand A, Torrance MT, Swain JL, Prangsma J, Johnen A, Jensen M, Brydegaard M, Græsbøll K (2021) Advances in automatic identification of flying insects using optical sensors and machine learning. Sci Rep 11:1555. https://doi.org/10.1038/s41598-021-81005-0
- Kittipol V, He Z, Wang L, Doheny-Adams T, Langer S, Bancroft I (2019) Genetic architecture of glucosinolate variation in *Brassica napus*. J Plant Physiol 240:152988. https://doi.org/10.1016/j.jplph.2019.06.001
- Kliebenstein DJ (2014) Quantitative genetics and genomics of plant resistance to insects. Annu Plant Rev 47:235–262. https://doi.org/10.1002/9781119312994.apr0511
- Kloth KJ, ten Broeke CJM, Thoen MPM, Hanhart-van den Brink M, Wiegers GL, Krips OE, Noldus LPJJ, Dicke M, Jongsma MA (2015) High-throughput phenotyping of plant resistance to aphids by automated video tracking. Plant Methods 11:4. https:// doi.org/10.1186/s13007-015-0044-z
- König S, Feussner K, Kaever A, Landesfeind M, Thurow C, Karlovsky P, Gatz C, Polle A, Feussner I (2014) Soluble phenylpropanoids are involved in the defense response of arabidopsis against Verticillium longisporum. New Phytol 202:823–837. https://doi.org/ 10.1111/nph.12709
- Kordan B, Wróblewska-Kurdyk A, Bocianowski J, Stec K, Jankowski K, Gabryś B (2021) Variation in susceptibility of rapeseed cultivars to the peach potato aphid. J Pest Sci 94:435–449. https://doi.org/10.1007/s10340-020-01270-2

- Kortbeek RWJ, van der Gragt M, Bleeker PM (2019) Endogenous plant metabolites against insects. Eur J Plant Pathol 154:67–90. https://doi.org/10.1007/s10658-018-1540-6
- Kos M, Kabouw P, Noordam R, Hendriks K, Vet LEM, van Loon JJA, Dicke M (2011) Prey-mediated effects of glucosinolates on aphid predators. Ecol Entomol 36:377–388. https://doi.org/10.1111/j. 1365-2311.2011.01282.x
- Kos M, Houshyani B, Achhami BB, Wietsma R, Gols R, Weldegergis BT, Kabouw P, Bouwmeester HJ, Vet LEM, Dicke M, van Loon JJA (2012) Herbivore-mediated effects of glucosinolates on different natural enemies of a specialist aphid. J Chem Ecol 38:100–115. https://doi.org/10.1007/s10886-012-0065-2
- Kumar S (2017) Plant secondary metabolites (PSMs) of brassicaceae and their role in plant defense against insect herbivores—a review. J Appl Nat Sci 9:508–519
- Kumar S, Sangha MK (2017) Biochemical mechanism of resistance in some *Brassica* genotypes against *Lipaphis erysimi* (Kaltenbach) (homoptera: aphididae). Vegetos Int J Plant Res 26:387–395. https://doi.org/10.5958/j.2229-4473.26.2.103
- Kumar S, Singh YP, Singh SP, Singh R (2017) Physical and biochemical aspects of host plant resistance to mustard aphid, *Lipaphis erysimi* (Kaltenbach) in rapeseed-mustard. Arthropod Plant Interact 11:551–559. https://doi.org/10.1007/s11829-016-9492-2
- Kumar S, Banga SS (2017) Breeding for aphid resistance in rapeseed mustard. In: Sandhu S (ed) Arora R. Breeding insect resistant crops for sustainable agriculture, Springer Nature Singapore Pte Ltd, pp 171–200
- Kundu A, Vadassery J (2019) Chlorogenic acid-mediated chemical defence of plants against insect herbivores. Plant Biol 21:185– 189. https://doi.org/10.1111/plb.12947
- Kuśnierczyk A, Winge P, Jørstad TS, Troczyńska J, Rossiter JT, Bones AM (2008) Towards global understanding of plant defence against aphids–timing and dynamics of early arabidopsis defence responses to cabbage aphid (*Brevicoryne brassicae*) attack. Plant Cell Environ 31:1097–1115. https://doi.org/10.1111/j.1365-3040.2008.01823.x
- Kuzina V, Nielsen JK, Augustin JM, Torp AM, Bak S, Andersen SB (2011) *Barbarea vulgaris* linkage map and quantitative trait loci for saponins, glucosinolates, hairiness and resistance to the herbivore *Phyllotreta nemorum*. Phytochemistry 72:188–198. https://doi.org/10.1016/j.phytochem.2010.11.007
- Lachaise T, Ourry M, Lebreton L, Guillerm-Erckelboudt A-Y, Linglin J, Paty C, Chaminade V, Marnet N, Aubert J, Poinsot D, Cortesero A-M, Mougel C (2017) Can soil microbial diversity influence plant metabolites and life history traits of a rhizophagous insect? a demonstration in oilseed rape. Insect Sci 24:1045–1056. https://doi.org/10.1111/1744-7917.12478
- Lamichhane JR, Arseniuk E, Boonekamp P, Czembor J, Decroocq V, Enjalbert J, Finckh MR, Korbin M, Koppel M, Kudsk P, Mesterhazy A, Sosnowska D, Zimnoch-Guzowskal E, Messéanm A (2018) Advocating a need for suitable breeding approaches to boost integrated pest management: a European perspective. Pest Manag Sci 74:1219–1227. https://doi.org/10.1002/ps.4818
- Lammerts van Bueren ET, Jones SS, Tamm L, Murphy KM, Myers JR, Leifert C, Messmer MM (2021) The need to breed crop varieties suitable for organic farming, using wheat, tomato and broccoli as examples: a review. NJAS Wagening J Life Sci 58:193–205. https://doi.org/10.1016/j.njas.2010.04.001
- Lattanzio V, Lattanzio VMT, Cardinali A (2006) Role of phenolics in the resistance mechanisms of plants against fungal pathogens and insects. In: Imperato F (ed) Phytochemistry: advances in research. Research Signpost, Kerala, pp 23–67
- Lay C-Y, Bell TH, Hamel C, Harker KN, Mohr R, Greer CW, Yergeau É, St-Arnaud M (2018) Canola root–associated microbiomes in the Canadian prairies. Front Microbiol 9:1188. https://doi.org/10.3389/fmicb.2018.01188



- Lebot V, Leo P, Legendre L (2021) Phenotyping chlorogenic acids and coumarins in sweet potato [*Ipomoea batatas* (L.) Lam.] breeding lines for enhanced tolerance to periderm pathogens. Euphytica 217:59. https://doi.org/10.1007/s10681-021-02808-w
- Lee RWH, Malchev IT, Rajcan I, Kott LS (2014) Identification of putative quantitative trait loci associated with a flavonoid related to resistance to cabbage seedpod weevil (*Ceutorhynchus obstrictus*) in canola derived from an intergeneric cross, *Sinapis alba* × *Brassica napus*. Theor Appl Genet 127:419–428. https://doi.org/10.1007/s00122-013-2228-0
- Lee K, Missaoui A, Mahmud K, Presley H, Lonnee M (2021) Interaction between grasses and epichloë endophytes and its significance to biotic and abiotic stress tolerance and the rhizosphere. Microorganisms 9:2186. https://doi.org/10.1007/10.3390/microorganisms9112186
- Li Y, Kiddle G, Bennet R, Doughty K, Wallsgrove R (1999) Variation in the glucosinolate content of vegetative tissues of Chinese lines of *Brassica napus* L. Ann Appl Biol 134:131–136. https://doi.org/10.1111/j.1744-7348.1999.tb05245.x
- Li Q, Eigenbrode SD, Stringam GR, Thiagarajah MR (2000) Feeding and growth of *Plutella xylostella* and *Spodoptera eridania* on *Brassica juncea* with varying glucosinolate concentrations and myrosinase activities. J Chem Ecol 26:2401–2419. https://doi.org/10.1023/A:1005535129399
- Li H, Li J, Dong Y, Hao H, Ling Z, Bai H, Wang H, Cui H, Shi L (2019) Time-series transcriptome provides insights into the gene regulation network involved in the volatile terpenoid metabolism during the flower development of lavender. BMC Plant Biol 19:313. https://doi.org/10.1186/s12870-019-1908-6
- Li F, Zou Z, Yong H-Y, Kitashiba H, Nishio T (2013) Nucleotide sequence variation of GLABRA1 contributing to phenotypic variation of leaf hairiness in brassicaceae vegetables. Theor Appl Genet 126:1227–1236
- Liu S, Huang H, Yi X, Zhang Y, Yang Q, Zhang C, Fan C, Zhou Y (2020a) Dissection of genetic architecture for glucosinolate accumulations in leaves and seeds of *Brassica napus* by genome-wide association study. Plant Biotech J 18:1472–1484. https://doi.org/10.1111/pbi.13314
- Liu S, Jaouannet M, Dempsey MA, Imani J, Coustau C, Kogel K-H (2020b) RNA-based technologies for insect control in plant production. Biotech Adv 39:107463. https://doi.org/10.1016/j. biotechadv.2019.107463
- Liu Z, Wang H, Xie J, Lv J, Zhang G, Hu L, Luo S, Li L, Yu J (2021) The roles of cruciferae glucosinolates in disease and pest resistance. Plants 10:1097. https://doi.org/10.3390/plant s10061097
- Løe G, Torang P, Gaudeul M, Ågren J (2007) Trichome production and spatiotemporal variation in herbivory in the perennial herb *Arabidopsis lyrata*. Oikos 116:134–142. https://doi.org/10.1111/j.2006.0030-1299.15022.x
- Lv H, Fang Z, Yang L, Zhang Y, Wang Y (2020) An update on the arsenal: mining resistance genes for disease management of *Brassica* crops in the genomic era. Hortic Res 7:34. https://doi.org/10.1038/s41438-020-0257-9
- Malishev M, Sanson GD (2015) Leaf mechanics and herbivory defence: how tough tissue along the leaf body deters growing insect herbivores. Austral Ecol 40:300–308. https://doi.org/10.1111/aec.12214
- Mason AS, Chèvre A-M (2016) Optimization of recombination in interspecific hybrids to introduce new genetic diversity into oilseed rape (*Brassica napus* L.). In: Mason AS (ed) Polyploidy and hybridization for crop improvement. CRC Press, Boca Raton, pp 431–444
- Mason AS, Snowdon RJ (2016) Oilseed rape: learning about ancient and recent polyploid evolution from a recent crop species. Plant Biol 18:883–892. https://doi.org/10.1111/plb.12462

- Mason AS, Wendel JF (2020) Homoeologous exchanges, segmental allopolyploidy, and polyploid genome evolution. Front Genet 11:1014. https://doi.org/10.3389/fgene.2020.01014
- Mathur V, Ganta S, Raaijmakers CE, Reddy AS, Vet LEM, van Dam NM (2011) Temporal dynamics of herbivore-induced responses in *Brassica juncea* and their effect on generalist and specialist herbivores. Entomol Exp Appl 139:215–225. https://doi.org/10.1111/j.1570-7458.2011.01122.x
- Mathur V, Tytgat TOG, de Graaf RM, Kalia V, Reddy AS, Vet LEM, van Dam NM (2013) Dealing with double trouble: consequences of single and double herbivory in *Brassica juncea*. Chemoecology 23:71–82. https://doi.org/10.1007/s00049-012-0120-z
- Matile P (1980) "The mustard oil bomb": compartmentation of the myrosinase system. Biochem Physiol Pflanzen 175:722–731. https://doi.org/10.1016/S0015-3796(80)80059-X
- Mauchline AL, Hervé MR, Cook SM (2018) Semiochemical-based alternatives to synthetic toxicant insecticides for pollen beetle management. Arthropod Plant Interact 12:835–847. https://doi.org/10.1007/s11829-017-9569-6
- McCaffrey JP, Harmon BL, Brown J, Brown AP, Davis JB (1999) Assessment of *Sinapis alba*, *Brassica napus* and *S. alba* x *B. napus* hybrids for resistance to cabbage seedpod weevil, *Ceutorhynchus assimilis* (coleoptera: curculionidae). J Agric Sci 132:289–295. https://doi.org/10.1017/S0021859699006425
- McCloskey C, Isman MB (1993) Influence of foliar glucosinolates in oilseed rape and mustard on feeding and growth of the bertha armyworm, *Mamestra configurata* walker. J Chem Ecol 19:249–266. https://doi.org/10.1007/BF00993693
- Phillips McDougal (2018) Evolution of the crop protection industry since 1960. CropLife international. https://croplife.org/wpcontent/uploads/2018/11/Phillips-McDougall-Evolution-ofthe-Crop-Protection-Industry-since-1960-FINAL.pdf, assessed 18.6.2021
- McEwan M, Macfarlane Smith WH (1998) Identification of volatile organic compounds emitted in the field by oilseed rape (*Brassica napus* ssp. *oleifera*) over the growing season. Clin Exp Allergy 28:332–338. https://doi.org/10.1046/j.1365-2222. 1998.00234.x
- Mei J, Wang J, Li Y, Tian S, Wei D, Shao C, Si J, Xiong Q, Li J, Qian W (2017) Mapping of genetic locus for leaf trichome in *Brassica oleracea*. Theor Appl Genet 130:1953–1959. https://doi.org/10.1007/s00122-017-2936-y
- Meyhöfer R (2001) Intraguild predation by aphidophagous predators on parasitised aphids: the use of multiple video cameras. Entomol Exp Appl 100:77–87. https://doi.org/10.1046/j.1570-7458. 2001.00850.x
- Mezgebe A, Azerefegne F (2021) Effect of water stress on glucosinolate content of *Brassica carinata* and performance of *Brevicoryne brassicae* and *Myzus persicae*. Int J Trop Insect Sci 41:953–960. https://doi.org/10.1007/s42690-020-00340-3
- Milovac Ž, Zorić M, Franeta F, Terzić S, Petrović Obradović O, Marjanović Jeromela A (2017) Analysis of oilseed rape stem weevil chemical control using a damage rating scale. Pest Manag Sci 73:1962–1971. https://doi.org/10.1002/ps.4568
- Mithen R (1992) Leaf glucosinolate profiles and their relationship to pest and disease resistance in oilseed rape. Euphytica 63:71–83. https://doi.org/10.1007/BF00023913
- Mitreiter S, Gigolashvili T (2021) Regulation of glucosinolate biosynthesis. J Exp Bot 72:70–91. https://doi.org/10.1093/jxb/eraa479
- Mitter B, Brader G, Pfaffenbichler N, Sessitsch A (2019) Next generation microbiome applications for crop production—limitations and the need of knowledge-based solutions. Curr Opin Microbiol 49:59–65. https://doi.org/10.1016/j.mib.2019.10.006
- Morales Moreira ZP, Helgason BL, Germida JJ (2021) Crop, genotype, and field environmental conditions shape bacterial and fungal



- seed epiphytic microbiomes. Can J Microbiol 67:161–173. https://doi.org/10.1139/cjm-2020-0306
- Mugford ST, Barclay E, Drurey C, Findlay KC, Hogenhout SA (2016)
 An immuno-suppressive aphid saliva protein is delivered into the cytosol of plant mesophyll cells during feeding. Mol Plant Microbe Interact 29:854–861. https://doi.org/10.1094/mpmi-08-16-0168-r
- Müller C (2009) Interactions between glucosinolate- and myrosinase-containing plants and the sawfly *Athalia rosae*. Phytochem Rev 8:121–134. https://doi.org/10.1007/s11101-008-9115-3
- Müller C, Schulz M, Pagnotta E, Ugolini L, Yang T, Matthes A, Lazzeri L, Agerbirk N (2018) The role of the glucosinolatemyrosinase system in mediating greater resistance of *Barbarea* verna than B. vulgaris to Mamestra brassicae larvae. J Chem Ecol 44:1190–1205. https://doi.org/10.1007/s10886-018-1016-3
- Müller C, Wittstock U (2005) Uptake and turn-over of glucosinolates sequestered in the sawfly Athalia Rosae. Insect Biochem Mol 35:1189–1198. https://doi.org/10.1016/j.ibmb.2005.06.001
- Müller C (2006) Plant–insect interactions on cuticular surfaces. In: Riederer M, Müller C (eds) Annual plant reviews, vol 23. Blackwell Publishing Ltd, Wiley, pp 398–422
- Nayidu NK, Tan Y, Taheri A, Li X, Bjorndahl TC, Nowak J, Wishart DS, Hegedus D, Gruber MY (2014) *Brassica villosa*, a system for studying non-glandular trichomes and genes in the brassicas. Plant Mol Biol 85:519–539. https://doi.org/10.1007/s11103-014-0201-1
- Neik TX, Barbetti MJ, Batley J (2017) Current status and challenges in identifying disease resistance genes in *Brassica napus*. Front Plant Sci 8:1788. https://doi.org/10.3389/fpls.2017.01788
- Nekrasov V, Wang CM, Win J, Lanz C, Weigel D, Kamoun S (2017) Rapid generation of a transgene-free powdery mildew resistant tomato by genome deletion. Sci Rep 7:482. https://doi.org/10. 1038/s41598-017-00578-x
- Newton E, Bullock JM, Hodgson D (2010) Temporal consistency in herbivore responses to glucosinolate polymorphism in populations of wild cabbage (*Brassica oleracea*). Oecologia 164:689–699. https://doi.org/10.1007/s00442-010-1702-5
- Nguyen VPT, Stewart JD, Ioannou I, Allais F (2021) Sinapic acid and sinapate esters in brassica: innate accumulation, biosynthesis, accessibility via chemical synthesis or recovery from biomass, and biological activities. Front Chem 9:350. https://doi.org/10.3389/fchem.2021.664602
- Nielsen JK (1978) Host plant discrimination within cruciferae: feeding responses of four leaf beetles (coleoptera: chrysomelidae) to glucosinolates, cucurbitacins and cardenolides. Entomol Exp Appl 24:41–54. https://doi.org/10.1111/j.1570-7458.1978.tb02755.x
- Niemelä T, Seppänen M, Jauhiainen L, Tulisalo U (2006) Yield potential of spring turnip rape synthetics and composite hybrids compared with open-pollinated commercial cultivars. Can J Plant Sci 86:693–700. https://doi.org/10.4141/P05-189
- Obermeier C, Hossain MA, Snowdon R, Knüfer J, von Tiedemann A, Friedt W (2013) Genetic analysis of phenylpropanoid metabolites associated with resistance against *Verticillium longisporum* in *Brassica napus*. Mol Breed 31:347–361. https://doi.org/10.1007/s11032-012-9794-8
- Opitz SEW, Müller C (2009) Plant chemistry and insect sequestration. Chemoecology 19:117–154. https://doi.org/10.1007/s00049-009-0018-6
- Palmer TP (1953) Resistance of swedes to aphids. I. Resistant varieties. N Z J Sci Technol 34:553–555
- Pashalidou FG, Eyman L, Sims J, Buckley J, Fatouros NE, De Moraes CM, Mescher MC (2020) Plant volatiles induced by herbivore eggs prime defences and mediate shifts in the reproductive strategy of receiving plants. Ecol Lett 23:1097–1106. https://doi.org/ 10.1111/ele.13509

- Pavan S, Jacobsen E, Visser RGF, Bai Y (2010) Loss of susceptibility as a novel breeding strategy for durable and broad-spectrum resistance. Mol Breed 25:1–12. https://doi.org/10.1007/s11032-009-9323-6
- Pelé A, Rousseau-Gueutin M, Chèvre A-M (2018) Speciation success of polyploid plants closely relates to the regulation of meiotic recombination. Front Plant Sci 9:907. https://doi.org/10.3389/ fpls.2018.00907
- Pelgrom KTB, Broekgaarden C, Voorrips RE, Bas N, Visser RGF, Vosman B (2015) Host plant resistance towards the cabbage whitefly in *Brassica oleracea* and its wild relatives. Euphytica 202:297–306. https://doi.org/10.1007/s10681-014-1306-y
- Petschenka G, Agrawal AA (2016) How herbivores coopt plant defenses: natural selection, specialization, and sequestration. Curr Opin Insect Sci 14:17–24. https://doi.org/10.1016/j.cois. 2015.12.004
- Pfalz M, Vogel H, Mitchell-Olds T, Kroymann J (2007) Mapping of QTL for resistance against the crucifer specialist herbivore *Pieris brassicae* in a new arabidopsis inbred line population, Da(1)-12×Ei-2. PLoS ONE 2:e578. https://doi.org/10.1371/journal.pone.0000578
- Pineda A, Kaplan I, Bezemer TM (2017) Steering soil microbiomes to suppress aboveground insect pests. Trends Plant Sci 22:9. https://doi.org/10.1016/j.tplants.2017.07.002
- Pokharel P, Sippel M, Vilcinskas A, Petschenka G (2020) Defense of milkweed bugs (heteroptera: lygaeinae) against predatory lacewing larvae depends on structural differences of sequestered cardenolides. Insects 11:485. https://doi.org/10.3390/ insects11080485
- Ponzio C, Papazian S, Albrectsen BR, Dicke M, Gols R (2017) Dual herbivore attack and herbivore density affect metabolic profiles of *Brassica nigra* leaves. Plant Cell Environ 40:1356–1367. https://doi.org/10.1111/pce.12926
- Qadri M, Short S, Gast K, Hernandez J, Wong AC-N (2020) Microbiome innovation in agriculture: development of microbial based tools for insect pest management. Front Sustain Food Syst 4:163. https://doi.org/10.3389/fsufs.2020.547751
- Quezada-Martinez D, Addo Nyarko CP, Schiessl SV, Mason AS (2021) Using wild relatives and related species to build climate resilience in *Brassica* crops. Theor Appl Genet 134:1711–1728. https://doi.org/10.1007/s00122-021-03793-3
- Ramachandran S, Buntin GD, All JN, Raymer PL, Stewart CN Jr (1998) Greenhouse and field evaluations of transgenic canola against diamondback moth, *Plutella xylostella*, and corn earworm, *Helicoverpa zea*. Entomol Exp Appl 88:17–24. https://doi.org/10.1023/A:1003209300897
- Raps A, Vidal S (1998) Indirect effects of an unspecialized endophytic fungus on specialized plant–herbivorous insect interactions. Oecologia 114:541–547. https://doi.org/10.1007/s004420050478
- Rasmann S, Kollner TG, Degenhardt J, Hiltpold I, Toepfer S, Kuhlmann U, Gershenzon J, Turlings TCJ (2005) Recruitment of entomopathogenic nematodes by insect-damaged maize roots. Nature 434:732–737. https://doi.org/10.1038/nature03451
- Renwick JAA, Zhang W, Haribal M, Attygale AB, Lopez KD (2001)

 Dual chemical barriers protect a plant against different larval
 stages of an insect. J Chem Ecol 27:1575–1583. https://doi.org/
 10.1023/A:1010402107427
- Riddick EW, Simmons AM (2014) Do plant trichomes cause more harm than good to predatory insects? Pest Manag Sci 70:1655–1665. https://doi.org/10.1002/ps.3772
- Rochefort A, Briand M, Marais C, Wagner M-H, Laperche A, Vallée P, Barret M, Sarniguet A (2019) Influence of environment and host plant genotype on the structure and diversity of the *Brassica napus* seed microbiota. Phytobiomes J 3:326–336. https://doi.org/10.1094/PBIOMES-06-19-0031-R



- Rochefort A, Simonin M, Marais C, Guillerm-Erckelboudt A-Y, Barret M, Sarniguet A (2021) Transmission of seed and soil microbiota to seedling. Msystems 6:e00446-e521. https://doi.org/10.1128/mSystems.00446-21
- Roessingh P, Städler E, Fenwick GR, Lewis JA, Nielsen JK, Hurter J, Ramp T (1992) Oviposition and tarsal chemoreceptors of the cabbage root fly are stimulated by glucosinolates and host plant extracts. Entomol Exp Appl 65:267–282. https://doi.org/10.1111/j.1570-7458.1992.tb00680.x
- Roos J, Bejai S, Mozūraitis R, Dixelius C (2015) Susceptibility to Verticillium longisporum is linked to monoterpene production by TPS 23/27 in arabidopsis. Plant J 81:572–585. https://doi. org/10.1111/tpj.12752
- Rosa EAS (1997) Glucosinolates from flower buds of Portuguese *Brassica* crops. Phytochemistry 44:1415–1419. https://doi.org/10.1016/S0031-9422(96)00761-3
- Ross DW, Brown J, McCaffrey JP, Harmon BL, Davis JB (2008) Cabbage seedpod weevil resistance in canola (*Brassica napus* L.) yellow mustard (*Sinapis alba* L.) and canola × yellow mustard hybrids. Can J Plant Sci 88:239–245. https://doi.org/10.4141/P04-194
- Rostás M, Turlings TCJ (2008) Induction of systemic acquired resistance in *Zea mays* also enhances the plant's attractiveness to parasitoids. Biol Control 46:178–186. https://doi.org/10.1016/j.biocontrol.2008.04.012
- Rouxel T, Balesdent M-H (2017) Life, death and rebirth of avirulence effectors in a fungal pathogen of brassica crops, leptosphaeria maculans. New Phytol 214:526–532. https://doi.org/10.1111/nph.14411
- Rowen E, Kaplan I (2016) Eco-evolutionary factors drive induced plant volatiles: a meta-analysis. New Phytol 210:284–294. https://doi.org/10.1111/nph.13804
- Ruther J, Thiemann K (1997) Response of the pollen beetle *Meligethes aeneus* to volatiles emitted by intact plants and conspecifics. Entomol Exp Appl 84:183–188. https://doi.org/10.1046/j.1570-7458.1997.00213.x
- Rybakova D, Mancinelli R, Wikström M, Birch-Jensen A-S, Postma J, Ehlers R-U, Goertz S, Berg G (2017) The structure of the *Brassica napus* seed microbiome is cultivar-dependent and affects the interactions of symbionts and pathogens. Microbiome 5:104. https://doi.org/10.1186/s40168-017-0310-6
- Sanahuja G, Banakar R, Twyman RM, Capell T, Christou P (2011) *Bacillus thuringiensis*: a century of research, development and commercial applications. Plant Biotech J 9:283–300. https://doi.org/10.1111/j.1467-7652.2011.00595.x
- Santolamazza-Carbone S, Sotelo T, Velasco P, Cartea ME (2016)
 Antibiotic properties of the glucosinolates of *Brassica oleracea*var. *acephala* similarly affect generalist and specialist larvae of
 two lepidopteran pests. J Pest Sci 89:195–206. https://doi.org/10.
 1007/s10340-015-0658-y
- Santolamazza-Carbone S, Velasco P, Cartea ME (2017) Resistance to the cabbage root fly, Delia radicum (diptera, anthomyiidae), of turnip varieties (brassica rapa subsp. rapa). Euphytica 213:274. https://doi.org/10.1007/s10681-017-2069-z
- Sardans J, Gargallo-Garriga A, Urban O, Klem K, Holub P, Janssens IA, Walker TWN, Pesqueda A, Peñuelas J (2021) Ecometabolomics of plant–herbivore and plant–fungi interactions: a synthesis study. Ecosphere 12:e03736. https://doi.org/10.1002/ecs2.
- Sarwar M, Sattar M (2013) Varietals variability of winter rapes (*Brassica napus* L.) for their susceptibility to green aphid, *Myzus persicae* (Sulzer) (homoptera: aphididae). Pak J Zool 45:883–888
- Sashidhar N, Harloff H-J, Jung C (2019) Identification of phytic acid mutants in oilseed rape (*Brassica napus*) by large-scale screening of mutant populations through amplicon sequencing. New Phytol 225:2022–2034. https://doi.org/10.1111/nph.16281

- Sayyed AH, Schuler TH, Wright DJ (2003) Inheritance of resistance to *Bt* canola in a field-derived population of *Plutella xylostella*. Pest Manag Sci 59:1197–1202. https://doi.org/10.1002/ps.754
- Schaefer HL, Brandes H, Ulber B, Becker HC, Vidal S (2017) Evaluation of nine genotypes of oilseed rape (*Brassica napus* L.) for larval infestation and performance of rape stem weevil (*Ceuto-rhynchus napi* Gyll.). PLoS ONE 12:e0180807. https://doi.org/10.1371/journal.pone.0180807
- Schaefer-Koesterke HL, Brandes H, Ulber B, Becker HC, Vidal S (2017) The potential of resynthesized lines to provide resistance traits against rape stem weevil in oilseed rape. J Pest Sci 90:87–101. https://doi.org/10.1007/s10340-016-0742-y
- Schilling W, Friedt W (1991) Breeding of 00-rapeseed (*Brassica napus* L.) with differential glucosinolate content in the leaves. In: Proceedings of the 8th international rapeseed congress. Saskatoon, Canada, pp 250–255 https://www.gcirc.org/publications/archives/irc-proceedings-until-2015/8th-irc-saskatoon-canada-1991-vol-1
- Schlinkert H, Westphal C, Clough Y, László Z, Ludwig M, Tscharntke T (2015) Plant size as determinant of species richness of herbivores, natural enemies and pollinators across 21 Brassicaceae species. PLoS ONE 10:e0135928. https://doi.org/10.1371/journ al.pone.0135928
- Schlinkert H, Westphal C, Clough Y, Grass I, Helmerichs J, Tscharntke T (2016) Plant size affects mutualistic and antagonistic interactions and reproductive success across 21 Brassicaceae species. Ecosphere 7:e01529. https://doi.org/10.1002/ecs2.1529
- Sessitsch A, Mitter B (2015) 21st century agriculture: integration of plant microbiomes for improved crop production and food security. Microb Biotechnol 8:32–33. https://doi.org/10.1111/1751-7915.12180
- Shoala T, Edwards MG, Knight MR, Gatehouse AMR (2018) OXI1 kinase plays a key role in resistance of arabidopsis towards aphids (*Myzus persicae*). Transgenic Res 27:355–366. https://doi.org/10.1007/s11248-018-0078-x
- Shuhang W, Voorrips RE, Steenhuis-Broers G, Vosman B, van Loon JJA (2016) Antibiosis resistance against larval cabbage root fly, *Delia radicum*, in wild brassica-species. Euphytica 211:139–155. https://doi.org/10.1007/s10681-016-1724-0
- Sieling K, Christen O (2015) Crop rotation effects on yield of oilseed rape, wheat and barley and residual effects on the subsequent wheat. Arch Agron Soil Sci 61:1531–1549. https://doi.org/10.1080/03650340.2015.1017569
- Simmonds MSJ, Blaney WM, Mithen R, Birch ANE, Lewis J (1994) Behavioral and chemosensory responses of the turnip root fly (*Delia floralis*) to glucosinolates. Entomol Exp Appl 71:41–57. https://doi.org/10.1111/j.1570-7458.1994.tb01768.x
- Singh S, Kaur I, Rupesh Kariyat R (2021) The multifunctional roles of polyphenols in plant-herbivore interactions. Int J Mol Sci 22:1442. https://doi.org/10.3390/ijms22031442
- Sinlapadech T, Stout J, Ruegger MO, Deak M, Chapple C (2007) The hyper-fluorescent trichome phenotype of the brt1 mutant of arabidopsis is the result of a defect in a sinapic acid: UDPG glucosyltransferase. Plant J 49:655–668. https://doi.org/10.1111/j. 1365-313X.2006.02984.x
- Smart LE, Blight MM (2000) Response of the pollen beetle, *Meligethes aeneus*, to traps baited with volatiles from oilseed rape, *Brassica napus*. J Chem Ecol 26:1051–1064. https://doi.org/10.1023/A: 1005493100165
- Smith CM (2021) Conventional breeding of insect-resistant crop plants: still the best way to feed the world population. Curr Opin Insect Sci 45:7–13. https://doi.org/10.1016/j.tplants.2018.03.001
- Sobhy IS, Erb M, Lou Y, Turlings TCJ (2014) The prospect of applying chemical elicitors and plant strengtheners to enhance the biological control of crop pests. Philos Trans R Soc Lond B Biol Sci 369:20120283. https://doi.org/10.1098/rstb.2012.0283



- Song J-M, Liu D-X, Xie W-Z, Yang Z, Guo L, Liu K, Yang Q-Y, Chen L-L (2021a) BnPIR: *Brassica napus* pan-genome information resource for 1689 accessions. Plant Biotechnol J 19:412–414. https://doi.org/10.1111/pbi.13491
- Song P, Wang J, Guo X, Yang W, Zhao C (2021b) High-throughput phenotyping: Breaking through the bottleneck in future crop breeding. Crop J 9:633–645. https://doi.org/10.1016/j.cj.2021.03.015
- Soroka J, Grenkow L (2013) Susceptibility of brassicaceous plants to feeding by flea beetles, *Phyllotreta* spp. (coleoptera: chrysomelidae). J Econ Entomol 106:2557–2567. https://doi.org/10.1603/ EC13102
- Soroka JJ, Holowachuk JM, Gruber MY, Grenkow LF (2011) Feeding by flea beetles (coleoptera: chrysomelidae; phyllotreta spp.) is decreased on canola (*Brassica napus*) seedlings with increased trichome density. J Econ Entomol 104:125–136. https://doi.org/ 10.1603/ec10151
- Sporer T, Körnig J, Beran B (2020) Ontogenetic differences in the chemical defence of flea beetles influence their predation risk. Funct Ecol 34:1370–1379. https://doi.org/10.1111/1365-2435. 13548
- Stoner KA (1992) Density of imported cabbageworms (lepidoptera: pieridae), cabbage aphids (homoptera: aphididae), and flea beetles (coleoptera: chrysomelidae) on glossy and trichome-bearing lines of *Brassica oleracea*. J Econ Entomol 85:1023–1030. https://doi.org/10.1093/jee/85.3.1023
- Stratton CA, Hodgdon E, Rodriguez-Saona C, Shelton AM, Chen YH (2019) Odors from phylogenetically-distant plants to brassicaceae repel an herbivorous brassica specialist. Sci Rep 9:1–11. https://doi.org/10.1038/s41598-019-47094-8
- Sun QF, Lin L, Liu DX, Wu DW, Fang TJ, Wu J, Wang YP (2018) CRISPR/Cas9-mediated multiplex genome editing of the BnWRKY11 and BnWRKY70 Genes in *Brassica napus* L. Int J Mol Sci 19:2716. https://doi.org/10.3390/ijms19092716
- Sun R, Jiang X, Reichelt M, Gershenzon J, Vassão G (2020) The selective sequestration of glucosinolates by the cabbage aphid severely impacts a predatory lacewing. J Pest Sci 94:1147–1160. https://doi.org/10.1007/s10340-020-01319-2
- Sun R, Jiang X, Reichelt M, Gershenzon J, Pandit SS, Giddings Vassão D (2019) Tritrophic metabolism of plant chemical defenses and its effects on herbivore and predator performance. Elife 8:e51029. https://doi.org/10.7554/eLife.51029
- Tamiru A, Bruce TJA, Woodcock CM, Caulfield JC, Midega CAO, Ogol C, Mayon P, Birkett MA, Pickett JA, Khan ZR (2011) Maize landraces recruit egg and larval parasitoids in response to egg deposition by a herbivore. Ecol Lett 14:1075–1083. https://doi.org/10.1111/j.1461-0248.2011.01674.x
- Tan Z, Xie Z, Dai L, Zhang Y, Zhao H, Tang S, Wan L, Yao X, Guo L, Hong D (2021) Genome- and transcriptome-wide association studies reveal the genetic basis and the breeding history of seed glucosinolate content in *Brassica napus*. Plant Biotech J. https://doi.org/10.1111/pbi.13707
- Tansey JA, Dosdall LM, Keddie A, Fletcher RS, Kott LS (2010a)
 Antixenosis and antibiosis resistance to *Ceutorhynchus obstrictus* in novel germplasm derived from *Sinapis alba* x *Brassica napus*. Can Entomol 142:212–221. https://doi.org/10.4039/n09-067
- Tansey J, Dosdall L, Keddie B, Fletcher R, Kott L (2010b) Responses of *Ceutorhynchus obstrictus* (Marsham) (coleoptera: curculionidae) to olfactory cues associated with novel genotypes developed by *Sinapis alba* L. × *Brassica napus* L. Arthropod Plant Interact 4:95–106. https://doi.org/10.1007/s11829-010-9087-2
- Tattersall DB, Bak S, Jones P (2001) Resistance to an herbivore through engineered cyanogenic glucoside synthesis. Science 293:1826–1828. https://doi.org/10.1126/science.1062249

- Taye ZM, Helgason BL, Bell JK, Norris CE, Vail S, Robinson SJ, Parkin IAP, Arcand M, Mamet S, Links MG, Dowhy T, Siciliano S, Lamb EG (2020) Core and differentially abundant bacterial taxa in the rhizosphere of field grown *Brassica napus* genotypes: implications for canola breeding. Front Microbiol 10:3007. https://doi.org/10.3389/fmicb.2019.03007
- Thomas MB (1999) Ecological approaches and the development of "truly integrated" pest management. PNAS 96:5944–5951. https://doi.org/10.1073/pnas.96.11.5944
- Tian NN, Liu F, Wang PD, Yan XH, Gao HF, Zeng XH, Wu G (2018) Overexpression of BraLTP2, a lipid transfer protein of *Brassica napus*, results in increased trichome density and altered concentration of secondary metabolites. Int J Mol Sci 19:1733. https://doi.org/10.3390/ijms19061733
- Toledo-Martín EV, Font R, Obregón-Cano S, de Haro-Bailón A, Villatoro-Pulido M, del Río-Celestino M (2017) Rapid and cost-effective quantification of glucosinolates and total phenolic content in rocket leaves by visible/near-infrared spectroscopy. Molecules 22:851. https://doi.org/10.3390/molecules22050851
- Travers-Martin N, Müller C (2008) Specificity of induction responses in *Sinapis alba* L.: plant growth and development. Plant Signal Behav 3:311–313. https://doi.org/10.4161/psb.3.5.5298
- Traw BM, Dawson TE (2002) Differential induction of trichomes by three herbivores of black mustard. Oecologia 131:526–532. https://doi.org/10.1007/s00442-002-0924-6
- Trivedi P, Mattupalli C, Eversole K, Leach JE (2021) Enabling sustainable agriculture through understanding and enhancement of microbiomes. New Phytol 230:2129–2147. https://doi.org/10.1111/nph.17319
- Turlings TCJ, Erb M (2018) Tritrophic interactions mediated by herbivore-induced plant volatiles: mechanisms, ecological relevance, and application potential. Annu Rev Entomol 63:433–452. https://doi.org/10.1146/annurev-ento-020117-043507
- Tyagi S, Kesiraju K, Saakre M, Rathinam M, Raman V, Pattanayak D, Sreevathsa R (2020) Genome editing for resistance to insect pests: an emerging tool for crop improvement. ACS Omega 5:20674–20683. https://doi.org/10.1021/acsomega.0c01435
- Ulber B, Williams IH, Klukowski Z, Luik A, Nilsson C (2010) Parasitoids of oilseed rape pests in Europe: key species for conservation biocontrol. In: Williams I (ed) Biocontrol-based integrated management of oilseed rape pests. Springer, Dordrecht, pp 45–78
- Ulmer BJ, Dosdall LM (2006) Glucosinolate profile and oviposition behavior in relation to the susceptibilities of brassicaceae to the cabbage seedpod weevil. Entomol Exp Appl 121:203–213. https://doi.org/10.1111/j.1570-8703.2006.00480.x
- Ulmer B, Gillott C, Erlandson M (2001) Feeding preferences, growth, and development of *Mamestra configurata* (lepidoptera: noctuidae) on brassicaceae. Can Entomol 133:509–519. https://doi.org/10.4039/Ent133509-4
- Ulmer B, Gillott C, Erlandson M (2002) Oviposition preferences of Bertha armyworm *Mamestra configurata* walker (lepidoptera: noctuidae) on different crucifer cultivars and growth stages. Environ Entomol 31:1135–1141. https://doi.org/10.1603/0046-225X-31.6.1135
- Vadde BVL, Challa KR, Sunkara P, Hegde AS, Nath U (2019) The TCP4 transcription factor directly activates TRICHOME-LESS1 and 2 and suppresses trichome initiation. Plant Physiol 181:1587–1599. https://doi.org/10.1104/pp.19.00197
- van Emden HF (1995) Host plant-aphidophaga interactions. Agric Ecosyst Environ 52:3–11. https://doi.org/10.1016/0167-8809(94) 09001-N
- van Lenteren JC (1986) Evaluation, mass production, quality control and release of entomophagous insects. In: Franz (ed) Biological plant and health protection, fortschritte der zoologie, Bd 32, G. Fischer Verlag, Stuttgart, pp 31–56



- van Poecke RMP (2007) Arabidopsis-insect interactions. Arabidopsis Book 5:e0107. https://doi.org/10.1199/tab.0107
- VanDoorn A, de Vos M (2013) Resistance to sap-sucking insects in modern-day agriculture. Front Plant Sci 4:222. https://doi.org/ 10.3389/fpls.2013.00222
- Veromann E, Kaasik R, Kovács G, Metspalu L, Williams IH, Mänd M (2014) Fatal attraction: search for a dead-end trap crop for the pollen beetle (*Meligethes aeneus*). Arthropod Plant Interact 8:373–381. https://doi.org/10.1007/s11829-014-9325-0
- Walczak B, Kelm M, Klukowski Z, Smart LE, Ferguson A, Williams I (1998) The effect of trap design and 2-phenylethyl isothiocyanate on catches of stem weevils (*Ceutorhynchus pallidactylus* Marsh and *C. napi* Gyll.) in winter oilseed rape. OILB WPRS Bull 21:141–146
- Wallace JG, Rodgers-Melnick E, Buckler ES (2018) On the road to breeding 4.0: unraveling the good, the bad, and the boring of crop quantitative genomics. Annu Rev Genet 52:421–444. https://doi.org/10.1146/annurev-genet-120116-024846
- Wang N, Wang Y, Tian F, King GJ, Zhang C, Long Y, Shi L, Meng J (2008) A functional genomics resource for *Brassica napus*: development of an EMS mutagenized population and discovery of FAE1 point mutations by TILLING. New Phytol 180:751–765. https://doi.org/10.1111/j.1469-8137.2008.02619.x
- Wang F, Wang C, Liu P, Lei C, Hao W, Gao Y, Liu Y-G, Zhao K (2016) Enhanced rice blast resistance by CRISPR/Cas9-targeted mutagenesis of the ERF transcription factor gene OsERF922. PLoS ONE 11:e0154027. https://doi.org/10.1371/journal.pone. 0154027
- Wang Z, Lu Q, Zhang L, Zhang M, Chen L, Zou S, Zhang C, Dong H (2021) Aphid salivary protein Mp1 facilitates infestation by binding phloem protein 2-A1 in *Arabidopsis*. Biochem Biophys Res Commun 572:105–111. https://doi.org/10.1016/j.bbrc.2021. 07.066
- Wäschke N, Meiners T, Rostás M (2013) Foraging strategies of parasitoids in complex chemical environments. In: Wajnberg E, Colazza S (eds) Chemical ecology of insect parasitoids. Wiley and Sons Ltd., New Jersey, pp 37–63
- White C, Eigenbrode SD (2000) Leaf surface waxbloom in Pisum sativum influences predation and intra-guild interactions involving

- two predator species. Oecologia 124:252–259. https://doi.org/10.1007/s004420000374
- Widarto HT, Van Der Meijden E, Lefeber AWM, Erkelens C, Kim HK, Choi YH, Verporte R (2006) Metabolomic differentiation of *Brassica rapa* following herbivory by different insect instars using two-dimensional nuclear magnetic resonance spectroscopy. J Chem Ecol 32:2417–2428. https://doi.org/10.1007/s10886-006-9152-6
- Winde I, Wittstock U (2011) Insect herbivore counteradaptations to the plant glucosinolate—myrosinase system. Phytochemistry 72:1566–1575. https://doi.org/10.1016/j.phytochem.2011.01.016
- Xuan LJ, Yan T, Lu LZ, Zhao XZ, Wu DZ, Hua SJ, Jiang LX (2019) Genome-wide association study reveals new genes involved in leaf trichome formation in polyploid oilseed rape (*Brassica napus* L.). Plant Cell Environ 43:675–691. https://doi.org/10.1111/pce.13694
- Zaidi SS, Mukhtar MS, Mansoor S (2018) Genome editing: targeting susceptibility genes for plant disease resistance. Trends Biotechnol 36:898–906. https://doi.org/10.1016/j.tibtech.2018.04.005
- Zhang D, Hussain A, Manghwar H, Xie K, Xie S, Zhao S, Larkin RM, Qing P, Jin S, Ding F (2020) Genome editing with the CRISPR-Cas system: an art, ethics and global regulatory perspective. Plant Biotech J 16:1651–1669. https://doi.org/10.1111/pbi.13383
- Zheng X, Koopmann B, Ulber B, von Tiedemann A (2020) A global survey on diseases and pests in oilseed rape—current challenges and innovative strategies of control. Front Agron 2:590908. https://doi.org/10.3389/fagro.2020.590908
- Zotti M, dos Santos EA, Cagilari D, Christiaens O, Taning CNT, Smagghe G (2018) RNA interference technology in crop protection against arthropod pests, pathogens and nematodes. Pest Manag Sci 74:1239–1250. https://doi.org/10.1002/ps.4813

Publisher's Note Springer Nature remains neutral with regard to jurisdictional claims in published maps and institutional affiliations.

