#### Check for updates

#### **OPEN ACCESS**

EDITED BY Domenico Bergero, University of Turin, Italy

#### REVIEWED BY

Muhammad Shazaib Ramay, Ankara University, Turkey Tiago Goulart Petrolli, University of West of Santa Catarina, Brazil

\*CORRESPONDENCE Synan F. AbuQamar sabuqamar@uaeu.ac.ae Khaled A. El-Tarabily ktarabily@uaeu.ac.ae

#### SPECIALTY SECTION

This article was submitted to Animal Nutrition and Metabolism, a section of the journal Frontiers in Veterinary Science

RECEIVED 14 April 2022 ACCEPTED 11 July 2022 PUBLISHED 02 September 2022

#### CITATION

Salem HM, El-Saadony MT, Abd El-Mageed TA, Soliman SM, Khafaga AF, Saad AM, Swelum AA, Korma SA, Gonçalves Lima CM, Selim S, Babalghith AO, Abd El-Hack ME, Omer FA, AbuQamar SF, El-Tarabily KA and Conte-Junior CA (2022) Promising prospective effects of *Withania somnifera* on broiler performance and carcass characteristics: A comprehensive review. *Front. Vet. Sci.* 9:918961. doi: 10.3389/fvets.2022.918961

#### COPYRIGHT

© 2022 Salem, El-Saadony, Abd El-Mageed, Soliman, Khafaga, Saad, Swelum, Korma, Gonçalves Lima, Selim, Babalghith, Abd El-Hack, Omer, AbuQamar, El-Tarabily and Conte-Junior. This is an open-access article distributed under the terms of the Creative Commons Attribution License (CC BY). The use, distribution or reproduction in other forums is permitted, provided the original author(s) and the copyright owner(s) are credited and that the original publication in this journal is cited, in accordance with accepted academic practice. No use, distribution or reproduction is permitted which does not comply with these terms.

# Promising prospective effects of *Withania somnifera* on broiler performance and carcass characteristics: A comprehensive review

Heba M. Salem<sup>1</sup>, Mohamed T. El-Saadony<sup>2</sup>, Taia A. Abd El-Mageed<sup>3</sup>, Soliman M. Soliman<sup>4</sup>, Asmaa F. Khafaga<sup>5</sup>, Ahmed M. Saad<sup>6</sup>, Ayman A. Swelum<sup>7.8</sup>, Sameh A. Korma<sup>9</sup>, Clara Mariana Gonçalves Lima<sup>10</sup>, Samy Selim<sup>11</sup>, Ahmad O. Babalghith<sup>12</sup>, Mohamed E. Abd El-Hack<sup>13</sup>, Fatima A. Omer<sup>14</sup>, Synan F. AbuQamar<sup>14\*</sup>, Khaled A. El-Tarabily<sup>14,15,16\*</sup> and Carlos Adam Conte-Junior<sup>17</sup>

<sup>1</sup>Department of Poultry Diseases, Faculty of Veterinary Medicine, Cairo University, Giza, Egypt, <sup>2</sup>Department of Agricultural Microbiology, Faculty of Agriculture, Zagazig University, Zagazig, Egypt, <sup>3</sup>Soil and Water Department, Faculty of Agriculture, Fayoum University, Fayoum, Egypt, <sup>4</sup>Department of Medicine and Infectious Diseases, Faculty of Veterinary Medicine, Cairo University, Giza, Egypt, <sup>₅</sup>Department of Pathology, Faculty of Veterinary Medicine, Alexandria University, Alexandria, Egypt, <sup>6</sup>Biochemistry Department, Faculty of Agriculture, Zagazig University, Zagazig, Egypt, <sup>7</sup>Department of Animal Production, College of Food and Agriculture Sciences, King Saud University, Riyadh, Saudi Arabia, <sup>8</sup>Department of Theriogenology, Faculty of Veterinary Medicine, Zagazig University, Zagazig, Egypt, <sup>9</sup>Department of Food Science, Faculty of Agriculture, Zagazig University, Zagazig, Egypt, <sup>10</sup>Department of Food Science, Federal University of Lavras, Lavras, Minas Gerais, Brazil, <sup>11</sup>Department of Clinical Laboratory Sciences, College of Applied Medical Sciences, Jouf University, Sakaka, Saudi Arabia, <sup>12</sup>Medical Genetics Department, College of Medicine, Umm Al-Qura University, Makkah, Saudi Arabia, <sup>13</sup>Poultry Department, Faculty of Agriculture, Zagazig University, Zagazig, Egypt, <sup>14</sup>Department of Biology, College of Science, United Arab Emirates University, Al-Ain, United Arab Emirates, <sup>15</sup>Khalifa Center for Genetic Engineering and Biotechnology, United Arab Emirates University, Al-Ain, United Arab Emirates, <sup>16</sup>Harry Butler Institute, Murdoch University, Murdoch, WA, Australia, <sup>17</sup>Center for Food Analysis (NAL), Technological Development Support Laboratory (LADETEC), Federal University of Rio de Janeiro (UFRJ), Cidade Universitária, Rio de Janeiro, Brazil

Poultry production contributes markedly to bridging the global food gap. Many nations have limited the use of antibiotics as growth promoters due to increasing bacterial antibiotic tolerance/resistance, as well as the presence of antibiotic residues in edible tissues of the birds. Consequently, the world is turning to use natural alternatives to improve birds' productivity and immunity. Withania somnifera, commonly known as ashwagandha or winter cherry, is abundant in many countries of the world and is considered a potent medicinal herb because of its distinct chemical, medicinal, biological, and physiological properties. This plant exhibits antioxidant, cardioprotective, immunomodulatory, anti-aging, neuroprotective, antidiabetic, antimicrobial, antistress, antitumor, hepatoprotective, and growth-promoting activities. In poultry, dietary inclusion of W. somnifera revealed promising results in improving feed intake, body weight gain, feed efficiency, and feed conversion ratio, as well as reducing mortality, increasing livability, increasing disease resistance, reducing stress impacts, and maintaining health of the birds. This review sheds light on the distribution, chemical structure, and biological effects of *W. somnifera* and its impacts on poultry productivity, livability, carcass characteristics, meat quality, blood parameters, immune response, and economic efficiency.

KEYWORDS

antioxidant, birds' productivity, herbal extract, poultry, Withania somnifera

### Introduction

Global food production predominantly depends on animal protein. In many nations, the poultry business has grown in importance as a resource of high-quality eggs and meat to help balance the human food (1). The nutritional economic demands of various countries for a poultry-based diet have forced the intensive production of poultry (2). Furthermore, backyard poultry production is gradually evolving into economically organized flocks and is considered a competitive and rapidly growing section of animal-farming business (3). However, the global poultry industry is facing numerous challenges of sufficiency, safer products without any chemical and antimicrobial residues, and environmentally sustainable production (4). These conditions have led to the discovery and abundant use of various natural and safe feed additives that can be included in the poultry ration to improve productivity through a variety of mechanisms, such as boosting growth rate, enhancing feed conversion efficiency, decreasing pathogen propagation, increasing livability, and decreasing mortality in the poultry industry (4).

The feed additive should be safe, economic, biodegradable, free from environmental hazards, and non-toxic, as well as overcoming drug resistance problems and improving productivity (5). Thus, an eco-friendly substitution of antibacterial growth promoters (AGPs) with a natural growth promoter in the avian ration has recently acquired considerable attention (6, 7) to improve productivity and fight infections (8). Many natural growth promoters (NGPs) such as herbal extracts (9-11), probiotics (12-15), prebiotics (16, 17), phytogenic compounds (18-22), bioactive peptides (23-25), essential oils (26-28), organic acids (29), plants and their active constituents (30-35), and green-synthesized nanoparticles (36-41) are recognized as potential and safe alternatives to AGPs (42). The use of medicinal plants as feed additives to boost development and health is becoming increasingly common around the world (43, 44) owing to the unique properties of these plants, including low cost, low toxicity risk, and minimum human health and environmental hazards (45).

Traditional medicinal herbs are common therapeutics and more potent in combating the negative impacts of thermal stress on broiler productivity (44). The predominant mechanism by which medicinal herbs act in avian rations is to improve the metabolism by combating stress and regulating hormones (46). Numerous field studies on medicinal herbs from all over the world have revealed promising outputs in improving weight gain (WG) and feed efficiency, reducing mortality, elevating livability, and maintaining health among different avian species (47–49).

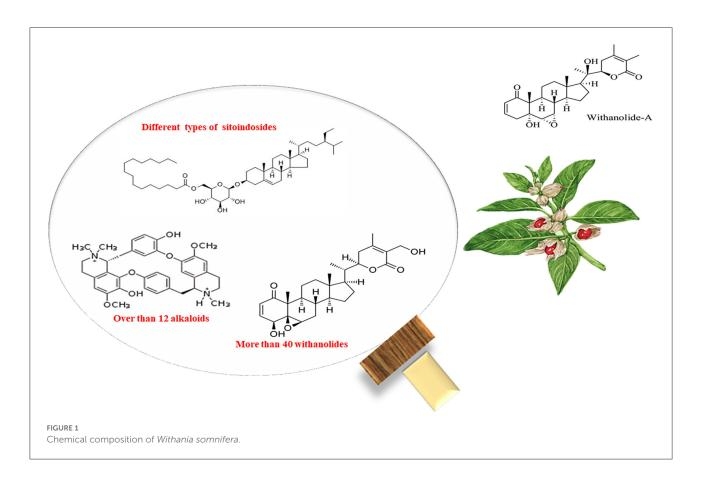
One of these medicinal herbs is Withania somnifera L. Dunal, commonly known as "ashwagandha" or "winter cherry" (50). W. somnifera is a subtropical plant of 30-150 cm height that belongs to the family Solanaceae and grows naturally in wide areas of Africa, the East Mediterranean region, Pakistan, and India (46). This plant is known as "Indian Ginseng" as it is therapeutically equivalent to Ginseng (51) and was depicted as an herbal tonic for health maintenance (52). W. somnifera is described as an adaptogen, antioxidant, hepatic stimulant, anti-inflammatory, aphrodisiac, astringent, antifungal, and antibacterial factor (53, 54). In addition, extracts of W. somnifera were reported to be potent immune stimulants and anticarcinogenic (55, 56). Preparations of W. somnifera were also found to improve circulating antibody titer and lysosomal enzyme activity and enhance phagocytosis (57). Therefore, many studies have described W. somnifera extracts as immunomodulatory (58), antioxidant (59), antitumor (57), hepatoprotective (60), and antibacterial (61) agents.

Furthermore, *W. somnifera* significantly improves the blood profile in the shape of increased hemoglobin (Hb) level and increased erythrocyte and white blood cell counts (62, 63). Moreover, different parts of the herb have anti-serotonergic and anabolic characteristics and have potent impacts in the therapy of arthritis and stress, as well as geriatric problems (64). *W. somnifera* was also reported to improve circulating cortisol, lower fatigue, accelerate physical performance, and lower refractory depression in livestock exposed to various stressors (50). Similarly, *W. somnifera* is thought to strengthen the physiological and immunological functions of stressed birds (65).

# General characteristics of *W.* somnifera, active ingredients, and their activity

# *W. somnifera* morphological features and distribution

*W. somnifera* (L.) Dunal, commonly identified as "ashwagandha," "asgandh," or "winter cherry," is a member of the family Solanaceae (66). It is a 30–150-cm-high, upstanding,



stellate-tomentose, undershrub with long tuberous roots, opposite leaves, small greenish flowers, and orange berry-like fruits (67).

*W. somnifera* is known as a wild plant in the northwestern areas of India, expanding from the mountainous region of Punjab, Himachal Pradesh, and Jammu to an altitude of 1,500 m (68). Due to its economic and medicinal properties, it is being widely cultivated (more than 4,000 ha) in drier parts of India (69, 70).

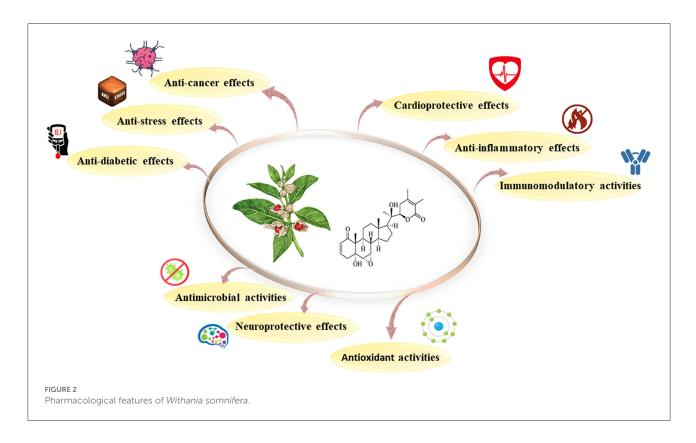
#### Chemical composition of W. somnifera

The chemical composition of W. somnifera is illustrated in Figure 1. The method of extraction of active components from W. somnifera plants affects the chemical composition of W. somnifera extracts (71). The chemical composition of W. somnifera has been widely investigated, and more than 39 active agents have been extracted, isolated, and identified in different studies (72, 73). Recently, different phytochemical constituents, such as total phenol, more than 12 alkaloids, 40 withanolides, and many sitoindosides, have been described (67). The withanolides are a group of naturally occurring steroidal lactones that impart a distinctive earthy odor and flavor to ashwagandha (74). These steroids comprise a lactone with a nine-carbon side chain linked to the C-17 position (71).

Different classes of withanolides have different lactone moiety variations. Withaferin A was the first member of this group to be identified (75). The Rf values of withaferin, withanolides D, and withanolides A (0.86) are 0.32, 0.50, and 0.86, respectively (76). The total alkaloid content in the roots of *W. somnifera* was found to vary between 0.13 and 0.31%, and much higher yields (up to 4.3%) were also reported (77). In addition, the *W. somnifera* roots include a small amount of soluble protein (5.6%) (76).

#### Pharmacological features of W. somnifera

The pharmaceutical features of *W. somnifera* are summarized in Figure 2. *W. somnifera* is commonly identified as a "Rasayana" in Ayurveda and is abundant in different ayurvedic products to enhance strength and stamina (52). The herb was traditionally utilized to improve youthful vigor, endurance, and strength, maintain health, accelerate the production of vital fluids, muscle, blood, lymph, and semen, and increase the capability of people to overcome environmental stress (78). The similarities between these rejuvenating features and those of ginseng roots have led to ashwagandha roots being



known as "Indian Ginseng." *W. somnifera* is also established as a general energy-stimulating tonic known as *Medhya Rasayana* that is used to promote learning and to improve memory (79).

Ashwagandha is one of the main components in 74 Ayurvedic, 9 Siddha, 3 Unani, and 126 herbal preparations (68). The roots of this plant have been regarded as a useful internal medicine in rheumatism and dyspepsia and found to be fully diuretic (80). In recognition of the importance and value of *W. somnifera* as a therapeutic agent, this plant has also been the topic of significant modern scientific interest and appeared in "WHO monographs on selected medicinal plants" (81). Recently, many pharmacological research studies recorded the cardioprotective, immunomodulatory, antiaging, neuroprotective, and antioxidant characteristics of *W. somnifera* (78).

#### Biological activities of W. somnifera

Several studies have described a safe, natural, and powerful antioxidant compound in ashwagandha and other plants of the family Solanaceae (78, 82) as it elevates the levels of three naturally occurring antioxidant enzymes, namely, superoxide dismutase, catalase, and glutathione peroxidase (52). In addition, oral supplementation of *W. somnifera* extract inhibited the increase in fat peroxidation in both rabbits and mice (83). The antioxidant activity of *W. somnifera* in mice

was found to be imparted by glycowithanolides, withanolides, and sitoindosides VII-X (84). *Withania* usage considerably enhanced hemoglobin, red blood cell count, and hair melanin and lowered serum cholesterol level in treated individuals (85), and *Withania* root powder prohibited cadmium-stimulated oxidative stress in chickens and lead-stimulated oxidative damage in mice (86). In addition, *W. somnifera* (500 mg/kg body weight) exhibited an anti-nephron–cytotoxic effect when examined in mice with (87).

*W. somnifera* is a potent immune stimulant (78) and markedly improved the humoral-mediated (12%) and cell-mediated immune response (19.27%) (76) *via* the improvement in the numbers of neutrophil, gamma-interferon (IFN- $\gamma$ ), interleukin-2 (IL-2), and granulocyte–macrophage colony-stimulating factor (GM-CSF) (88). Withaferin A and withanolide D present in the root extract of *W. somnifera* increased the antimicrobial activity of immune cells by boosting nitric oxide synthase action of the macrophages (89).

*W. somnifera* is also a natural source of anti-inflammatory steroids and exhibits potent anti-inflammatory effects (90). Extracts of *W. somnifera* have an anti-inflammatory activity in different rheumatological situations (91). The extracts markedly lowered both paw swelling and bony degenerative alterations in rats with arthritis induced by Freund's adjuvant (78). Withaferin A safely and effectively suppressed the arthritic syndrome in a study on arthritic animals. Individuals treated with hydrocortisone showed weight loss, while the animals medicated with withaferin A revealed weight gain (92).

Ashwagandha was reported as a natural antidepressant and anxiolytic agent (78, 93). The root extracts of ashwagandha induce a  $\gamma$ -aminobutyric acid (GABA)-like activity that is responsible for the anti-anxiety effects (94). In addition, *W. somnifera* exhibits a dose-dependent antistress activity in treated mice (90). Ashwagandha roots include steroids that act as exogenous adrenocortical steroids and decrease adrenocorticotropic hormone (ACTH) secretion and, consequently, endogenous steroid production. Therefore, *W. somnifera* is considered a growth promoter, particularly during development (49).

Extracts of *W. somnifera* also presented large dosedependent responses in different parameters such as pulse rate, blood pressure, serum cortisol, creatinine, protein, hemoglobin, and considerably higher responses in mean fasting serum lipid and blood glucose (95). Methanolic extracts of ashwagandha reduced ulcer index, volume of gastric secretion, free acidity, and total acidity in models of gastric ulcer in rats (96). Sitoindosides IX and X, two glycowithanolides from *W. somnifera*, showed a potent antistress action, caused marked mobilization and stimulation of peritoneal macrophages and phagocytosis, and improved the activity of lysosomal enzymes (97).

Withanolides have both antibacterial and antifungal activities (68). The root extract of *W. somnifera* exhibited a significant *in vitro* antibacterial activity against *Raoultella* planticola, Bacillus subtilis, Enterobacter aerogens, Klebsiella pneumoniae, Agrobacterium tumefaciens, and Escherichia coli (98). The minimum inhibitory concentration (MIC) of *W. somnifera* was 0.039 mg mL<sup>-1</sup> against *K. pneumoniae, E. aerogens*, and *A. tumefaciens. W. somnifera* root extracts also demonstrated an effective antifungal activity against *Fusarium* solani (54).

W. somnifera root powder is traditionally used for the treatment of pulmonary tuberculosis and bubonic plague in Garhwal Himalaya (99). In broiler chicks, supplementation of 20% W. somnifera root extract at 20 mL  $L^{-1}$  of water lowered the severity, mortality, and recovery time of E. coli challenge and improved the humoral and cellular immune responses, suggesting the root extract had a protective effect in minimizing the impact of E. coli infection in these birds (100). W. somnifera also alleviated infectious bursal disease virus (IBDV)-induced stress and histological and immunological alterations and reduced IBDV persistence in the host (101). These findings were confirmed by Kumari et al. (98) in a trial with Salmonella-challenged broiler chickens. The Salmonellachallenged chickens supplemented with 0.5% Withania showed less reduction in the body weight (1,800  $\pm$  130.38 g) compared with unsupplemented Salmonella-challenged chickens (1,600  $\pm$  70.71 g), while a significantly higher body weight of 1,980  $\pm$  66.33 g was observed in uninfected Withania-supplemented broilers compared with the control uninfected group.

*W. somnifera* alkaloids display long-standing hypotensive, bradycardic, and respiratory-stimulant activities due to the

autonomic ganglion blocking effect and depressant action on higher cerebral centers (102). Ashwagandha also restored the myocardial antioxidant status and retained membrane integrity by lowering malonyl dialdehyde levels in isoprenaline-induced heart muscle necrosis in mice (103).

The glycowithanolides withaferin A (VII–X), which are found in the roots of ashwagandha, control the growth of nerve cell dendrites, exhibit a GABA mimetic effect during healing of brain tissue, and reverse neurotic atrophy or synaptic loss leading to dementia (104). Ashwagandha root extract also elevates cortical muscarinic acetylcholine receptor capacity, which leads to a cognition-enhancing and memory-enhancing activity in humans and animals (105). Ashwagandha has been considered as a tonic and nootropic agent and accompanied an enhancement in scopolamine-induced memory deficits in mice (104). *W. somnifera* methanolic extracts induce neurite extension, and dendritic atrophy could be avoided by treatment with withanolides (104).

Withaferin A also presented antitumorigenic, anticancer, and antiproliferative effects against different tumor cell lines (106) due to a depression in the expression of nuclear factor-kappa B and suppression of intercellular tumor necrosis factor, as well as potentiation of radiation-induced apoptosis in tumorous cell lines (107, 108). An alcoholic extract of *W. somnifera* had an antitumor and radio-sensitizing activity in Chinese hamster cells and Swiss mice inoculated with Ehrlich ascites carcinoma cells (109, 110). *W. somnifera* extract also reduced leucopenia induced by clophosmide in experimental animals (111).

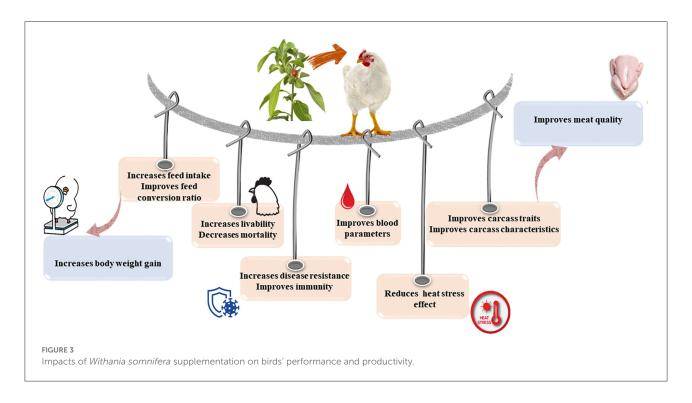
*W. somnifera* exhibits hypoglycemic, diuretic, and hypocholesterolemic effects (112). *W. somnifera* root extracts produce hypoglycemic and hypolipidemic impacts in alloxaninduced diabetic rats (113, 114). These antidiabetic effects may be due to enhanced hepatic metabolism, improvement in insulin synthesis from pancreatic  $\beta$ -cells, or insulin-sparing activity (115).

# Impacts of *W. somnifera* on performance, blood parameters, and carcass quality of birds

The impacts of *W. somnifera* on birds' performance and productivity are summarized in Figure 3 and Table 1.

## Impacts of *W. somnifera* on feed intake, body weight gain, and feed conversion ratio of birds

The inclusion of *Withania* in broiler feed improved feed consumption during the final 3 weeks (fourth to sixth week)



of a trial (117). Sanjyal and Sapkota (130) recorded the average weekly feed consumption of 222, 432, 716, 764, and 798 g, respectively, from the second to the sixth week on a *Withania*-containing ration, with the highest digestibility (P < 0.05) observed in ashwagandha-supplemented chickens. FI was 7.9% higher in *Withania*-supplemented chickens compared with the control birds. Ansari et al. (135) also recorded significantly increased FI (4,580.64 g) in broilers maintained on 1% *W. somnifera* root powder-based ration compared with unsupplemented chickens (3,954.22 g).

However, Shisodiya et al. (118) recorded a reduction in FI in broilers on a 0.5% Withania-based diet compared with the control birds. The effect of Withania feeding on digestibility of the feed was also recorded by Pandey et al. (119) who observed a significantly higher body weight with concurrent significantly reduced FI (3,720.85 g bird<sup>-1</sup>) in broilers on a Withania-based diet as compared to the control birds (3,916 g bird<sup>-1</sup>). The average weekly FI of broiler chickens (kg/bird) from 1 to 6 weeks of age as a result of dietary inclusion of a Withania-based indigenous herbal drug revealed marked (P < 0.05) differences in the weekly feed consumption of broilers and was reported to be 0.230, 0.370, 0.530, 0.760, 0.770, and 0.960 kg, respectively, in the control birds and 0.210, 0.360, 0.510, 0.740, 0.750, and 0.930 kg, respectively, in the treated group (120). However, it was also observed that the level of Withania root powder supplementation at either 1 g or 2 g kg<sup>-1</sup> of feed in the basal diet did not reveal a significant difference in overall FI in broiler chickens (138). The FI of Japanese quails was also improved on a 1% Withania root powder-containing basal diet

(3,536.35 g) compared with the control group (3,154.18 g) (134). Vasanthakumar et al. (132) also recorded significantly increased FI in broilers maintained on 1% *W. somnifera* root powderbased ration compared with unsupplemented control chickens.

Ghosal et al. (97) discussed the general health tonic activity of W. somnifera. The results of various investigations on W. somnifera revealed that it has an anabolic impact and increases liver biosynthesis to raise the body weight in animals and humans (91). Moreover, numerous researchers have reported that medicinal herbs, particularly W. somnifera, could be employed as growth promoters in poultry diets to improve productivity. With supplementation of 0.5% W. somnifera root powder in broiler chicks, Shisodiya et al. (118) reported substantial improvements in growth parameters such as low birth weight (LBW) and weekly BWG. Vasanthakumar et al. (132) also referred to the beneficial effect of ashwagandha in broilers. Furthermore, Ansari et al. (135) examined the comparative efficacy of six medicinal herbs, such as W. somnifera, Nigella sativa, Ipomea digitata, Boerhavia diffusa, Azadirachta indica, and Corylus avellana, on the performance of 210-day-old broiler chickens and recorded the maximum WG in the group supplemented with W. somnifera (1,819g), followed by Nigella sativa (1,805 g) and Azadirachta indica (1,800 g), when plants were supplemented at a rate of 4 g kg<sup>-1</sup> of feed. Herbal drugs, including W. somnifera, Asparagus racemosus, and Mucuna pruriens, improved the body weight of VenCobb-400 broilers (120).

The synergistic effect of three different herbs, namely, ashwagandha, shatavari, and kapikachhu, on production

#### TABLE 1 Withania somnifera effects and application.

Type of herbal extract	Dose	Route of administration	Species	Effect	References
W. somnifera	Extract of <i>W. somnifera</i> 20 g $L^{-1}$ water	Drinking water	Broiler chickens	Improves feed intake and body weight	(116)
Polyherbal formulation including <i>Phyllanthus</i> emblica, Ocimum sanctum, Terminalia chebula, and W. somnifera	One and 2 ml/100 birds/day for 0–42 days	Polyherbal liquid dietary inclusion	Broiler chickens	Improves feed intake at the last 3 weeks of rearing period, optimizes protein and fat content of raw meat, and also maintains sensory quality of meat	(117)
W. somnifera	<i>W. somnifera-</i> based diet (0.5%)	Feed additives	Broiler chickens	Shows lower feed intake and improves growth parameter such as body weights and weekly gain in body weights	(118)
Medicinal plants mix including W. somnifera, Shatavari Asparagus racemosus, and Mucuna pruriens	Herbal drug (2%) along with the basal ration for 42 days	Feed additives	Broiler chickens	Improves body weight, improves the quality of meat, and fetches more economic return	(119)
Withania somnifera, Asparagus racemosus, and Mucuna pruriens	Herbal drug (2%)/kg diet/42 days	Feed additive	Broiler chickens	Shows a significant ( $p < 0.05$ ) difference in weekly feed consumption	(120)
Ashwagandha root powder	Basal diet (0.25%– and 0.5%) for 6 weeks	Feed additives	Broiler chickens	Increases productivity, average weekly body weight gain, feed conversion ratio, and blood biochemical profile	(121)
W. somnifera root extract	<i>W. somnifera</i> root extract (20%) at 20 mL <sup>-1</sup> of water	Drinking water	Broiler chickens	Lowers the pathogenicity, mortality, and recovery time of <i>Escherichia coli</i> challenge. Stimulates the humoral and cellular immunity and shows protective impact on lowering the pathogenicity of <i>Escherichia coli</i>	(100)
Ashwagandha and selenium	Ashwagandha (2.5%) and 0.20 $\rm mg~kg^{-1}$ selenium in the diet	Feed additives	Broiler chickens	Improves growth performance and carcass traits	(122)
W. somnifera	W. somnifera (0, 100, and 200 mg kg $^{-1}$ ) diet	Feed additives	Broiler chickens	Improves the bird productivity, immunity, and meat oxidative stability under oxidative stress status	(123)
Ashwagandha root powder	Ashwagandha root powder (0.25, 0.5, 0.75, and 1%) on feed	Feed additives	Layer chickens	Improves egg production and increase egg mass	(124)
W. somnifera root extract	<i>W. somnifera</i> (2.5 or 5.0%) root extract	Feed additives	Broiler chickens	Did not have any adverse impacts on productivity, immunity, serum biochemical constituents, and hematological index	(125)
W. somnifera root powder	<i>W. somnifera</i> (1%) of the feed	Feed additives	Broiler chickens	Alleviates infectious bursal disease virus-induced stress and histological and immunological alterations. Reduces gumboro virus persistence in the host	(126)
Shatavari and ashwagandha	Shatavari (2.5 g) + 2.5 g ashwagandha powder kg <sup>-1</sup> feed	Feed additives	Broiler chickens	Improves productivity of chickens under cage conditions without having negative impact on feed conversion ratio	(127)
W. somnifera root powder	W. somnifera (0.5, 1, and 2%) root powder	Feed additives	200-day-old chicks	Enhances growth rate, feed consumption, and feed conversion and reduces mortality	(128)

(Continued)

#### TABLE 1 (Continued)

Type of herbal extract	Dose	Route of administration	Species	Effect	References
Shatavari and ashwagandha	Shatavari (2.5 g) + 2.5 g ashwagandha powder/kg feed	Feed additives	Broiler chickens	Increases performance in caged conditions. Improves body weight and feed intake	(129)
Probiotic (Lactobacillus	Feed was fortified with	Feed additive	Broiler chicks	Herbal-treated birds revealed maximum live	(130)
acidophilus) with three herbal	probiotics, dried and			body weight (290 g) during second, third, and	
growth promoters, Amla,	powdered herbs as per the			fifth weeks of the trial and improved growth	
Tulsi, and ashwagandha	requirement per ton of feed			performance, carcass characteristics, and	
				dressing percentage	
W. somnifera extract	W. somnifera extract (20 g)	Feed additives	Broiler chickens	Improves body weight	(131)
Ashwagandha root extract	Root extract (0.15%) of	Feed additives	Broiler chickens	Improves body weight when 0.15% root	(132)
and ashwagandha root	ashwagandha and 0.5%			extract of ashwagandha was used	
powder	ashwagandha root powder				
Withania somnifera root	Ayucee (100 g ton <sup><math>-1</math></sup> of feed)	Polyherbal feed	Broiler chickens	Improves body weight and bird productivity	(133)
powder (Ayucee premix)		premix		under heat stress in the summer season	
Ashwagandha root powder	Ashwagandha root powder	Feed additives	Japanese quails	Improves body weight. Improves feed	(134)
	(1%)			efficiency. Improves the immune status	
W. somnifera root powder	W. somnifera root powder	Feed additives	Broiler chickens	Improves body weight, weekly body weight	(118)
	(0.5%)		under heat stress	gain, and feed conversion ratio	
Nigella sativa, Boerhavia	diet (4 g kg $^{-1}$ )	Feed additives	Broiler chickens	Increases production	(135)
diffusa, W. somnifera, Ipomea					
digitata, Azadirachta indica,					
and Corylus avellana					
Ashwagandha	W. somnifera root ethanolic	Orally	Japanese quails	Improves body weight gain when 100 mg/kg	(136)
	extract (50, 100 mg/kg/day)		under heat stress	ethanolic extract was used	
W. somnifera leaves	W. somnifera leaves 0.75 g	Feed additives	Broiler chickens	Increases body weight in the 4th and 5th	(137)
	kg <sup>-1</sup> leaves/kg diet			week of age	
W. somnifera root powder	W. somnifera 1 and 2 g kg <sup><math>-1</math></sup>	Feed additives	Broiler chickens	Improves significantly body weight. Lowers	(138)
and guduchi stem powder	feed			mortalities. Shows no significant differences	
				in feed conversion ratio	
W. somnifera	Two-fold serial dilutions of	In vitro	In vitro	Shows maximum inhibition of bacterial	(98)
	20% aqueous W. somnifera		antibacterial activity	growth at 1:8 dilution of W. somnifera root	
	root extract		testing against	extract	
			Escherichia coli O78		

performance of broilers was examined by Pandey et al. (119), and they concluded that ashwagandha, shatavari, and kapikachhu powder mixture in the ratio of 2:1:1 when added at a rate of 2% in the poultry ration of the VenCobb-400 broilers resulted in a higher body weight compared with that of the control chicks. The increased productivity of herbs-treated groups was attributed to the immunomodulatory, antioxidant, and antistress effects of *W. somnifera* (128, 139, 140). The feasibility of replacing antibiotic growth promoters with herbal growth promoters was discussed by Sanjyal and Sapkota (130) in a trial performed on 192 VenCobb-400 broilers with antibiotic (chlortetracycline), probiotic (*Lactobacillus acidophilus*), and three herbal (amla, tulsi, and ashwagandha) growth promoters. In this trial, the optimal live body weight (290 g) was observed

in the *Withania*-treated group during the second week of the experiment and was significantly larger compared with the control and other treatments. The *Withania*-supplemented group also showed the maximum WG during the third (194 g) and fifth (412 g) weeks of the trial (130). The positive impact of *W. somnifera* on BWG of birds might be explained by the phytogenic contents of *W. somnifera* increasing the secretion of endogenous enzymes, improving hepatic function, and increasing hepatic protein biosynthesis, which are reflected in an increased BWG of the treated birds.

Rindhe et al. (117) compared the efficacy of *W. somnifera*containing herbal formulation with synthetic ascorbic acid in a 42-day trial on VenCobb-400 broilers and found that the mean live body weight of the *Withania*-supplemented group was significantly (P < 0.01) higher (2,281.67  $\pm$  4.05 g) compared with that of chickens supplemented with ascorbic acid (2,173.33  $\pm$  4.31 g) and control birds (2,000.00  $\pm$  8.35 g). Kumari et al. (98) recorded less reduction in the body weight (1,800  $\pm$  130.38 g) in 0.5% *Withania*-supplemented *Salmonella*-challenged chickens compared with unsupplemented *Salmonella*-challenged chickens (1,600  $\pm$  70.71 g) and a significantly higher body weight of 1,980  $\pm$  66.33 g in uninfected *Withania*-supplemented broilers compared with uninfected control broilers. The body weight of broilers was significantly impacted by supplementation with 20 g *W*. *somnifera* extract L<sup>-1</sup> water when compared with the control chicks (1,736.59  $\pm$  0.44 g vs. 1,452.13  $\pm$  0.89 g, respectively) (98).

Similar impacts on the body weight of broiler chicks following administration of 20 g W. somnifera extract were recorded by Sajjad (131) and Kakar (141). Furthermore, a 0.15% root extract of ashwagandha was significantly (p < 0.05) superior in improving the body weight of broilers as compared to the control and 0.5% ashwagandha root powder-fed chickens  $(2,\!297.11\pm49.8\,g$  vs. 1,947.83  $\pm$  41.39 g vs. 2,214.78  $\pm$  57.41 g, respectively) (132). These results corroborated the data of Singh et al. (85) who also recorded the elevated body weight in ashwagandha-fed chickens. A dose-dependent positive impact of W. somnifera on LBW and BWG in broilers was reported in several studies. A dose-related effect of Withania during the different weeks of a trial was reported in the study of Ahmed et al. (137). In this trial, the body weight of Ross broiler chickens in weeks 4 and 5 of the trial was affected more significantly  $(P \le 0.05)$  by the addition of *W. somnifera* to basal feed compared with the control chickens, and during the period from 3 to 4 weeks of age, chickens that received 0.75 g W. somnifera resulted in a significantly ( $P \le 0.05$ ) higher BWG compared with control and other treated groups, whereas the final body weight and BWG at the final interval (4–5 weeks) were significantly ( $P \leq$ 0.05) increased in 1.5 g Withania-supplemented chickens (137). The improvement in the body weight with age may be due to the impact of W. somnifera in stimulating the thyroid gland directly and/or through the pituitary gland to secrete more thyroid anabolic hormones (137).

Similarly, Joshi et al. (138) proved the anabolic effect of *W*. somnifera with two different doses (T2: 1 g kg<sup>-1</sup> feed and T3: 2 g kg<sup>-1</sup> feed) and noticed a marked (P < 0.05) impact on overall body weight of broilers and chicks maintained on 2 g *Withania*/kg of feed (T3), with a final body weight of 2,199.30  $\pm$  40.20 g compared with 2,138.86  $\pm$  34.5 g (T2) and 2,076.26  $\pm$  22.27 g (T1: control). Average weekly BWGs were higher in *W*. somnifera-fed groups compared with the control at the first and third weeks and overall, for the trial. In addition, the total WG (g) was statistically highest (2,152.98  $\pm$  40.27 g) in the group that received 2 g *Withania*/kg feed. On the contrary, Thange et al. (142) did not observe any impact of various doses of dietary supplementation of *W*. somnifera only improved the body weight in the thermo-comfort zone but also accelerated the body weight in temperature extremes. Furthermore, a polyherbal premix containing *W. somnifera* root powder added to the chicken feed significantly improved the body weight of broilers after a 6-week trial in the summer when the mean temperature–humidity index (84.74 ± 2.51) was greater than the thermo-comfort zone of broilers (133).

Japanese quails also exhibited an improvement in performance with the supplementation of ashwagandha. The addition of 1% ashwagandha root powder significantly (P < 0.05) enhanced the body weight of Japanese quail chicks (134). Similarly, Ahmed et al. (136) reported a significant ( $P \le 0.05$ ) improvement in BWG of quails fed with a 100 mg kg<sup>-1</sup> ethanolic extract of ashwagandha as compared to the control birds.

The FCR (amount of feed intake/unit LWG) ultimately determines the economics of the broiler industry. A significant reduction in FCR was recorded by Shisodiya et al. (118) in broiler chicks when the basal diet was supplemented with 0.5% Withania root powder. Comparison of the effect of Withania and five different herbs, such as Corylus avellana, Boerhavia diffusa, Ipomea digitata, Azadirachta indica, and Nigella sativa, in broilers also revealed a significantly better FCR during most weeks in the birds fed the Withaniaincluded diet (135). Rindhe et al. (117) reported a lower FCR (2.05) in ashwagandha-fed birds compared with ascorbic acid-supplemented and control broilers. A comparative study conducted by Sanjyal and Sapkota (130) in broiler chickens resulted in an improved FCR in a group fed with Withania root powder compared with antibiotic and two other herbs, namely, amla and tulsi.

Srivastava et al. (120) recorded enhanced weekly FCR from the first to the sixth week of age in Withania-treated broilers. The overall FCR (1.74) during all the weeks was statistically very low in broilers reared on 2% herbal formulation containing 50% Withania powder compared with the control birds (2.07) (119). A numerically improved feed conversion efficiency was recorded by Vasanthakumar et al. (132) in broiler chickens reared on 0.15% ashwagandha root extract. However, the graded level of Withania supplementation at 1 g kg<sup>-1</sup> of feed and 2 g kg<sup>-1</sup> of feed did not result in a significant (P > 0.05) difference in FCR in broiler chickens (138). Non-significant differences in FCR were also reported by Thange et al. (142). The improvement in feed efficiency was also observed in Japanese quails (134) with the addition of W. somnifera. 0.5%, 1.0%, and 1.5% Withania root powder feed supplementation (143). The enhanced FCR ( $P \leq$ 0.05) was also reported when quails were supplemented with the ashwagandha root ethanolic extract (100 mg and 200 mg  $kg^{-1}$  feed) or with 2 g  $kg^{-1}$  diet of root powder in contrast to controls (136). A significant increase in FI of  $3,231.27 \pm 0.44$  g was recorded in broiler chicks supplemented with a 20 g extract of W. somnifera  $L^{-1}$  water when compared with the control group  $(2,864.91 \pm 0.89 \text{ g}) (144)$ .

To summarize, the overall improvement in the performance of poultry supplemented with dietary *W. somnifera* could be due to the impact of *W. somnifera* on increasing the level of the anabolic hormones, enhancing endogenous enzyme production, increasing nutrient digestion and absorption, improving liver function, increasing antioxidant capacity, and elevating hepatic protein biosynthesis.

# Impacts of *W. somnifera* on hematological and biochemical blood parameters

The hematinic activity of W. somnifera on broiler chickens was recorded by Kumari et al. (98), who found a significantly higher Hb level, the packed cell volume (PCV), and nonsignificant mean corpuscular volume (MCV) and mean corpuscular hemoglobin concentration (MCHC) values between control and Withania-treated birds. The hematinic activity of W. somnifera root powder is attributed to direct and indirect action on the hematological parameters. A direct positive impact of W. somnifera was noticed on hemopoiesis in broiler chicks via stimulation of stem cell proliferation and improved bone marrow cellularity (49, 144). Also, W. somnifera root powder protected red blood cells from oxidative stress in broiler chickens through its antioxidant effect and improvement in the erythrocytic enzyme activity (133). Daisy (145) in broilers and Bhardwaj et al. (134) in Japanese quails reported significant improvements in total erythrocytic numbers. Less intense anemia was recorded in Salmonella-infected broiler chickens raised on ashwagandha root powder, with the chicks rapidly recovering from Salmonella infection (98). In broilers treated with the extract of *Withania* root powder (10, 20, and 30 g  $L^{-1}$ ), there was no significant difference in Hb levels (116). In contrast, Bhardwaj et al. (134) discovered a considerable increase in Hb content in Japanese quails. The PCV value of broilers treated with Withania extract at 10 and 20 g  $L^{-1}$  was considerably greater compared with that of the equivalent control group chicks (116).

Bhardwaj et al. (134) found a significant and linear rise in PCV in Japanese quails after adding increasing amounts of ashwagandha root powder (0.5, 1.0, and 1.5%) compared with the untreated quails. Marked elevations in phagocytic cell counts (55, 146, 147), along with an increase in phagocytic potential, were reported in avian species supplemented with *W. somnifera* (128). Furthermore, Gautam et al. (62) recorded a marked elevation in numbers of white blood cells of broilers. A higher mean total leukocyte count in chicks supplemented with 20 g L<sup>-1</sup> *Withania* root extract was recorded; however, differences in the levels of monocytes, neutrophils, eosinophils, and lymphocytes in *Withania*-supplemented chicks were not significant when compared with the values found in the control chicks (116). The level of lymphocytes in broilers treated with 1.5% ashwagandha was significantly elevated up to 53.59% with no change in heterophil and monocyte levels (134).

The considerable hypoglycemic effect (12%) of *W. somnifera* root powder observed in human subjects was infrequently confirmed in broilers (112). The blood glucose level in broilers at the end of the sixth week of a trial was unaffected by a herbal preparation including *W. somnifera* root powder supplemented at 2% in basal diet (120). A similar non-significant role of ashwagandha on serum glucose levels was recorded in guinea pigs (148). Furthermore, broilers treated with ashwagandha leaves also showed non-significant alterations in blood glucose levels (137). However, lower plasma glucose (182.18 mg dl<sup>-1</sup>) was reported in broiler chickens treated with *Withania* at 0.01% of diet compared with that of control birds (249.52 mg dl<sup>-1</sup>) (133). The hypoglycemic impact of ashwagandha in broilers was predominantly reported under stress (149).

The elevation in serum protein following administration of Withania is due to the direct anabolic effect of ashwagandha or occurs indirectly through an increase in thyroid hormone level (150). During experimental hyperglycemia, W. somnifera root extract was reported to effectively reverse increased proteolysis and lower protein levels and improve serum albumin and total protein levels, which never strayed from the normal range during the experiment (113). The serum protein regulatory activity of ashwagandha was confirmed by Verma and Gaur (76) in pesticides-intoxicated cockerels, with 20 mg Withania root extract/bird/day producing a marked elevation in serum protein levels in the cockerels. In Salmonella-infected broilers, 0.5% ashwagandha root powder had a strong resistive effect on serum protein and albumin levels, as well as a marked elevation in serum globulin level (98). However, ashwagandha leaves did not confer this protein-modulating role (137). Significant rises in serum total protein and globulin concentrations with numerical elevation in albumin level were observed in broilers raised on W. somnifera root powder (151), and W. somnifera root extract at 20 mg/day/bird for month significantly accelerated serum total protein to 24.42 g/100 mL compared with 15.7 g 100 mL<sup>-1</sup> in control cockerels (150).

The anabolic impact of ashwagandha was more effective under stress in broilers. In addition, a significant recovery from enrofloxacin-induced hypoproteinemia was reported in broilers treated with ashwagandha (152). Reductions in the severity of depression in serum total protein and albumin were recorded in *Salmonella gallinarum*-challenged broilers on ashwagandha supplementation (98). *Withania*-supplemented broiler chickens revealed higher plasma protein and total globulin levels compared with the control birds (133). Locally prepared herbal drugs, including *W. somnifera*, *Mucuna pruriens*, and *Asparagus racemosus*, supplemented at 2% of broiler ration resulted in nonsignificant differences in serum total protein among control and treated birds (120). The total plasma cholesterol at 0.01% ashwagandha of broiler ration was significantly decreased compared with that of untreated control birds (133). Moreover, 2% *W. somnifera* root powder supplementation in layers revealed a 30% reduction in egg cholesterol concentrations and 26% lowering in egg-yolk triglycerides (153). Research in humans and rats verified the hypocholesterolemia and hypolipidemic impact of ashwagandha root powder (112, 113). The addition of 0.5% ashwagandha root powder markedly lowered the concentration of two major negative hepatic health indicator enzymes, namely, serum alanine aminotransferase (ALT) and aspartate aminotransferase (AST), in broilers infected with *Salmonella gallinarum*, while lactate dehydrogenase (LDH) activity remained markedly higher until the end of the experiment (35 days) and a significantly low decline in alkaline phosphatase (ALP) was recorded (98).

The hepatoprotective and cardioprotective activity of ashwagandha is due to the presence of alkaloids, withanolides, and free-radical scavenging characteristics of ashwagandha (60). E. coli-challenged guinea pigs and treated with W. somnifera also revealed a similar decrease in ALT and AST concentrations (148). Supplementation of ashwagandha in pesticides-intoxicated cockerels markedly reduced the toxic impact of the pesticides in terms of lowering ALT and AST concentrations with a concurrent significant appreciation in the activity of ALP related to development (149). The ALT- and AST-reducing effect of roots of W. somnifera was not observed with leaves of ashwagandha in broiler chickens (132). In contrast, a trial on a herbal preparation containing W. somnifera did not significantly impact serum ALT and AST in broiler chickens fed at 2% per kg of ration (120). A calcium-sparing impact of ashwagandha was recorded by Varma et al. (149).

Finally, the positive impact of *W. somnifera* on hematological and biochemical blood parameters could be attributed to the hematinic activity of *W. somnifera* in stimulating stem cell proliferation, improving bone marrow cellularity, elevating antioxidant capacity that delays lipid oxidation, increasing erythrocytic enzyme activity, improving phagocytic activity, elevating white blood cells production, regulating serum proteins, and reducing total plasma cholesterol and its different alkaloids. In addition, the withanolide contents of *W. somnifera* act as free-radical scavengers that mitigate the oxidative stress impacts and show hepatoprotective and cardioprotective effects.

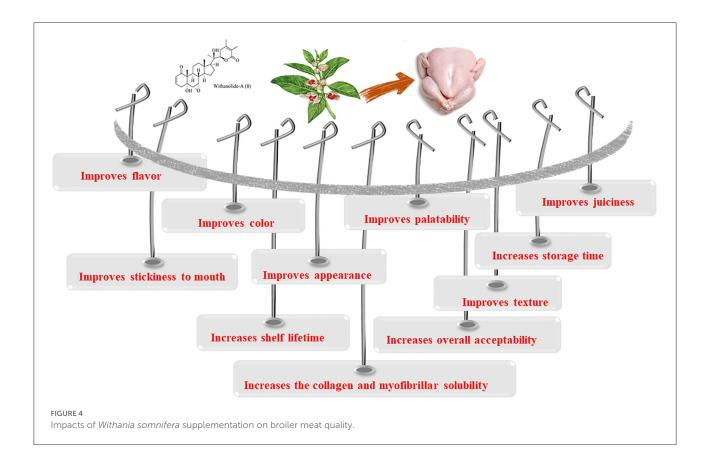
# *W. somnifera* antioxidant potential and its impacts on carcass characteristics and meat quality

Following exposure to acute and chronic heat stress, significant negative impacts on livability, productivity, immunity, and illness susceptibility were observed in poultry (154). Heat stress might contribute to the inferiority of acquired immunity in high-meat-yielding broiler lines. Heat stress lowered both cell-mediated and humoral immunity in birds, explored through evaluation of phagocytic activities and serum antibody titers, respectively (155). Significant amelioration (P < 0.05) in recovery from *Salmonella gallinarum* experimental infection was observed at 28 days post-infection of broilers supplemented with ashwagandha root powder (156).

The usage of different antioxidants in Cobb male broilers revealed a linear increase in serum T3 and T4 under heat stress (157). Furthermore, the use of a herbal preparation at 0.01% in basal feed—containing *W. somnifera* as one of the main ingredients—under thermal stress ( $84.74 \pm 2.51$  temperature– humidity index) significantly accelerated serum total protein and serum globulin in broiler chickens compared with the control birds, while there was non-significant variation in albumin content between treated and control broilers (133).

Ashwagandha protects broilers in terms of lowering mortality due to infection-related stress and promotes early recovery from disease. A ten-fold lower mortality (1.42%), relative to the control (14.28%), was reported by Pandey et al. (119) in broilers supplemented with ashwagandha. Kumari et al. (98) observed a considerable decline (50%) in mortalities of broiler chickens when the birds were supplemented with 0.5% W. somnifera root powder. The antistress and adaptogenic effect of ashwagandha lowered the severity of the infection and facilitated the early recovery of broilers from experimental infection with Salmonella gallinarum. Also, the cumulative mortalities in broilers were reported to be 4.4, 2.2, and 2.2% in control, 0.1%, and 0.2% ashwagandha-fed broilers, respectively (138). Similar results were recorded in mice treated with W. somnifera during experimental salmonellosis, indicating that supplementation with W. somnifera might have a promising impact in various species (61, 120).

Sanjyal and Sapkota (130) reported a higher dressing percentage in Withania-raised broilers (78%) as compared to the control birds (76%). A similar finding was reported by Ahmed et al. (137) who showed a non-significant elevation in dressing percentage in birds supplemented with 1.5 g ashwagandha leaves (76.41%) when compared with the control birds (75.23%). The leg weight of control (23.46%) and ashwagandha-fed broilers (22.20%) was also not significantly different (130). Congruent with this, non-significant differences in breast (40.18 and 37.04%) and thighs cut percent (25.90 and 27.60%) were reported in treated and control broilers (137). Conversely, Rindhe et al. (117) recorded a positive impact of a polyherbal antistress and antioxidant preparation containing W. somnifera, Ocimum sanctum, Terminalia chebula, and Phyllanthus emblica in increasing the carcass yield, dressing percentage, and filet, tender, and giblet yields. In the supplemented group, carcass yield was improved by 29.64%, dressing percentage by 0.83%, filet yield by 23.2%, tender yield by 12.88%, and giblet yield by 10.8%.

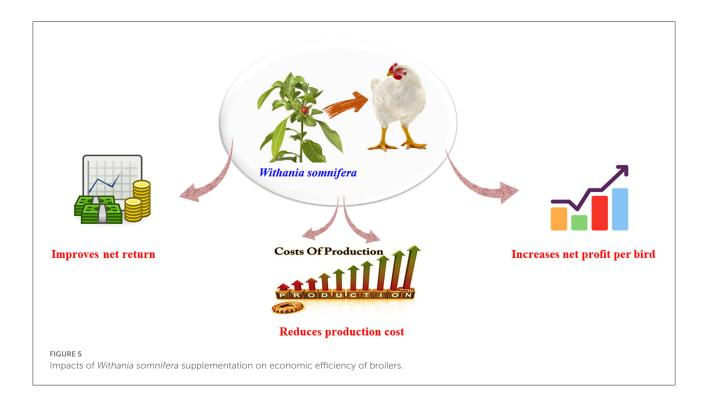


Similar findings of higher dressing percentage, breast weight, and leg weight were reported in groups fed with 10 ml plant extract (62.3%) when compared with control (51.11%) (158). The weight of liver in 1% ashwagandha and 0.15% ashwagandha extract (2.50)-supplemented broiler groups showed non-significant increases in the examined measures compared with the control chickens (132). Also, Sanjyal and Sapkota (130) found statistically similar percentage relative weights of liver, heart, and gizzard in broilers raised with W. somnifera. Vasanthakumar et al. (132) recorded a non-significant alteration in intestinal length of carcasses of broilers supplemented with ashwagandha as compared to the control birds; the observed intestinal lengths were 183.75, 213.50, and 221.33 cm in birds fed with control, ashwagandha root powder at 1% of feed, and ashwagandha root extract at 0.15% of feed, respectively.

The impact of W. somnifera on broiler meat quality is represented in Figure 4. The addition of ashwagandha to the basal feed of broilers significantly affects the sensory qualities of broiler meat. Meat from the broilers fed herbal feed additive containing W. somnifera was reported to be superior to the control with respect to all attributes, including flavor (6.72 and 5.90 for supplemented and control groups, respectively), appearance (7.32 and 6.5), tenderness (7.13 and 6.14), juiciness (7.30 and 7.01), stickiness to mouth (7.24 and 6.11), and overall acceptability (7.5 and 6.03) (119).

Another sensory evaluation of broiler meat revealed significant increases in organoleptic traits of broiler meat, i.e., appearance (6.10 and 6.48 for control and treated groups, respectively), odor (5.8 and 6.81), color (6 and 6.81), flavor (5.66 and 6.5), juiciness (6.1 and 6.83), texture (6 and 6.8), and overall palatability (6 and 6.6), in groups treated with plant products AV/LAP/19 including ashwagandha, compared with the control group (117). Improved tenderness with palatability was attributed to increases in collagen and myofibrillar solubility of meat due to AV/LAP/19 supplementation (117). The oxidative stability of broiler meat expressed in terms of thiobarbiturate acid (TBA) level displayed significantly lower values in the AV/LAP/19treated group at the end of the 15th, 30th, 45th, and 60th storage days (0.33, 0.35, 0.42, and 0.54 mg malonaldehyde/kg, respectively) in comparison with those of the control group (0.31, 0.39, 0.50, 0.60, and 0.66 mg malonaldehyde/kg, respectively) (117).

In addition, a reduced level of tyrosine in broiler meat, which is indicative of less proteolysis, was recorded upon



supplementation of AV/LAP/19 plant product. Thus, the reduced TBA and tyrosine level of broiler meat reported in the AV/LAP/19-treated group was found to improve the shelf life of frozen raw meat (117). Inclusion of the *W. somnifera* at 100 or 200 mg/kg in the diet of the broilers negated the negative impacts of oxidized oil by reducing the MDA content in thigh meat and increasing the activity of antioxidant enzymes, thereby improving the performance, immune reaction, and meat oxidative stability of broilers exposed to oxidative stress (53, 159).

# *W. somnifera* immune modulation features

Manoharan et al. (53) reported an elevated antibody titer following consumption of *W. somnifera* extract in various avian models. *W. somnifera* extract at 10, 20, and 30 g L<sup>-1</sup> effectively improved the antibody titer against infectious bursal disease (IBD) (116). The immunoglobulin concentrations were higher in 1.5% ashwagandha-fed Japanese quail compared with the control birds (134). The immune status of broilers as expressed by antibody titer values (log<sub>2</sub>) was enhanced in 1% ashwagandha root powder-treated (7.3) and 0.15% ashwagandha extract-treated (7.0) groups as compared to the control birds (6.6) (132). In addition, 1% ashwagandha root powder-raised broilers exhibited better immunity compared with the control birds (139), and humoral immunity of broilers was improved with ashwagandha root powder supplementation (159). In broiler during summer stress, total immunoglobulin was elevated following 0.01% *W. somnifera* supplementation (3.83) as compared to the control (2.79) (133). Okonkwo et al. (160) concluded that a high antibody titer could be obtained in broiler groups raised on herbal preparations including ashwagandha.

# Impact of *W. somnifera* on broiler economics

The impact of *W. somnifera* addition on economic efficiency of broilers is expressed in Figure 5.

Pedhavi et al. (161) reported a better net return upon treatment with a 20% root extract of *W. somnifera* in broilers. The improved net return was also reported by Javed et al. (158) following combined treatment with *W. somnifera* and *Berberis lycium* compared with their individual outcomes, which could be attributed to efficient feed utilization by the broiler chickens at 10% extract of the tested herbs. Ansari et al. (135) performed economic evaluation and showed a maximum profit per bird in *W. somnifera* root powder-raised broiler chickens (Rs. 21.44) compared with broilers fed with *Nigella sativa* (Rs. 20.60), *Azadirachta indica* (Rs. 20.38), or control birds.

In another study, net return was highest in the ashwagandha-treated group (Rs. 48.48), followed by synthetic

growth promoters (Rs. 47.92) and then control birds (Rs. 47.34) (118). Mane et al. (162) also noted a higher net profit per bird in broilers fed with ashwagandha. In contrast, Kale et al. (163) reported less net profit per bird fed with ashwagandha (Rs. 15.60) compared with the control (Rs. 16.55); however, gross return was significantly higher in 0.25% ashwagandha-treated broiler chickens (Rs. 110.10) compared with the control group (Rs. 107.58). A higher cost of production observed for probiotic-supplemented (Rs. 141.8) and ashwagandha-supplemented (Rs. 134.7) groups as compared to the control group (Rs. 128.3) was due to the extra cost incurred on the usage of ashwagandha root powder and probiotics (130).

### Conclusion

Withania somnifera is rich in valuable active components such as alkaloids and withanolides that act as free-radical scavengers, increase antioxidant capacity, stimulate the secretion of endogenous digestive enzymes, increase nutrient digestibility, improve blood parameters, enhance immunity, mitigate the negative impacts of stress, and alleviate the impact of diseases. Therefore, incorporation of *W. somnifera*, especially at a level of 2.5 g kg<sup>-1</sup> feed in poultry ration or 20 ml l<sup>-1</sup> in the drinking water, improves the livability, productivity, carcass traits, meat quality, disease resistance, blood parameters, and immunological status of the treated bird. Further, investigations should be adopted to determine the mechanism of action of potential active components of *W. somnifera* extracts and suggest the ideal dose and application method of these ingredients to obtain maximum beneficial effects.

## References

1. Abd El-Hack ME, El-Saadony MT, Salem HM, El-Tahan AM, Soliman MM, Youssef GB, et al. Alternatives to antibiotics for organic poultry production: types, modes of action and impacts on bird's health and production. *Poult Sci.* (2022) 101:101696. doi: 10.1016/j.psj.2022.101696

2. El-Saadony MT, Salem HM, El-Tahan AM, Abd El-Mageed TA, Soliman SM, Khafaga AF, et al. The control of poultry salmonellosis using organic agents: an updated overview. *Poult Sci.* (2022) 101:101716. doi: 10.1016/j.psj.2022. 101716

3. Armstrong DG. Gut-active growth promoters. In: Buttery PJ, Hayanas NB, Lindsay DB, editors. *Control and Manipulation of Animal Growth*. London: Butterworth-Heinemann (1986). p. 357–424.

4. Feltwell R, Fox S. Practical Poultry Feeding. London: Faber (1978) 302p.

5. Abd El-Hack ME, El-Saadony MT, Elbestawy AR, Gado AR, Nader MM, Saad AM, et al. Hot red pepper powder as a safe alternative to antibiotics in organic poultry feed: an updated overview. *Poult Sci.* (2022) 101:101684. doi: 10.1016/j.psj.2021.101684

6. Humphrey BD, Huang N, Klasing KC. Rice expressing lactoferrin and lysozyme has antibiotic-like properties when fed to chicks. *J Nutr.* (2002) 132:1214–8. doi: 10.1093/jn/132.6.1214

### Author contributions

All authors contributed equally to this review and have read and agreed to the published version of the manuscript.

### Acknowledgments

KE-T thanks the library at Murdoch University, Australia for the valuable online resources and comprehensive databases. The authors would like also to thank the Fundação de Amparo à Pesquisa do Estado do Rio de Janeiro (FAPERJ) Brazil— Grant Number (E-26/200.891/2021), and the Conselho Nacional de Desenvolvimento Científico e Tecnológico (CNPq)—Grant Number (313119/2020-1) for the financial support.

## **Conflict of interest**

The authors declare that the research was conducted in the absence of any commercial or financial relationships that could be construed as a potential conflict of interest.

## Publisher's note

All claims expressed in this article are solely those of the authors and do not necessarily represent those of their affiliated organizations, or those of the publisher, the editors and the reviewers. Any product that may be evaluated in this article, or claim that may be made by its manufacturer, is not guaranteed or endorsed by the publisher.

7. Botsoglou NA, Christaki E, Florou-Paneri P, Giannenas I, Papageorgiou G, Spais AB. The effect of a mixture of herbal essential oils or A-Tocopheryl acetate on performance parameters and oxidation of body lipid in broilers. *S Afr J Anim Sci.* (2004) 34:52–61. doi: 10.4314/sajas.v34i1.4039

8. Alagawany M, Elnesr SS, Farag MR, El-Naggar K, Taha AE, Khafaga AF, et al. Betaine and related compounds: chemistry, metabolism and role in mitigating heat stress in poultry. *J. Therm Biol.* (2021) 104:103168. doi: 10.1016/j.jtherbio.2021.103168

9. Abou-Kassem DE, Mahrose KM, El-Samahy RA, Shafi ME, El-Saadony MT, Abd El-Hack ME, et al. Influences of dietary herbal blend and feed restriction on growth, carcass characteristics and gut microbiota of growing rabbits. *Ital J Anim Sci.* (2021) 20:896–910. doi: 10.1080/1828051X.2021.1926348

10. Saad AM, Mohamed AS, El-Saadony MT, Sitohy MZ. Palatable functional cucumber juices supplemented with polyphenols-rich herbal extracts. *LWT Food Sci Technol.* (2021) 148:111668. doi: 10.1016/j.lwt.2021.111668

11. El-Saadony MT, Saad AM, Elakkad HA, El-Tahan AM, Alshahrani OA, Alshilawi MS, et al. Flavoring and extending the shelf life of cucumber juice with aroma compounds-rich herbal extracts at  $4^\circ$ C through controlling chemical and microbial fluctuations. *Saudi J Biol Sci.* (2021) 29:346–54. doi: 10.1016/j.sjbs.2021.08.092

12. Abd El-Hack ME, El-Saadony MT, Shafi ME, Qattan SY, Batiha GE, Khafaga AF, et al. Probiotics in poultry feed: a comprehensive review. *J Anim Physiol Anim Nutr.* (2020) 104:1835–50. doi: 10.1111/jpn.13454

13. Abd El-Hack ME, Alaidaroos BA, Farsi RM, Abou-Kassem DE, El-Saadony MT, Saad AM, et al. Impacts of supplementing broiler diets with biological curcumin, zinc nanoparticles and *Bacillus licheniformis* on growth, carcass traits, blood indices, meat quality and cecal microbial load. *Animals*. (2021) 11:1878. doi: 10.3390/ani11071878

14. Alagawany M, Madkour M, El-Saadony MT, Reda FM. *Paenibacillus polymyxa* (Lm31) as a new feed additive: antioxidant and antimicrobial activity and its effects on growth, blood biochemistry, and intestinal bacterial populations of growing Japanese quail. *Anim Feed Sci. Tech.* (2021) 276:114920. doi: 10.1016/j.anifeedsci.2021.114920

15. El-Saadony MT, Alagawany M, Patra AK, Kar I, Tiwari R, Dawood MA, et al. The functionality of probiotics in aquaculture: an overview. *Fish Shellfish Immunol.* (2021) 117:36–52. doi: 10.1016/j.fsi.2021.07.007

16. Abd El-Hack ME, El-Saadony MT, Shafi ME, Alshahrani OA, Saghir SA, Al-Wajeeh AS, et al. Prebiotics can restrict *Salmonella* populations in poultry: a review. *Anim Biotech.* (2021) 19:1–10. doi: 10.1080/10495398.2021.1883637

17. Yaqoob M, Abd El-Hack M, Hassan F, El-Saadony M, Khafaga A, Batiha G, et al. The potential mechanistic insights and future implications for the effect of prebiotics on poultry performance, gut microbiome, and intestinal morphology. *Poult Sci.* (2021) 100:101143. doi: 10.1016/j.psj.2021.101143

18. Abdelnour S, El-Saadony M, Saghir S, Abd El-Hack M, Al-Shargi O, Al-Gabri N, et al. Mitigating negative impacts of heat stress in growing rabbits via dietary prodigiosin supplementation. *Livest Sci.* (2020) 240:104220. doi: 10.1016/j.livsci.2020.104220

19. Abdelnour SA, Swelum AA, Salama A, Al-Ghadi MQ, Qattan SY, Abd El-Hack ME, et al. The beneficial impacts of dietary phycocyanin supplementation on growing rabbits under high ambient temperature. *Ital J Anim Sci.* (2020) 19:1046–56. doi: 10.1080/1828051X.2020.1815598

20. Abdel-Moneim A-ME, El-Saadony MT, Shehata AM, Saad AM, Aldhumri SA, Ouda SM, et al. Antioxidant and antimicrobial activities of *Spirulina platensis* extracts and biogenic selenium nanoparticles against selected pathogenic bacteria and fungi. *Saudi J Biol Sci.* (2021) 29:1197–209. doi: 10.1016/j.sjbs.2021. 09.046

21. Swelum AA, Elbestawy AR, El-Saadony MT, Hussein EO, Alhotan R, Suliman GM, et al. Ways to minimize bacterial infections, with special reference to *Escherichia coli*, to cope with the first-week mortality in chicks: an updated overview. *Poult Sci.* (2021) 100:101039. doi: 10.1016/j.psj.2021.101039

22. Reda F, El-Saadony M, El-Rayes T, Farahat M, Attia G, Alagawany M. Dietary effect of licorice (*Glycyrrhiza glabra*) on quail performance, carcass, blood metabolites and intestinal microbiota. *Poult Sci.* (2021) 100:101266. doi: 10.1016/j.psj.2021.101266

23. El-Saadony MT, Abd El-Hack ME, Swelum AA, Al-Sultan SI, El-Ghareeb WR, Hussein EO, et al. Enhancing quality and safety of raw buffalo meat using the bioactive peptides of pea and red kidney bean under refrigeration conditions. *Ital J Anim Sci.* (2021) 20:762–76. doi: 10.1080/1828051X.2021.1926346

24. El-Saadony MT, Khalil OS, Osman A, Alshilawi MS, Taha AE, Aboelenin SM, et al. Bioactive peptides supplemented raw buffalo milk: biological activity, shelf life and quality properties during cold preservation. *Saudi J Biol Sci.* (2021) 28:4581–91. doi: 10.1016/j.sjbs.2021.04.065

25. Saad AM, Sitohy MZ, Ahmed AI, Rabie NA, Amin SA, Aboelenin SM, et al. Biochemical and functional characterization of kidney bean protein alcalasehydrolysates and their preservative action on stored chicken meat. *Molecules*. (2021) 26:4690. doi: 10.3390/molecules26154690

26. El-Tarabily KA, El-Saadony MT, Alagawany M, Arif M, Batiha GE, Khafaga AF, et al. Using essential oils to overcome bacterial biofilm formation and their antimicrobial resistance. *Saudi J Biol Sci.* (2021) 28:5145–56. doi: 10.1016/j.sjbs.2021.05.033

27. Abd El-Hack ME, El-Saadony MT, Saad AM, Salem HM, Ashry NM, Ghanima MMA, et al. Essential oils and their nanoemulsions as green alternatives to antibiotics in poultry nutrition: a comprehensive review. *Poult Sci.* (2021) 101:101584. doi: 10.1016/j.psj.2021.101584

28. Alagawany M, El-Saadony M, Elnesr S, Farahat M, Attia G, Madkour M, et al. Use of lemongrass essential oil as a feed additive in quail's nutrition: its effect on growth, carcass, blood biochemistry, antioxidant and immunological indices, digestive enzymes and intestinal microbiota. *Poult Sci.* (2021) 100:101172. doi: 10.1016/j.psj.2021.101172

29. Abou-Kassem DE, El-Abasy MM, Al-Harbi MS, Abol-Ela S, Salem HM, El-Tahan AM, et al. Influences of total sulfur amino acids and photoperiod on growth, carcass traits, blood parameters, meat quality and cecal microbial load of broilers. *Saudi J Biol Sci.* (2021) 29:1683–93. doi: 10.1016/j.sjbs.2021.10.063 30. El-Saadony MT, Zabermawi NM, Zabermawi NM, Burollus MA, Shafi ME, Alagawany M, et al. Nutritional aspects and health benefits of bioactive plant compounds against infectious diseases: a review. *Food Rev Int.* (2021) 37:1–23. doi: 10.1080/87559129.2021.1944183

31. Abd El-Hack ME, El-Saadony MT, Swelum AA, Arif M, Abo Ghanima MM, Shukry M, et al. Curcumin, the active substance of turmeric: its effects on health and ways to improve its bioavailability. *J Sci Food Agric.* (2021) 101:5747–62. doi: 10.1002/jsfa.11372

32. El-Shall NA, Abd El-Hack ME, Albaqami NM, Khafaga AF, Taha AE, Swelum AA, et al. Phytochemical control of poultry coccidiosis: a review. *Poult Sci.* (2022) 101:101542. doi: 10.1016/j.psj.2021.101542

33. Abd El-Hack ME, El-Saadony MT, Elbestawy AR, El-Shall NA, Saad AM, Salem HM, et al. Necrotic enteritis in broiler chickens: disease characteristics and prevention using organic antibiotic alternatives - a comprehensive review. *Poult Sci.* (2022) 101:101590. doi: 10.1016/j.psj.2021.101590

34. Abd El-Hack ME, El-Saadony MT, Shehata AM, Arif M, Paswan VK, Batiha GE-S, et al. Approaches to prevent and control *Campylobacter* spp. colonization in broiler chickens: a review. *Environ Sci Pollut Res.* (2021) 28:4989–5004. doi: 10.1007/s11356-020-11747-3

35. Saad AM, El-Saadony MT, Mohamed AS, Ahmed AJ, Sitohy MZ. Impact of cucumber pomace fortification on the nutritional, sensorial and technological quality of soft wheat flour-based noodless. *Int J Food Sci Technol.* (2021) 56:3255–68. doi: 10.1111/ijfs.14970

36. Reda FM, El-Saadony MT, El-Rayes TK, Attia AI, El-Sayed SA, Ahmed SY, et al. Use of biological nano zinc as a feed additive in quail nutrition: biosynthesis, antimicrobial activity and its effect on growth, feed utilisation, blood metabolites and intestinal microbiota. *Ital J Anim Sci.* (2021) 20:324–35. doi: 10.1080/1828051X.2021.1886001

37. El-Saadony MT, Saad AM, Najjar AA, Alzahrani SO, Alkhatib FM, Shafi ME, et al. The use of biological selenium nanoparticles to suppress *Triticum aestivum* L. crown and root rot diseases induced by *Fusarium* species and improve yield under drought and heat stress. *Saudi J Biol Sci.* (2021) 28:4461–71. doi: 10.1016/j.sjbs.2021.04.043

38. El-Saadony MT, Saad AM, Taha TF, Najjar AA, Zabermawi NM, Nader MM, et al. Selenium nanoparticles from *Lactobacillus paracasei* HM1 capable of antagonizing animal pathogenic fungi as a new source from human breast milk. *Saudi J Biol Sci.* (2021) 28:6782–94. doi: 10.1016/j.sjbs.2021.07.059

39. El-Saadony MT, Alkhatib FM, Alzahrani SO, Shafi ME, Abdel-Hamid SE, Taha TF, et al. Impact of mycogenic zinc nanoparticles on performance, behavior, immune response, and microbial load in *Oreochromis niloticus*. *Saudi J Biol Sci.* (2021) 28:4592–604. doi: 10.1016/j.sjbs.2021.04.066

40. El-Saadony MT, Sitohy MZ, Ramadan MF, Saad AM. Green nanotechnology for preserving and enriching yogurt with biologically available Iron (II). *Innov Food Sci Emerg Technol.* (2021) 69:102645. doi: 10.1016/j.ifset.2021.102645

41. Saad AM, El-Saadony MT, El-Tahan AM, Sayed S, Moustafa MA, Taha AE, et al. Polyphenolic extracts from pomegranate and watermelon wastes as substrate to fabricate sustainable silver nanoparticles with larvicidal effect against *Spodoptera littoralis*. *Saudi I Biol Sci.* (2021) 28:5674–5683. doi: 10.1016/j.sibs.2021.06.011

42. Makkar H, Francis G, Becker K. Bioactivity of phytochemicals in some lesser-known plants and their effects and potential applications in livestock and aquaculture production systems. *Animal.* (2007) 1:1371–91. doi: 10.1017/S1751731107000298

43. Nnabugwu C. Evaluation of the feed preservative potentials of Ocimum gratissimum L. Scent leaf). (2010). Owerri: B.Sc. Project. Dept. of Animal Sci. and Tech. Federal University of Technology.

44. Owen J. Introduction of alternative antibiotic growth promoters (AAGPS) in Animal production in Nigeria: a review. In: *Proceedings of the 36th Conference Nigerian Society for Animal Production; 2011 Mar 3-16; Nigeria* (2011).

45. Devegowda G. Herbal medicines, an untapped treasure in poultry production. In: Proceedings of the 20<sup>th</sup> World Poultrt Congress; New Delhi (1996).

46. Arif M, Baty RS, Althubaiti EH, Ijaz MT, Fayyaz M, Shafi ME, et al. The impact of betaine supplementation in quail diet on growth performance, blood chemistry, and carcass traits. *Saudi J Biol Sci.* (2022) 29:1604–10. doi: 10.1016/j.sjbs.2021.11.002

47. Deeb N, Cahaner A. Genotype-by-environment interaction with broiler genotypes differing in growth rate. 3. Growth rate and water consumption of broiler progeny from weight-selected versus nonselected parents under normal and high ambient temperatures. *Poult Sci.* (2002) 81:293–301. doi: 10.1093/ps/81.3.293

48. Odoemelam VU, Nwaogu KO, Ukachukwu SN, Esonu BO, Okoli IC, Etuk EB, et al. Carcass and organoleptic assessment of broiler fed *Ocimum gratissimum* supplemented diets. In: *Proceedings of the 38th Conference of the Nigerian Society of Animal Production; 2013 Mar 17-20; Port Harcourt, Nigeria.* 

49. Mishra LC, Singh BB, Dagenais S. Scientific basis for the therapeutic use of Withania somnifera (ashwagandha): a review. Altern Med Rev. (2000) 5:334-46.

50. Singh B, Saxena AK, Chandan BK, Gupta DK, Bhutani KK, Anand KK. Adaptogenic activity of a novel, withanolide-free aqueous fraction from the roots of *Withania somnifera* Dun. *Phytother Res.* (2001) 15:311–8. doi: 10.1002/ptr.858

51. Sangwan RS, Chaurasiya ND, Misra LN, Lal P, Uniyal GC, Sharma R, et al. Phytochemical variability in commercial herbal products and preparations of *Withania somnifera* (ashwagandha). *Curr Sci.* (2004) 86:461–5.

52. Singh P, Sharma YK. Withania somnifera (ashwagandha): a wonder herb with multiple medicinal properties. Asian J Pharm Pharm. (2018) 4:123-30. doi: 10.31024/ajpp.2018.4.2.5

53. Manoharan S, Ramesh S, Parthiban M, Koteeswaran A, Chandran NDJ, Reddy MR. Effect of a poly herbal ingredient on day old chick quality by feeding in parent flocks. *Int J Poult Sci.* (2004) 3:773–8. doi: 10.3923/ijps.2004.773.778

54. Punetha H, Singh S, Gaur AK. Antifungal and antibacterial activities of crude withanolides extract from the roots of *Withania somnifera* (L.) Dunal (Ashwagandha). *Environ Conserv J.* (2010) 11:65–9.

55. Malik F, Singh J, Khajuria A, Suri KA, Satti NK, Singh S, et al. A standardized root extract of *Withania somnifera* and its major constituent withanolide-A elicit humoral and cell-mediated immune responses by up regulation of Th1-dominant polarization in BALB/c mice. *Life Sci.* (2007) 80:1525–38. doi: 10.1016/j.lfs.2007.01.029

56. Sharma A, Deo AD, Riteshkumar ST, Chanu TI, Das A. Effect of *Withania somnifera* (L. Dunal) root as a feed additive on immunological parameters and disease resistance to *Aeromonas hydrophila* in *Labeo Rohita* (Hamilton) fingerlings. *Fish shellfish Immunol.* (2010) 29:508–12. doi: 10.1016/j.fsi.2010.05.005

57. Agarwal R, Diwanay S, Patki P, Patwardhan B. Studies on immunomodulatory activity of *Withania somnifera* (ashwagandha) extracts in experimental immune inflammation. *J Ethnopharmacol.* (1999) 67:27–35. doi: 10.1016/S0378-8741(99)00065-3

58. Gautam M, Diwanay S, Gairola S, Shinde Y, Jadhav S, Patwardhan B. Immune response modulation to Dpt vaccine by aqueous extract of *Withania somnifera* in experimental system. *Int Immunopharmacol.* (2004) 4:841–9. doi: 10.1016/j.intimp.2004.03.005

59. Kaur P, Sharma M, Mathur S, Tiwari M, Divekar HM, Kumar R, et al. Effect of 1-Oxo-5 B, 6 B-Epoxy-Witha-2-Ene-27-Ethoxy-Olide isolated from the roots of *Withania somnifera* on stress indices in wistar rats. *J Altern Complement Med.* (2003) 9:897–907. doi: 10.1089/107555303771952244

60. Harikrishnan B, Subramanian P, Subash S. Effect of *Withania somnifera* root powder on the levels of circulatory lipid peroxidation and liver marker enzymes in chronic hyperammonemia. *EJ Chem.* (2008) 5:872–7. doi: 10.1155/2008/589394

61. Owais M, Sharad K, Shehbaz A, Saleemuddin M. Antibacterial efficacy of Withania Somnifera (ashwagandha) an indigenous medicinal plant against experimental murine salmonellosis. *Phytomedicine*. (2005) 12:229–35. doi: 10.1016/j.phymed.2003.07.012

62. Gautam M, Diwanay S, Gairola S, Shinde Y, Patki P, Patwardhan B. Immunoadjuvant potential of asparagus racemosus aqueous extract in experimental system. *J Ethnopharmacol.* (2004) 91:251–5. doi: 10.1016/j.jep.2003.12.023

63. Senthilnathan P, Padmavathi R, Banu SM, Sakthisekaran D. Enhancement of antitumor effect of paclitaxel in combination with immunomodulatory *Withania Somnifera* on benzo (a) pyrene induced experimental lung cancer. *Chem Biol Interact.* (2006) 159:180–5. doi: 10.1016/j.cbi.2005.11.003

64. Prakash J, Gupta S, Kochupillai V, Singh N, Gupta Y, Joshi S. Chemopreventive activity of Withania somnifera in experimentally induced fibrosarcoma tumours in Swiss albino mice. *Phytother Res.* (2001) 15:240-4. doi: 10.1002/ptr.779

65. Dharma M, Tomar S. Role of pro-biotic in improving feed efficiency in poultry. *Indian J Indig Med.* (2007) 11:72.

66. Bano A, Sharma N, Dhaliwal HS, Sharma V. A systematic and comprehensive review on *Withania Somnifera* (L.) dunal-an Indian ginseng. *J Pharm Res Int.* (2015) 7:63–75. doi: 10.9734/BJPR/2015/17102

67. Hepper FN. Old world *Withania* (Solanaceae): a taxonomic review and key to the species. In: Hawkes JG, Lester RN, Nee M, Estrada E, editors. *Solanaceae III: Taxonomy, Chemistry, Evolution*. London: Royal Botanic Gardens, Kew (1991). p. 211–27.

68. Singh S, Kumar S. Withania somnifera: The Indian Ginseng Ashwagandha. Lucknow: Central Institute of Medicinal and Aromatic Plants (1998).

69. Ravindra S. *Agro-Techniques of Medicinal Plants*. New Delhi: Daya Publishing House (2004). p. 31–3.

70. Panwar J, Tarafdar J. Distribution of three endangered medicinal plant species and their colonization with arbuscular mycorrhizal fungi. *J Arid Environ.* (2006) 65:337–50. doi: 10.1016/j.jaridenv.2005.07.008

71. Dhanani T, Shah S, Gajbhiye NA, Kumar S. Effect of extraction methods on yield, phytochemical constituents and antioxidant activity of *Withania somnifera*. *Arab J Chem.* (2017) 10:S1193–9. doi: 10.1016/j.arabjc.2013.02.015

72. Bandyopadhyay M, Jha S, Tepfer D. Changes in morphological phenotypes and withanolide composition of Ri-transformed roots of *Withania Somnifera*. *Plant Cell Rep*. (2007) 26:599–609. doi: 10.1007/s00299-006-0260-0

73. Arshad Jamal S, Iqbal Choudhary M, Asif E. Two withanolides from Withania somnifera. Phytochemistry. (1991) 30:3824-6. doi: 10.1016/0031-9422(91)80125-K

74. Kuroyanagi M, Shibata K, Umehara K. Cell differentiation inducing steroids from *Withania Somnifera* L. (Dun.). *Chem Pharm Bull.* (1999) 47:1646–9. doi: 10.1248/cpb.47.1646

75. Glotter E. Withanolides and related ergostane-type steroids. *Nat Prod Rep.* (1991) 8:415–40. doi: 10.1039/np9910800415

76. Verma K, Gaur A. Protein and alkaloid profiling from seeds and root of Indian ginseng (*Withania somnifera* Dunal). Agric Sci Digest. (2011) 31:51–3.

77. Mirjalili MH, Moyano E, Bonfill M, Cusido RM, Palazón J. Steroidal lactones from *Withania somnifera*, an ancient plant for novel medicine. *Molecules*. (2009) 14:2373–93. doi: 10.3390/molecules14072373

78. Saggam A, Limgaokar K, Borse S, Chavan-Gautam P, Dixit S, Tillu G, et al. *Withania somnifera* (L.) Dunal: opportunity for clinical repurposing in Covid-19 management. *Front Pharmacol.* (2021) 12:623795. doi: 10.3389/fphar.2021.623795

79. Williamson EM. *Major Herbs of Ayurveda*. Edimburgh, New York: Churchill Livingstone (2002). 361p.

80. Prasathkumar M, Anisha, S, Dhrisya, C, Becky, R, Sadhasivam, S. Therapeutic and pharmacological efficacy of selective Indian medicinal plants-a review. *Phytomed Plus.* (2021) 1:100029. doi: 10.1016/j.phyplu.2021.100029

81. Marderosion A. The Review of Natural Products, Facts and Comparisons. Michigan USA: Lippincott Williams & Wilkins (2001). 2052 pp.

82. Hassanin AA, Saad AM, Bardisi EA, Salama A, Sitohy MZ. Transfer of anthocyanin accumulating *Delila* and *Rosea1* genes from the transgenic tomato micro-tom cultivar to moneymaker cultivar by conventional breeding. *J Agric Food Chem.* (2020) 68:10741–9. doi: 10.1021/acs.jafc.0c03307

83. Dhuley JN. Effect of ashwagandha on lipid peroxidation in stress-induced animals. J Ethnopharmacol. (1998) 60:173-8. doi: 10.1016/S0378-8741(97)00151-7

84. Bone K. Clinical Applications of Ayurvedic and Chinese herbs, Monographs for the Western Herbal Practitioner. Australia: Phytotherapy Press (1996). p.137–41.

85. Singh G, Sharma P, Dudhe R, Singh S. Biological activities of Withania somnifera. Ann Biol Res. (2010) 1:56-63.

86. Bharavi K, Reddy AG, Rao G, Reddy AR, Rao SR. Reversal of cadmiuminduced oxidative stress in chicken by herbal adaptogens *Withania somnifera* and *Ocimum sanctum. Toxicol Int.* (2010) 17:59. doi: 10.4103/0971-6580.72671

87. Jeyanthi T, Subramanian P. Nephroprotective effect of *Withania Somnifera*: a dose-dependent study. *Ren Fail.* (2009) 31:814–821. doi: 10.3109/08860220903150320

88. Boyd TD, Bennett SP, Mori T, Governatori N, Runfeldt M, Norden M, et al. GM-CSF upregulated in rheumatoid arthritis reverses cognitive impairment and amyloidosis in alzheimer mice. *J Alzheimers Dis.* (2010) 21:507–18. doi: 10.3233/JAD-2010-091471

89. Kuttan G. Use of *Withania somnifera* Dunal as an adjuvant during radiation therapy. *Indian J Exp Biol.* (1996) 34:854–6.

90. Khare CP. Indian Medicinal Plants-An Illustrated Dictionary. New York: Springer-Verlag (2007). p. 717-8.

91. Anbalagan K, Sadique J. Influence of an Indian medicine (Ashwagandha) on acute-phase reactants in inflammation. *Indian J Exp Biol.* (1981) 19:245–9.

92. Narinderpal K, Junaid N, Raman B. A review on pharmacological profile of Withania somnifera (Ashwagandha). RRJoB. (2013) 2:6–14.

93. Archana R, Namasivayam A. Antistressor effect of Withania somnifera. J Ethnopharmacol. (1998) 64:91-3. doi: 10.1016/S0378-8741(98)00107-X

94. Mehta A, Binkley P, Gandhi S, Ticku M. Pharmacological effects of *Withania somnifera* root extract on GABAA receptor complex. *Indian J Med Res.* (1991) 94:312–5.

95. Abedon B, Auddy B, Hazra J, Mitra A, Ghosal S. A standardized *Withania somnifera* extract significantly reduces stress-related parameters in chronically stressed humans: a double-blind, randomized, placebo-controlled study. *JANA*. (2008) 11:50–6.

96. Bhatnagar M, Sisodia SS, Bhatnagar R. Antiulcer and antioxidant activity of *Asparagus racemosus* Willd and *Withania somnifera* Dunal in rats. *Ann NY Acad Sci.* (2005) 1056:261–78. doi: 10.1196/annals.1352.027

97. Ghosal S, Lal J, Srivastava R, Bhattacharya SK, Upadhyay SN, Jaiswal AK, et al. Immunomodulatory and CNS effects of Sitoindosides IX and X, two new glycowithanolides from *Withania somnifera*. *Phytother Res.* (1989) 3:201–6. doi: 10.1002/ptr.2650030510

98. Kumari D, Mishra SK, Lather, D. Effect of supplementation of ashwagandha (*Withania somnifera*) on haemato-biochemical parameters of *Salmonella gallinarum* infected broiler chickens. *Haryana Vet.* (2015) 54:1–6. doi: 10.5958/0973-970X.2015.00033.4

99. Maithani B. Medicinal plants of western Garhwal. *Khadi Gramodyog.* (1973) 19:269–78.

100. Kumari M, Gupta RP, Lather D, Bagri P. Ameliorating effect of Withania somnifera root extract in Escherichia coli-infected broilers. Poult Sci. (2020) 99:1875–87. doi: 10.1016/j.psj.2019.11.022

101. Raeder J, Larson D, Li W, Kepko EL, Fuller-Rowell T. Open GGCM simulations for the THEMIS mission. *Space Sci Rev.* (2008) 141:535-55. doi: 10.1007/s11214-008-9421-5

102. Malhotra C, Mehta V, Das P, Dhalla N. Studies on *Withania*-ashwagandha, Kaul. V. The effect of total alkaloids (Ashwagandholine) on the central nervous system. *Indian J Physiol Pharmacol.* (1965) 9:127–36.

103. Mohanty I, Arya DS, Dinda A, Talwar KK, Joshi S, Gupta SK. Mechanisms of cardioprotective effect of *Withania somnifera* in experimentally induced myocardial infarction. *Basic Clin Pharmacol Toxicol.* (2004) 94:184–90. doi: 10.1111/j.1742-7843.2004.pto940405.x

104. Tohda C, Kuboyama T, Komatsu K. Dendrite extension by methanol extract of ashwagandha (roots of *Withania somnifera*) in Sk-N-Sh cells. *Neuroreport.* (2000) 11:1981–5. doi: 10.1097/00001756-200006260-00035

105. Schliebs R, Liebmann A, Bhattacharya SK, Kumar A, Ghosal S, Bigl V. Systemic administration of defined extracts from *Withania somnifera* (Indian ginseng) and Shilajit differentially affects cholinergic but not glutamatergic and GABAergic markers in rat brain. *Neurochem Int.* (1997) 30:181–90. doi: 10.1016/S0197-0186(96)00025-3

106. Mayola E, Gallerne C, Degli Esposti D, Martel C, Pervaiz S, Larue L, et al. Withaferin A induces apoptosis in human melanoma cells through generation of reactive oxygen species and down-regulation of Bcl-2. *Apoptosis.* (2011) 16:1014–27. doi: 10.1007/s10495-011-0625-x

107. Sindhu K, Santhi N. Molecular interaction of withanolides from *Withania somnifera* against the oncoprotein Skp2 using glide. *Adv Biotechnol.* (2009) 9:28–33.

108. Yang ES, Choi MJ, Kim JH, Choi KS, Kwon TK. Withaferin A enhances radiation-induced apoptosis in Caki cells through induction of reactive oxygen species, Bcl-2 downregulation and Akt inhibition. *Chem Biol Interact.* (2011) 190:9–15. doi: 10.1016/j.cbi.2011.01.015

109. Devi PU, Sharada A, Solomon F. *In vivo* growth inhibitory and radiosensitizing effects of withaferin A on mouse Ehrlich ascites carcinoma. *Cancer Lett.* (1995) 95:189–93. doi: 10.1016/0304-3835(95)03892-Z

110. Sharada AC, Solomon FE, Devi PU, Udupa N, Srinivasan KK. Antitumor and radiosensitizing effects of withaferin a on mouse Ehrlich ascites carcinoma *in vivo. Acta Oncol.* (1996) 35:95–100. doi: 10.3109/028418696090 98486

111. Davis L, Kuttan G. Suppressive effect of cyclophosphamide-induced toxicity by *Withania somnifera* extract in mice. *J Ethnopharmacol.* (1998) 62:209–14. doi: 10.1016/S0378-8741(98)00039-7

112. Andallu B, Radhika B. Hypoglycemic, diuretic and hypocholesterolemic effect of winter cherry (*Withania somnifera*, Dunal) root. *Indian J Exp Biol.* (2000) 38:607–9.

113. Udayakumar R, Kasthurirengan S, Mariashibu TS, Rajesh M, Anbazhagan VR, Kim SC, et al. Hypoglycaemic and hypolipidaemic effects of *Withania* somnifera root and leaf extracts on alloxan-induced diabetic rats. Int J Mol Sci. (2009) 10:2367–82. doi: 10.3390/ijms10052367

114. Sarangi A, Jena S, Sarangi A, Swain B. Anti-diabetic effects of *Withania somnifera* root and leaf extracts on streptozotocin induced diabetic rats. *JCTR*. (2013) 13:3597–601.

115. Navinder KM, Sehrawat R, Khatak S. A comparative study: homoeopathic medicine and a medicinal plant *Withania somnifera* for antidiabetic activity. *J Pharmacogn Phytochem.* (2013) 2:109–12.

116. Mushtaq M, Durrani F, Imtiaz N, Sadique U, Hafeez A, Akhtar S, et al. Effect of administration of *Withania somnifera* on some hematological and immunological profile of broiler chicks. *Pak Vet J.* (2012) 32:70–2.

117. Rindhe A, Suryavanshi SU, Khose KK, Waghmare RN, Saxena MJ, Ravikanth K, et al. Role of polyherbal liquid antistressor product in improving meat quality attributes in broilers. *IRJPP*. (2012) 2:209–14.

118. Shisodiya JM, Chpoade SS, Rajput AB, Chandankhede JM, Ingale KS, Kolte BR. Comparative study of ashwagandha and commercial synthetic compound on performance of broilers during hot weather. *Vet World.* (2008) 1:310–1.

119. Pandey N, Singh DP, Niwas R. Broiler characteristics, sensory qualities, and economic efficiency in Vencobb-400 Chicks supplemented with a conjugated herbal feed additive in diet. *Anim Sci Report.* (2013) 7:128–32.

120. Srivastava SB, Singh DP, Niwas R, Paswan VK. Effect of herbal drugs as a feed additive in broiler ration. *BioScan.* (2012) 7:267–9.

121. Arunkumar HS, Kalakumar B, Reddy KS. Effect of ashwagandha root powder in broiler. *Phytomedica*. (2000) 21:95–9.

122. Singh MK, Singh VP, Sahu DS, Jinu M. Effect of dietary supplementation of ashwagandha (*Withania somnifera*) and selenium on growth performance and carcass quality of broilers. *Asian J Anim Sci.* (2017) 12:129–233. doi: 10.15740/HAS/TAJAS/12.2/129-133

123. Azimi V, Mirakzehi MT, Saleh H. Hydroalcoholic extract of *Withania* somnifera leaf and  $\alpha$ -tocopherol acetate in diets containing oxidised oil: effects on growth performance, immune response, and oxidative status in broiler chickens. *Ital J Anim Sci.* (2020) 19:917–28. doi: 10.1080/1828051X.2020.1808537

124. Sandeep K, Berwal RS, Ravi K. Effect of dietary supplementation of Ashwagandha root powder on production performance of laying hens. *Haryana Veterinarian.* (2020) 59:201–5.

125. Ansari J, Khan SH, Haq AU, Ahmad T, Abbass MI. Effect of supplementation of *Withania somnifera* (Linn.) Dunal roots on growth performance, serum biochemistry, blood hematology, and immunity of broiler chicks. *J Herbs Spices Med Plants.* (2013) 19:144–58. doi: 10.1080/10496475.2012.759169

126. Ganguly B, Mrigesh M, Chauhan P, Rastogi SK. Dietary supplementation with *Withania somnifera* root powder ameliorates experimentally induced infectious bursal disease in chicken. *Trop Anim Health Prod.* (2020) 52:1195–1206. doi: 10.1007/s11250-019-02104-9

127. Nagar A, Neeraj RP, Singh AK, Thakur R. Impact of dietary supplementation of Shatavari (*Asparagus racemosus*) and ashwagandha (*Withania somnifera*) root powder on performances in broilers. J Anim Res. (2021) 11:333–9. doi: 10.30954/2277-940X.02.2021.15

128. Mishra S, Singh DS. Effect of feeding root powder of *Withania somnifera* (L.) Dunal. (Aswagandha) on growth, feed consumption, efficiency of feed conversion and mortality rate in broiler chicks. *Bioved.* (2000) 11:79–83.

129. Nagar A, Neeraj, P Pandey R, Singh AK. Influence of dietary supplementation of Shatavari (*Asparagus racemosus*) and ashwagandha (*Withania somnifera*) root powder on feed intake and body weight performance in caged broilers. *J Entomol Zool Stud.* (2020) 8:592–7.

130. Sanjyal S, Sapkota S. Supplementation of broilers diet with different sources of growth promoters. *Nepal J Sci Technol.* (2011) 12:41–50. doi: 10.3126/njst.v12i0.6478

131. Sajjad A. Aniseed extract as immune stimulant and growth promoter in broiler chicks (Master's thesis). Peshawar: Agricultural University of Peshawar, Paksitan (2005).

132. Vasanthakumar P, Pangayarselvi B, Sasikumar P, Chandrasekaran D, Doraisamy K, Purushothaman M. Performance of broilers fed ashwagandha (*Withania somnifera*) incorporated diets during summer season for alleviating heat stress. *Indian J Anim Res.* (2015) 49:333–5. doi: 10.5958/0976-0555.2015.00082.5

133. Sujatha V, Korde PJ, Rastogi S, Madan A, Maini SK, Ravikanth K. Amelioration of oxidative stress in broilers during summer. *Biotechnol Anim Husb.* (2010) 26:361–81. doi: 10.2298/BAH1006361S

134. Bhardwaj RK, Bhardwaj A, Gangwar SK. Efficacy of ashwagandha (*Withania Somnifera*) supplementation on haematological and immunological parameters of Japanese quails. *Int J Sci Nat.* (2012) 3:476–8.

135. Ansari JZ, Haq A, Yousaf M, Ahmad T, Khan S. Evaluation of different medicinal plants as growth promoters for broiler chicks. *Sarhad J Agric.* (2008) 24:323–9.

136. Ahmed S, Ibrahim D, Hussain S. Supplementation of *Withania somnifera* l. roots and productive performance of heat stressed Japanese quail. *Iraqi J Agric Sci.* (2014) 45:322–7.

137. Ahmed SK, Abdul-Abass MH, Al-Hammed SA. Effect of dietary supplementation of natural and synthetic antioxidants on broilers physiological and productive performance. *Egypt Poult Sci J.* (2015) 35:93–105.

138. Joshi S, Ingle P, Bhagwat S, Pawar M, Prajapati K, Kulkarni R. Effect of dietary addition of ashwagandha (*Withania somnifera*) and guduchi (*Tinospora cordifolia*) powder on broiler performance. *Indian J Anim Sci.* (2015) 85:1358–61.

139. Akotkar N, Sarag A, Rekhate D, Dhok A. Effect of supplementation of ashwagandha (*Withania Somnifera*) on performance of broilers. *Indian J Poult Sci.* (2007) 42:92–4.

140. Niwas R, Srivastava SB, Singh DP, Rai DC. Livkey (herbal drug) vis-a-vis broiler production. *Environ and Ecol.* (2011) 29:2128–31.

141. Kakar A. Effect of different levels of ginger infusion on immunity and overall performance of broiler chicks (Master's thesis). Peshawar: Agricultural University of Peshawar, Paksitan (2005).

142. Thange H, Ranade AS, Desai DN, Patil MB, Avari PE, Jawale MR. Efficacy of different herbal preparations in broiler diet for immunomodulation: MAFSU, Nagpur. In: Indian Poultry Sectorand Global Scenario, Indian Poultry Science. Association. Proceedings of the XXVI Annual Conference and National Symposium; 2009 Oct 22-24; Mumbai, India (2009).

143. Bhardwaj RK, Gangwar SK. Effect of dietary supplementation of *Withania* somnifera on egg production and egg quality parameters in Japanese quails. Int J Anvanced Biol Res. (2011) 1:32–4.

144. Aphale AA, Chibba AD, Kumbhakarna NR, Mateenuddin M, Dahat SH. Subacute toxicity study of the combination of ginseng (*Panax ginseng*) and ashwagandha (*Withania somnifera*) in rats: a safety assessment. *Indian J Physiol Pharmacol.* (1998) 42:299–302.

145. Daisy K. Growth performance of broiler chicken on inclusion of ashwagandha and Amla extracts in drinking water (Master's thesis). Pantnagar: Govind Ballabh Pant University of Agriculture and Technology, Pantnagar, India (2006).

146. Davis L, Kuttan G. Effect of *Withania somnifera* on 20-methylcholanthrene induced fibrosarcoma. *J Exp Clin Cancer Res.* (2000) 19:165–7.

147. Davis L, Kuttan G. Immunomodulatory Activity of Withania somnifera. J Ethnopharmacol. (2000) 71:193-200. doi: 10.1016/S0378-8741(99)00206-8

148. El-Boshy MS, Abdalla OM, Risha A, Moustafa F. Effect of *Withania* somnifera extracts on some selective biochemical, hematological, and immunological parameters in Guinea Pigs experimental infected with *E. coli. Vet Sci.* (2013) 2013:153427. doi: 10.1155/2013/153427

149. Varma R, Choudhary GK, Choudhary PK, Singh P, Panwar HS. Ameliorative efficacy of ashwagandha (*Withania somnifera*) in pesticides intoxicated cockerel. *Indian J Anim Sci.* (2011) 81:1093–8.

150. Panda S, KAR A. Effects of root extract of ashwagandha, Withania somnifera, on function of thyroid in cockerel. Indian J Anim Sci. (1997) 67:575–6.

151. Dhenge SA, Shirbhate RN, Bahiram KB, Wankar AK, Khandait VN, Patankar RB. Haematobiochemical profile of broilers supplemented with *Withania somnifera* (Ashwagandha) and *Andrographis paniculata* (Bhuineem). *Indian J Field Vet.* (2009) 5:5–8.

152. Arivuchelvan A, Murugesan S, Mekala P. Immunomodulatory effect of *Withania somnifera* in broilers treated with high doses of enrofloxacin. *Indian J Drugs Dis.* (2013) 2:276–8.

153. Qureshi SR, Sahni YP, Singh SK. *Withania somnifera* reduces egg yolk total lipids, cholesterol and triglycerides in birds. *Res J Pharm Biol Chem Sci.* (2011) 2:730–9.

154. Tirawattanawanich C, Chantakru S, Nimitsantiwong W, Tongyai S. The effects of tropical environmental conditions on the stress and immune responses of commercial broilers, Thai indigenous chickens, and crossbred chickens. *J Appl Poult Res.* (2011) 20:409–20. doi: 10.3382/japr.2010-00190

155. Niu ZY, Liu FZ, Yan QL, Li WC. Effects of different levels of vitamin E on growth performance and immune responses of broilers under heat stress. *Poult Sci.* (2009) 88:2101–7. doi: 10.3382/ps.2009-00220

156. Singh B, Chandan B, Gupta D. Adaptogenic activity of a novel withanolidefree aqueous fraction from the roots of *Withania somnifera* Dun. (Part II). *Phytother Res.* (2003) 17:531–6. doi: 10.1002/ptr.1189

157. Sahin K, Sahin N, Yaralioglu S. Effects of vitamin C and vitamin E on lipid peroxidation, blood serum metabolites, and mineral concentrations of laying hens reared at high ambient temperature. *Biol Trace Elem Res.* (2002) 85:35–45. doi: 10.1385/BTER:85:1:35

158. Javed MT, Durrani F-R, Hafeez A, Khan R, Ahmad I. Effect of aqueous extract of plant mixture on carcass quality of broiler chicks. *ARPN J Agric Biol Sci.* (2009) 4:37–40.

159. Kumari R, Tiwary BK, Prasad A, Ganguly S. Immunomodulatory effect of herbal feed supplement in normal and immunocompromised broiler chicks. *Indian J Anim Sci.* (2011) 81:158–61.

160. Okonkwo C, Oladele OA, Nwiyi P. The pattern of immunomodulation of ImmuPlus on the infectious bursal disease (IBD) antibody of vaccinated broiler chickens. *J Vet Adv.* (2015) 1:808–13. doi: 10.5455/jva.20141213022835

161. Pedhavi S, Burte RG, Kumar S, Desai BG, Bhagat DJ, Prasade NN, et al. Effect of Ashwagandha (*Withania somnifera*) on haematology and serum biochemistry of broiler chicks. J Adv Agric Technol. (2017) 1:1–4.

162. Mane AG, Kulkarni AN, Korake RL, Bhutkar SS. Effect of supplementation of Ashwagandha (*Withania Somnifera*) and Shatavari (*Asparagus racemosus*) on growth performance of broilers. *Res J Anim Husbandry Dairy Sci.* (2012) 3:94–6.

163. Kale VR, Wankhede SM, Amrutkar SA. Impact of dietary supplementation of ashwagandha (*Withania somnifera*) root powder on production efficiency of broiler chicks. *Indian Vet J.* (2015) 92:69–70.