



Article Realguard: A Lightweight Network Intrusion Detection System for IoT Gateways

Xuan-Ha Nguyen ^{1,3}, Xuan-Duong Nguyen ^{2,3}, Hoang-Hai Huynh ^{1,3} and Kim-Hung Le ^{1,3,*}

- ¹ Faculty of Computer Networks and Communications, University of Information Technology,
- Ho Chi Minh City 70000, Vietnam; 18520042@gm.uit.edu.vn (X.-H.N.); 18520697@gm.uit.edu.vn (H.-H.H.) ² Faculty of Computer Science, University of Information Technology, Ho Chi Minh City 70000, Vietnam;
 - 18520212@gm.uit.edu.vn
- ³ Vietnam National University, Ho Chi Minh City 70000, Vietnam
- Correspondence: hunglk@uit.edu.vn

Abstract: Cyber security has become increasingly challenging due to the proliferation of the Internet of things (IoT), where a massive number of tiny, smart devices push trillion bytes of data to the Internet. However, these devices possess various security flaws resulting from the lack of defense mechanisms and hardware security support, therefore making them vulnerable to cyber attacks. In addition, IoT gateways provide very limited security features to detect such threats, especially the absence of intrusion detection methods powered by deep learning. Indeed, deep learning models require high computational power that exceeds the capacity of these gateways. In this paper, we introduce Realguard, an DNN-based network intrusion detection system (NIDS) directly operated on local gateways to protect IoT devices within the network. The superiority of our proposal is that it can accurately detect multiple cyber attacks in real time with a small computational footprint. This is achieved by a lightweight feature extraction mechanism and an efficient attack detection model powered by deep neural networks. Our evaluations on practical datasets indicate that Realguard could detect ten types of attacks (e.g., port scan, Botnet, and FTP-Patator) in real time with an average accuracy of 99.57%, whereas the best of our competitors is 98.85%. Furthermore, our proposal effectively operates on resource-constraint gateways (Raspberry PI) at a high packet processing rate reported about 10.600 packets per second.

Keywords: network intrusion detection system; deep neural network; IoT gateways

1. Introduction

Recent years have seen the proliferation of the Internet of Things (IoT) and its impact on various domains from agriculture, healthcare, transportation to automotive industry. Aiming to bring every physical object into digital worlds, IoT connected billions of devices, which are embedded with sensors, actuators, and other technologies, to the Internet and generated zillions bytes of data. According to [1], 75 billion IoT devices are deployed by 2025 and expected to generate 79.4 zettabytes (ZB) of data. By deeply analyzing these data, IoT providers offer various intelligent services, such as adaptive watering in smart agriculture, predictive maintenance in smart factories [2]. These services not only boost business profits but also enhance user experience. Fortune Business Insights reported that business for IoT could reach 1463.19 billion dollars by 2027 and a compound annual growth rate of 24.9% [3]. In summary, the Internet of Things is recognized as a key element of the digital revolution in reshaping our society.

However, cyber-security and data privacy risks are the top concerns for fully unleashing IoT benefits [4]. An IoT system comprises numerous smart devices (e.g., sensors, actuators) which have limited computational resources and heterogeneous hardware. Employing complex and efficient security countermeasures on such devices is highly nontrivial and may affect device performance or even damage the devices. This causes a substantial gap between security requirements and the security capability of existing IoT devices. Therefore,



Citation: Nguyen, X.-H.; Nguyen, X.-D.; Huynh, H.-H.; Le, K.-H. Realguard: A Lightweight Network Intrusion Detection System for IoT Gateways. *Sensors* 2022, 22, 432. https://doi.org/10.3390/s22020432

Academic Editors: Christos Xenakis and Thanassis Giannetsos

Received: 3 November 2021 Accepted: 27 December 2021 Published: 7 January 2022

Publisher's Note: MDPI stays neutral with regard to jurisdictional claims in published maps and institutional affiliations.



Copyright: © 2022 by the authors. Licensee MDPI, Basel, Switzerland. This article is an open access article distributed under the terms and conditions of the Creative Commons Attribution (CC BY) license (https:// creativecommons.org/licenses/by/ 4.0/). these devices is vulnerable to a wide range of cyber attacks from the Internet, such as spoofing, distributed denial-of-service (DDoS) [5]. Several intensive cyber attacks targeting IoT devices are recorded, leading to undesirable effects, such as damaging device hardware, disrupting the IoT system. For example, the Mirai malware performed the most famous IoT attack in 2017, infecting over 380.000 IoT devices and turning these devices into malicious botnets to perform DDoS attacks. According to US-CERT, this is the most significant DDOS attack recorded [6]. Another attack targeting steel factories in Germany compromised the controlling system of blast furnaces, giving rise to potential blocks to supervision functions (e.g., automated stop in emergent cases) [7]. This makes the entire production line delayed, resulting in enormous damage to manufacturing productivity. Similarly, cyber attacks in the Ukraine power grid and smart home system in London are also typical examples of significant IoT security risks [8].

To mitigate the security risks of IoT systems, a network intrusion detection system is commonly deployed at an Internet gateway to secure the networks [9]. It continuously monitors all network traffic and detects potential signs of malicious activities. However, the NIDS inspects only inbound and outbound traffic, but not internal traffic. To solve this issue, a distributed deployment strategy, in which the NIDSs are integrated into routers and gateways within the networks, is demanded [10]. Because of moving near network traffic sources (IoT devices), it also reduces network traffic volume and complexity, resulting in increasing the detection accuracy of these NIDS. On the other hand, motivated by the success of machine learning in several fields (e.g., computer vision, robotics, automation), several groups in the scientific and commercial communities focus on leveraging machine learning models to improve the NIDS detection performance [11]. One popular approach is employing a deep neural network (DNN) to classify network traffic into normal and abnormal classes [12]. This DNN model is first trained by labelled datasets containing both normal and attack traffic before deploying NIDS to detect cyber threats. Compared with traditional machine learning methods, DNN can better learn complex non-linear features being common in network traffic data [13].

The work presented in this paper is motivated by the fact that: Embedding a DNNbased NIDS into typical gateways of IoT system is highly nontrivial. Indeed, DNN models require high computational power that exceeds the capacity of these gateways [14–17]. The main technical goal is thus to provide a lightweight DNN-based NIDS suitable for resource-constrained IoT gateways. This means that the proposed NIDS could be deployed and executed on IoT gateways with minor resource consumption (CPU and RAM). By achieving this goal, we could offer a more secure and resilient IoT network architecture. For instance, collected data from IoT devices are transferred to a cloud server through a gateway with unreliable connection. In this scenario, this gateway appears vulnerable to network attacks, so embedding an effective NIDS directly into it is essential.

In this paper, we designed, implemented, and evaluated a DNN-based NIDS named Realguard that can detect both internal and external cyber-threats effectively. In more detail, we focus on the following objectives:

- Offer better protection for IoT devices by moving the NIDS to the IoT network gateway. Indeed, moving near network traffic sources (IoT devices) could not only increase NIDS's detection accuracy by lowering the volume and complexity of incoming network traffic, but also rapidly identify both internal and external cyber threats. To do this, the proposed NIDS must be lightweight enough to operate on resourceconstrained devices while ensuring sufficient detection performance. In addition, it demands operating in real time to satisfy latency requirements. This means that the packet processing rate of the NIDS must be higher than the estimated packet arrival rate of the IoT network to guarantee there is no waiting packet.
- Identify multiple cyber-attack, including ensemble attacks merged from several attack strategies. In more detail, the proposed NIDS has to identify a large set of attacks from malicious signs in the network traffic. To achieve this aim, we proposed a DNN model that effectively detects ten popular attacks in the IoT domain with high accuracy. We

note that executing the model must consume minor computational resources to make it suitable for the former objective.

The main contributions of this work can be summarized as:

- We present Realguard, a DNN-based intrusion detection system operated directly on an IoT edge gateway. The proposed NIDS not only automatically distinguishes between normal and abnormal network traffic but also effectively identifies the various attacks from external attackers or internal compromised devices. It is interesting to note that Realguard has a small memory footprint and high packet processing rate because of the superiority of our DNN model acting as an anomaly detection algorithm. To the best of our knowledge, we are the first to propose the use of a DNN-based NIDS on resource-constraint IoT gateway in real time.
- We propose an efficient feature extraction module to extract network features from network traffic. To increase extraction speed, we also applied a Damped Incremental Statistic algorithm that boosts the extraction speed on concurrent data streams, and the time complexity is only O(1).
- We demonstrate that Realguard can fully operate on resource-constrained IoT gateways, while detecting a wide range of cipher threats (10 attack types) in real time with a very low false-positive rate. To evaluate the packet processing rate of our proposal, we implemented a labeling method to convert the CICIDS2017 dataset into a packet-based dataset that could be reused by the research community.
- We pack all the components of our proposal into a Docker container which is publicly available for the research and development of open communities. This container can be seamlessly integrated into any IoT gateway frameworks supporting Docker containers (e.g., AGILE [18], Balena [19]). In addition, the integration process could be automated by using Jenkins [20], an open-source automation server. This promotes the popularity of our proposed system and makes it become platform-independent.

The rest of this paper is presented as follows: Section 2 introduces some approaches related to deep learning-based NIDSs. Section 3 details our proposed model design. Section 4 presents our experiment implementation, dataset, evaluation metrics, and our experiment results. Finally, Section 6 show paper summarizing and recommending possible research topics.

2. Related Works

To find our related works, we included the studies in the last five years that (1) detect cyber attacks using machine learning-based intrusion detection systems; (2) comprehensively evaluate the detection performance on well-known IDS datasets. These studies are found on several academic research databases (e.g., ACM digital library, scopus, ieee xplore) through various query strings, such as "deep learning-based NIDS", "machine learning-based NIDS", "IDS for IoT". 281 studies in total are found and skimmed; finally, 24 studies are reported in this section and the most significant research works are summarized in Table 1.

Table 1	. The summary	y of related	works on NIDS.	
---------	---------------	--------------	----------------	--

Year	Authors	Research Aspect	Model	Datasets	Num of Label	Data Analyzed	Performance
2017	Midi et al. [21]	Kalis: An IDS capable of detecting assaults in real-time across a broad variety of IoT systems	Signature based	Custom dataset	8	Packet-based	ACC = 100% TPR = 91%
2017	Liu et al. [22]	A CNN-base NIDS	CNN	KDD-Cup99	5	Flow-based	DR = 97.66% FAR = 0.1%
2018	Mirsky et al. [23]	An Ensemble of Autoencoders for real-time NIDS	ANN	Custom dataset	10	Packet-based	TPR = 99.99%, AUC = 99.99
2019	Ahmim et al. [24]	NIDS that incorporate diverse classifier methodologies	REP Tree, JRIP, RF	CICIDS2017	15	Flow-based	DR = 94.475% ACC = 96.66% FAR = 1.145%
2019	Faker et al. [25]	Intrusion detection on ML/DL methodologies	DNN; RF; Gradien Boosting	CICIDS2017 UNSW UB15	14 9	Flow-based	ACC= 91-98%
2020	Wang et al. [26]	A deep hierarchical model for detecting anomaly traffic at packet-level	CNN-LSTM; CNN-GRU	ISCX2012 USTC-TFC2016 CICIDS2017	5 10 6	Packet-based	ACC = 99–100% DR = 99–100%
2020	Sun et al. [27]	A hybrid model of CNN and LSTM to extract network features and enhance NIDS	CNN + LSTM	CICIDS2017	7	Flow-based	ACC = 98.67% TPR = 97.21% FPR = 0.47%
2020	Mohammadpour et al. [28]	New CNN architecture for detecting particular abnormality	CNN	CICIDS2017	11	Flow-based	ACC = 99.46% FPR = 0.23% PPV = 99.76%
2020	Kaiyuan et al. [29]	A NIDS incorporated hybrid sampling and a deep hierarchical network	CNN + BiLSTM	NSL-KDD UNSW-NB15	5 10	Flow-based	ACC = 76-82%
	Our	Realguard: Realtime IDS for IoT Gateway	DNN	CICIDS2017	11	Packet-based	ACC = 99.93% TPR = 99.57% FPR = 0.04%

Motivated by the success of machine learning, several research groups have been working on integrating machine learning into NIDS to enhance attack detection quality. Ref. [30] presented the literature on machine learning technologies used in cybersecurity during the last decade, including intrusion detection, spam detection, and malware detection on computers and mobile networks. It also provided an overview of the issues encountered by machine learning technology. The authors in [31,32] assess the efficacy of several ML models on IDS datasets. From the evaluation results, they discussed the obstacles and constraints in employing machine learning in cybersecurity. Ahmin et al. presented a two-stage NIDS that incorporates several classification methods, including REP Tree, JRip algorithm, and Forest PA algorithm [24]. The attack detection process is separated into two stages. The first stage employs the two first classifiers to identify whether the network traffic is benign or malicious, and the second stage employs the third classifier to identify the attack types. In the experiments on the CICIDS2017 dataset, the proposed IDS could achieve accuracy rate of 96.66%. Liu et al. introduced a CNN-based NIDS model which achieves 97.7% accuracy on the KDD'Cup99 data set and outperforms traditional machine learning algorithms (such as KNN, SVM) [22]. In [33], the authors adopted a LeNet-5 based Convolutional Neural Network (CNN) model to classify attacks. To increase the detection quality, they also applied the information gain scheme to reduce the number of features. The experiments on 10,000 samples of the KDD'Cup99 data set show that their model could detect 97.5% abnormal traffic. Faker et al. implemented a distributed scheme for NIDS combining with a DNN and two ensemble techniques: Random Forest and Gradient Boosting Tree (GBT) [25]. They developed a prototype using Apache Spark and evaluated it using the 5-fold cross-validation technique on UNSW NB15 and CICIDS2017 datasets.

In [27], the authors presented a hybrid NIDS model combining CNN and LSTM to enhance the performance of an IDS. In addition, they optimized the model training phase using category weights, resulting in decreasing the number of unbalanced samples in the training dataset. The proposed NIDS is validated on the CICIDS2017 dataset, which contains seven types of network traffic, and achieves 98.67% accuracy with a false alarm rate recorded about 0.47%. However, this NIDS is ineffective in detecting the Heartbleed and SSH-Patator attacks. To overcome this issue, Kaiyuan et al. developed a NIDS method that incorporates hybrid sampling and a deep hierarchical network [29]. They also employed one-side selection to handle noise on minority labels and the synthetic minority oversampling technique to expand the sample size of minority labels. This may enhance the detection performance on imbalanced datasets and decrease training time. In more detail, after preprocessing the network features, they extracted spatial characteristics using CNN and temporal information using bi-directional long short-term memory. Therefore, the experimental results of the NSL-KDD and UNSW-NB15 datasets show that their proposed method outperforms existing works.

In [34], the authors demonstrated the potential of deploying NIDS down to the IoT edge network. They attempted to install two machine learning models, Isolation Forest (iForest) and Local Outlier Factor (LOF), on resource-constrained devices to identify network attacks. In the experiments, the model is capable of classifying four types of attacks and consuming small computation resources. Midi et al. developed Kalis, a network monitoring and configuration tool for IDS based on network-specific detection techniques [21]. Kalis employs both signature-based and anomaly-based techniques to detect malicious traffic. Additionally, it gathers data from network modules to avoid DoS attacks using traffic analysis, current information, and network topology. The major limitations of Kalis are the routing assaults and demanding specialized detection modules. Those cause complexity to the network and may result in suboptimal detection performance.

Mirsky et al. developed a system called KitNet that applies autoencoders to identify security threats [23]. They also presented an efficient feature extraction method to speed up Kitnet's processing rate. The experiments show that the KitNet could achieve 94.47% accuracy and process 37,300 packets per second. However, these experiments are only performed on self-generated data that contains limited network attack types. Similarly, the authors in [26] developed a deep hierarchical model to detect abnormal network traffic at

the packet level. The model is based on a mix of CNN and Gated Recurrent Units (GRU); it is evaluated on three data sets: ISCX2012, USTC-TFC2016, and CICIDS2017, and achieves 99% accuracy. Additionally, its processing rate is reported at about 20,000 packets per second.

In [35], the authors presented and analyzed existing security issues in the IoT context. They also reviewed the proposed solutions for these issues and discussed open challenges. The authors in [36] addressed security challenges for edge computing systems, including limited computational capability and high data volume collected from end devices. They also suggested a design of architecture to detect cyber-attack on low-cost devices. The evaluation results demonstrated that the model works effectively with a small memory footprint. In [37], the authors modeled the operation behavior of IoT network events using CoAP protocol and automated controller and applied it to a Hybrid NIDS model to minimize energy usage while retaining accuracy up to 99.17%. Ref. [38] proposed a hierarchical approach to identify selective forwarding attacks on wireless sensor networks. The proposed method combines machine learning techniques to improve detection accuracy to more than 95%. In [34], the authors developed an intelligent Intrusion Detection System (IDS) named Passban to safeguard the IoT edge network. The proposed approach is lightweight enough to operate on IoT gateways. The evaluation results on real-life scenarios demonstrated that Passban installed in a cheap IoT gateway board could detect several cyberattacks with small resource consumption. Other research has also expanded their investigation into cyber security's sub-domains. For example, the work in [39] investigated the features of several aspects in time-series anomaly detection. Ref. [40] provided a mutual authentication scheme with the outstanding feature of minimal complexity and a simple setup to install for resourceconstrained devices.

Although deep learning algorithms have made remarkable accomplishments, problems are still identified with privacy and security issues when the DL model can be stolen, reversed, or poisoned by adversarial attacks. In a security-related study for DL models, the authors analyzed four common types of attacks focusing on DL algorithms, including model extraction attacks, model inversion attacks, adversarial attacks, and poisoning attacks [41]. To counter these kinds of attacks, the authors also review existing privacypreserving technologies, including cryptography, the trusted execution environment, and digital watermark. The study provides the analysis, compares the cons and pros and the effectiveness of the above techniques, then finishes with the open challenges. In [42], the author has developed a solution to address the resource needs of efficient service in the industrial IoT called BrainIoT. A resource reservation algorithm is proposed in the Industrial IoT using federated learning to optimize resources between network connections. Ref. [43] proposed an efficient data sharing and searching scheme to enable access control and data sharing securely among edge devices in a cloud-assisted IoT system. The authors analyzed the performance and proved that their approach is practical and suitable for IoT applications. In addition, Ref. [44] explored two defense techniques that can help safeguard intelligent vehicles from cyberattacks: blockchain and machine learning. It has facilitated the development of a defense technique, which is resource-saving, lightweight, and efficient, for smart devices in cybersecurity.

3. The Realguard IDS

In this section, we present the Realguard NIDS, including the architecture overview, the feature extraction, and the attack detection model.

3.1. Overview

Realguard is a deep learning-based NIDS, designed to accurately detect a wide range of cyber attacks in network traffic. Its operation includes (1) monitoring and extracting statistical features from network traffic, and (2) detecting attack signs using a DNN model. To run on resource-constrained IoT gateways, Realguard has been designed with low computation footprint (CPU and RAM) while ensuring high attack detection performance. To illustrate how it works, Figure 1 provides the overview of the proposed IDS, including the data flow direction and the interfaces among components of the IDS. In more detail, Realguard is composed of four main components:

- Packet Observation Component (POC): It continuously captures network traffic passing gateway and extracting their metadata information. There are several open-source tools that could perform this task, such as NFQueue [45], afpacket [46], and tshark [47].
- Feature Extraction Component (FEC): It calculates the network traffic statistic based on the collection of packet metadata in previous blocks. The statistic is then formed as feature vectors compatible with the deployed detection model. In more detail, *n* features are extracted from network packets to create a network vector x̄ ∈ Rⁿ. To increase the extraction rate, we applied the Damped Incremental Statistics algorithm [23].
- Attack Detection Component (ADC): It is responsible to detect abnormality in network traffic in real-time given network features. To fulfill this aim, we proposed a DNN model that not only detects whether an attack occurred or not, but also identifies the attack type. This ability is important for system administrators to quickly deploy appropriate countermeasure methods to prevent or reduce the severity of the attack.
- Action Manager Component (AMC): It is responsible to provide necessary actions based on pre-configuration from users when an attack is detected by ADM. In Realguard, the supported actions are to log and block abnormal traffic, send the notification to administrators by email.

The network feature extraction and attack detection are the most essential and complex components of a NIDS. Thus, to operate on resource-constrained devices, the complexity of these components is demanded to reduce while maintaining high accuracy. In Realguard, we present several features to solve this challenge:

- In the feature extraction component, an exponential decay function is used to calculate the weight of network packets that is exponentially decreased over time. The packet information is removed to save memory if its weight equals zero. In addition, instead of storing the statistical values of packets in a sliding window, which has O(n) complexity, the cumulative sum is employed to accumulate these values, decreasing the complexity to O(1).
- In the attack detection component, a DDN model consisting of five hidden layers with only 34,315 parameters is proposed and produces a high detection performance while ensuring simplicity.

To have a better insight in understanding of how Realguard works, we now illustrate the block diagram showing the operation process of Realguard in Figure 1.

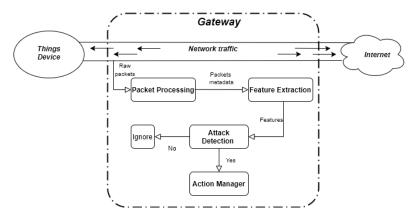


Figure 1. The workflow of the Realguard IDS.

1. The **POC** monitors and captures inbound and outbound network packets that are used to extract metadata information relating network traffic statistic (e.g., IP, port, packet size, timestamp, protocol, and so on). The metadata information is then sent to **FEC** for further processing.

- 2. The FEC computes numerous statistical features to describe the current network states from the received information. Due to the variety of IoT devices (considering as data sources in the network) and network topologies, the value of extracted features is highly diverse, so these features are normalized and formed into a vector \vec{v} before being transferred to ADC.
- 3. The Component receives vector \vec{v} and uses it differently in two modes:
 - In training mode: We group these vectors according to their respective labels, and then divide them into two subsets of data used for training and validating. After training the model is complete, we receive an output model and deploy this model on network devices under executing mode.
 - In executing mode: The model executes \vec{v} and returns an integer number indicating the type of the network packet. In Realguard, we could classify 10 attack types. If any attacks are detected, a notification command is sent to AMC.

Since Packet Observation Component and Action Manager Component are not our principal contribution and well-described in several public documentations, we mainly discuss how the Feature Extraction Component and Attack Detection Component work in greater detail.

3.2. Feature Extraction Component

In the network security context, feature extraction refers to a procedure that employs one or more methods to derive network attributes from network packets. These attributes reflect the current network activities and may be used to identify abnormal behaviors in the network. For example, relying on the rate of TCP SYN packet, we could recognize a DoS attack in our network if such rate is significantly higher than usual. Similarly, the sudden emergence of SYN packets in jitter may indicate a man-in-the-middle attack. Therefore, extracting appropriate network features is instrumental in detecting cyber threats. However, a feature extraction method for IoT network traffic faces several challenges because:

- An IoT network contains several devices that may create a large number of parallel sessions. This makes extracting valuable information about the relationships between these sessions more challenging.
- The network packets observed from simultaneous sessions are often intertwined with each other.
- Since the network sessions have different duration and traffic volumes, the feature extraction may consume a large amount of memory to store the session information.
- The network packet rate is enormous under DoS/DDoS attacks, up to millions of packets per second.

To address these challenges, we designed a feature extractor based on the Damped Incremental Statistics algorithm. This algorithm comprises different techniques that can remedy the above challenges: (1) running total technique, which updates the total values each time by adding the new value to the previous one, gathers the information from packets on multiple sessions in order; (2) An exponential decay function is used to calculate the weight of network packets that is exponentially decreased over time. The packet information is removed to save memory if its weight equals zero. (3) Instead of storing the statistical values of packets in a sliding window, which has O(n) complexity, the cumulative sum is employed to accumulate these values, decreasing the complexity to O(1). Our proposal could concurrently extract about 100 network features on different data streams at high speed. Briefly, the proposed method is as follows:

Let $V = x_1, x_2, ..., (x_i \in R)$ is an unbounded data stream, and the decay function $d_{\alpha}(t)$ is defined as:

$$d_{\alpha}(t) = 2^{-\alpha t} \tag{1}$$

where α is decay factor and *t* is the timestamp difference between two observation.

For each stream $V_{i,\alpha}$, the feature extractor maintains an array $IV_{i,\alpha}$ containing the current weight *w*, the sum of residual products between two attribute streams SR_{ij} , the last

updated timestamp of the array t_L , the linear sum of all instances *LSI*, and the squared sum of all instances *SSI*.

$$V_{i,\alpha} := (w, LSI, SSI, SR_{ij}, t_L)$$
(2)

To update the array $IV_{i,\alpha}$ in realtime with x_C at time t_C , the feature extractor follows the update steps illustrated in Algorithm 1.

Algorithm 1: Update $IV_{i,\alpha}$
Input : $IV_{i,\alpha}, x_C, t_C, r_j$
Output : $IV_{i,\alpha}$
1 $\delta \leftarrow d_{\alpha}(t_{\rm C} - t_{\rm L})$
2 $IV_{i,\alpha} \leftarrow (\delta w, \delta LSI, \delta SSI, \delta SR_{ij}, t_C)$
3 $IV_{i,\alpha} \leftarrow (w+1, LSI + x_C, SSI + x_i^2, SR_{ij} + r_ir_j, t_C)$
4 return $IV_{i,\alpha}$

Because of the wide variety of network activities, the values of extracted features are highly variable. Thus, these values must be normalized before further processing. Let $x \in \mathbb{R}^n$ denote the set of extracted features with n = 100. The normalization value of x is defined as:

$$z_i = \frac{x_i - \mu_i}{s_i} (\forall i : 1 \le i \le n)$$
(3)

where μ and *s* are the mean and the standard deviation of feature *i*th $(1 \le i \le n)$.

3.3. Attack Detection Component

Over the past decade, there has been a sustained research activity in applying machine learning techniques (e.g., CNN [48], LSTM [49], and traditional machine learning algorithms [50]) to detect cyber attacks. However, these techniques still have their own limitations. For example, CNN is good at extracting the information in the adjacent values that are rarely available in network traffic data. Traditional machine learning algorithms are low-complexity, but they are inefficient in handling the complex relationships of network traffic. Therefore, the DNN model is a potential candidate anticipated to detect cyber attacks accurately with a low resource footprint. In Realguard, we designed the attack detection component based on a lightweight DNN model that is capable of inferring the non-linear and complex relationship between network features and the attack signs.

One of the most significant challenges we faced is how to optimize the number of hidden nodes in the network to achieve Realgual's objectives, which is to accurately detect attacks with low resource consumption. A large number of hidden nodes could increase model accuracy but lower detection speed and lead to over-fitting. This challenge is more complex when working with discrete datasets (e.g., traffic network datasets) because the model architecture must be sufficient depth and wide to create the connections between model inputs. To solve it, we employed the growing approach that starts with a minimal network, which only has input nodes and the output nodes, and then inserts hidden layers and hidden neurons into the network until satisfying our criterion [51]. The optimized model we proposed includes five hidden layers and about 34,315 parameters in total, producing a high detection performance while ensuring simplicity. As shown in Figure 2, each of the hidden layer is constituted by neurons, each of which is fully connected to all neurons in the next layer. The information is transformed from one layer to another in a forward direction with neurons in each layer. In more detail, the input layer, consisting of *n* neurons, receives normalized vector $z \in \mathbb{R}^n$ (n = 100) from the feature extractor as a parameter. Let d_i is the output size of layer L_i , the computation of each hidden layer L_i , input as a vector $x \in \mathbb{R}^{d_{i-1}}$ which is the output of layer L_{i-1} or the input vector z, is defined as:

$$L_i(x) = f(w_i^T x + b_i) \tag{4}$$

where $f : \mathbb{R}^{d_{i-1}} \to \mathbb{R}^{d_i}$ is the activation function, $w_i \in \mathbb{R}^{d_{i-1} \times d_i}$ is a weight coefficient matrix, and $b_i \in \mathbb{R}^{d_i}$ is the bias vector. In other words, the operation $w_i^T x + b_i$ maps values from layer L_{i-1} to layer L_i . For the activation function f, we use an advanced non-linear function, namely ReLU, to reduce the likelihood of vanishing gradient and gain better convergence performance than other linear functions [52]. Let $x^r = w_i^T x + b_i$, the element *j*th of vector $L_i(x)$ is computed by the following formula:

$$f(x_i^r) = \max(0, x_i^r) \tag{5}$$

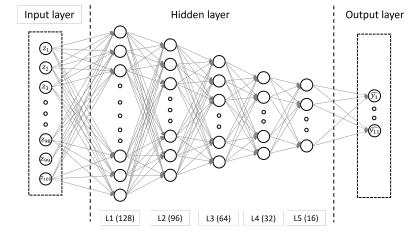


Figure 2. The architecture of the attack detection model.

Additionally, our architecture requires categorization into one or more than two attack types, so we need a tool to determine the type of attack to which a received input belongs. *Softmax* function is widely used for this sort of task. By reducing the size of the final layer to the same as the number of attack types. The *softmax* function could compute the probability of a sample belonging to classes, which can be simply expressed by

$$\hat{y}_k = \frac{e^{x_i}}{\sum_{j=1}^m e^{x_i}} \tag{6}$$

where \hat{y}_k is the probability varying from 0 to 1 of a received input represented by vector x belongs to kth attack and m is the number of attack types.

To optimize the weights and biases of the model, we employ stochastic gradient descent (SGD) algorithm, a variation of backpropagation. The SGD algorithm computes the mathematical distance, namely categorical cross-entropy loss, is defined by the following formula:

$$L = -\frac{1}{N} \sum_{i=1}^{N} \sum_{k=1}^{m} y_k^{(i)} \log(y_k^{(i)})$$
(7)

where *y* is a one-hot vector of the labels, and *N* stands for the number of training dataset samples. Using the chain rules, it adjusts the parameter values based on the gradient of *L* value.

4. Evaluation

Realguard is a DNN-based intrusion detection system operating directly on IoT edge gateways with a small memory footprint and high packet processing rate. It not only automatically distinguishes between normal and abnormal network traffic, but also effectively identifies the various attacks from external attackers or internal compromised devices. In this section, we provide an evaluation of Realguard about its detection and runtime performance that is separated into two parts. The first part describes the evaluated datasets and evaluations metrics. The second part presents evaluation results in detail, including binary and multi-class attack detection performance, baseline comparison, and runtime performance. Note that we analyzed several state-of-the-art machine learning based intrusion detection system as our competitor, including XGB [53], AE+ANN, RF, LSTM [54], PSO-LSTM-RNN and PSO-DNN [55], DBN [56], NB-SVM, DT-EnSVM [57], E-ML and REP-Tree [24], and CNN-MCL [28],

4.1. Evaluation Environments

Realguard aims at providing a lightweight IDS that could adopt at edge gateways to detect multiple attacks in real-time. Given this aim, we evaluated our proposal on two different environments:

- Edge gateway is represented by a single board computer (Raspberry PI 4B), which has Quad core Cortex-A72 processor and 8GB RAM.
- Edge server is represented by a PC, which is equipped with 8 Intel-i7 processors and 16 GB available memory.

All environments run on a 64-bit Ubuntu operating system. They are also installed Keras version 2.4.3 and Tensorflow version 2.4.0 to handle the attack detection model. The details of evaluation environments are described in Table 2.

	Edge Gateway Raspberry PI 4B	Edge Server PC
Туре	Broadcom BCM2711	Intel i7-9750H
Clock	1.5 GHz	2.60 GHz
Cores	Quad core Cortex-A72 \times 4	4 (8 logical)
M	8 GB	16 GB
	Clock Cores	TypeBroadcom BCM2711Clock1.5 GHzCoresQuad core Cortex-A72 × 4

Table 2. The environments used to evaluate Realguard.

4.2. Datasets

In our experiment, the CIC-IDS2017 dataset is employed to evaluate the detection and runtime performance of Realguard. This dataset published by the University of New Brunswick contains a sufficient amount of abnormal network traffic from common cyber attacks to train deep learning models [58]. The network traffic was collected from 9 a.m. on 3 July 2017 to 5 p.m. on 7 July 2017, producing 51.1 Gigabytes data and 13 types of network traffic (benign and 12 attack types). Furthermore, this dataset provided raw network traffic data in pcap format, which allows us to assign labels to each packet rather than using Flow ID to evaluate the processing rate of our proposal. As shown in Table 3, the packet-labeled dataset has approximately 15,950 million labeled packets in the dataset, with approximately 12 million normal packets. In order to address the imbalance in this dataset while meeting multi-classification criteria, 200,000 packets for each attack type and 400,000 normal packets are chosen for experiments by using the K-fold cross-valuation method with k = 5.

4.3. Evaluation Metrics

To measure the detection performance of the attack detection model, we employ four common machine learning evaluation metrics including:

- Confusion matrix: It is a specific table with two rows and two columns that present the values of true positives (TP), true negatives (TN), false positives (FP), and false negatives (FN).
- True Positive Rate (TPR or Recall or Detection Rate): It is the ratio of abnormal activities correctly detected over the total of abnormal activities.

$$TPR = \frac{TP}{TP + FN}$$

• False positive rate (FPR or Fallout or Fall Alert): It is the rate of abnormal activities imprecisely detected over the total of normal activities, also known as the false alert rate.

$$FPR = \frac{FP}{FP + TN}$$

Accuracy (ACC): It is the ratio of accurately detected activities over all activities.

$$ACC = \frac{TP + TN}{TP + FP + TN + FN}$$

 Confusion matrix: It is a table widely used to visualize the performance of classification method. Its rows represent the actual classes, while its columns represent the predicted classes. In our evaluation results, each cell of the confusion matrix presents the number of correct predictions and the TPR values.

Table 3. Details of the evaluated datasets.

Attack Type	Description	Total Packet	Used Packet
Normal	Normal connection	11,926,723	400,000
FTP-Patator	File transfer protocol—brute force attack	110,736	110,736
SSH-Patator	Secure shell protocol—brute force attack	136,073	136,073
DoS Slowloris	Attackers flood the victim machine with malicious requests to overload victim systems	47,596	47,596
DoS Slowhttptest	Attackers flood the victim machine with malicious requests to overload victim systems	39,254	39,254
DoS Hulk	Attackers flood the victim machine with malicious requests to overload victim systems	2,245,526	200,000
DoS GoldenEye	Attackers flood the victim machine with malicious requests to overload victim systems	106,177	106,177
Heartbleed Port 444	Exploited by sending a malformed heartbeat request with a small payload and large length field to the vulnerable party	47,551	47,551
Botnet ARES	Zombie machine controlled by bot onwer, can be used to perform various attacks	9871	9871
DDoS LOIT	Distributed Denial of Service is an attempt to make victim services down by using multiple sources. This can be done by using botnet	1,280,602	200,000
Port Scan	Specify which port is opening for a particular service. Attacker use this to get information.	327,253	200,000

4.4. Results and Discussion

Binary-class attack detection: We first assess the detection quality of our proposal about differentiating between normal and abnormal network traffic. As shown in Figure 3, our TPR and TNR values are reported about 99.6% and 99.66%, respectively. This means that Realguard could accurately identify malicious network traffic due to the superiority of the proposed attack detection model. Moreover, a comparative analysis of detection quality in Table 4 shows that Realguard outperforms its competitors in correctly detecting abnormal activities in network traffic although its fall alert rate is slightly higher than the best of competitors. For example, the accuracy and FPR of Realguard are 99.64% and 0.4%, whereas the best ones of the competitors are reported about 98.92% and 0.16%.

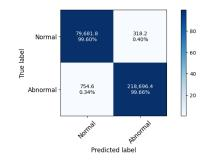


Figure 3. The experiment results of the binary-class attack detection.

Table 4. Comparing binary detection performance between Realguard and its competitors.

(%)	Realguard	NB-SVM	DT-EnSVM	DBN	PSO+LSTM-RNN	PSO+DNN	XGB	AE+ANN
TPR	99.66	99.46	99.15	99.00	98.68	97.58	97.40	95.81
FPR	0.40	3.00	4.00	2.10	0.16	0.28	12.00	1.23
ACC	99.64	98.92	98.46	98.24	98.83	97.85	91.36	98.18

Multi-class attack detection: Figure 4 presents the detection performance of Realguard for each type of attack. We can easily see that Realguard correctly identify 10 attack types with an average TPR measured about 99.57%. The lowest TPRs are recorded at the Dos Hulk and Botnet attacks (about 98.45%). Deeper investigating attacks, we found that 1.52% of Dos Hulk and 1.34% of Botnet samples are miss-classified into normal since these samples were evenly distributed throughout the attack duration. Indeed, in the Dos Hulk attack, the attackers consistently send valid packets to the target, and our attack detection model considers these packets belonging to normal activities.

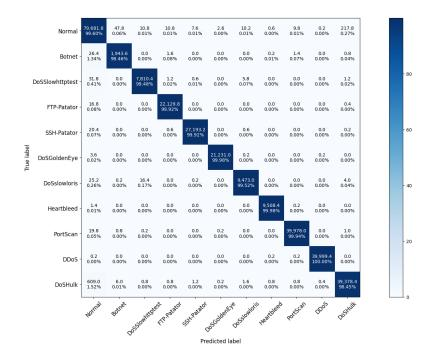


Figure 4. The experiment results of the multi-class classification.

For a baseline comparison, we first compare the TPR and FPR values of Realguard with competitors and subsequently illustrate the results in Figures 5 and 6. As shown in these figures, it is clear that our proposal outperforms competitors in terms of TPR and FPR. Indeed, Realguard achieves the highest TPR while maintaining the lowest FPR compared with competitors. Its TPR and FPR values are 99.57% and 0.04%, whereas the best of others is 98.85% and 0.04%, respectively. A more detailed comparison in Table 5. We note that

the colored box shows the best values in rows. Interestingly, although Realguard only has the highest TPR values at the three attacks ("BotNnet", "DoSGoldenEye" and "DDoS"), all its evaluation metrics (TPR, FPR, and accuracy) are higher than ones of its competitors. This results from the low-quality variation in detecting different cyber attacks. In summary, the evaluation results illustrate the superiority of Realguard over existing IDS solutions in detecting multiple security threats.

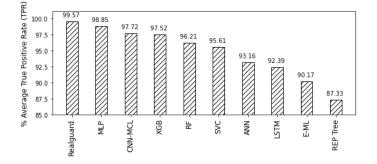


Figure 5. Comparing the TPR value of the multi-class attack detection between Realguard and its competitors.

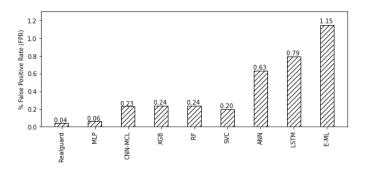


Figure 6. Comparing the FPR value of the multi-class attack detection between Realguard and its competitors.

Table 5. Details of comparing multi-class attack detection quality between Realguard and its competitors.

(%)	Realguard	MLP	CNN-MCL	XGB	RF	SVC	ANN	LSTM	E-ML	REP Tree
TPR Normal	99.60	99.66	x	99.85	99.93	98.89	99.73	99.69	х	x
TPR Botnet	98.46	91.39	95.19	х	64.45	79.18	38.36	35.81	46.47	47.76
TPR	99.48	99.75	91.50	94.45	99.36	83.65	98.82	98.64	93.84	75.36
DoSSlowhttptest	99.48	99.75	91.50	94.45	99.36	83.65	98.82	98.64	93.84	75.36
TPR DoSGoldenEye	99.98	99.98	98.71	99.27	99.76	99.91	99.08	97.62	67.57	66.43
TPR DoSslowloris	99.52	99.85	97.96	91.62	99.14	98.04	98.27	97.07	97.76	92.73
TPR DoSHulk	98.45	97.54	99.10	99.92	99.85	93.36	99.73	99.02	96.78	92.22
TPR FTP-Patator	99.92	99.99	99.77	х	99.94	99.95	99.62	99.68	99.64	99.18
TPR SSH-Patator	99.92	99.95	98.16	х	99.75	99.42	98.30	96.61	99.91	100.00
TPR Heartbleed	99.98	99.99	х	100.00	х	99.97	х	х	100.00	100.00
TPR DDoS	100.00	100.00	99.19	х	99.94	99.98	99.91	99.88	99.88	99.79
TPR PortScan	99.94	99.28	99.86	х	99.95	99.39	99.81	99.92	99.88	99.88
TPR (Avg)	99.57	98.85	97.72	97.52	96.21	95.61	93.16	92.39	90.17	87.33
FPR (Overall)	0.04	0.06	0.23	0.24	0.24	0.20	0.63	0.79	1.15	4.84
ACC (Overall)	99.93	99.89	99.46	99.54	99.86	99.64	99.58	99.57	96.67	93.40

Runtime performance: The superiority of Realguard is to detect cyber attacks in real time with low resource consumption, which is suitable for IoT gateways. To prove this advantage, we evaluate the training and processing rates of our proposal in the evaluation environments (PC and Raspberry Pi) and compare it with recent real-time IDS named

Kitsune [23]. As shown in Table 6, Realguard outperforms its competitor in both environments. On PC, our training and processing rates are recorded about 6000 packets per second (packet/s) and 88.200 packet/s, whereas the ones of Kitsune are 1100 packet/s and 37.300 packet/s, respectively. Similar results are also found on Rasberry Pi, where our processing rate is doubly faster than the rate of Kitsune. In addition, our attack detection model can be trained on edge gateways with the training rate measured at 1150 packet/s. We also record the memory footprint and CPU usage of running Realguard and its competitors on Rasberry and present in Table 7. As can be seen from the table, our proposed IDS consumes low computational resources, only 114.5 MB RAM and 36% CPU, and is more competitive with other solutions. These results again demonstrate the lightweight and efficiency of our proposed IDS when it is deployed at network gateways.

		Train Rate (pkg/s)	Exec Rate (pkg/s)
0	PC	6000	88,200
Our -	Ras	1150	10,600
Kitsune [23]	РС	1100	37,300
	Ras	х	5400
Ahmim et al. [24] -	PC	200	17,600
Aimmi et al. [24] -	Ras	х	х

 Table 6. Comparing runtime performance between Realguard and its competitors.

Table 7. Compare resource consumption on Rasp Pi between Realguard and others.

	Realguard	Kitsune	RF	LSTM
CPU (%)	36.0	33.8	76.8	47.6
RAM (MB)	114.5	156.3	180.3	143.1

5. Limitations and Future Works

Although Realguard is a potential NIDS solution for IoT gateways, it still lacks full maturity to widely apply in commercial security systems. Its main disadvantages are listed below:

- RealGuard requires well-labeled traffic data to train the attack detection model. However, these data are uncommon, and building them requires a massive effort.
- RealGuard is potentially vulnerable to adversarial attacks due to missing barrier layers that mitigate the effect of adversarial samples.
- The attack detection model has to be frequently re-trained to maintain high accuracy. This consumes significant computation and network resources to deploy and update the model.

In future work, we will implement Realguard as a dedicated module of OpenWrt, a popular open operating system for IoT gateways. In addition, an unsupervised attack detection model for Realguard will be developed to deal with the lack of labeled datasets. We will also enhance the privacy of Realguard by employing federated learning that trains the attack detection model across multiple decentralized edge devices containing the training data. In short, our proposal opens up a great opportunity to deploy DNN-based NIDSs at the resource-constraint local network gateway. We hope Realguard and its resources (docker container, datasets) are beneficial to further research into intrusion detection systems.

6. Conclusions

In this paper, we introduce Realguard, an DNN-based intrusion detection system operated at an IoT network gateway to detect multiple cyber attacks. It achieves this goal by employing a lightweight feature extraction algorithm and an efficient attack detection model, which are based on a damped incremental statistic algorithm and a deep neural network model respectively. Through practical experiments, we show that Realguard could accurately detect different attacks (10 attack types) with a small computational footprint. In addition, it is efficient enough to run on a Raspberry PI in real time.

Author Contributions: Conceptualization, K.-H.L. and X.-H.N.; methodology, K.-H.L.; software, X.-H.N. and X.-D.N.; validation, X.-D.N., H.-H.H. and X.-H.N.; formal analysis, X.-H.N. and K.-H.L.; investigation, X.-D.N.; resources, K.-H.L.; data curation, X.-H.N. and X.-D.N.; writing—original draft preparation, X.-D.N., H.-H.H. and X.-H.N.; writing—review and editing, K.-H.L.; visualization, X.-H.N.; supervision, K.-H.L.; project administration, K.-H.L.; funding acquisition, K.-H.L. All authors have read and agreed to the published version of the manuscript.

Funding: This research received no external funding.

Data Availability Statement: Data available on request.

Conflicts of Interest: The authors declare no conflict of interest.

References

- 1. Al-Bahri, M.; Yankovsky, A.; Borodin, A.; Kirichek, R. Testbed for identify IoT-devices based on digital object architecture. In *Internet of Things, Smart Spaces, and Next Generation Networks and Systems*; Springer: Cham, Switzerland, 2018; pp. 129–137.
- Hejazi, H.; Rajab, H.; Cinkler, T.; Lengyel, L. Survey of platforms for massive IoT. In Proceedings of the 2018 IEEE International Conference on Future IoT Technologies (Future IoT), Eger, Hungary, 18–19 January 2018; pp. 1–8.
- 3. Wu, Y.; Dai, H.N.; Wang, H. Convergence of blockchain and edge computing for secure and scalable IIoT critical infrastructures in industry 4.0. *IEEE Internet Things J.* **2020**, *8*, 2300–2317. [CrossRef]
- 4. Hassija, V.; Chamola, V.; Saxena, V.; Jain, D.; Goyal, P.; Sikdar, B. A survey on IoT security: Application areas, security threats, and solution architectures. *IEEE Access* 2019, 7, 82721–82743. [CrossRef]
- 5. Hassan, W.H.; Noor, M.b.M. Current research on Internet of Things (IoT) security: A survey. Comput. Netw. 2019, 148, 283–294.
- 6. Cert, U. Heightened DDoS Threat Posed by Mirai and Other Botnets. U.S. CERT. Heightened DDOS Threat Posed by Mirai and Other Botnets. Available online: https://www.us-cert.gov/ncas/alerts/TA16-288A (accessed on 1 May 2021).
- Alladi, T.; Chamola, V.; Zeadally, S. Industrial control systems: Cyberattack trends and countermeasures. *Comput. Commun.* 2020, 155, 1–8. [CrossRef]
- 8. Stellios, I.; Kotzanikolaou, P.; Psarakis, M.; Alcaraz, C.; Lopez, J. A survey of iot-enabled cyberattacks: Assessing attack paths to critical infrastructures and services. *IEEE Commun. Surv. Tutor.* **2018**, *20*, 3453–3495. [CrossRef]
- Hindy, H.; Brosset, D.; Bayne, E.; Seeam, A.; Tachtatzis, C.; Atkinson, R.; Bellekens, X. A Taxonomy and Survey of Intrusion Detection System Design Techniques, Network Threats and Datasets; 2018. Available online: https://strathprints.strath.ac.uk/64653/ (accessed on 26 December 2021).
- 10. Gajewski, M.; Batalla, J.M.; Mastorakis, G.; Mavromoustakis, C.X. A distributed IDS architecture model for Smart Home systems. *Clust. Comput.* **2019**, 22, 1739–1749. [CrossRef]
- Liu, H.; Lang, B. Machine learning and deep learning methods for intrusion detection systems: A survey. *Appl. Sci.* 2019, 9, 4396. [CrossRef]
- 12. Aldweesh, A.; Derhab, A.; Emam, A.Z. Deep learning approaches for anomaly-based intrusion detection systems: A survey, taxonomy, and open issues. *Knowl.-Based Syst.* **2020**, *189*, 105124. [CrossRef]
- 13. RM, S.P.; Maddikunta, P.K.R.; Parimala, M.; Koppu, S.; Gadekallu, T.R.; Chowdhary, C.L.; Alazab, M. An effective feature engineering for DNN using hybrid PCA-GWO for intrusion detection in IoMT architecture. *Comput. Commun.* **2020**, *160*, 139–149.
- 14. Mittal, S. A survey on modeling and improving reliability of DNN algorithms and accelerators. *J. Syst. Archit.* **2020**, *104*, 101689. [CrossRef]
- Goel, A.; Tung, C.; Lu, Y.H.; Thiruvathukal, G.K. A survey of methods for low-power deep learning and computer vision. In Proceedings of the 2020 IEEE 6th World Forum on Internet of Things (WF-IoT), New Orleans, LA, USA, 5–9 April 2020; pp. 1–6.
- 16. Berman, D.S.; Buczak, A.L.; Chavis, J.S.; Corbett, C.L. A survey of deep learning methods for cyber security. *Information* **2019**, *10*, 122. [CrossRef]
- 17. Al-Garadi, M.A.; Mohamed, A.; Al-Ali, A.K.; Du, X.; Ali, I.; Guizani, M. A survey of machine and deep learning methods for internet of things (IoT) security. *IEEE Commun. Surv. Tutor.* **2020**, *22*, 1646–1685. [CrossRef]
- 18. The Agile IoT Project Website. Available online: http://agile-iot.eu (accessed on 30 February 2021).
- Botez, R.; Strautiu, V.; Ivanciu, I.A.; Dobrota, V. Containerized Application for IoT Devices: Comparison between balenaCloud and Amazon Web Services Approaches. In Proceedings of the 2020 International Symposium on Electronics and Telecommunications (ISETC), Timisoara, Romania, 5–6 November 2020; pp. 1–4.
- Lenz, M. Continuous Integration with Jenkins. In *Python Continuous Integration and Delivery*; Apress, Berkeley, CA, USA, 2019; pp. 39–52.

- Midi, D.; Rullo, A.; Mudgerikar, A.; Bertino, E. Kalis—A system for knowledge-driven adaptable intrusion detection for the Internet of Things. In Proceedings of the 2017 IEEE 37th International Conference on Distributed Computing Systems (ICDCS), Atlanta, GA, USA, 5–8 June 2017; pp. 656–666.
- 22. Liu, Y.; Liu, S.; Zhao, X. Intrusion detection algorithm based on convolutional neural network. In *DEStech Transactions on Engineering and Technology Research*; DEStech: Lancaster, PA, USA, 2017.
- 23. Mirsky, Y.; Doitshman, T.; Elovici, Y.; Shabtai, A. Kitsune: An ensemble of autoencoders for online network intrusion detection. *arXiv* **2018**, arXiv:1802.09089.
- Ahmim, A.; Maglaras, L.; Ferrag, M.A.; Derdour, M.; Janicke, H. A novel hierarchical intrusion detection system based on decision tree and rules-based models. In Proceedings of the 2019 15th International Conference on Distributed Computing in Sensor Systems (DCOSS), Santorini, Greece, 29–31 May 2019; pp. 228–233.
- Faker, O.; Dogdu, E. Intrusion detection using big data and deep learning techniques. In Proceedings of the 2019 ACM Southeast Conference, Kennesaw, GA, USA, 18–20 April 2019; pp. 86–93.
- Wang, B.; Su, Y.; Zhang, M.; Nie, J. A Deep Hierarchical Network for Packet-Level Malicious Traffic Detection. *IEEE Access* 2020, 8, 201728–201740. [CrossRef]
- Sun, P.; Liu, P.; Liu, C.; Lu, X.; Hao, R.; Chen, J. DL-IDS: extracting features using CNN-LSTM hybrid network for intrusion detection system. *Secur. Commun. Netw.* 2020, 2020, 8890306. [CrossRef]
- Mohammadpour, L.; Ling, T.C.; Liew, C.S.; Aryanfar, A. A Mean Convolutional Layer for Intrusion Detection System. *Secur. Commun. Netw.* 2020, 2020, 8891185. [CrossRef]
- Jiang, K.; Wang, W.; Wang, A.; Wu, H. Network intrusion detection combined hybrid sampling with deep hierarchical network. *IEEE Access* 2020, *8*, 32464–32476. [CrossRef]
- Shaukat, K.; Luo, S.; Varadharajan, V.; Hameed, I.A.; Xu, M. A survey on machine learning techniques for cyber security in the last decade. *IEEE Access* 2020, *8*, 222310–222354. [CrossRef]
- Shaukat, K.; Luo, S.; Chen, S.; Liu, D. Cyber Threat Detection Using Machine Learning Techniques: A Performance Evaluation Perspective. In Proceedings of the 2020 IEEE International Conference on Cyber Warfare and Security (ICCWS), Norfolk, VA, USA, 12–13 March 2020; pp. 1–6.
- 32. Shaukat, K.; Luo, S.; Varadharajan, V.; Hameed, I.A.; Chen, S.; Liu, D.; Li, J. Performance comparison and current challenges of using machine learning techniques in cybersecurity. *Energies* 2020, *13*, 2509. [CrossRef]
- Lin, W.H.; Lin, H.C.; Wang, P.; Wu, B.H.; Tsai, J.Y. Using convolutional neural networks to network intrusion detection for cyber threats. In Proceedings of the 2018 IEEE International Conference on Applied System Invention (ICASI), Tokyo, Japan, 13–17 April 2018; pp. 1107–1110.
- Eskandari, M.; Janjua, Z.H.; Vecchio, M.; Antonelli, F. Passban IDS: An intelligent anomaly-based intrusion detection system for IoT edge devices. *IEEE Internet Things J.* 2020, 7, 6882–6897. [CrossRef]
- Shaukat, K.; Alam, T.M.; Hameed, I.A.; Khan, W.A.; Abbas, N.; Luo, S. A Review on Security Challenges in Internet of Things (IoT). In Proceedings of the 2021 IEEE 26th International Conference on Automation and Computing (ICAC), Portsmouth, UK, 2–4 September 2020; pp. 1–6.
- Kirupakar, J.; Shalinie, S.M. Situation aware intrusion detection system design for industrial IoT gateways. In Proceedings of the 2019 IEEE International Conference on Computational Intelligence in Data Science (ICCIDS), Gurgaon, India, 6–7 September 2019; pp. 1–6.
- 37. Subbarayalu, V.; Surendiran, B.; Arun Raj Kumar, P. Hybrid network intrusion detection system for smart environments based on internet of things. *Comput. J.* 2019, 62, 1822–1839. [CrossRef]
- Yahyaoui, A.; Abdellatif, T.; Attia, R. Hierarchical anomaly based intrusion detection and localization in IoT. In Proceedings of the 2019 IEEE 15th International Wireless Communications & Mobile Computing Conference (IWCMC), Tangier, Morocco, 24–28 June 2019; pp. 108–113.
- Shaukat, K.; Alam, T.M.; Luo, S.; Shabbir, S.; Hameed, I.A.; Li, J.; Abbas, S.K.; Javed, U. A review of time-series anomaly detection techniques: A step to future perspectives. In Proceedings of the Future of Information and Communication Conference, Vancouver, BC, Canada, 29–30 April 2021; Springer: Cham, Switzerland, 2021; pp. 865–877.
- 40. Kalaria, R.; Kayes, A.; Rahayu, W.; Pardede, E. A Secure Mutual authentication approach to fog computing environment. *Comput. Secur.* **2021**, *111*, 102483. [CrossRef]
- 41. Liu, X.; Xie, L.; Wang, Y.; Zou, J.; Xiong, J.; Ying, Z.; Vasilakos, A.V. Privacy and security issues in deep learning: A survey. *IEEE Access* 2020, *9*, 4566–4593. [CrossRef]
- 42. Yang, H.; Yuan, J.; Li, C.; Zhao, G.; Sun, Z.; Yao, Q.; Bao, B.; Vasilakos, A.V.; Zhang, J. BrainIoT: Brain-Like Productive Services Provisioning with Federated Learning in Industrial IoT. *IEEE Internet Things J.* **2021**. [CrossRef]
- Mollah, M.B.; Azad, M.A.K.; Vasilakos, A. Secure data sharing and searching at the edge of cloud-assisted internet of things. IEEE Cloud Comput. 2017, 4, 34–42. [CrossRef]
- Dibaei, M.; Zheng, X.; Xia, Y.; Xu, X.; Jolfaei, A.; Bashir, A.K.; Tariq, U.; Yu, D.; Vasilakos, A.V. Investigating the prospect of leveraging blockchain and machine learning to secure vehicular networks: A survey. *IEEE Trans. Intell. Transp. Syst.* 2021, 1–18. [CrossRef]
- 45. Sugiyama, Y.; Goto, K. Design and implementation of a network emulator using virtual network stack. In Proceedings of the 7th International Symposium on Operations Research and Its Applications (ISORA'08), Lijiang, China, 31 October–3 November 2008; World Publ. Co.: Beijing, China, 2008; pp. 351–358.

- 46. Leblond, E.; Longo, G. Suricata IDPS and Its Interaction with Linux Kernel. In Proceedings of the netdev 1.1, Seville, Spain, 10–12 February 2016.
- 47. Merino, B. Instant Traffic Analysis with Tshark How-To; Packt Publishing Ltd.: Birmingham, UK, 2013.
- Azizjon, M.; Jumabek, A.; Kim, W. 1D CNN based network intrusion detection with normalization on imbalanced data. In Proceedings of the 2020 IEEE International Conference on Artificial Intelligence in Information and Communication (ICAIIC), Fukuoka, Japan, 19–21 February 2020; pp. 218–224.
- Althubiti, S.A.; Jones, E.M.; Roy, K. LSTM for anomaly-based network intrusion detection. In Proceedings of the 2018 IEEE 28th International Telecommunication Networks and Applications Conference (ITNAC), Sydney, Australia, 21–23 November 2018; pp. 1–3.
- Almseidin, M.; Alzubi, M.; Kovacs, S.; Alkasassbeh, M. Evaluation of machine learning algorithms for intrusion detection system. In Proceedings of the 2017 IEEE 15th International Symposium on Intelligent Systems and Informatics (SISY), Subotica, Serbia, 14–16 September 2017; pp. 000277–000282.
- 51. Thoma, M. Analysis and optimization of convolutional neural network architectures. arXiv 2017, arXiv:1707.09725.
- Krizhevsky, A.; Sutskever, I.; Hinton, G. ImageNet Classification with Deep Convolutional Neural Networks. Neural Inf. Process. Syst. 2012, 25. [CrossRef]
- Bansal, A.; Kaur, S. Extreme gradient boosting based tuning for classification in intrusion detection systems. In Proceedings of the International Conference on Advances in Computing and Data Sciences, Dehradun, India, 20–21 April 2018; Springer: Singapore, 2018; pp. 372–380.
- 54. Gamage, S.; Samarabandu, J. Deep learning methods in network intrusion detection: A survey and an objective comparison. *J. Netw. Comput. Appl.* **2020**, *169*, 102767. [CrossRef]
- Elmasry, W.; Akbulut, A.; Zaim, A.H. Evolving deep learning architectures for network intrusion detection using a double PSO metaheuristic. *Comput. Netw.* 2020, 168, 107042. [CrossRef]
- 56. Krishnan, P.; Duttagupta, S.; Achuthan, K. VARMAN: Multi-plane security framework for software defined networks. *Comput. Commun.* 2019, 148, 215–239. [CrossRef]
- 57. Gu, J.; Lu, S. An effective intrusion detection approach using SVM with naïve Bayes feature embedding. *Comput. Secur.* **2021**, 103, 102158. [CrossRef]
- Sharafaldin, I.; Lashkari, A.H.; Ghorbani, A.A. Toward generating a new intrusion detection dataset and intrusion traffic characterization. In Proceedings of the 4th International Conference on Information Systems Security and Privacy (ICISSP), Prague, Czech Republic, 23–25 February 2018; pp. 108–116.