

Cochrane Database of Systematic Reviews

Reminder systems to improve patient adherence to tuberculosis clinic appointments for diagnosis and treatment (Review)

Liu Q, Abba K, Alejandria MM, Sinclair D, Balanag VM, Lansang MAD

Liu Q, Abba K, Alejandria MM, Sinclair D, Balanag VM, Lansang MAD. Reminder systems to improve patient adherence to tuberculosis clinic appointments for diagnosis and treatment. *Cochrane Database of Systematic Reviews* 2014, Issue 11. Art. No.: CD006594. DOI: 10.1002/14651858.CD006594.pub3.

www.cochranelibrary.com

Reminder systems to improve patient adherence to tuberculosis clinic appointments for diagnosis and treatment (Review)

Copyright © 2014 The Authors. Cochrane Database of Systematic Reviews published by John Wiley & Sons, Ltd. on behalf of The Cochrane Collaboration.

WILEY



TABLE OF CONTENTS

HEADER
ABSTRACT
PLAIN LANGUAGE SUMMARY
SUMMARY OF FINDINGS
BACKGROUND
OBJECTIVES
METHODS
RESULTS
Figure 1
Figure 2
Figure 3
DISCUSSION
AUTHORS' CONCLUSIONS
ACKNOWLEDGEMENTS
REFERENCES
CHARACTERISTICS OF STUDIES
DATA AND ANALYSES
Analysis 1.1. Comparison 1 TB treatment: reminder versus none, Outcome 1 Attendance at single clinic appointment
Analysis 1.2. Comparison 1 TB treatment: reminder versus none, Outcome 2 TB cure or treatment completion
Analysis 2.1. Comparison 2 TB treatment: comparison of different reminders, Outcome 1 Attendance at single clinic 40
appointment
Analysis 2.2. Comparison 2 TB treatment: comparison of different reminders, Outcome 2 TB cure or treatment completion 41
Analysis 3.1. Comparison 3 TB prophylaxis: reminder versus none, Outcome 1 Attendance at single clinic appointment 41
Analysis 3.2. Comparison 3 TB prophylaxis: reminder versus none, Outcome 2 Attendance at final clinic appointment
Analysis 4.1. Comparison 4 Skin test reading: reminder versus none, Outcome 1 Attendance at single clinic appointment 42
Analysis 5.1. Comparison 5 Skin test reading: comparison of different reminders, Outcome 1 Attendance at single clinic 43
appointment
ADDITIONAL TABLES
WHAT'S NEW
CONTRIBUTIONS OF AUTHORS
DECLARATIONS OF INTEREST
SOURCES OF SUPPORT
DIFFERENCES BETWEEN PROTOCOL AND REVIEW
INDEX TERMS

[Intervention Review]

Reminder systems to improve patient adherence to tuberculosis clinic appointments for diagnosis and treatment

Qin Liu¹, Katharine Abba², Marissa M Alejandria³, David Sinclair⁴, Vincent M Balanag⁵, Mary Ann D Lansang³

¹China Effective Health Care Network, School of Public Health & Management, Chongqing Medical University, Chongqing, China. ²International Health Group, Liverpool School of Tropical Medicine, Liverpool, UK. ³Department of Clinical Epidemiology and Section of Infectious Diseases, Department of Medicine, Philippine General Hospital, University of the Philippines, Manila, Philippines. ⁴Department of Clinical Sciences, Liverpool School of Tropical Medicine, Liverpool, UK. ⁵Lung Center of the Philippines, Quezon City, Philippines

Contact address: Qin Liu, China Effective Health Care Network, School of Public Health & Management, Chongqing Medical University, No.1 YixueYuan Road, Chongqing, 400016, China. liuqin81622@163.com.

Editorial group: Cochrane Infectious Diseases Group. **Publication status and date:** Unchanged, published in Issue 11, 2014.

Citation: Liu Q, Abba K, Alejandria MM, Sinclair D, Balanag VM, Lansang MAD. Reminder systems to improve patient adherence to tuberculosis clinic appointments for diagnosis and treatment. *Cochrane Database of Systematic Reviews* 2014, Issue 11. Art. No.: CD006594. DOI: 10.1002/14651858.CD006594.pub3.

Copyright © 2014 The Authors. Cochrane Database of Systematic Reviews published by John Wiley & Sons, Ltd. on behalf of The Cochrane Collaboration. This is an open access article under the terms of the Creative Commons Attribution-Non-Commercial Licence, which permits use, distribution and reproduction in any medium, provided the original work is properly cited and is not used for commercial purposes.

ABSTRACT

Background

People with active tuberculosis (TB) require six months of treatment. Some people find it difficult to complete treatment, and there are several approaches to help ensure completion. One such system relies on reminders, where the health system prompts patients to attend for appointments on time, or re-engages people who have missed or defaulted on a scheduled appointment.

Objectives

To assess the effects of reminder systems on improving attendance at TB diagnosis, prophylaxis, and treatment clinic appointments, and their effects on TB treatment outcomes.

Search methods

We searched the Cochrane Infectious Diseases Group Specialized Register, Cochrane Effective Practice and Organization of Care Group Specialized Register, CENTRAL, MEDLINE, EMBASE, LILACS, CINAHL, SCI-EXPANDED, SSCI, *m*RCT, and the *Indian Journal of Tuberculosis* without language restriction up to 29 August 2014. We also checked reference lists and contacted researchers working in the field.

Selection criteria

Randomized controlled trials (RCTs), including cluster RCTs and quasi-RCTs, and controlled before-and-after studies comparing reminder systems with no reminders or an alternative reminder system for people with scheduled appointments for TB diagnosis, prophylaxis, or treatment.

Data collection and analysis

Two review authors independently extracted data and assessed the risk of bias in the included trials. We compared the effects of interventions by using risk ratios (RR) and presented RRs with 95% confidence intervals (CIs). Also we assessed the quality of evidence using the GRADE approach.



Main results

Nine trials, including 4654 participants, met our inclusion criteria. Five trials evaluated appointment reminders for people on treatment for active TB, two for people on prophylaxis for latent TB, and four for people undergoing TB screening using skin tests. We classified the interventions into 'pre-appointment' reminders (telephone calls or letters prior to a scheduled appointment) or 'default' reminders (telephone calls, letters, or home visits to people who had missed an appointment).

For people being treated for active TB, clinic attendance and TB treatment completion were higher in people receiving pre-appointment reminder phone-calls (clinic attendance: 66% versus 50%; RR 1.32, 95% CI 1.10 to 1.59, one trial (USA), 615 participants, *low quality evidence*; TB treatment completion: 100% versus 88%; RR 1.14, 95% CI 1.02 to 1.27, one trial (Thailand), 92 participants, *low quality evidence*). Clinic attendance and TB treatment completion were also higher with default reminders (letters or home visits) (clinic attendance: 52% versus 10%; RR 5.04, 95% CI 1.61 to 15.78, one trial (India), 52 participants, *low quality evidence*; treatment completion: RR 1.17, 95% CI 1.11 to 1.24, two trials (Iraq and India), 680 participants, *moderate quality evidence*).

For people on TB prophylaxis, clinic attendance was higher with a policy of pre-appointment phone-calls (63% versus 48%; RR 1.30, 95% CI 1.07 to 1.59, one trial (USA), 536 participants); and attendance at the final clinic was higher with regular three-monthly phone-calls or nurse visits (93% versus 65%, one trial (Spain), 318 participants).

For people undergoing screening for TB, three trials of pre-appointment phone-calls found little or no effect on the proportion of people returning to clinic for the result of their skin test (three trials, 1189 participants, *low quality evidence*), and two trials found little or no effect with take home reminder cards (two trials, 711 participants). All four trials were conducted among healthy volunteers in the USA.

Authors' conclusions

Policies of sending reminders to people pre-appointment, and contacting people who miss appointments, seem sensible additions to any TB programme, and the limited evidence available suggests they have small but potentially important benefits. Future studies of modern technologies such as short message service (SMS) reminders would be useful, particularly in low-resource settings.

15 April 2019

Update pending

Studies awaiting assessment

The CIDG is currently examining a search conducted up to 18 Jul, 2018 for potentially relevant studies. These studies have not yet been incorporated into this Cochrane Review.

PLAIN LANGUAGE SUMMARY

Reminder systems to improve patient attendance at tuberculosis clinics

This Cochrane Review summarizes trials evaluating the effects of reminder systems on attendance at tuberculosis (TB) clinics and completion of TB treatment. After searching for relevant trials up to 29 August 2014, we included nine trials, including 4654 people.

What are reminder systems and how might they help?

Effective treatment for TB requires people to take multiple drugs daily for at least six months. Consequently, once they start to feel well again, some patients stop attending clinics and stop taking their medication which can lead to the illness returning and the development of drug resistance. One strategy the World Health Organization recommends is that an appointed person (a health worker or volunteer) watches the person take their medication everyday (called direct observation). Other strategies include reminder systems to prompt patients to attend for appointments on time, or to re-engage people who have missed or defaulted on a scheduled appointment. These prompts may be in the form of telephone calls or letters before the next scheduled appointment ("pre-appointment reminders"), or phone calls, letters, or home visits after a missed appointment ("default reminders").

What the research says:

For people being treated for active TB:

- More people attended the clinic and completed TB treatment with pre-appointment reminder phone-calls (low quality evidence).

- More people attended the clinic and completed TB treatment with a policy of default reminders (*low and moderate quality evidence respectively*).

For people on TB prophylaxis:



- More people attended the clinic with pre-appointment phone-calls, and the number attending the final clinic was higher with threemonthly phone-calls or nurse home visits.

For people undergoing screening for TB:

- Similar numbers of people attended clinic for skin test reading with and without pre-appointment phone-calls (low quality evidence).
- Similar numbers of people attended clinic for skin test reading with and without take home reminder cards.

SUMMARY OF FINDINGS

Summary of findings for the main comparison. Summary of findings table 1

TB treatment: pre-appointment reminder versus no reminder

Patient or population: People on TB treatment

Settings: Outpatient clinic

Intervention: Pre-appointment reminder

Comparison: No reminder

Outcomes	Illustrative comparative risks* (95% CI)		Relative effect (95% CI)	No of participants (trials)	Quality of the evi- dence
	Assumed risk	Corresponding risk		(11110)	(GRADE)
	No reminder	Pre-appointment reminder	-		
Attendance at single	50 per 100	66 per 100	RR 1.32	615	$\Phi\Phi \odot \odot$
clinic appointment		(55 to 80)	(1.10 to 1.59)	(1 trial)	low ^{1,2}
Completion of TB treat-	88 per 100	100 per 100	RR 1.14	92 (1 trial)	⊕⊕⊝⊝
ment		(90 to 100)	(1.02 to 1.27)	(1 trial)	low ^{3,4,5}

The basis for the **assumed risk** is the median control group risk across studies. The **corresponding risk** (and its 95% CI) is based on the assumed risk in the comparison group and the **relative effect** of the intervention (and its 95% CI).

CI: Confidence interval; RR: Risk ratio.

GRADE Working Group grades of evidence

High quality: Further research is very unlikely to change our confidence in the estimate of effect.

Moderate quality: Further research is likely to have an important impact on our confidence in the estimate of effect and may change the estimate.

Low quality: Further research is very likely to have an important impact on our confidence in the estimate of effect and is likely to change the estimate.

Very low quality: We are very uncertain about the estimate.

¹Downgraded by 1 for serious risk of bias: This trial was quasi-randomized and is at high risk of selection bias.

²Downgraded by 1 for serious indirectness: Clinic attendance in this single trial from the USA is very low. It is unclear whether DOTS was implemented at the trial site, and the findings may not be easily generalizable elsewhere

³Downgraded by 1 for serious risk of bias: No details of randomization are provided and the risk of selection bias.

⁴Downgraded by 1 for serious imprecision: This trial is very underpowered to detect this effect.

⁵No serious indirectness: This is a single trial of pre-appointment phone call reminders in adults from Thailand where DOTS was being implemented. Although its findings may not be easily generalized to all settings, it is likely to be similar to TB-endemic settings in developing countries.

Cochrane Library

Summary of findings 2. Summary of findings table 2

TB treatment: defaulter reminder versus no reminder

Patient or population: People on TB treatment Settings: Outpatient clinic Intervention: Default reminder Comparison: No reminder

Outcomes	Illustrative comparative risks* (95% CI)		Relative effect (95% CI)	No of participants (trials)	Quality of the evidence (GRADE)
	Assumed risk	Corresponding risk		((
	No reminder	Defaulter reminder	-		
Attendance at single	10 per 100	52 per 100	RR 5.04	52	⊕⊕ ⊝⊝
clinic appointment		(17 to 100)	(1.61 to 15.78)	(1 trial)	low ^{1,2,3}
Completion of TB treat- ment	78 per 100	91 per 100 (87 to 97)	RR 1.17 (1.11 to 1.24)	680 (2 trials)	⊕⊕⊕⊙ moderate ^{4,5,6,7}

The basis for the **assumed risk** is the median control group risk across studies. The **corresponding risk** (and its 95% CI) is based on the assumed risk in the comparison group and the **relative effect** of the intervention (and its 95% CI).

CI: Confidence interval; RR: Risk ratio.

GRADE Working Group grades of evidence

High quality: Further research is very unlikely to change our confidence in the estimate of effect.

Moderate quality: Further research is likely to have an important impact on our confidence in the estimate of effect and may change the estimate.

Low quality: Further research is very likely to have an important impact on our confidence in the estimate of effect and is likely to change the estimate.

Very low quality: We are very uncertain about the estimate.

¹No serious risk of bias: This trial was at low risk of selection bias, but was unblinded.

²Downgraded by 1 for serious indirectness: This outcome was only reported from a single trial setting in India where DOTS was not implemented and attendance at clinic was very low. The result may not be easily generalizable elsewhere.

³Downgraded by 1 for serious imprecision: This trial was underpowered to confidently detect clinically important effects.

⁴No serious risk of bias: Both trials were at low risk of selection bias.

⁵No serious inconsistency: This finding was consistent across trials.

⁶Downgraded by 1 for serious indirectness: The two trials were conducted in Iraq and India and DOTS was only implemented in the Iraq trial. One trial used home visits and one used reminder letters. The findings may not be easily generalized to all settings, and interventions may need adapting to the local context. ⁷No serious imprecision: The trials are adequately powered to detect this effect.

Summary of findings 3. Summary of findings table 3

TB skin testing: pre-appointment reminder versus no reminder

Patient or population: People at risk of TB

Settings: Outpatient clinic

Intervention: Pre-appointment reminder

Comparison: No reminder

Outcomes	Illustrative comparative risks* (95% CI)		Relative effect (95% CI)	No of participants (trials)	Quality of the evi- dence
	Assumed risk	Corresponding risk		(()))	(GRADE)
	No reminder	Pre-appointment reminder			
Attendance at clinic	60 per 100	63 per 100 (55 to 72)	RR 1.06 (0.92 to 1.21)	1189 (3 trials)	⊕⊕⊙⊙ low ^{1,2}

The basis for the **assumed risk** is the median control group risk across studies. The **corresponding risk** (and its 95% CI) is based on the assumed risk in the comparison group and the **relative effect** of the intervention (and its 95% CI).

CI: Confidence interval; **RR:** Risk ratio.

GRADE Working Group grades of evidence

High quality: Further research is very unlikely to change our confidence in the estimate of effect.

Moderate quality: Further research is likely to have an important impact on our confidence in the estimate of effect and may change the estimate.

Low quality: Further research is very likely to have an important impact on our confidence in the estimate of effect and is likely to change the estimate.

Very low quality: We are very uncertain about the estimate.

¹Downgraded by 1 for serious risk of bias: Two trials are quasi-RCTs and at high risk of selection bias. The third provides few details of randomization and is at unclear risk. ²Downgraded by 1 for serious indirectness: All three trials were conducted in the USA between 1983 and 1997, and the results may not be easily generalized to elsewhere.

BACKGROUND

Description of the condition

Tuberculosis (TB) is caused by infection with *Mycobacterium tuberculosis*, and spreads from person to person through inhalation of droplets nuclei. As a cause of human suffering, death, and impoverishment, TB ranks among the leading infectious diseases. In 2012, there were an estimated 8.6 million incident cases of TB and 1.3 million TB-related deaths worldwide (WHO 2013).

In some settings, groups of people considered to be at high risk may be screened for latent TB infection using Purified Protein Derivative (PPD) tests (also known as tuberculin skin tests), such as the Mantoux or Heaf tests, or the more recently developed interferongamma blood tests. PPD tests involve injecting a protein derivative of the *M. tuberculosis* bacillus into the skin, waiting 48 to 72 hours, and then measuring any localized swelling (or induration) of the skin around the injection site. People with positive results may then undergo further tests to detect or exclude active TB. Latent TB is treated for up to 12 months with antituberculous drugs to clear the latent infection and prevent the development of active disease; termed 'TB prophylaxis'.

The standard method for diagnosing active pulmonary TB (PTB) is sputum microscopy and culture, where people provide two or three sputum samples, including an early morning sample, collected on separate occasions. Patients are advised to return to the clinic to receive the results, and those with positive results are then referred for treatment. More recently, the World Health Organization (WHO) has also recommended the use of a rapid molecular diagnostic test, known as Xpert[®] MTB/RIF, which can provide results within two hours (WHO 2011;Steingart 2014).

Treatment for active TB requires patients to take multiple medications for at least six months. The standard regimen currently recommended by the WHO includes four drugs for two months (the intensive phase), followed by two drugs for four months (the consolidation phase) (WHO 2003a).

Poor adherence to antituberculous treatment may lead to treatment failure and relapse (Ormerod 1991), drug resistance (Weis 1994; Mitchison 1998), and prolonged and expensive therapy that is less likely to be successful than the treatment of drug-susceptible TB (Goble 1993). Poor adherence also results in increased transmission rates of the tubercle bacilli, morbidity, and cost to the TB control programmes (Johansson 1999).

Description of the intervention

Adherence to a TB diagnosis and treatment programme requires accessible and appropriate health care, and a number of interventions have been used to promote adherence (WHO 2003b). Directly observed therapy (DOT), where an appointed agent (health worker, community volunteer, or family member) watches the patient swallow their medication each day, has been the mainstay of adherence promotion since its introduction in the 1990s, and the randomized evidence of its effects is summarized in a previous systematic review (Volmink 2007).

Reminder systems are policies implemented by the health service to improve or maintain attendance at appointments or adherence to treatment. The reminders may consist of home visits to patients, letters, telephone calls, e-mails or short message service (SMS) text messages (Thilakavathi 1993; Green 2003), and may be undertaken by health service staff, volunteers, or community members. They may sometimes include a health education component; explaining to the patient the benefits of attending appointments and taking medication. In this review we classify the reminder systems into:

- Pre-appointment reminders; defined as any action to contact patients shortly before they are due to take their medication or attend a healthcare appointment, and remind them to take their medication or attend their appointment, and
- Default reminders (sometimes called 'defaulter actions' or 'late patient tracers'); defined as actions undertaken when a patient fails to keep an appointment. They generally aim to re-establish contact with the patient, to find out why they did not attend, and to encourage re-engagement with services.

This Cochrane Review is one of several published, planned, or in progress to evaluate different strategies to promote adherence:

- Reminder systems to improve patient adherence to TB clinic appointments for diagnosis and treatment: reminding patients to keep an appointment and actions taken when patients fail to keep an appointment (this review).
- DOT: an appointed agent (health worker, community volunteer, family member) directly monitors people swallowing their antituberculous drugs (Volmink 2007). (This is one of the five components of the wider strategy called 'DOTS' (the directly observed treatment, short course), which remains at the heart of global Stop TB Strategy (WHO 2006)).
- Patient education and counselling for promoting adherence to treatment for TB: provision of information or one-to-one or group counselling about TB and the need to complete treatment (M'Imunya 2012).
- Material incentives and enablers in the management of TB: cash or vouchers for patients to promote their return for the results of tests or to take prescribed treatments (Lutge 2012).
- Staff motivation and supervision: training and management processes that aim to improve how providers care for people with TB.
- Peer assistance: people from the same social group helping someone with TB return to the health service by prompting or accompanying them.

How the intervention might work

Reminders are not newly developed interventions, and some national treatment programmes use one or both types of reminders as standard procedure. For example, in South Africa, the TB control programme uses a client-held card and a clinic card where the next appointment is recorded, which serve as a pre-appointment reminder to both the patients and the health workers (National Department of Health South Africa 2014). In 1988 to 1989, the national treatment programme manuals in India recommended defaulter reminders to contact patients who did not return to the clinic for their fortnightly drug collection, on the first day after a missed appointment and then on the fourth day (Jagota 1996). In Malaysia, where DOT is used, when patients have missed more than seven consecutive days of treatment, a specialist tracing team visits their home to find out why they have not attended the clinic for treatment. Another visit is made if the patient subsequently fails to attend (O'Boyle 2002).



Due to increasing MDR-TB prevalence in many countries, actions to remind patients about attending clinic appointments for diagnosis and treatment play an important role in preventing multi-drug resistance to anti-TB drugs. In this review, we look at the effects of reminders in two aspects: (1) whether a single reminder action has any potential efficacy on attendance at the next TB clinic appointment; and (2) whether a policy of regularly reminding patients who missed their appointments could improve their outcomes including TB cure or treatment completion.

Why it is important to do this review

Reminder systems as strategies to improve patients' adherence to TB screening, diagnosis, and treatment have not been reviewed systematically before. This Cochrane Review seeks to fill the gap in evidence, and highlight where more research might be needed.

OBJECTIVES

To assess the effects of reminder systems on improving attendance at TB diagnosis, prophylaxis, and treatment clinic appointments, and their effects on TB treatment outcomes.

METHODS

Criteria for considering studies for this review

Types of studies

- Randomized controlled trials (RCTs) including cluster RCTs and quasi-RCTs.
- Controlled before-and-after studies (CBAs).

Types of participants

- Children and adults in any setting who require treatment for TB. This includes people with PTB (diagnosed by sputum microscopy, culture, or both, regardless of HIV status), smearnegative PTB (diagnosed by symptoms and chest radiograph findings, or other diagnostic tests, regardless of HIV status), or extrapulmonary TB (diagnosed by signs or symptoms and histopathology, sputum acid-fast bacilli smear, culture, or both, imaging studies or polymerase chain reaction (PCR)).
- Children and adults in any setting with TB infection who require prophylaxis against TB.
- Children and adults in any setting referred (including selfreferred) to TB diagnostic or screening services.

Types of interventions

Interventions

- Any actions taken to remind patients to take their TB medication or attend appointments (pre-appointment reminders).
- Any actions to contact patients who have missed an appointment (default reminders).

Controls

- No reminders.
- Other kinds of reminder actions or other interventions to improve adherence.

Types of outcome measures

Primary outcomes

- Completion of TB diagnostics.
- Completion of screening process.
- Commencement of prophylactic treatment.
- Commencement of curative treatment.
- Completion of prophylactic treatment.
- Completion of curative treatment.
- Cure.
- Incidence of active TB (in studies of prophylactic treatment).

Secondary outcomes

- Any measure of adherence to treatment or attendance at appointments.
- Any measure of patient involvement or patient satisfaction.
- Any adverse event (for example, elevated liver enzymes, optic neuritis).

Search methods for identification of studies

We attempted to identify all relevant studies regardless of language or publication status (published, unpublished, in press, and in progress).

Databases

We searched the following databases using the search terms and strategy described in Table 1: Cochrane Infectious Diseases Group Specialized Register (29 August 2014); Cochrane Effective Practice and Organization of Care Group Specialized Register (29 August 2014); Cochrane Central Register of Controlled Trials (CENTRAL), published in *The Cochrane Library* (2014, Issue 8); MEDLINE (1966 to 29 August 2014); EMBASE (1974 to 29 August 2014); LILACS (1982 to 29 August 2014); CINAHL (1982 to 29 August 2014); Science Citation Index Expanded (SCI-EXPANDED; 1945 to 29 August 2014); and the Social Sciences Citation Index (SSCI; 1956 to 29 August 2014). We also searched the *meta*Register of Controlled Trials (*m*RCT) using the terms: 'tuberculosis' and '(reminder OR compliance)' (29 August 2014).

Researchers and organizations

For unpublished and ongoing trials, we contacted study authors and other researchers working in the field and the following organizations: WHO; the Tuberculosis Trials Consortium (TBTC); the International Union against TB and Lung Diseases (IUATLD); the European Developing Countries Clinical Trials Programme (EDCTP); and the Global Partnership to Stop TB.

Non-indexed journals

We searched the online *Indian Journal of Tuberculosis* from 1983 to 29 August 2014 using 'tuberculosis' and '(reminder OR compliance)' as search terms.

Reference lists

We also checked the reference lists of all studies identified by the above methods.



Data collection and analysis

Selection of studies

KA and MAL independently applied the inclusion criteria to all identified trials, and screened all citations and abstracts identified by the search strategy to exclude trials that clearly did not meet the inclusion criteria. If either review author judged that the trial might be eligible for inclusion, we obtained the full paper. After obtaining full reports of all potentially eligible studies, KA and QL assessed these for inclusion in the review using a pre-designed eligibility form based on the inclusion criteria and resolved any disagreements by discussion with a third author (MAL). We also scrutinized publications to ensure that each trial was included only once. We excluded studies that did not meet the inclusion criteria and documented the reasons for exclusion in the table of 'Characteristics of excluded studies'.

Data extraction and management

MA and VB independently extracted the data using a tailored data extraction form. We extracted data on trial design, methods, participant characteristics, interventions, and outcomes. For dichotomous data, we extracted the number of events of interest, the total number randomized to each group, and the total number analysed. For continuous data, we extracted the number of participants randomized, the number analysed, and the number of participants in each group; and also the arithmetic means and their standard deviations for some variables. We contacted trial authors to obtain missing information and to clarify issues. We resolved discrepancies by discussion with a third author (QL).

Assessment of risk of bias in included studies

MA and VB independently assessed the risk of bias in each included trial using the Cochrane Collaboration's tool for assessing the risk of bias (Higgins 2011). For RCTs and quasi-RCTs, we assessed the random sequence generation, allocation concealment, blinding of outcome assessment, incomplete outcome data, selective outcome reporting, and 'other bias'. For each included trial, the two review authors independently described the procedures that the trial authors reported for each domain and then made a decision relating to the risk of bias for that domain by assigning a judgement of 'low risk' of bias, 'high risk' of bias, or 'unclear risk' of bias. We also contacted the trial authors when essential information to judge quality was missing. We resolved any disagreements by discussion and by consulting a third review author (QL) when necessary.

Measures of treatment effect

We calculated risk ratios (RRs) with 95% confidence intervals (CI) for dichotomous data.

Unit of analysis issues

We did not include any cluster-RCTs in our review, so the intracluster correlation coefficients (ICC) estimates were inappropriate.

Dealing with missing data

In order to appropriately describe the trial results, we contacted the trial authors to request missing data. We presented the results of the trials individually using an available-case analysis.

Assessment of heterogeneity

We tested for heterogeneity using the Chi² test for heterogeneity with a cut-off of P < 0.10 and the I² statistic, with > 50% indicating statistical significant heterogeneity.

Assessment of reporting biases

Statistical assessment of potential publication bias was not possible given the small number of eligible trials.

Data synthesis

QL undertook the analyses using Review Manager 5 in consultation with the other review authors. All trials reported only dichotomous data, so we have expressed trial results as risk ratio (RR) with its 95% Cls for each outcome. When significant statistical heterogeneity was present and it was appropriate to combine the data, we used the random-effects model. We stratified the analysis by the type of reminder (pre-appointment reminders, default reminders), and trial design. For future updates, we will use the methods outlined in the protocol to handle other types of data that may become available (for example, continuous data, or analysis of cluster trials, or controlled before-and-after studies).

We used the GRADE approach to assess and grade the quality of evidence of primary outcomes. The quality rating across studies has four levels: high, moderate, low, or very low. RCTs are initially categorized as high quality but can be downgraded after assessment of five criteria: risk of bias, consistency, directness, imprecision, and publication bias (Guyatt 2008).

Subgroup analysis and investigation of heterogeneity

We had planned to perform subgroup analysis, with subgroups defined by the participant age (adults or children), sex, setting (for example, rural or urban, high- or low-income country), special populations (people with HIV/AIDS, intravenous drug users, refugees, asylum seekers, homeless people, and alcoholics), type of reminder (for example, letters, telephone calls, home visits, type of person contacting the patient), prophylactic or curative treatment, new cases or those who have previously interrupted treatment, method of diagnosis used, and type of treatment programme (for example, DOT, or mainly self-administered). However, due to the small number of trials included in the review, we could not investigate heterogeneity using subgroups as previously planned.

Sensitivity analysis

We conducted a sensitivity analysis excluding trials with high risk of bias to investigate the robustness of the results to the various risk of bias components.

RESULTS

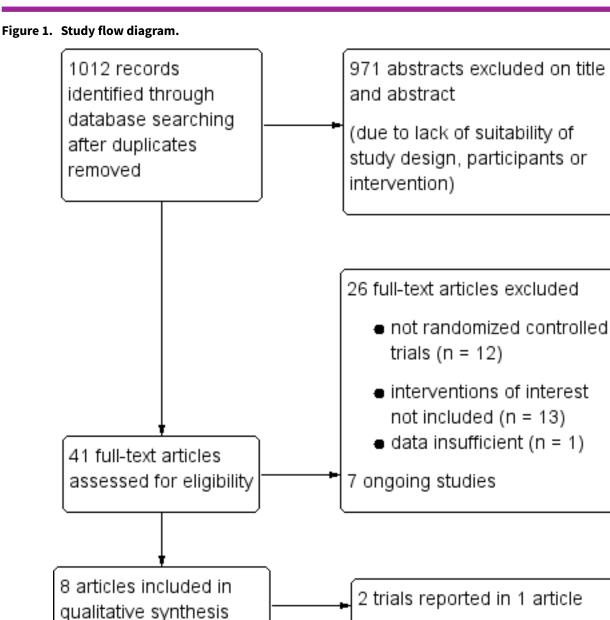
Description of studies

See: Characteristics of included studies; Characteristics of excluded studies; Characteristics of ongoing studies; and Table 2.

Results of the search

Figure 1 shows the summary of the trial selection process.





We obtained 1012 titles and abstracts after removal of duplicates from the electronic search of databases, and no additional articles from contacting researchers or screening reference lists. We judged 41 articles as potentially eligible after abstract screening and assessed the full-text articles for inclusion or exclusion. Seven studies are currently ongoing (CTRI/2011/07/001889; ISRCTN46846388; NCT01471977; NCT01549457; NCT01690754; NCT02082340; PACTR201307000583416).

9 trials included

in meta-analysis

Included studies

Nine trials involving 4654 participants met our inclusion criteria, of which two were reported in a single publication (Roberts 1983a; Roberts 1983b).



Type of intervention

Pre-appointment reminders

Two individually quasi-RCTs (Tanke 1994; Cheng 1997) and four individually RCTs (Roberts 1983a; Roberts 1983b; Salleras Sanmarti 1993; Kunawararak 2011) evaluated pre-appointment reminders.

Roberts 1983a compared eight groups receiving four types of return reminders, including postcard, telephone call, direct personto-person, and take-home card in combination with two types of authority sources (experts and non-experts). Roberts 1983b compared 12 groups receiving a combination of two types of message on the importance of returning (enhanced versus standard), two types of reminders (take-home card versus no reminder card), and three types of overt commitment to return (verbal, verbal plus written agreement, or no commitment).

Except for one trial (Kunawararak 2011), all the other trials had more than one intervention arm. Kunawararak 2011 compared DOTS plus a daily mobile phone call reminder with DOTS only. Cheng 1997 applied five types of intervention for following up the TB test reading, of which the intervention of interest for this review was the reminder phone call in group 2. Tanke 1994 compared no message with four types of automated telephone reminders (basic reminder, basic reminder plus authority endorsement, basic reminder plus importance statement, and basic reminder plus importance statement plus authority endorsement) for patients scheduled for three different clinic appointments. Salleras Sanmarti 1993 compared three types of intervention with a control; the interventions in groups one and two (telephone call reminder and home visit by specialized nursing personnel) met our inclusion criteria.

Default reminders

Three individually RCTs met our inclusion criteria (Krishnaswami 1981; Paramasivan 1993; Mohan 2003). Krishnaswami 1981 compared the effectiveness of two kinds of default reminders, a home visit and if necessary up to another three visits compared with a reminder letter the first time and if necessary a home visit once. Paramasivan 1993 and Mohan 2003 compared reminder letters or routine home visiting for patients missing an appointment with a control group without reminders. In Mohan 2003, the home visitors also carried out health education for the patient and his/her family.

Countries

Most of the trials assessing pre-appointment reminders were carried out in the USA (Roberts 1983a; Roberts 1983b; Tanke 1994; Cheng 1997), except one trial carried out in Spain (Salleras Sanmarti 1993) and one in Thailand (Kunawararak 2011). Of the trials assessing default reminders, two were carried out in India (Krishnaswami 1981; Paramasivan 1993) and one in Iraq (Mohan 2003).

Participants

For pre-appointment reminders:

- One was conducted in new sputum smear positive PTB patients including both non-MDR-TB and MDR-TB (Kunawararak 2011).
- One was conducted in primary school children undergoing TB chemoprophylaxis (Salleras Sanmarti 1993).
- Three trials assessed the effectiveness of different reminders on the tuberculin skin test return in different trial populations: Cheng 1997 studied children aged 1 to 12 years; and Roberts 1983a/Roberts 1983b studied college students who were volunteers in a university-sponsored TB detection drive.
- One was conducted in a wide range of age groups receiving TB diagnosis, TB chemoprophylaxis, or treatment (Tanke 1994).

For default reminders, all three trials were conducted among patients undergoing treatment for active TB:

- Krishnaswami 1981 included patients aged 12 years or more with radiographic evidence of TB but negative smears.
- Paramasivan 1993 studied newly diagnosed adult sputum smear-positive PTB patients.
- Mohan 2003 studied new smear-positive PTB patients who delayed coming to collect drugs at the health centre for at least three days after a scheduled appointment.

Setting

The six pre-appointment reminder trials were performed in different settings, including a children's national medical centre (Cheng 1997), clinics (Tanke 1994), a public hospital (Kunawararak 2011), a primary school (Salleras Sanmarti 1993), and a university (Roberts 1983a; Roberts 1983b). All three default reminder trials were performed in clinics (Krishnaswami 1981; Paramasivan 1993; Mohan 2003).

Outcomes

The main outcomes assessed in the pre-appointment reminder trials were the number of patients who adhered to a scheduled appointment and cure, defined in the protocol; and for default reminders, the number of patients who completed treatment.

Excluded studies

Twenty-six studies that initially seemed to fit the inclusion criteria were eventually excluded for the reasons given in the table of Characteristics of excluded studies. The most common reasons for exclusion were no intervention of interest included and inappropriate study design (such as, non-randomized clinical trials).

Risk of bias in included studies

Our assessment of risk of bias is summarized in the Characteristics of included studies table, Figure 2, and Figure 3.



Figure 2. Risk of bias graph: review authors' judgements about each risk of bias item presented as percentages across all included trials.

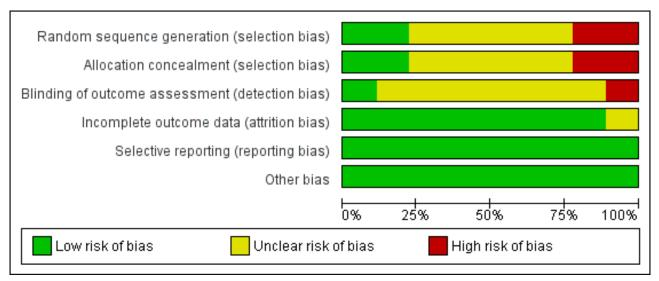





Figure 3. Risk of bias summary: review authors' judgements about each risk of bias item for each included trial.



Allocation

For pre-appointment reminder trials, two trials used a quasi-RCT design (Tanke 1994; Cheng 1997), and the remaining four trials used a RCT design (Roberts 1983a; Roberts 1983b; Salleras Sanmarti 1993; Kunawararak 2011). Cheng 1997 allocated by day of the week; for Tanke 1994, within each five-week period each message variation was used once on each weekday and different variations were used each day of a given week by a computergenerated system. The allocation generation in four RCTs was not clearly documented. In all the included trials on pre-appointment reminders, concealment of allocation was not clearly documented.

Reminder systems to improve patient adherence to tuberculosis clinic appointments for diagnosis and treatment (Review) Copyright © 2014 The Authors. Cochrane Database of Systematic Reviews published by John Wiley & Sons, Ltd. on behalf of The Cochrane Collaboration.



For default reminders, three trials used a RCT design. In both Paramasivan 1993 and Mohan 2003, the generation of the allocation sequence and allocation concealment were adequate, while in Krishnaswami 1981, allocation generation and allocation concealment were not clearly documented.

Blinding

The blinding of outcome assessors was adequate in Mohan 2003, inadequate in Paramasivan 1993, and unclear in the seven other trials.

Incomplete outcome data

All the included trials addressed incomplete outcome data adequately, except Salleras Sanmarti 1993, In this trial, 43 out of 318 patients initially enrolled withdrew from the treatment, but the number withdrawn from each group was not stated, nor the reasons for missing data provided.

Selective reporting

It was unclear if any of the included trials was free of selective outcome reporting as the trial protocols were not available and no information on the pre-specified outcomes was given. However, there was no clear evidence of selective reporting in the included trials and all of the outcomes specified in the trials methods sections were reported.

Other potential sources of bias

Our assessment indicated that the included trials were free of other biases.

Effects of interventions

See: Summary of findings for the main comparison Summary of findings table 1; Summary of findings 2 Summary of findings table 2; Summary of findings 3 Summary of findings table 3

See: Summary of findings for the main comparison, Summary of findings 2, and Summary of findings 3 for the main comparisons.

TB treatment

Five trials from India (2), Iraq, Thailand, and the USA, evaluated the effects of reminder policies in people being treated for active TB. Two implemented a policy of pre-appointment reminders (Tanke 1994; Kunawararak 2011), two implemented a policy of reminders for people who had missed an appointment (default reminders) (Paramasivan 1993; Mohan 2003), and one compared two different forms of default reminders (Krishnaswami 1981). Of these, only two trials stated that DOT was currently being implemented for all patients (Mohan 2003; Kunawararak 2011).

Comparison 1: Reminder versus none

Pre-appointment reminder

In one trial, pre-appointment telephone reminders increased clinic attendance from 50% to 66% (RR 1.32, 95% Cl 1.10 to 1.59, one trial, 615 participants, Analysis 1.1), and it was unclear how treatment was supervised.

In one small trial from a setting where DOTS was currently implemented, a policy of pre-appointment telephone reminders increased treatment completion from 88% to 100% (RR 1.14, 95%)

CI 1.02 to 1.27, one trial, 98 participants, Analysis 1.2). This trial provided few details on the process of randomization and is at unclear risk of selection bias. It is significantly underpowered to detect this effect (see Table 3).

Default reminder

In one trial, with low rates of clinic attendance, reminder letters increased clinic attendance from 10% to 52% (RR 5.04, 95% CI 1.61 to 15.78, one trial, 52 participants, Analysis 1.1). In this very small trial treatment was self-supervised with monthly pick-up of medications. The findings may not be applicable to situations where treatment is directly observed.

In two further trials, policies of default reminders increased treatment completion from 73% to 88% in a setting without DOTS, and from 83% to 96% in a setting where DOTS was implemented (RR 1.17, 95% CI 1.11 to 1.24, two trials, 680 participants, Analysis 1.2). In the first trial, volunteers visited people who had missed an appointment at their own homes to motivate them to attend and provide health education (Mohan 2003). In the second trial, letters were sent on the fourth day after a missed appointment (Paramasivan 1993).

Comparison 2: Different types of reminder (home visit versus letter after a missed appointment)

In one additional trial from a setting without DOTS, there were no statistically significant differences in clinic attendance or treatment completion between a policy of home visits after a missed appointment and a policy of sending reminder letters to people who had missed an appointment (one trial, 121 participants, Analysis 2.1; 150 participants, Analysis 2.2). Treatment completion in this setting was 60% with reminder letters, and 72% with home visits.

TB prophylaxis

Comparison 3: Reminder versus none

Two trials, from the USA and Spain, evaluated reminders for people on TB prophylaxis. In the USA, pre-appointment telephone reminders increased attendance at a single clinic appointment from 48% to 62.5% (RR 1.30, 95% CI 1.07 to 1.59, one trial, 536 participants, Analysis 3.1).

In Spain, where children were given 12 months of isoniazid treatment to be supervised at home by their parents, attendance at the final clinic appointment was increased by a policy of routine phone calls every three months (RR 1.44, 95% CI 1.21 to 1.72), routine home visits every three months by a specialist nurse (RR 1.46, 95% CI 1.23 to 1.74), and by routine doctor clinic appointments every three months (RR 1.20, 95% CI 0.98 to 1.47), although this third policy did not quite reach statistical significance (one trial, 318 participants, Analysis 3.2). Forty-three participants withdrew from treatment; the reasons for their withdrawal and their group allocation were not clear.

TB skin test reading

Four trials from the USA evaluated the effectiveness of preappointment reminders on return for tuberculin skin test reading. Two evaluated take home reminder cards (Roberts 1983a; Roberts 1983b), and three evaluated pre-appointment telephone calls (Roberts 1983a; Tanke 1994; Cheng 1997).

Comparison 4: Reminder versus none

Compared to no reminders, there was little or no effect on attendance for skin test reading for take home reminder cards (RR 0.96, 95% CI 0.88 to 1.02, two trials, 711 participants, Analysis 4.1), or for pre-appointment telephone calls (RR 1.06, 95% CI 0.92 to 1.21, three trials, 1189 participants, Analysis 4.1).

Comparison 5: Comparison of different reminders

In comparisons of different types of reminder, in Roberts 1983a there were no statistically significant differences between take-home cards, pre-appointment postcard reminders, or pre-appointment telephone reminders (one trial, 156 participants, Analysis 5.1).

DISCUSSION

Summary of main results

We included nine trials, reported in eight papers, in this review. Six trials assessed the use of pre-appointment reminders and three assessed default reminders.

For people being treated for active TB, clinic attendance and TB treatment completion were higher in people receiving preappointment reminder phone-calls (*low quality evidence*). Clinic attendance (*low quality evidence*) and TB treatment completion (*moderate quality evidence*) were also higher with default reminders (letters or home visits).

For people on TB prophylaxis, clinic attendance was higher with a policy of pre-appointment phone-calls, and attendance at the final clinic was higher with regular three-monthly phone-calls or nurse visits.

For people undergoing screening for TB, three trials of preappointment reminder letters or phone-calls found little or no effect on the proportion of people returning to clinic for the result of their skin test (*low quality evidence*).

There is inadequate evidence to show differences between different types of pre-appointment reminders (experts versus non-experts; take-home card, a postcard or a telephone call) as well as between different types of default reminders (home visit versus letter).

Overall completeness and applicability of evidence

Almost all the included trials were conducted before or during the 1990s, when DOTS was not yet widely practised. Consequently, some of the findings, especially those from settings where attendance and treatment completion are very low, may be poorly applicable to settings where DOTS is being implemented and adherence is much higher. However, two of the more recent trials were conducted in areas with reasonable levels of treatment completion (Mohan 2003; Kunawararak 2011) and still found clinically important gains through appointment reminders.

There is much interest and enthusiasm in the use of mobile phones to improve patient adherence and attendance, but only one small trial met our inclusion criteria. Mobile telephone use could be used in various ways, for example, to remind patients to take their medicine and keep appointments, to provide knowledge on TB, and to support patients. There are quite a few pilot studies examining the use of mobile telephones in improving TB medication adherence (Visarutrat 2009), but robust evidence on mobile telephone reminders is still insufficient. Once completed, we may include a few ongoing trials evaluating SMS reminders in improving TB adherence in future review updates although not all of them may be relevant to our review (Bediang 2014).

It is important to note that we excluded studies that used bundled interventions from this review (Thiam 2007). Excluding studies that used packaged or multiple interventions implemented under programme conditions limits the generalizability of this review. This also highlights the difficulty of doing systematic reviews of trials that test multiple or combined interventions to improve adherence to long-term treatment regimens. Future reviews should consider the implementation of interventions under programme settings. Sustainability and duration of effectiveness of the interventions are other important factors to consider in assessing the effectiveness of healthcare interventions aimed at improving adherence. Strategies to improve patient adherence can be divided into patient-oriented, provider-oriented, and system interventions.

Quality of the evidence

We assessed the quality of evidence using the GRADE approach and presented the findings in Summary of findings for the main comparison, Summary of findings 2, and Summary of findings 3.

For people undergoing treatment for active TB, we judged the quality of the evidence that pre-appointment reminder phone calls improve clinic attendance and TB treatment completion to be of low quality, meaning that further research is very likely to change these estimates of effect. The main reasons for downgrading quality were: 1) risk of bias: none of the trials adequately described methods to prevent selection bias; 2) indirectness: the single trial assessing clinic attendance was from the USA and may be poorly generalized to elsewhere; and 3) imprecision: the single trial reporting TB treatment completion was significantly underpowered to confidently detect this effect.

We also considered the evidence that default reminders improve clinic attendance to be of low quality because the single trial from India was underpowered to detect clinical important effects and the results are not be easily generalized to elsewhere. However, we have more confidence that default reminders improve TB treatment completion and judged this evidence to be of moderate quality. However, the evidence is still limited to just two trials implementing different default reminder systems and further trials would still be useful to improve confidence that the finding can be generalized to elsewhere.

Potential biases in the review process

We minimized potential biases in the review process by adhering to the guidelines of Higgins 2011.

Agreements and disagreements with other studies or reviews

A systematic review was published recently to assess the evidence for the use of text messaging to promote adherence to TB treatment, although the four studies included were not on reminder systems for clinic appointments (Nglazi 2013). This review underscored the paucity of high-quality studies on the effectiveness of text messaging. Our review focused on interventions to remind patients to take their medicine or keep



appointments. Hence, we also excluded a recent pilot study (Iribarren 2013) that assessed a text messaging intervention to promote TB treatment adherence. In this study, the SMS intervention was not to remind patients about taking their medication or attend appointments but to remind patients to text the investigators about their intake of medications, to receive patients' questions, and to send educational texts.

A Cochrane Review of patient reminders and recall systems for improving immunization rates showed that all types of reminders were effective (postcards, letters, telephone, or autodialer calls), with telephone being the most effective but most costly (Vann 2005). However, all trials were from high-income countries.

AUTHORS' CONCLUSIONS

Implications for practice

Policies of sending reminders to people pre-appointment, and contacting people who miss appointments, seem like sensible additions to any TB program, and the limited evidence available suggests they may have potentially important effects.

Different types of reminders can be tailored to suit specific provider and practice needs. Based on current studies, there is insufficient evidence to assess the differences between different types of reminders. When choosing the type of reminders, some practical issues also need to be considered, such as staffing, transportation, health facilities, perceived accuracy of patient telephone numbers or addresses, availability of computer programmers, overall programme costs, and estimated patient responses to different types of reminders. Practitioners need to consider their own settings when interpreting the findings in this review since these factors vary widely across nations or geographical regions.

Implications for research

Due to the poor quality of evidence, more well-designed trials are needed to establish whether pre-appointment reminders are effective in different settings, and the best way of delivering reminders, especially in low-income countries. For default reminders, more high quality trials are needed to decide on the most effective reminder actions in different settings. Specifically, future trials should describe carefully the study design, setting, and the details of the intervention, and report primary/clinical health outcomes of the patients, as well as the resource implications. Future studies of modern technologies such as SMS reminders in addition to DOT, or even in replacement of DOT, would be useful, particularly for low-resource settings.

ACKNOWLEDGEMENTS

We thank Dr. Regina P. Berba for her valuable contributions to the previous version of this review. Also we are grateful to Paul Garner, Vittoria Lutje, Anne-Marie Stephani, and Christianne Esparza for their valuable comments and kind support. This review is part of a project funded by UKaid from the UK Government for the benefit of developing countries.



REFERENCES

References to studies included in this review

Cheng 1997 {published data only}

Cheng TL, Ottolini MC, Baumhaft K, Brasseux C, Wolf MD, Scheidt PC. Strategies to increase adherence with tuberculosis test reading in a high-risk population. *Pediatrics* 1997;**100**(2 Pt 1):210-3.

Krishnaswami 1981 {published data only}

Krishnaswami KV, Somasundaram PR, Tripathy SP, Vaidyanathan B, Radhakrishna S, Fox WA. Randomised study of two policies for managing default in out-patients collecting supplies of drugs for pulmonary tuberculosis in a large city in South India. *Tubercle* 1981;**62**(2):103-12.

Kunawararak 2011 {published data only}

Kunawararak P, Pongpanich S, Chantawong S, Pokaew P, Traisathit P, Srithanaviboonchai K, et al. Tuberculosis treatment with mobile-phone medication reminders in Northern Thailand. *Southeast Asian Journal of Tropical Medicine and Public Health* 2011;**42**(6):1444-51.

Mohan 2003 {published data only}

Mohan A, Nassir H, Niazi A. Does routine home visiting improve the return rate and outcome of DOTS patients who delay treatment?. *Eastern Mediterranean Health Journal* 2003;**9**(4):702-8.

Paramasivan 1993 {published data only}

Paramasivan R, Parthasarathy RT, Rajasekaran S. Short course chemotherapy: A controlled study of indirect defaulter retrieval method. *Indian Journal of Tuberculosis* 1993;**40**(4):185-90.

Roberts 1983a {published data only}

Roberts MC. Wurtele SK, Leeper JD. Experiments to increase return in a medical screening drive: two futile attempts to apply theory to practice. *Social Science & Medicine* 1983;**17**(11):741-6.

Roberts 1983b {published data only}

Roberts MC, Wurtele SK, Leeper JD. Experiments to increase return in a medical screening drive: two futile attempts to apply theory to practice. *Social Science & Medicine* 1983;**17**(11):741-6.

Salleras Sanmarti 1993 {published data only}

Salleras Sanmarti L, Alcaide Megias J, Altet Gomez MN, Canela Soler J, Navas Alcala E, Suñe Puigbo MR, et al. Evaluation of the efficacy of health education on the compliance with antituberculosis chemoprophylaxis in school children. A randomized clinical trial. *Tubercle and Lung Disease* 1993;**74**(1):28-31.

Tanke 1994 {published data only}

Tanke ED, Leirer VO. Automated telephone reminders in tuberculosis care. *Medical Care* 1994;**32**(4):380-9.

References to studies excluded from this review

Ailinger 2010 {published data only}

Ailinger RL, Martyn D, Lasus H, Lima Garcia N. The effect of a cultural intervention on adherence to latent tuberculosis infection therapy in Latino immigrants. *Public Health Nursing* 2010;**27**(2):115-20.

Akhtar 2011 {published data only}

Akhtar S, Rozi S, White F, Hasan R. Cohort analysis of directly observed treatment outcomes for tuberculosis patients in urban Pakistan. *International Journal of Tuberculosis and Lung Disease* 2011;**15**(1):90-6.

Alcaide Megías 1990 {published data only}

Alcaide Megías J, Altet Gómez MN, Canela Soler J, Serra Majen L, Garrido Morales P, Navas Alcalá E, et al. Influence of health education on compliance with antituberculous chemoprophylaxis in children: a community trial [Influencia de la educación sanitaria en el cumplimiento de la quimioprofilaxis antituberculosa en niños: ensayo comunitario]. *Revista Clínica Española* 1990;**187**(2):89-93.

Al-Hajjaj 2000 {published data only}

Al-Hajjaj MS, Al-Khatim IM. High rate of non-compliance with anti-tuberculosis treatment despite a retrieval system: a call for implementation of directly observed therapy in Saudi Arabia. *International Journal of Tuberculosis and Lung Disease* 2000;**4**(4):345-9.

Alvarez Gordillo 2003 {published data only}

Alvarez Gordillo GdelC, Alvarez Gordillo JF, Dorantes Jiménez JE. Educational strategy for improving patient compliance with the tuberculosis treatment regimen in Chiapas, Mexico [Estrategia educativa para incrementar el cumplimiento del regimen antituberculoso en Chiapas, Mexico]. *Revista Panamericana de Salud Pública* 2003;**14**(6):402-8.

Atkins 2011 {published data only}

Atkins S, Lewin S, Jordaan E, Thorson A. Lay health workersupported tuberculosis treatment adherence in South Africa: an interrupted time-series study. *International Journal of Tuberculosis and Lung Disease* 2011;**15**(1):84-9.

Barclay 2009 {published data only}

Barclay E. Text messages could hasten tuberculosis drug compliance. *Lancet* 2009;**373**(9657):15-6.

Bordley 2001 {published data only}

Bordley WC, Margolis PA, Stuart J, Lannon C, Keyes L. Improving preventive service delivery through office systems. *Pediatrics* 2001;**108**(3):e41.

Bronner 2012 {published data only}

Bronner LE, Podewils LJ, Peters A, Somnath P, Nshuti L, van der Walt M, et al. Impact of community tracer teams on treatment outcomes among tuberculosis patients in South Africa. *BMC Public Health* 2012;**12**:621.



Grant 2010 {published data only}

Grant AD, Coetzee L, Fielding KL, Lewis JJ, Ntshele S, Luttig MM, et al. 'Team up against TB': promoting involvement in Thibela TB, a trial of community-wide tuberculosis preventive therapy. *AIDS* 2010;**24**(Suppl 5):S37-44.

Hovell 2003 {published data only}

Hovell MF, Sipan CL, Blumberg EJ, Hofstetter CR, Slymen D, Friedman L, et al. Increasing Latino adolescents' adherence to treatment for latent tuberculosis infection: a controlled trial. *American Journal of Public Health* 2003;**93**(11):1871-7.

Hsieh 2007 {published data only}

Hsieh CJ, Lin LC, Kuo BI, Chiang CH, Su WJ, Shih JF. Exploring the efficacy of a case management model using DOTS in the adherence of patients with pulmonary tuberculosis. *Journal of Clinical Nursing* 2007;**17**(7):869-75.

Hunchangsith 2010 {published data only}

Hunchangsith P, Barendregt JJ, Vos T, Bertram M. Costeffectiveness of different strategies for tuberculosis control programs in Thailand [abstract]. ISPOR 4th Asia-Pacific Conference, Phuket, Thailand, 5 - 7 September 2010. *Value in Health* 2010;**13**(7):A504-5.

Hunchangsith 2012 {published data only}

Hunchangsith P, Barendregt JJ, Vos T, Bertram M. Costeffectiveness of various tuberculosis control strategies in Thailand. *Value in Health* 2012;**15**(1 Suppl):S50-5.

Iribarren 2013 {published data only}

Iribarren S, Beck S, Pearce PF, Chirico C, Etchevarria M, Cardinale D, et al. Text TB: a mixed method pilot study evaluating acceptance, feasibility, and exploring initial efficacy of a text messaging intervention to support TB treatment adherence. *Tuberculosis Research and Treatment* 2013;**349394**:1-12.

Jin 1993 {published data only}

Jin BW, Kim SC, Mori T, Shimao T. The impact of intensified supervisory activities on tuberculosis treatment. *Tubercle and Lung Disease* 1993;**74**(4):267-72.

Krishna 2002 {published data only}

Krishna S, Balas EA, Boren SA, Maglaveras N. Patient acceptance of educational voice messages: a review of controlled clinical studies. *Methods of Information in Medicine* 2002;**41**(5):360-9.

Lin 2006 {published data only}

Lin RL, Lin FJ, Wu CL, Peng MJ, Chen PJ, Kuo HT. Effect of a hospital-based case management approach on treatment outcome of patients with tuberculosis. *Journal of the Formosan Medical Association* 2006;**105**(8):636-44.

Morisky 1990 {published data only}

Morisky DE, Malotte CK, Choi P, Davidson P, Rigler S, Sugland B, et al. A patient education program to improve adherence rates with antituberculosis drug regimens. *Health Education Quarterly* 1990;**17**(3):253-67.

Morisky 2001 {published data only}

Morisky DE, Malotte CK, Ebin V, Davidson P, Cabrera D, Trout PT, et al. Behavioral interventions for the control of tuberculosis among adolescents. *Public Health Reports* 2001;**116**(6):568-74.

Nyamathi 2007 {published data only}

Nyamathi A, Stein JA, Schumann A, Tyler D. Latent variable assessment of outcomes in a nurse-managed intervention to increase latent tuberculosis treatment completion in homeless adults. *Health Psychology* 2007;**26**(1):68-76.

Sanneh 2010 {published data only}

Sanneh AFNS, Pollock JI. Comparison of Pulmonary TB DOTS clinic medication before and after the introduction of daily DOTS treatment and attitudes of treatment defaulters in the Western Division of the Gambia. *African Health Sciences* 2010;**10**(2):165-71.

Tanke 1997 {published data only}

Tanke ED, Martinez CM, Leirer VO. Use of automated reminders for tuberculin skin test return. *American Journal of Preventive Medicine* 1997;**13**(3):189-92.

Thiam 2007 {published data only}

Thiam S, LeFevre AM, Hane F, Ndiaye A, Ba F, Fielding KL, et al. Effectiveness of a strategy to improve adherence to tuberculosis treatment in a resource-poor setting: a cluster randomized controlled trial. *JAMA* 2007;**297**(4):380-6.

Tokzek 2012 {published data only}

Toczek A, Cox H, du Cros P, Cooke G, Ford N. Strategies for reducing treatment default in drug-resistant tuberculosis: systematic review and meta-analysis. *International Journal of Tuberculosis and Lung Disease* 2012;**17**(3):299-307.

Yusuf 2011 {published data only}

Yusuf K. Incentives to improve tuberculosis treatment adherence. 6th EDCTP Forum: Strengthening Research Partnerships for Better Health and Sustainable Development; 2011 Oct 9-12; Addis Ababa. EDCPT, 2011:205.

References to ongoing studies

CTRI/2011/07/001889 {published and unpublished data}

CTRI/2011/07/001889. The development and evaluation of m-Health service in the control of Tuberculosis (TB) in India - TIMTAM trial. http://www.ctri.nic.in/Clinicaltrials/ pmaindet2.php?trialid=2883 (accessed 03 February 2014).

ISRCTN46846388 {unpublished data only}

ISRCTN46846388. Cluster randomized trial of using mobile text messaging and a medication monitor in tuberculosis (TB) case management. http://isrctn.org/ISRCTN46846388 (accessed 20 January 2014).

NCT01471977 {published and unpublished data}

NCT01471977. Interventions to promote adherence to tuberculosis treatment among patients attending basic medical unit of Taluka Gambat, Pakistan. http://clinicaltrials.gov/ct2/ show/NCT01471977 (accessed 17 October 2012).



NCT01549457 {published and unpublished data}

NCT01549457. A randomized controlled trial to examine the effectiveness of use of mobile phones and text messaging to improve adherence to treatment of latent TB. http:// clinicaltrials.gov/show/NCT01549457 (accessed 10 February 2014).

NCT01690754 {published and unpublished data}

NCT01690754. Evaluating the effectiveness of interactive SMS reminders on TB drug compliance and treatment. http:// clinicaltrials.gov/ct2/show/NCT01690754 (accessed 17 October 2012).

NCT02082340 {published and unpublished data}

NCT02082340. Innovative approach in tuberculosis care in Armenia. http://clinicaltrials.gov/show/NCT02082340 (accessed 31 March 2014).

PACTR201307000583416 {published and unpublished data}

PACTR201307000583416. Evaluation of therapeutic adherence support by SMS on the cure rate of Tuberculosis: a protocol of a randomized control study. http:// www.pactr.org/ATMWeb/appmanager/atm/atmregistry? dar=true&tNo=PACTR201307000583416 (accessed 03 February 2014).

Additional references

Bediang 2014

Bediang G, Stoll B, Elia N, Abena JL, Nolna D, Chastonay P, et al. SMS reminders to improve the tuberculosis cure rate in developing countries (TB-SMS Cameroon): a protocol of a randomised control study. *Trials* 2014;**15**:35.

Goble 1993

Goble M, Iseman MD, Madsen LA, Waite D, Ackerson L, Horsburgh CR Jr. Treatment of 171 patients with pulmonary tuberculosis resistant to isoniazid and rifampin. *New England Journal of Medicine* 1993;**328**(8):527-32.

Green 2003

Green D. ICT-enabled development case studies series: The compliance service uses SMS technology for TB treatment. http://www.comminit.com/global/content/compliance-service-uses-sms-technology-tb-treatment (accessed 21 October 2014).

Guyatt 2008

Guyatt GH, Oxman AD, Kunz R, Vist GE, Falck-Ytter Y, Schünemann HJ, GRADE Working Group. What is "quality of evidence" and why is it important to clinicians?. *BMJ* 2008;**336**(7651):995-8.

Higgins 2011

Higgins JPT, Green S (editors). Cochrane Handbook for Systematic Reviews of Interventions Version 5.1.0 [updated March 2011]. The Cochrane Collaboration, 2011. Available from www.cochrane-handbook.org.

Jagota 1996

Jagota P, Sreenivas TR, Parimala N. Improving treatment compliance by observing difference in treatment irregularity. *Indian Journal of Tuberculosis* 1996;**43**:75-80.

Johansson 1999

Johansson E, Long NH, Diwan VK, Winkvist A. Attitudes to compliance with tuberculosis treatment among women and men in Vietnam. *International Journal of Tuberculosis and Lung Disease* 1999;**3**(10):862-8.

Lefebvre 2011

Lefebvre C, Manheimer E, Glanville J. Chapter 6: Searching for studies. In: Higgins JPT, Green S (editors). Cochrane Handbook for Systematic Reviews of Interventions Version 5.0.1 [updated March 2011]. The Cochrane Collaboration, 2011. Available from www.cochrane-handbook.org.

Lutge 2012

Lutge EE, Wiysonge CS, Knight SE, Volmink J. Material incentives and enablers in the management of tuberculosis. *Cochrane Database of Systematic Reviews* 2012, Issue 1. [DOI: 10.1002/14651858.CD007952.pub2]

M'Imunya 2012

M'Imunya JM, Kredo T, Volmink J. Patient education and counselling for promoting adherence to treatment for tuberculosis. *Cochrane Database of Systematic Reviews* 2012, Issue 5. [DOI: 10.1002/14651858.CD006591.pub2]

Mitchison 1998

Mitchison DA. How drug resistance emerges as a result of poor compliance during short course chemotherapy for tuberculosis. *International Journal of Tuberculosis and Lung Disease* 1998;**2**(1):10-5.

National Department of Health South Africa 2014

National Tuberculosis Management Guidelines 2014. National Department of Health South Africa http://www.healthe.org.za/2014/06/10/guidelines-national-tuberculosismanagement-guidelines/ (Accessed 21 October 2014).

Nglazi 2013

Nglazi MD, Bekker LG, Wood R, Hussey GD, Wiysonge CS. Mobile phone text messaging for promoting adherence to antituberculosis treatment: a systematic review. *BMC Infectious Diseases* 2013;**13**:566.

O'Boyle 2002

O'Boyle SJ, Power JJ, Ibrahim MY, Watson JP. Factors affecting patient compliance with anti-tuberculosis chemotherapy using the directly observed treatment, short-course strategy (DOTS). *International Journal of Tuberculosis and Lung Disease* 2002;**6**(4):307-12.

Ormerod 1991

Ormerod LP, Prescott RJ. Inter-relations between relapses, drug regimens and compliance with treatment in tuberculosis. *Respiratory Medicine* 1991;**85**(3):239-42.



Review Manager 5 [Computer program]

The Nordic Cochrane Centre, The Cochrane Collaboration. Review Manager (RevMan). Version 5.3. Copenhagen: The Nordic Cochrane Centre, The Cochrane Collaboration, 2014.

Steingart 2014

Steingart KR, Schiller I, Horne DJ, Pai M, Boehme CC, Dendukuri N. Xpert® MTB/RIF assay for pulmonary tuberculosis and rifampicin resistance in adults. *Cochrane Database of Systematic Reviews* 2014, Issue 1. [DOI: 10.1002/14651858.CD009593.pub3]

Thilakavathi 1993

Thilakavathi S, Fredrick JS, Fredrick KG, Parthasarathy R, Santha T, Somasundaram PR, et al. High coverage for long term follow-up of patients with spinal tuberculosis. *Indian Journal of Tuberculosis* 1993;**40**(2):91-4.

Vann 2005

Jacobson Vann JC, Szilagyi P. Patient reminder and recall systems to improve immunization rates. *Cochrane Database of Systematic Reviews* 2005, Issue 3. [DOI: 10.1002/14651858.CD003941.pub2]

Visarutrat 2009

Visarutrat S. Mobile phone for increase success rate of TB treatment outcome in TB patients. Chiang Mai PCMO preliminary report. Chiang Mai: Chiang Mai Provincial Health Office 2009.

Volmink 2007

Volmink J, Garner P. Directly observed therapy for treating tuberculosis. *Cochrane Database of Systematic Reviews* 2007, Issue 4. [DOI: 10.1002/14651858.CD003343.pub3]

CHARACTERISTICS OF STUDIES

Characteristics of included studies [ordered by study ID]

Weis 1994

Weis SE, Slocum PC, Blais FX, King B, Nunn M, Matney GB, et al. The effect of directly observed therapy on the rates of drug resistance and relapse in tuberculosis. *New England Journal of Medicine* 1994;**330**(17):1179-84.

WHO 2003a

WHO Global Tuberculosis Programme. Treatment of tuberculosis: guidelines for national programmes [WHO/CDS/ TB/2003.313]. 3rd Edition. Geneva: World Health Organization, 2003.

WHO 2003b

World Health Organization. Adherence to long term therapies: evidence for action. Geneva: World Health Organization, 2003.

WHO 2006

The Stop TB Strategy. Geneva, World Health Organization, 2006 (WHO/HTM/TB/2006.368).

WHO 2011

World Health Organization. Policy statement: automated real-time nucleic acid amplification technology for rapid and simultaneous detection of tuberculosis and rifampicin resistance: Xpert MTB/RIF system. http://apps.who.int/iris/bitstream/10665/44586/1/9789241501545_eng.pdf?ua=1 (accessed 21 October 2014).

WHO 2013

World Health Organization. Global tuberculosis report. WHO Report 2013. WHO/HTM/TB/2013.11. Geneva: World Health Organization, 2013.

Cheng 1997			
Methods	Trial design: Quasi-RCT		
Participants	Number of participants: 627 randomized		
	Inclusion criteria: consecutive children ages 1 to 12 years due for a TB test in an urban children's hospi tal outpatient department; 1 child per family enrolled		
	Exclusion criteria: not stated		
Interventions	All patients received a written information sheet with the times to return; skin tests were circled in per manent marker and date of return stamped on mother's and child's hands		
	All families received education regarding the importance of skin testing for TB and the need for fol- low-up to read the results. Instructions were given to return to the clinic in 48 to 72 hours		
	Intervention of interest:		
	Reminder pre-appointment phone call 1 day before the appointment.		
	Control:		

Cheng 1997 (Continued)

Trusted evidence. Informed decisions. Better health.

	 Routine verbal and 	written instructions.
	Other interventions n	ot included in this review:
	 Negative reinforcen were told that the te 	ent group (transportation tokens and toy on return). nent group (asked to leave school forms until they returned for test reading and est would be repeated if not read on time). ead the Mantoux TB test for induration or no induration, and a nurse home visit erify results.
Outcomes	Outcomes included in this review:	
	Adherence to return	visit for Mantoux test reading.
	Outcomes not include	ed in this review :
	Reasons for poor ad	herence.
Notes	Location: USA	
	Trial dates: not specifie	ed
	Baseline data: compar	able
	Funding: Ambulatory P	Pediatrics Association
Risk of bias		
Bias	Authors' judgement	Support for judgement
Bias Random sequence genera- tion (selection bias)	Authors' judgement High risk	Support for judgement Randomized by day of the week.
Random sequence genera-		
Random sequence genera- tion (selection bias) Allocation concealment	High risk	Randomized by day of the week.
Random sequence genera- tion (selection bias) Allocation concealment (selection bias) Blinding of outcome as- sessment (detection bias)	High risk High risk	Randomized by day of the week. Sequential allocation.
Random sequence genera- tion (selection bias) Allocation concealment (selection bias) Blinding of outcome as- sessment (detection bias) All outcomes Incomplete outcome data (attrition bias)	High risk High risk Unclear risk	Randomized by day of the week. Sequential allocation. Not specified.

Krishnaswami 1981

Methods	Trial design: RCT
Participants	Number of participants: 170 randomized; 150 analysed
	Inclusion criteria: patients with symptoms reporting at the Institute of Tuberculosis and Chest Diseases in Madras; with radiographic evidence of TB but negative smears; aged ≥ 12 years; prescribed national

Krishnaswami 1981 (Continued)			
		nended regimen; living within a radius of about 5 km from the clinic; bona fide y and regarded as stable (expected to remain in the city for at least 1 year)		
	Exclusion criteria: not s	stated		
Interventions	Intervention of intere	st:		
	and at 1 and 2 mont	fter a missed appointment. If necessary, further visits were made on the 11 th day, hs. At one of the latter 2 visits, a doctor accompanied the health visitor if the latter at an early visit but had failed to persuade the patient to attend.		
		ays after a missed appointment - in Tamil (the local language). If the patient still ealth visitor went to the home on the 11 th day to see the patient personally and r to attend.		
Outcomes	Outcomes included in	this review:		
	Treatment complet	ion.		
	Retrieval of the defa	ulters with the first action for the first episode of default.		
	Outcomes not include	d in this review:		
	 Retrieval of the defaulters with the first action for all episodes of default. 			
		ig collections for one year.		
	Number of episodes of default.			
Notes	Location: South India			
	Trial dates: not specified			
	Funding: Indian Council of Medical Research			
	Baseline data: compara	able		
Risk of bias				
Bias	Authors' judgement	Support for judgement		
Random sequence genera- tion (selection bias)	Unclear risk	Only described as "randomised".		
Allocation concealment (selection bias)	Unclear risk	Only described as "randomised".		
Blinding of outcome as- sessment (detection bias) All outcomes	Unclear risk	Not specified.		
Incomplete outcome data (attrition bias) All outcomes	Low risk	150/170 (89%); 20 participants excluded from main analysis because of death (8), lost to follow-up (6), chemotherapy change (3), or transfer to more accessible clinics (3), but missing outcome data balanced in numbers across intervention groups, with similar reasons for missing data across groups.		
Selective reporting (re- porting bias)	Low risk	All relevant outcomes in the methods section are reported in the results sec- tion.		
Other bias	Low risk	None identified.		

Methods	Trial design: RCT			
Participants	Number of participants: 98 randomized			
	Inclusion criteria: patients aged > 15 years diagnosed with MTB who had never been treated with sec- ond line TB drugs, patients in whom DST and HIV testing were performed and whose liver function test were lower than 2 times the upper limits of normal.			
	Exclusion criteria: pregnant patients, MDR-TB patients resistant to 3 or more of 6 classes of second-line drugs, patients with history of epilepsy or alcoholism, patients who could not answer questions by the researcher and patients who could not complete the treatment.			
Interventions	All patients had DOTS			
	Intervention of interest:			
	Mobile phone call reminder to attend clinic appointments and take their medication.			
	Control:			
	No reminder.			
Outcomes	Outcomes included in this review:			
	Treatment completion.			
	Outcomes not included in this review:			
	• Cure.			
	Failure.			
	• Success.			
	Sputum conversion rate at 1 month.			
Notes	Location: Northern Thailand			
	Trial dates: April 2008 to December 2009			
	Baseline data: comparable			
	Funding: Graduate School of Chulalongkorn University, and the Department of Disease Control, MInistry of Public Health, Thailand			
Risk of bias				

Bias	Authors' judgement	Support for judgement
Random sequence genera- tion (selection bias)	Unclear risk	Only described as "randomised".
Allocation concealment (selection bias)	Unclear risk	Only described as "randomised".
Blinding of outcome as- sessment (detection bias) All outcomes	Unclear risk	Not specified.
Incomplete outcome data (attrition bias) All outcomes	Low risk	No missing data, 98/98 (100%).

Kunawararak 2011 (Continued)

Selective reporting (re- porting bias)	Low risk	All relevant outcomes in the methods section are reported in the results sec- tion.
Other bias	Low risk	None identified.

Mohan 2003

Methods	Trial design: RCT			
Participants	Number of participants: 480 randomized			
		smear-positive PTB; never been treated previously; delayed coming to collect tre for at least 3 days after scheduled appointment; identified from official pa-		
	Exclusion criteria: re-treatment patients			
Interventions	Intervention of intere	st:		
	 Home visit by a local female volunteer from a local nongovernmental organization who was trained to motivate patient to attend health centre daily and to give health education (co-intervention) for the patient and his or her family. 			
	Control:			
	No home visit.			
Outcomes	Outcomes included in this review:			
	Treatment completion.			
	Outcomes not included in this review:			
	 Treatment interrupted for ≥ 2 consecutive months. Treatment failure: patient who is sputum positive at 5 months or later during treatment. Death. Sputum smear positive follow-up. 			
Notes	Location: Iraq			
	Trial dates: May 2001 to May 2002			
	Baseline data: not reported			
	Funding: the EMRO/DCD/TDR Small Grants Scheme for Operational Research in Tropical and Communi- cable Diseases			
Risk of bias				
Bias	Authors' judgement	Support for judgement		
Random sequence genera- tion (selection bias)	Low risk	By random-numbers table (confirmed by the trial authors).		

Allocation concealment (selection bias)	Low risk	Using sequentially numbered and sealed opaque envelopes (confirmed by the trial authors).



Mohan 2003 (Continued)

Blinding of outcome as- sessment (detection bias) All outcomes	Low risk	The evaluation was blind as the information about outcome was collected by a field worker who did not know which group the patients were assigned to.
Incomplete outcome data (attrition bias) All outcomes	Low risk	No missing data, 480/480 (100%).
Selective reporting (re- porting bias)	Low risk	All relevant outcomes in the methods section are reported in the results sec- tion.
Other bias	Low risk	None identified.

Paramasivan 1993

Methods	Trial design: RCT			
Participants	Number of participants: 200 randomized			
	Inclusion criteria: newly diagnosed adult PTB patients; sputum positive for acid-fast bacilli (AFB); no treatment or < 15 days previous treatment; not in moribund condition or suffering from disorders like diabetes, cardiac failure, or renal failure; willing to stay in the hospital for the initial 1-month intensive phase of treatment			
	Exclusion criteria: not stated			
Interventions	Intervention of interest:			
	 Defaulter reminder letter to the correct home address on the 4th day of the due date. The second defaulter action became due only when the first action failed to retrieve the patient, and it would be posted on the 8th day after the first action. 			
	Control:			
	No reminder letter.			
Outcomes	Outcomes included in this review:			
	Treatment completion.			
	Outcomes not included in this review:			
	 Treatment default: defined as number of patients failed to collect the drugs within three days after the due date of drug collection. 			
	Defaulters retrieval: defined as number of defaulters retrieved.			
Notes	Location: South India			
	Trial dates: not specified			
	Baseline data: not reported			
	Funding: the Scientific Committee of Anti-tuberculosis Association of Tamilnadu			
Risk of bias				
Bias	Authors' judgement Support for judgement			

Trusted evidence. Informed decisions. Better health.

Paramasivan 1993 (Continued)

Random sequence genera- tion (selection bias)	Low risk	Random-numbers table (confirmed by the trial authors).
Allocation concealment (selection bias)	Low risk	Centralized randomization by a third party (confirmed by the trial authors).
Blinding of outcome as- sessment (detection bias) All outcomes	High risk	No blinding of outcome assessment.
Incomplete outcome data (attrition bias) All outcomes	Low risk	200/200 (100%), no missing data.
Selective reporting (re- porting bias)	Low risk	All relevant outcomes in the methods section are reported in the results sec- tion.
Other bias	Low risk	None identified.

oberts 1983a				
Methods	Trial design: RCT			
Participants	Number of participants: 200 randomized			
	Inclusion criteria: volunteers who participated in a university-sponsored TB detection drive; mostly col- lege students			
	Exclusion criteria: not stated			
Interventions	Intervention of interest:			
	Take-home reminder card.			
	Postcard reminder.			
	Pre-appointment telephone call.			
	Control:			
	Direct person-to-person reminder.			
Outcomes	Outcomes included in this review:			
	Number of participants who return for skin-test reading.			
	Outcomes not included in this review : None.			
Notes	Location: USA			
	Trial dates: not specified			
	Baseline data: comparable			
	Funding: Research Grants Committee, University of Alabama			
Risk of bias				
Bias	Authors' judgement Support for judgement			

Roberts 1983a (Continued)

Random sequence genera- tion (selection bias)	Unclear risk	Only described as "randomised".
Allocation concealment (selection bias)	Unclear risk	Only described as "randomised".
Blinding of outcome as- sessment (detection bias) All outcomes	Unclear risk	Not specified.
Incomplete outcome data (attrition bias) All outcomes	Low risk	200/200 (100%), no missing data.
Selective reporting (re- porting bias)	Low risk	All relevant outcomes in the methods section are reported in the results sec- tion.
Other bias	Low risk	None identified.

Roberts 1983b		
Methods	Trial design: RCT	
Participants	Number of participants	s: 553 randomized
	Inclusion criteria: volu	nteers who participated in a university-sponsored TB detection drive
	Exclusion criteria: not s	stated
Interventions	Intervention of intere	st:
		er card with or without enhanced message on the importance of returning, and ee types of overt commitment to return.
	Control:	
	• No reminder card.	
Outcomes	Outcomes included in this review:	
	• Number of participa	ants who return for skin-test reading.
	Outcomes not include	ed in this review : None.
Notes	Location: USA	
	Trial dates: not specifie	ed
	Baseline data: compar	able
	Funding: Research Gra	nts Committee, University of Alabama
Risk of bias		
Bias	Authors' judgement	Support for judgement
Random sequence genera- tion (selection bias)	Unclear risk	Only described as "randomised".

Roberts 1983b (Continued)

Allocation concealment (selection bias)	Unclear risk	Only described as "randomised".
Blinding of outcome as- sessment (detection bias) All outcomes	Unclear risk	Not specified.
Incomplete outcome data (attrition bias) All outcomes	Low risk	553/553 (100%), no missing data.
Selective reporting (re- porting bias)	Low risk	All relevant outcomes in the methods section are reported in the results sec- tion.
Other bias	Low risk	None identified.

Salleras Sanmarti 1993

Methods	Trial design: RCT			
Participants	Number of participants: 318 randomized			
	Inclusion criteria: school children of both sexes in the first year of primary school in state-run and pri- vate schools in the provinces of Barcelona, on anti-TB chemoprophylaxis			
	Exclusion criteria: children with active TB confirmed by medical examination and chest x-ray			
Interventions	Intervention of interest:			
	 Phone call reminder: Childrens' mothers were telephoned by a specialized nursing personnel every 3 months who informed them of the advantages of chemoprophylaxis for their child's health and en- couraged them to continue with this preventive measure. 			
	 Home visit reminder: Specialized nurse went to the patient's home every 3 months providing health education to the mother and child, encouraging them to continue with the preventive therapy, and giving them the same information leaflets given at the first visit. 			
	 Child was seen by the physician every 3 months at the TB Prevention and Control Centre, providing health education and leaflets at each visit. 			
	Control:			
	No health education activity performed.			
Outcomes	Outcomes included in this review:			
	Adherence to final appointment.			
	Outcomes not included in this review:			
	Negative Eidus-Hamilton reaction.			
Notes	Location: Spain			
	Trial dates: academic year 1985 to 1986			
	Baseline data: not reported			
	Funding: not reported			

Salleras Sanmarti 1993 (Continued)

Risk of bias

Bias	Authors' judgement	Support for judgement
Random sequence genera- tion (selection bias)	Unclear risk	Only described as "randomised".
Allocation concealment (selection bias)	Unclear risk	Only described as "randomised".
Blinding of outcome as- sessment (detection bias) All outcomes	Unclear risk	Not specified.
Incomplete outcome data (attrition bias) All outcomes	Unclear risk	275/318 (86.5%); 43/318 (13.5%) withdrew from treatment, but number with- drew from each group not stated, nor reasons for missing data provided.
Selective reporting (re- porting bias)	Low risk	All relevant outcomes in the methods section are reported in the results sec- tion.
Other bias	Low risk	None identified.

Tanke 1994

Methods	Trial design: Quasi-RCT
Participants	Number of participants: 2008 randomized
	Inclusion criteria: patients with scheduled appointments in the Tuberculosis Control Program of Santa Clara County Health Department over a period of 6 months
	Exclusion criteria: not stated
Interventions	Intervention of interest:
	• Basic reminder: pre-recorded message (TeleMinder system) from the county health department; iden- tified the patient by name, indicated that the patient had an appointment the following day, and gave the address and phone number of the clinic twice; message could be repeated by remaining on the line; message did not refer to TB.
	• Basic reminder plus authority endorsement: identified the Public Health Nurse at the Health Depart- ment as the source of the message.
	• Basic reminder plus importance statement: following statement was inserted after the basic informa- tion: "Coming to this appointment is important so that you and your family will not become seriously ill."
	Basic reminder plus importance statement plus authority endorsement.
	Control:
	No message.
	Appropriate recorded message was sent to patients between 18.00 and 21.00 the evening before the scheduled appointment. The system allows a message to be left on answering machines and to call back up to 5 times at half-hour intervals if patients' lines were busy or there was no answer after 8 rings. For households whose primary language was English, Spanish, Vietnamese, or Tagalog, the message was sent in that language.

Tanke 1994 (Continued)	
Outcomes	Outcomes included in this review:
	 Attendance for a scheduled appointment: if a patient had > 1 appointment during the course of the trial, only data from the first appointment were included.
	Outcomes not included in this review :
	Patient attitudes toward automated reminders.
Notes	Location: USA
	Trial dates: not specified
	Baseline data: not reported
	Funding: SBIR grants #2 R44 AI31750-02 from the National Institute of Allergy and Infectious Diseases and #1 R43 AG10659-01 from the National Institute on Aging

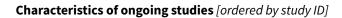
Risk of bias

Bias	Authors' judgement	Support for judgement
Random sequence genera- tion (selection bias)	High risk	Within each 5-week period each message variation was used once on each weekday, different variations were used each day of a given week by a com- puter-generated system.
Allocation concealment (selection bias)	High risk	Sequential allocation.
Blinding of outcome as- sessment (detection bias) All outcomes	Unclear risk	Not specified.
Incomplete outcome data (attrition bias) All outcomes	Low risk	2008/2008 (100%), no missing data.
Selective reporting (re- porting bias)	Low risk	All relevant outcomes in the methods section are reported in the results sec- tion.
Other bias	Low risk	None identified.

Characteristics of excluded studies [ordered by study ID]

Study	Reason for exclusion	
Ailinger 2010	Pre-experimental design with historical comparison, cultural intervention with no reminder.	
Akhtar 2011	Clinic DOT versus family DOT, did not mention the intervention of interest.	
Al-Hajjaj 2000	Case-control study design.	
Alcaide Megías 1990	Intervention did not include reminders.	
Alvarez Gordillo 2003	Intervention did not include reminders.	

Study	Reason for exclusion	
Atkins 2011	Enhanced Tuberculosis Adherence (ETA) model versus DOT, ETA is a complex intervention contains treatment supporter visits but the results cannot be disaggregated.	
Barclay 2009	Report.	
Bordley 2001	Most participants did not have need for screening, prophylaxis or treatment for TB, and results for the individuals in these categories were not presented separately.	
Bronner 2012	A retrospective study using routinely collected data from the South African national database for TB surveillance.	
Grant 2010	Description on community education and mobilization of a TB preventive programme, reminder is not a main component of the integrated intervention package.	
Hovell 2003	Intervention did not include reminders.	
Hsieh 2007	The study evaluated case management that includes in-hospital direct supervision plus a home vis- it on discharge.	
Hunchangsith 2010	Conference research abstracts.	
Hunchangsith 2012	Treatment outcomes from the mobile phone intervention were derived from a case study.	
Iribarren 2013	A pilot randomized trial evaluating the acceptance, feasibility and initial efficacy of a text messag- ing intervention to support TB treatment adherence. The intervention was more of a notification system (by the patient) of drug intake and an educational intervention rather than a reminder sys- tem.	
Jin 1993	Intervention did not include reminders.	
Krishna 2002	Review article.	
Lin 2006	Cohort study design.	
Morisky 1990	Intervention did not include reminders, except for those routinely provided and also applied to the control group.	
Morisky 2001	Intervention did not include reminders.	
Nyamathi 2007	Process of reminders not described and the main objective was to assess predictors of latent TB in- fection completion by using structural equation modelling among homeless adults.	
Sanneh 2010	Cross-sectional study.	
Tanke 1997	A RCT compared a pre-recorded telephone reminder message (TeleMinder system) twice with no reminder message. It only reported the percentages of participants returned for skin test reading without the events and numbers of each groups. We contacted with the authors but got no feedback.	
Thiam 2007	Reminders not adequately described or systematically applied.	
Tokzek 2012	Review article.	
Yusuf 2011	Conference research abstracts.	



Cochrane

Library

Trusted evidence.

Better health.

Informed decisions.

TRI/2011/07/001889		
Trial name or title	The development and evaluation of m-Health service in the control of tuberculosis (TB) in India - TIMTAM trial	
Methods	Study design: randomized; sequentially numbered, sealed, opaque envelopes; participant and outcome assessor blinded	
	Inclusion criteria:	
	1. Owns a mobile phone and can read text messages.	
	2. Person with confirmed TB (smear, or culture, or both).	
	3. Person having both TB and HIV disease.	
	4. Should be able to sign an informed consent.	
	Exclusion criteria: Not able to sign the informed consent document.	
Participants	Target sample size: 500	
Interventions	DOTS Plus mHealth: Patients in arm A (DOTS plus m-Health) will receive three text (SMS) messages every week for the duration of their treatment as a part of the trial. Patients will be provided with a card containing contact details for a telephone help line (24-hour help line), with clear instructions that this can be used, free of charge, when access to face to face consultation is not available and medical advice is required.	
Outcomes	Primary:	
	 Treatment adherence rates. Timepoint: Baseline, 3, and 6 months. 	
	Secondary:	
	1. Treatment completion and cure rates.	
	2. Treatment success rates.	
	3. Adverse drug reaction rates.	
	 Stigma associated with TB (measured by a validated survey). Patient satisfaction (measured by a validated survey). 	
	6. Usage of the m-Health initiative.	
	Timepoint: Baseline, 3, and 6 months	
Starting date	Date of registration: 14 July 2011	
Starting uate	Date of first enrolment: 1 September 2011	
	Last refreshed on: 3 February 2014	
	Recruitment status: Not yet recruiting	
Contact information	URL: http://www.ctri.nic.in/Clinicaltrials/pmaindet2.php?trialid=2883	
	Dilip Mathai	
	IDTRC IV Floor SP Complex Ida	
	Scudder Road Vellore	
	Vellore, TAMIL NADU, 632004, India	

CTRI/2011/07/001889 (Continued)

Notes	•
-------	---

Study ID: CTRI/2011/07/001889 Register: ClinicalTrials.gov

Location: India Source of funding: School of Public Health and Community Medicine University of New South Wales

Trial name or title	Cluster randomized trial of using mobile text messaging and a medication monitor in tuberculosis (TB) case management
Methods	Study design: Cluster randomized non-blinded controlled trial
	Inclusion criteria:
	 TB patients, smear-positive or smear-negative, recruited from the study clusters (county/district) Willing to participate in the study. Conscious without any mental disease. Conscious without any visual, auditory, or language impairment. At least 18 years old. Patient or family member is able to read a SMS text messages and use medication monitor after
	training.
	Exclusion criteria:
	 Does not meet inclusion criteria. Patients with TB pleurisy. Patients with no sputum smear data at TB diagnosis.
Participants	Target sample size: 4176 participants (116 per cluster; 9 clusters per arm; 4 arms); age minimum: N/ A; age maximum: N/A; gender: N/A
Interventions	 Mobile phone reminder. Medication monitor.
	3. Mobile phone and medication monitor.
Outcomes	Primary:
	1. The mean proportion of months a patient has at least 3 doses missed (this is based on pill count data from the medication monitor box).
	Secondary:
	 The mean proportion of months a patient has at least 7 doses missed. The mean proportion of overall missed doses.
	3. Proportion of patients defined as non-adherent (at least 10% of doses missed).
	4. Proportion of patients defaulting during TB treatment.
	 Proportion of smear positive TB cases who become smear negative at 2 months. The proportion of patients with treatment outcome of cure or completed treatment.
Starting date	Date of registration: 21 July 2011
	Last refreshed on: 20 January 2014
	Date of first enrolment: 1 June 2011



ISRCTN46846388 (Continued)	Recruitment status: Completed/not recruiting
Contact information	URL: http://isrctn.org/ISRCTN46846388
	Shiwen Jiang
	China Center for Disease Control and Prevention No. 155 Changbai Road Changping District 102206 Beijing China
Notes	Study ID: ISRCTN46846388
	Register: ISRCTN
	Location: China Source of funding: Bill and Melinda Gates Foundation (Grant ref: 51914)

NCT01471977	

Interventions to promote adherence to tuberculosis treatment among patients attending basic medical unit of Taluka Gambat, Pakistan
Study design: Non-randomized, single group assignment, open label
Inclusion criteria:
1. Adult patient.
2. > 18 years.
3. Either sex.
4. Diagnosed to have TB through chest x ray or sputum microscopy.
5. Eligible to participate in the study.
Target sample size: 1280 participants; age minimum: 18 years; age maximum: N/A; gender: both
Education, counselling, default tracers, quality of care
Primary:
1. Proportion of patients completed treatment (time frame: 8 months).
2. Proportion of patients cured (time frame: 8 months).
3. Proportion of patients defaulted (time frame: 8 months).
4. Proportion of patients died (time frame: 8 months).
5. Proportion of patients transferred out (time frame: 8 months).
6. Proportion of patients with treatment failure (time frame: 8 months).
Date of registration: 4 November 2011
Date of first enrolment: January 2004
Last refreshed on: 17 October 2012
Recruitment status: Completed
URL: http://clinicaltrials.gov/show/NCT01471977
Nisar Sheikh
Gambat Institute of Medical Sciences

NCT01471977 (Continued)

Notes

Study ID: NCT01471977 Register: ClinicalTrials.gov

Location: Pakistan Source of funding:Gambat Institute of Medical Sciences

Trial name or title	A randomized controlled trial to examine the effectiveness of use of mobile phones and text mes- saging to improve adherence to treatment of latent TB							
Methods	Study design: Randomized, single group assignment, open label							
	Inclusion criteria:							
	1. Are initiating treatment for latent TB infection.							
	2. Are over the age of 18 years old.							
	Own a mobile phone or share access mobile phone access with a household member who con sents to participate.							
	4. Demonstrate sufficient ability to communicate via text messaging in English or have a family member or friend that is able to provide translation and assistance with text messaging for the duration of the study.							
	Exclusion criteria:							
	1. Individuals under the age of 18.							
	2. Unable to adequately send and receive text messages for any reason.							
	3. Enrolled in another clinical trial that may assess or influence treatment adherence.							
Participants	Target sample size: 486 participants; age minimum: 19 years; age maximum: N/A; gender: both							
Interventions	Cell phone text messages							
Outcomes	Primary:							
	1. Successful completion of LTBI treatment regimens (time frame: 4 or 9 months).							
Starting date	Date of registration: 6 March 2012							
	Last refreshed on: 10 February 2014							
	Date of first enrolment: April 2012							
	Recruitment status: Recruiting							
Contact information	URL: http://clinicaltrials.gov/show/NCT01549457							
	Dr. Richard Lester							
	BC Centre for Disease Control							
	Canada							
Notes	Study ID: NCT01549457							
	Register: ClinicalTrials.gov							
	Location: Canada							



NCT01549457 (Continued)

Source of funding: University of British Columbia

Trial name or title	Evaluating the effectiveness of interactive SMS reminders on TB drug compliance and treatment						
Methods	Study design: Randomized, parallel assignment, open label						
	Inclusion criteria:						
	 New, smear-positive drug susceptible TB who have been on treatment for less than two weeks. Access to a mobile phone (self-reported). Intending to reside in Karachi for the duration of their treatment. 						
	Exclusion criteria:						
	 Patients who do not have regular access to a mobile phone. Patients who have previously received TB treatment. Patients who have another member in their household who is already a part of the study. 						
Participants	Target sample size: 2200 participants; age minimum: 15 years; age maximum: N/A; gender: both						
Interventions	Interactive reminders						
Outcomes	Primary:						
	 Sputum conversion (time frame: at 2, 5, and 6 or 7 months of treatment). Treatment compliance (time frame: monthly visits for 6 to 8 months of treatment). Treatment outcomes (time frame: after 6 to 8 months of treatment). 						
	Secondary:						
	 Physical fitness and mobility (time frame: monthly visits for 6 to 8 months of treatment). Psychological Impacts (time frame: monthly visits for 6 to 8 months of treatment). Treatment Compliance (time frame: monthly visits for 6 to 8 months of treatment). 						
Starting date	Date of registration: 13 September 2012						
	Date of first enrolment: March 2011						
	Last refreshed on: 17 October 2012						
	Recruitment status: Recruiting						
Contact information	URL: http://clinicaltrials.gov/show/NCT01690754						
	Shama Mohammed						
	Interactive Research and Development						
Notes	Study ID: NCT01690754 Register: ClinicalTrials.gov						
	Location: Pakistan Source of funding: Interactive Research and Development; Massachusetts Institute of Technology						



NCT02082340

Trial name or title	Innovative approach in tuberculosis care in Armenia						
Methods	Study design: Randomized, efficacy study, parallel assignment, open label						
	Inclusion criteria:						
	1. Diagnosis of drug-sensitive TB.						
	2. Age 18 years old and above.						
	 Understanding and reading in Armenian. Completion of the intensive tweetweet place 						
	4. Completion of the intensive treatment phase.						
	Exclusion criteria:						
	1. Involvement in the home-based TB treatment programme of the National TB Control Office.						
Participants	Target sample size: 400 participants; age minimum: 18 years; age maximum: N/A; gender: both						
Interventions	Self-administered drug intake strategy, TB knowledge and socio-psychological counselling session SMS text messages, phone calls, educational leaflet						
Outcomes	Primary:						
	 TB treatment success rates (time frame: patients will be followed for the duration of ambulator phase of treatment, an expected average of 4 months). 						
	Secondary:						
	1. Depression status of TB patients.						
	2. Family support towards TB patients.						
	3. Knowledge about TB infection.						
	4. Quality of life of TB patients.						
	5. Stigma level towards TB patients.						
	6. TB treatment adherence.						
	Time frame: At baseline, 1, and 3 months after starting the ambulatory phase of the treatment and upon completion of the treatment (an expected average of 4 months after starting the ambulatory phase of the treatment)						
Starting date	Date of registration: 4 March 2014						
	Date of first enrolment: March 2014						
	Last refreshed on: 31 March 2014						
	Recruitment status: Active, not recruiting						
Contact information	URL: http://clinicaltrials.gov/show/NCT02082340						
	Varduhi Petrosyan						
	American University of Armenia Fund						
Notes	Study ID: NCT02082340 Register: ClinicalTrials.gov						
	Location: Armenia Source of funding: Grand Challenges Canada						



PACTR201307000583416

Trial name or title	Evaluation of therapeutic adherence support by SMS on the cure rate of tuberculosis: a protocol of a randomized control study						
Methods	Study design: Randomized, parallel assignment						
	Inclusion criteria:						
	 Must be new smear positive PTB. To have at least 18 years (born before 1st January 1995). The patient must know how to read French or English. Have a mobile phone number for personal use. Know how to open and read an SMS on his telephone. Give his consent (signed on the informed consent form). 						
	Exclusion criteria						
	1. Hospitalized or severely ill patient as identified by health staff.						
Participants	Target sample size: 260 participants; age minimum: 18 years; age maximum: 60 years; gender: both						
Interventions	SMS						
Outcomes	Primary:						
	1. The cure rate at 6 months in the groups.						
	Secondary:						
	 The degree of satisfaction. The rate of treatment adherence (regularity in the respect of prescriptions and the percentage o prescribed doses taken). Treatment failure. 						
Starting date	Date of registration: 5 July 2013						
	Last refreshed on: 3 February 2014						
	Date of first enrolment: 21 February 2013						
	Recruitment status: Open to recruitment: actively recruiting participants						
Contact information	URL: http://www.pactr.org/ATMWeb/appmanager/atm/atmregistry?dar=true&t- No=PACTR201307000583416						
	Jean-Louis Abena						
	Programme, Ministry of Public Health, Cameroon						
Notes	Study ID: PACTR201307000583416						
	Register: PACTR						
	Location: South Africa Source of funding: Geneva University Hospital						

DATA AND ANALYSES

Comparison 1. TB treatment: reminder versus none

Outcome or subgroup title	No. of studies	No. of partici- pants	Statistical method	Effect size
1 Attendance at single clinic ap- pointment	2		Risk Ratio (M-H, Random, 95% Cl)	Subtotals only
1.1 Pre-appointment phone call	1	615	Risk Ratio (M-H, Random, 95% CI)	1.32 [1.10, 1.59]
1.2 Defaulter reminder letter	1	52	Risk Ratio (M-H, Random, 95% CI)	5.04 [1.61, 15.78]
2 TB cure or treatment comple- tion	3	778	Risk Ratio (M-H, Random, 95% CI)	1.17 [1.11, 1.23]
2.1 Pre-appointment phone call	1	98	Risk Ratio (M-H, Random, 95% CI)	1.14 [1.02, 1.27]
2.2 Defaulter reminder letter or home visit	2	680	Risk Ratio (M-H, Random, 95% CI)	1.17 [1.11, 1.24]

Analysis 1.1. Comparison 1 TB treatment: reminder versus none, Outcome 1 Attendance at single clinic appointment.

Study or subgroup	Reminder policy	No reminders	Risk Ratio	Weight	Risk Ratio
	n/N	n/N	M-H, Random, 95% CI		M-H, Random, 95% CI
1.1.1 Pre-appointment phone call					
Tanke 1994	327/490	63/125	<mark>→</mark>	100%	1.32[1.1,1.59]
Subtotal (95% CI)	490	125	•	100%	1.32[1.1,1.59]
Total events: 327 (Reminder policy), 6	3 (No reminders)				
Heterogeneity: Not applicable					
Test for overall effect: Z=2.98(P=0)					
1.1.2 Defaulter reminder letter					
Paramasivan 1993	12/23	3/29		100%	5.04[1.61,15.78]
Subtotal (95% CI)	23	29		100%	5.04[1.61,15.78]
Total events: 12 (Reminder policy), 3	(No reminders)				
Heterogeneity: Not applicable					
Test for overall effect: Z=2.78(P=0.01)					
Test for subgroup differences: Chi ² =5.	15, df=1 (P=0.02), l ²	2=80.57%			
		Favours control	0.1 0.2 0.5 1 2 5 10	Favours reminder po	licy

Study or subgroup	Reminder policy	No reminders	Risk Ratio	Weight	Risk Ratio
	n/N		M-H, Random, 95% Cl		M-H, Random, 95% Cl
1.2.1 Pre-appointment phone call	l				
Kunawararak 2011	49/49	43/49		21.37%	1.14[1.02,1.27]
Subtotal (95% CI)	49	49		21.37%	1.14[1.02,1.27]
Total events: 49 (Reminder policy),	43 (No reminders)				
Heterogeneity: Not applicable					
Test for overall effect: Z=2.29(P=0.02	2)				
1.2.2 Defaulter reminder letter or	home visit				
Mohan 2003	231/240	198/240		65.17%	1.17[1.1,1.24]
Paramasivan 1993	88/100	73/100		13.47%	1.21[1.05,1.39]
Subtotal (95% CI)	340	340	•	78.63%	1.17[1.11,1.24]
Total events: 319 (Reminder policy)	, 271 (No reminders)				
Heterogeneity: Tau ² =0; Chi ² =0.19, d	f=1(P=0.66); I ² =0%				
Test for overall effect: Z=5.43(P<0.00	001)				
Total (95% CI)	389	389	•	100%	1.17[1.11,1.23]
Total events: 368 (Reminder policy)	, 314 (No reminders)				
Heterogeneity: Tau ² =0; Chi ² =0.45, d	f=2(P=0.8); l ² =0%				
Test for overall effect: Z=5.87(P<0.00	001)				
Test for subgroup differences: Chi ² =	0.23, df=1 (P=0.63), I ²	=0%			
		Favours control 0.5	0.7 1 1.5	² Favours reminder p	olicy

Analysis 1.2. Comparison 1 TB treatment: reminder versus none, Outcome 2 TB cure or treatment completion.

Comparison 2. TB treatment: comparison of different reminders

Outcome or subgroup title	No. of studies	No. of partici- pants	Statistical method	Effect size
1 Attendance at single clinic appointment	1	121	Risk Ratio (M-H, Fixed, 95% CI)	1.12 [0.87, 1.45]
2 TB cure or treatment completion	1	150	Risk Ratio (M-H, Fixed, 95% CI)	1.2 [0.95, 1.51]

Analysis 2.1. Comparison 2 TB treatment: comparison of different reminders, Outcome 1 Attendance at single clinic appointment.

Study or subgroup	Home visit	Letter	Risk Ratio	Weight	Risk Ratio
	n/N	n/N	M-H, Fixed, 95% CI		M-H, Fixed, 95% Cl
Krishnaswami 1981	40/57	40/64		100%	1.12[0.87,1.45]
Total (95% CI)	57	64		100%	1.12[0.87,1.45]
Total events: 40 (Home visit), 40 (Let	ter)				
Heterogeneity: Not applicable					
Test for overall effect: Z=0.89(P=0.37)				
		Favours letter	1	Favours home visit	



Analysis 2.2. Comparison 2 TB treatment: comparison of different reminders, Outcome 2 TB cure or treatment completion.

Study or subgroup	Home visit	Letter	Risk Ratio	Weight	Risk Ratio	
	n/N		M-H, Fixed, 95% CI		M-H, Fixed, 95% Cl	
Krishnaswami 1981	54/75	45/75		100%	1.2[0.95,1.51]	
Total (95% CI)	75	75		100%	1.2[0.95,1.51]	
Total events: 54 (Home visit), 45 (Let	ter)					
Heterogeneity: Not applicable						
Test for overall effect: Z=1.54(P=0.12))					
		Favours letter	1	Favours home visit		

Comparison 3. TB prophylaxis: reminder versus none

Outcome or subgroup title	No. of studies	No. of partici- pants	Statistical method	Effect size
1 Attendance at single clinic appoint- ment	1	536	Risk Ratio (M-H, Fixed, 95% CI)	1.30 [1.07, 1.59]
2 Attendance at final clinic appoint- ment	1		Risk Ratio (M-H, Random, 95% CI)	Subtotals only
2.1 Routine phone call every three months	1	157	Risk Ratio (M-H, Random, 95% CI)	1.44 [1.21, 1.72]
2.2 Routine nurse home visit every three months	1	156	Risk Ratio (M-H, Random, 95% CI)	1.46 [1.23, 1.74]
2.3 Routine doctor clinic every three months	1	159	Risk Ratio (M-H, Random, 95% CI)	1.20 [0.98, 1.47]

Analysis 3.1. Comparison 3 TB prophylaxis: reminder versus none, Outcome 1 Attendance at single clinic appointment.

Study or subgroup	Phone call reminder	No reminders		Risk Ratio			Weight	Risk Ratio	
	n/N	n/N		M-H	I, Fixed, 95% (M-H, Fixed, 95% CI
Tanke 1994	257/411	60/125			+			100%	1.3[1.07,1.59]
Total (95% CI)	411	125			•			100%	1.3[1.07,1.59]
Total events: 257 (Phone call remin	nder), 60 (No reminder	rs)							
Heterogeneity: Not applicable									
Test for overall effect: Z=2.63(P=0.0	01)								
	Favo	ours [no reminder]	0.01	0.1	1	10	100	Favours [reminder]	

Analysis 3.2. Comparison 3 TB prophylaxis: reminder versus none, Outcome 2 Attendance at final clinic appointment.

Study or subgroup	Reminder policy	No reminders	Risk Ratio	Weight	Risk Ratio
	n/N	n/N	M-H, Random, 95% CI		M-H, Random, 95% CI
3.2.1 Routine phone call every three	e months				
Salleras Sanmarti 1993	75/80	50/77		100%	1.44[1.21,1.72]
Subtotal (95% CI)	80	77	•	100%	1.44[1.21,1.72]
Total events: 75 (Reminder policy), 50) (No reminders)				
Heterogeneity: Not applicable					
Test for overall effect: Z=4.15(P<0.000)1)				
3.2.2 Routine nurse home visit ever	y three months				
Salleras Sanmarti 1993	75/79	50/77		100%	1.46[1.23,1.74]
Subtotal (95% CI)	79	77	•	100%	1.46[1.23,1.74]
Total events: 75 (Reminder policy), 50) (No reminders)				
Heterogeneity: Tau ² =0; Chi ² =0, df=0(F	P<0.0001); I²=100%				
Test for overall effect: Z=4.33(P<0.000)1)				
3.2.3 Routine doctor clinic every th	ree months				
Salleras Sanmarti 1993	64/82	50/77		100%	1.2[0.98,1.47]
Subtotal (95% CI)	82	77	•	100%	1.2[0.98,1.47]
Total events: 64 (Reminder policy), 50) (No reminders)				
Heterogeneity: Not applicable					
Test for overall effect: Z=1.8(P=0.07)					
Test for subgroup differences: Chi ² =2.	.52, df=1 (P=0.28), l ²	=20.66%			
		Favours control	0.1 0.2 0.5 1 2 5 10	Favours reminder p	olicy

Comparison 4. Skin test reading: reminder versus none

Outcome or subgroup title	No. of studies	No. of partici- pants	Statistical method	Effect size
1 Attendance at single clinic ap- pointment	4	1900	Risk Ratio (M-H, Random, 95% CI)	1.01 [0.92, 1.10]
1.1 Take home reminder card	2	711	Risk Ratio (M-H, Random, 95% CI)	0.96 [0.88, 1.04]
1.2 Pre-appointment phone call	3	1189	Risk Ratio (M-H, Random, 95% CI)	1.06 [0.92, 1.21]

Analysis 4.1. Comparison 4 Skin test reading: reminder versus none, Outcome 1 Attendance at single clinic appointment.

Study or subgroup	Reminder No reminder		Risk Ratio					Weight	Risk Ratio
	n/N	n/N		м-н,	Random, 9	5% CI			M-H, Random, 95% Cl
4.1.1 Take home reminder card									
Roberts 1983a	93/114	39/44		-	-+			21.36%	0.92[0.8,1.06]
Roberts 1983b	197/278	198/275			-			27.34%	0.98[0.89,1.09]
		Favours control	0.5	0.7	1	1.5	2	Favours reminder	



Study or subgroup	Reminder	No reminder		Risk Ratio		Weight	Risk Ratio
	n/N	n/N	М-Н,	Random, 95% CI			M-H, Random, 95% CI
Subtotal (95% CI)	392	319		•		48.7%	0.96[0.88,1.04]
Total events: 290 (Reminder), 237 (I	No reminder)						
Heterogeneity: Tau ² =0; Chi ² =0.64, d	f=1(P=0.42); l ² =0%						
Test for overall effect: Z=0.96(P=0.34	4)						
4.1.2 Pre-appointment phone call	l						
Cheng 1997	88/125	70/121				14.33%	1.22[1.01,1.47]
Roberts 1983a	35/42	39/44	-			16.38%	0.94[0.79,1.12]
Tanke 1994	371/651	112/206				20.6%	1.05[0.91,1.21]
Subtotal (95% CI)	818	371		-		51.3%	1.06[0.92,1.21]
Total events: 494 (Reminder), 221 (N	No reminder)						
Heterogeneity: Tau ² =0.01; Chi ² =4.12	2, df=2(P=0.13); l ² =51.	51%					
Test for overall effect: Z=0.78(P=0.4	3)						
Total (95% CI)	1210	690		•		100%	1.01[0.92,1.1]
Total events: 784 (Reminder), 458 (N	No reminder)						
Heterogeneity: Tau ² =0; Chi ² =7.18, d	f=4(P=0.13); l ² =44.27	%					
Test for overall effect: Z=0.13(P=0.9))						
Test for subgroup differences: Chi ² =	=1.36, df=1 (P=0.24), I ²	=26.55%					
		Favours control	0.5 0.7	1 1.5	2	Favours reminder	

Comparison 5. Skin test reading: comparison of different reminders

Outcome or subgroup title	No. of studies	No. of partici- pants	Statistical method	Effect size
1 Attendance at single clinic appoint- ment	1		Risk Ratio (M-H, Fixed, 95% CI)	Totals not selected
1.1 Take-home card versus postcard	1		Risk Ratio (M-H, Fixed, 95% CI)	0.0 [0.0, 0.0]
1.2 Take-home card versus telephone call	1		Risk Ratio (M-H, Fixed, 95% CI)	0.0 [0.0, 0.0]
1.3 Postcard versus telephone call	1		Risk Ratio (M-H, Fixed, 95% CI)	0.0 [0.0, 0.0]

Analysis 5.1. Comparison 5 Skin test reading: comparison of different reminders, Outcome 1 Attendance at single clinic appointment.

Study or subgroup	Reminder 1	Reminder 2	Risk Ratio	Risk Ratio
	n/N	n/N	M-H, Fixed, 95% Cl	M-H, Fixed, 95% Cl
5.1.1 Take-home card versus p	oostcard			
Roberts 1983a	37/45	56/69		1.01[0.85,1.21]
5.1.2 Take-home card versus t	elephone call			
Roberts 1983a	37/45	35/42		0.99[0.81,1.2]
		Favours reminder 2	1	Favours reminder 1



Study or subgroup	Reminder 1 n/N	Reminder 2 n/N	Risk Ratio M-H, Fixed, 95% Cl	Risk Ratio M-H, Fixed, 95% Cl	
5.1.3 Postcard versus telephone ca	u				
Roberts 1983a	56/69	35/42		0.97[0.82,1.16]	
		Favours reminder 2	1	Favours reminder 1	

ADDITIONAL TABLES

Search set	Cochrane SR ^a	CENTRAL	MEDLINE ^b	EMBASE ^b	LILACS ^b	SCI-EXPANDED & SSCI	CINAHL
1	tuberculosis	tuberculosis	tuberculosis	tuberculosis	tuberculosis	tuberculosis	tuberculosis
2	adherence	PATIENT COMPLIANCE	TUBERCU- LOSIS/DRUG THERA- PY/PREVEN- TION AND CONTROL	TUBERCULOSIS	adherence	adherence	adherence
3	compliance	PATIENT DROPOUTS	PATIENT COM- PLIANCE	PATIENT-COMPLIANCE	compliance	compliance	compliance
4	monitor*	REMINDER SYSTEMS	PATIENT DROPOUTS	medication adherence	Monitor\$	monitor*	monitor*
5	reminder*	TREATMENT REFUSAL	COOPER- ATIVE BE- HAVIOUR	REMINDER-SYSTEM	Reminder\$	reminder*	reminder*
6	phone or SMS* or text or messag- ing	DIRECTLY OBSERVED THER- APY	TREATMENT REFUSAL	TREATMENT-REFUSAL	phone or SMS\$ or text or messag- ing	non-adherence	non-adher- ence
7	2 or 3 or 4 or 5 or 6	medication adherence	medication adherence	DIRECTLY-OBSERVED-THER- APY	2 or 3 or 4 or 5 or 6	late patient tracer	late patient tracer
8	1 and 7	electronic monitoring	REMINDER SYSTEMS	electronic monitoring	1 and 7	phone or SMS* or text or mes- saging	phone or SMS* or text or messagin
9	_	nonadherence	electronic monitoring	nonadherence	_	2-8/OR	2-8/OR
10	_	non-adherence	nonadher- ence	non-adherence	_	1 AND 9	1 AND 9
11	_	late patient tracer	non-adher- ence	late patient tracer	_	_	_

Table 1. Detailed search strategies (Continued)

-	12	-	phone or SMS* or text or messaging	DIRECTLY OBSERVED THERAPY	phone or SMS* or text or messaging	-	_	_
•	13	_	2-12	late patient tracer	1 or 2	_	_	_
	14	_	1 AND 13	phone or SMS* or text or messag- ing	3-12/OR	_	_	_
	15	_	_	1 or 2	13 and 14	_	_	_
	16	_	_	3-14/OR	-	_	_	_
	17	_	_	15 and 16	_	_	_	_

^{*a*}Cochrane Infectious Diseases Group Specialized Register and the Cochrane Effective Practice and Organisation of Care Group Specialized Register. ^bSearch terms used in combination with the search strategy for retrieving trials developed by The Cochrane Collaboration (Lefebvre 2011). For controlled "before and after" studies, we used the terms: "before and after"; time series analysis; cohort analysis; controlled study. Upper case: MeSH or EMTREE heading; lower case: free text term.

Trial ID	Country	Age group	TB status	TB in- terven- tion	Supervi- sion of treatment	Type of reminder	Timing of re- minder	Pre/post ap- pointment	Control
Roberts 1983b	USA	Adults	At risk of TB	Test	N/A	Take home reminder card ¹	N/A	N/A	Verbal statement in clinic
Roberts 1983a	USA	Adults	At risk of TB	Test	N/A	Take home reminder card ²	N/A	N/A	Verbal statement in clinic
					N/A	Postcard	1 day	Pre-appointment	Verbal statement in clinic
					N/A	Phone call	1 day	Pre-appointment	Verbal statement in clinic
Tanke 1994	USA	All	At risk of TB	Test	N/A	Phone call ³	1 day	Pre-appointment	No phone call

Reminder systems to improve patient adherence to tuberculosis clinic appointments for diagnosis and treatment (Review) Copyright © 2014 The Authors. Cochrane Database of Systematic Reviews published by John Wiley & Sons, Ltd. on behalf of The Cochrane Collaboration.

Cochrane Library

Trusted evidence. Informed decisions. Better health.

Cheng 1997	USA	Children	At risk of TB	Test	N/A	Phone call	1 day	Pre-appointment	Take home reminder card
Salleras San- marti 1993	Spain	Children	Asympto- matic	Prophy- laxis	Parents	A routine phone call every 3 months	N/A	N/A	One-off advice to take treatment for 12 months
						A routine nurse home visit every 3 months	N/A	N/A	One-off advice to take treatment for 12 months
					A routine doctor clinic ap- pointment every 3 months	N/A N/	N/A	One-off advice to take treatment for 12 months	
Tanke 1994	USA	All	Asympto- matic	Prophy- laxis	Unclear	Phone call ³	1 day	Pre-appointment	No phone call
Tanke 1994	USA	All	Sympto- matic	Treat- ment	Unclear	Phone call ³	1 day	Pre-appointment	No phone call
Kunawararak 2011	Thailand	> 15 years	Sympto- matic	Treat- ment	DOTS	Phone call	1 day	Pre-appointment	DOTS alone
Mohan 2003	Iraq	Not stat- ed	Sympto- matic	Treat- ment	DOTS	Home visit	3 days	Post-appoint- ment	DOTS alone
Krishnaswami 1981	India	> 12 years	Sympto- matic	Treat- ment	Self- monthly pick-up of meds	Home visit	4 days	Post-appoint- ment	Reminder letter
Paramasivan 1993	India	Adult	Sympto- matic	Treat- ment	Self- monthly pick-up of meds	Reminder card	3 days	Post-appoint- ment	No reminder card

¹ Roberts 1983b also evaluated the effects of three types of participant commitment to return (no commitment, verbal, verbal plus written), and two types of verbal messaging on the importance of returning (enhanced versus standard).

² Roberts 1983aalso evaluated the effect of two types of verbal messaging on the importance of returning (expert versus non-expert).

³ Tanke 1994 evaluated four different automated phone messages: basic message, message with authority, message with importance, and message with authority and importance. No differences were seen between the different messages.

Cochrane Library

Trusted evidence. Informed decisions. Better health.

Table 3. Optimal information size calculations

Outcome	Hypothesis	Power	a error	Proportion in control group	Proportion in inter- vention group	Total sample size required
Attendance at clinic appointment	Superiority	80%	5%	50%	75%	110
appointment				80%	90%	394
TB cure or treat- ment completion	Superiority	80%	5%	50%	75%	110
ment completion				80%	90%	394

We performed calculations using http://www.sealedenvelope.com

WHAT'S NEW

Date	Event	Description
16 September 2014	New citation required but conclusions have not changed	The review was updated throughout.
16 September 2014	New search has been performed	We changed the primary outcomes and added 'Summary of find- ings' tables; a new search was conducted and new trials added.
		The review authorship changed.

CONTRIBUTIONS OF AUTHORS

This review was designed in collaboration with all six authors. KA and MADL screened the search results; KA retrieved the full papers which met the inclusion criteria. KA and QL assessed the eligibility of the retrieved papers, and MAL acted as third author for this stage. MA and VMB assessed the risk of bias of the included trials and extracted the data from papers; QL acted as a third author for this stage. QL wrote to trial authors for additional information, entered the data into Review Manager 5; QL and DS undertook the analyses and interpreted the data in consultation with the other review authors. QL drafted the review and the other review authors provided comments and helped to revise the review.

DECLARATIONS OF INTEREST

None known.

SOURCES OF SUPPORT

Internal sources

• Chongqing Medical University, China.

External sources

• Department for International Development (DFID), UK.

DIFFERENCES BETWEEN PROTOCOL AND REVIEW

We amended the original protocol title 'Reminder systems and late patient tracers in the diagnosis and management of tuberculosis'. After publication of the original review, we found that the term 'late patient tracers' was unfamiliar to many readers, hence we used 'preappointment reminders' instead of 'reminder systems' to mean any action to remind patients before they take their medication or attend their appointment; and 'default reminders' instead of 'late patient tracers' to mean similar interventions undertaken when patients fail to keep an appointment. Consequently, we changed the title to 'Reminder systems to improve patient adherence to TB clinic appointments for diagnosis and treatment' and also amended the terminologies in the review.



INDEX TERMS

Medical Subject Headings (MeSH)

*Appointments and Schedules; *Reminder Systems; Directly Observed Therapy; Latent Tuberculosis [prevention & control]; Patient Compliance [*statistics & numerical data]; Randomized Controlled Trials as Topic; Skin Tests [statistics & numerical data]; Tuberculosis, Pulmonary [*diagnosis] [*drug therapy]

MeSH check words

Adult; Child; Humans