

UvA-DARE (Digital Academic Repository)

Search for top-quark decays t \rightarrow Hq with 36 fb⁻¹ of pp collision data at \sqrt{s} =13 TeV with the ATLAS detector

The ATLAS Collaboration

DOI 10.1007/JHEP05(2019)123 Publication date 2019 **Document Version** Final published version

Published in JHEP License CC BY

Link to publication

Citation for published version (APA): The ATLAS Collaboration (2019). Search for top-quark decays t \rightarrow Hq with 36 fb⁻¹ of pp collision data at $\sqrt{s}=13$ TeV with the ATLAS detector. *JHEP*, 2019(5), [123]. https://doi.org/10.1007/JHEP05(2019)123

General rights

It is not permitted to download or to forward/distribute the text or part of it without the consent of the author(s) and/or copyright holder(s), other than for strictly personal, individual use, unless the work is under an open content license (like Creative Commons).

Disclaimer/Complaints regulations

If you believe that digital publication of certain material infringes any of your rights or (privacy) interests, please let the Library know, stating your reasons. In case of a legitimate complaint, the Library will make the material inaccessible and/or remove it from the website. Please Ask the Library: https://uba.uva.nl/en/contact, or a letter to: Library of the University of Amsterdam, Secretariat, Singel 425, 1012 WP Amsterdam, The Netherlands. You will be contacted as soon as possible.

UvA-DARE is a service provided by the library of the University of Amsterdam (https://dare.uva.nl)

Published for SISSA by 🖄 Springer

RECEIVED: January 1, 2019 REVISED: March 27, 2019 ACCEPTED: April 22, 2019 PUBLISHED: May 21, 2019

Search for top-quark decays $t \to Hq$ with 36 fb⁻¹ of pp collision data at $\sqrt{s} = 13$ TeV with the ATLAS detector

ATLAS EXPERIMENT

The ATLAS collaboration

E-mail: atlas.publications@cern.ch

ABSTRACT: A search for flavour-changing neutral current decays of a top quark into an up-type quark (q = u, c) and the Standard Model Higgs boson, $t \to Hq$, is presented. The search is based on a dataset of pp collisions at $\sqrt{s} = 13$ TeV recorded in 2015 and 2016 with the ATLAS detector at the CERN Large Hadron Collider and corresponding to an integrated luminosity of 36.1 fb⁻¹. Two complementary analyses are performed to search for top-quark pair events in which one top quark decays into Wb and the other top quark decays into Hq, and target the $H \to b\bar{b}$ and $H \to \tau^+ \tau^-$ decay modes, respectively. The high multiplicity of b-quark jets, or the presence of hadronically decaying τ -leptons, is exploited in the two analyses respectively. Multivariate techniques are used to separate the signal from the background, which is dominated by top-quark pair production. No significant excess of events above the background expectation is found, and 95% CL upper limits on the $t \to Hq$ branching ratios are derived. The combination of these searches with ATLAS searches in diphoton and multilepton final states yields observed (expected) 95% CL upper limits on the $t \to Hc$ and $t \to Hu$ branching ratios of 1.1×10^{-3} (8.3×10^{-4}) and 1.2×10^{-3} (8.3×10^{-4}) , respectively. The corresponding combined observed (expected) upper limits on the $|\lambda_{tcH}|$ and $|\lambda_{tuH}|$ couplings are 0.064 (0.055) and 0.066 (0.055), respectively.

KEYWORDS: Hadron-Hadron scattering (experiments), Rare decay, Top physics

ARXIV EPRINT: 1812.11568



Contents

1	Introduction				
2	ATLAS detector	3			
3	Event reconstruction	4			
4	Data sample and event preselection	7			
5	 Signal and background modelling 5.1 Simulated signal and background processes 5.2 Backgrounds with fake leptons 5.2.1 Fake electrons and muons 5.2.2 Fake τ-lepton candidates 	8 8 10 10 11			
6	Strategy for the $tqH(b\bar{b})$ search6.1Event categorisation6.2Likelihood discriminant	11 11 12			
7	Strategy for the $tqH(\tau\tau)$ search7.1Event categorisation and kinematic reconstruction7.2Multivariate discriminant	14 14 17			
8	Systematic uncertainties 8.1 Luminosity 8.2 Reconstructed objects 8.3 Background modelling 8.4 Signal modelling	 19 19 23 25 			
9	Statistical analysis	26			
10	Results10.1 $tqH(b\bar{b})$ search10.2 $tqH(\tau\tau)$ search10.3 Combination of ATLAS searches	 27 27 28 31 			
11	Conclusion	35			
Α	Pre-fit and post-fit event yields in the $tqH(b\bar{b})$ search	38			
В	Pre-fit and post-fit event yields in the $tqH(au au)$ search	41			
Th	e ATLAS collaboration	50			

1 Introduction

Following the observation of the Higgs boson by the ATLAS and CMS experiments [1, 2] at the Large Hadron Collider (LHC), a comprehensive programme of measurements of its properties is underway. An interesting possibility is the presence of flavour-changing neutral-current (FCNC) interactions between the Higgs boson, the top quark, and a uor c-quark, tqH (q = u, c). Since the Higgs boson is lighter than the top quark [3], such interactions would manifest themselves as FCNC top-quark decays [4], $t \to Hq$. In the Standard Model (SM), such decays are suppressed relative to the dominant $t \to Wb$ decay mode, since tqH interactions are forbidden at the tree level and suppressed even at higher orders in the perturbative expansion due to the Glashow-Iliopoulos-Maiani (GIM) mechanism [5]. As a result, the SM predictions for the $t \to Hq$ branching ratios (\mathscr{B}) are exceedingly small, $\mathscr{B}(t \to Hu) \sim 10^{-17}$ and $\mathscr{B}(t \to Hc) \sim 10^{-15}$ [6–9], making them undetectable in the foreseeable future. In contrast, large enhancements of these branching ratios are possible in some scenarios beyond the SM. Examples include quarksinglet models [10], two-Higgs-doublet models (2HDM) of type I, with explicit flavour conservation, and of type II, such as the minimal supersymmetric SM (MSSM) [11-14], supersymmetric models with R-parity violation [15], composite Higgs models with partial compositeness [16], or warped extra dimensions models with SM fermions in the bulk [17]. In these scenarios, branching ratios can be as high as $\mathscr{B}(t \to Hq) \sim 10^{-5}$. An even larger branching ratio of $\mathscr{B}(t \to Hc) \sim 10^{-3}$ can be reached in 2HDM without explicit flavour conservation (type III), since a tree-level FCNC coupling is not forbidden by any symmetry [18–25]. While other FCNC top couplings $(tq\gamma, tqZ, tqg)$ are also enhanced in these scenarios beyond the SM, the largest enhancements are typically found for the tqHcouplings, and in particular the tcH coupling [4].

Searches for $t \to Hq$ decays have been performed by the ATLAS and CMS collaborations, taking advantage of the large samples of top-quark pair $(t\bar{t})$ events collected in proton-proton (pp) collisions at centre-of-mass energies of $\sqrt{s} = 7$ TeV and 8 TeV [26–28] during Run 1 of the LHC, as well as at $\sqrt{s} = 13$ TeV [29–31] using early Run 2 data. In these searches, one of the top quarks is required to decay into Wb, while the other top quark decays into Hq, yielding $t\bar{t} \to WbHq^{1}$. The Higgs boson is assumed to have a mass of $m_H = 125$ GeV and to decay as predicted by the SM. The simplifying assumption of SM-like Higgs boson branching ratios is motivated by the fact that measurements of the flavour-diagonal Higgs boson couplings by the ATLAS and CMS collaborations are in agreement with the SM prediction within about 10% [32, 33]. Furthermore, typical beyond-the-SM scenarios that predict significant enhancements to $\mathscr{B}(t \to Hq)$, also predict modifications to the Higgs boson branching ratios at the few percent level or below, well beyond the current experimental precision. Some of the most sensitive single-channel searches have been performed in the $H \to \gamma \gamma$ decay mode, which has a small branching ratio of $\mathscr{B}(H \to \gamma \gamma) \simeq 0.2\%$, but benefits from having a very small background contamination and excellent diphoton mass resolution. Searches targeting signatures with two same-charge

¹In the following, WbHq is used to denote both $W^+bH\bar{q}$ and its charge conjugate, $HqW^-\bar{b}$. Similarly, WbWb is used to denote $W^+bW^-\bar{b}$.

leptons or three leptons (electrons or muons), generically referred to as multileptons, are able to exploit a branching ratio that is significantly larger for the $H \to WW^*, \tau \tau$ decay modes than for the $H \to \gamma \gamma$ decay mode, and are also characterised by relatively small backgrounds. Finally, searches have also been performed exploiting the dominant Higgs boson decay mode, $H \to b\bar{b}$, which has a branching ratio of $\mathscr{B}(H \to b\bar{b}) \simeq 58\%$. Compared with Run 1, the Run 2 searches benefit from the increased $t\bar{t}$ cross section at $\sqrt{s} = 13$ TeV, as well as the larger integrated luminosity. Using 36.1 fb⁻¹ of data at $\sqrt{s} = 13$ TeV, the ATLAS Collaboration has derived upper limits at 95% confidence level (CL) of $\mathscr{B}(t \to Hc) < 0.22\%$ using $H \to \gamma \gamma$ decays [29], and of $\mathscr{B}(t \to Hc) < 0.16\%$ based on multilepton signatures resulting from $H \to WW^*$, $H \to \tau^+ \tau^-$ in which both τ -leptons decay leptonically, or $H \to ZZ^*$ [30]. These upper limits are derived assuming that $\mathscr{B}(t \to Hu) = 0$. Similar upper limits are obtained for $\mathscr{B}(t \to Hu)$ if $\mathscr{B}(t \to Hc) = 0$. The CMS Collaboration has performed a search using $H \to b\bar{b}$ decays [31] with 35.9 fb⁻¹ of data at $\sqrt{s} = 13$ TeV, resulting in upper limits of $\mathscr{B}(t \to Hc) < 0.47\%$ and $\mathscr{B}(t \to Hu) < 0.47\%$, in each case neglecting the other decay mode. Compared with previous searches, the search in ref. [31] considers in addition the contribution to the signal from $pp \to tH$ production [34].

The searches presented in this paper are focussed on fermionic decay modes of the Higgs boson. Therefore, they help to complete the ATLAS experiment's programme of searches for $t \to Hq$ decays based on pp collision data at $\sqrt{s} = 13$ TeV recorded in 2015 and 2016. The corresponding integrated luminosity is $36.1 \,\mathrm{fb}^{-1}$. Two analyses are performed, searching for $t\bar{t} \to WbHq$ production (ignoring $pp \to tH$ production) and targeting the $H \to b\bar{b}$ and $H \to \tau^+\tau^-$ decay modes, which this paper refers to as " $tqH(b\bar{b})$ search" and " $tqH(\tau\tau)$ search", respectively. The $tqH(b\bar{b})$ search selects events with one isolated electron or muon from the $W \to \ell \nu$ decay, and multiple jets, several of which are identified with high purity as originating from the hadronisation of *b*-quarks. The $tqH(\tau\tau)$ search selects events with two τ -lepton candidates, at least one of which decays hadronically, as well as multiple jets. The latter requirement aims to select events with a hadronically decaying W boson, since this allows an improved reconstruction of the event kinematics.

Both searches employ multivariate techniques to discriminate between the signal and the background on the basis of their different kinematics. These two searches are combined with previous ATLAS searches in the diphoton and multilepton final states using the same dataset [29, 30], and bounds are set on $\mathscr{B}(t \to Hc)$ and $\mathscr{B}(t \to Hu)$, as well as on the corresponding non-flavour-diagonal Yukawa couplings. The combination is performed after verifying the overall consistency of the results obtained by the different searches, which exploit very different experimental signatures and thus are affected by different backgrounds and related systematic uncertainties. By combining all searches, the expected sensitivity is improved by about a factor of two relative to the most sensitive individual results.

2 ATLAS detector

The ATLAS detector [35] at the LHC covers almost the entire solid angle around the collision point,² and consists of an inner tracking detector surrounded by a thin super-

 $^{^{2}}$ ATLAS uses a right-handed coordinate system with its origin at the nominal interaction point (IP) in the centre of the detector. The *x*-axis points from the IP to the centre of the LHC ring, the *y*-axis

conducting solenoid producing a 2 T axial magnetic field, electromagnetic and hadronic calorimeters, and a muon spectrometer incorporating three large toroid magnet assemblies with eight coils each. The inner detector contains a high-granularity silicon pixel detector, including the insertable B-layer [36–38], installed in 2014, and a silicon microstrip tracker, together providing a precise reconstruction of tracks of charged particles in the pseudorapidity range $|\eta| < 2.5$. The inner detector also includes a transition radiation tracker that provides tracking and electron identification for $|\eta| < 2.0$. The calorimeter system covers the pseudorapidity range $|\eta| < 4.9$. Within the region $|\eta| < 3.2$, electromagnetic (EM) calorimetry is provided by barrel and endcap high-granularity lead/liquid-argon (LAr) sampling calorimeters, with an additional thin LAr presampler covering $|\eta| < 1.8$, to correct for energy loss in material upstream of the calorimeters. Hadronic calorimetry is provided by a steel/scintillator-tile calorimeter, segmented into three barrel structures within $|\eta| < 1.7$, and two copper/LAr hadronic endcap calorimeters. The solid angle coverage is completed with forward copper/LAr and tungsten/LAr calorimeter modules optimised for electromagnetic and hadronic measurements, respectively. The calorimeters are surrounded by a muon spectrometer within a magnetic field provided by air-core toroid magnets with a bending integral of about 2.5 Tm in the barrel and up to 6 Tm in the endcaps. The muon spectrometer measures the trajectories of muons with $|\eta| < 2.7$ using multiple layers of high-precision tracking chambers, and is instrumented with separate trigger chambers covering $|\eta| < 2.4$. A two-level trigger system [39], consisting of a hardware-based level-1 trigger followed by a software-based high-level trigger, is used to reduce the event rate to a maximum of around 1 kHz for offline storage.

3 Event reconstruction

The event reconstruction is affected by multiple pp collisions in a single bunch crossing and by collisions in neighbouring bunch crossings, referred to as pile-up. Interaction vertices from the pp collisions are reconstructed from at least two tracks with transverse momentum $(p_{\rm T})$ larger than 400 MeV that are consistent with originating from the beam collision region in the x-y plane. If more than one primary vertex candidate is found, the candidate whose associated tracks form the largest sum of squared $p_{\rm T}$ [40] is selected as the hard-scatter primary vertex.

Electron candidates [41, 42] are reconstructed from energy clusters in the EM calorimeter that are matched to reconstructed tracks in the inner detector; electron candidates in the transition region between the EM barrel and endcap calorimeters $(1.37 < |\eta_{\text{cluster}}| < 1.52)$ are excluded. In the $tqH(b\bar{b})$ ($tqH(\tau\tau)$) search, electron candidates are required to have $p_{\text{T}} > 30$ (15) GeV and $|\eta_{\text{cluster}}| < 2.47$, and to satisfy tight (medium) likelihood-based identification criteria [41] based on calorimeter, tracking and combined variables that provide separation between electrons and jets.

points upward, and the z-axis coincides with the axis of the beam pipe. Cylindrical coordinates (r,ϕ) are used in the transverse plane, ϕ being the azimuthal angle around the beam pipe. The pseudorapidity is defined in terms of the polar angle θ as $\eta = -\ln \tan(\theta/2)$. Angular distance is measured in units of $\Delta R \equiv \sqrt{(\Delta \eta)^2 + (\Delta \phi)^2}$.

Muon candidates [43] are reconstructed by matching track segments in different layers of the muon spectrometer to tracks found in the inner detector; the resulting muon candidates are re-fitted using the complete track information from both detector systems. In the $tqH(b\bar{b})$ ($tqH(\tau\tau)$) search, muon candidates are required to have $p_{\rm T} > 30$ (10) GeV and $|\eta| < 2.5$ and to satisfy medium identification criteria [43].

Electron (muon) candidates are matched to the primary vertex by requiring that the significance of their transverse impact parameter, d_0 , satisfies $|d_0/\sigma(d_0)| < 5$ (3), where $\sigma(d_0)$ is the measured uncertainty in d_0 , and by requiring that their longitudinal impact parameter, z_0 , satisfies $|z_0 \sin \theta| < 0.5$ mm. To further reduce the background from nonprompt leptons, photon conversions and hadrons, lepton candidates are also required to be isolated in the tracker and in the calorimeter. A track-based lepton isolation criterion is defined by calculating the quantity $I_R = \sum p_T^{\text{trk}}$, where the scalar sum includes all tracks (excluding the lepton candidate itself) within the cone defined by $\Delta R < R_{\rm cut}$ around the direction of the lepton. The value of $R_{\rm cut}$ is the smaller of $r_{\rm min}$ and 10 GeV/ $p_{\rm T}^{\ell}$, where $r_{\rm min}$ is set to 0.2 (0.3) for electron (muon) candidates, and $p_{\rm T}^{\ell}$ is the lepton $p_{\rm T}$. The $tqH(b\bar{b})$ search requires lepton candidates to satisfy $I_R/p_T^\ell < 0.06$, while the $tqH(\tau\tau)$ search makes $p_{\rm T}$ -dependent requirements on $I_R/p_{\rm T}^{\ell}$. Additionally, the $tqH(\tau\tau)$ search requires leptons to satisfy a calorimeter-based isolation criterion: the sum of the transverse energy within a cone of size $\Delta R < 0.2$ around the lepton, after subtracting the contributions from pile-up and the energy deposit of the lepton itself, is required to be less than a $p_{\rm T}$ -dependent fraction of the lepton energy.

Candidate jets are reconstructed with the anti- k_t algorithm [44, 45] with a radius parameter R = 0.4, as implemented in the FASTJET package [46]. Jet reconstruction in the calorimeter starts from topological clustering [47] of individual calorimeter cells calibrated to the electromagnetic energy scale. The reconstructed jets are then calibrated to the particle level by the application of a jet energy scale derived from simulation and in situ corrections based on $\sqrt{s} = 13$ TeV data [48]. The calibrated jets used in the $tqH(b\bar{b})$ search are required to have $p_T > 25$ GeV and $|\eta| < 2.5$, while the $tqH(\tau\tau)$ search uses jets with $p_T > 30$ GeV and $|\eta| < 4.5$. Jet four-momenta are corrected for pile-up effects using the jet-area method [49].

Quality criteria are imposed to reject events that contain any jets arising from noncollision sources or detector noise [50]. To reduce the contamination due to jets originating from pile-up interactions, additional requirements are imposed on the jet vertex tagger (JVT) [51] output for jets with $p_{\rm T} < 60$ GeV and $|\eta| < 2.4$, or on the forward JVT [52] output for jets with $p_{\rm T} < 50$ GeV and $|\eta| > 2.5$.

Jets containing b-hadrons are identified (b-tagged) via an algorithm [53, 54] that uses multivariate techniques to combine information about the impact parameters of displaced tracks and the topological properties of secondary and tertiary decay vertices reconstructed within the jet. For each jet, a value for the multivariate b-tagging discriminant is calculated. In the $tqH(\tau\tau)$ search, a jet is considered b-tagged if this value is above the threshold corresponding to an average 70% efficiency to tag a b-quark jet, with a light-jet³ rejection

³Light-jet refers to a jet originating from the hadronisation of a light quark (u, d, s) or a gluon.

factor of about 380 and a charm-jet rejection factor of about 12, as determined for jets with $p_{\rm T} > 20$ GeV and $|\eta| < 2.5$ in simulated $t\bar{t}$ events. In contrast, the $tqH(b\bar{b})$ search employs a tighter *b*-tagging requirement, corresponding to an average efficiency of 60% to tag a *b*-quark jet, and light-jet and charm-jet rejection factors of about 1500 and 34, respectively.

Hadronically decaying τ -lepton (τ_{had}) candidates are reconstructed from energy clusters in the calorimeters and associated inner-detector tracks [55]. Candidates are required to have either one or three associated tracks, with a total charge of ±1. Candidates are required to have $p_T > 25$ GeV and $|\eta| < 2.5$, excluding the EM calorimeter's transition region. A boosted decision tree (BDT) discriminant [56–58] using calorimeter- and tracking-based variables is used to identify τ_{had} candidates and reject jet backgrounds. Three working points labelled loose, medium and tight are defined, and correspond to different τ_{had} identification efficiency values, with the efficiency designed to be independent of p_T . The $tqH(\tau\tau)$ search uses the medium working point for the nominal selection, while the loose working point is used for background estimation. The medium working point has a combined reconstruction and identification efficiency of 55% (40%) for one-prong (three-prong) τ_{had} decays [59], and an expected rejection factor against light-jets of 100 [55]. Electrons that are reconstructed as one-prong τ_{had} candidates are removed via a BDT trained to reject electrons. Any τ_{had} candidate that is also *b*-tagged is rejected.

Overlaps between reconstructed objects are removed sequentially. In the tqH(bb)search, firstly, electron candidates that lie within $\Delta R = 0.01$ of a muon candidate are removed to suppress contributions from muon bremsstrahlung. Overlaps between electron and jet candidates are resolved next, and finally, overlaps between remaining jet candidates and muon candidates are removed. Energy clusters from identified electrons are not excluded during jet reconstruction. In order to avoid double-counting of electrons as jets, the closest jet whose axis is within $\Delta R = 0.2$ of an electron is discarded. If the electron is within $\Delta R = 0.4$ of the axis of any jet after this initial removal, the jet is retained and the electron is removed. The overlap removal procedure between the remaining jet candidates and muon candidates is designed to remove those muons that are likely to have arisen in the decay of hadrons and to retain the overlapping jet instead. Jets and muons may also appear in close proximity when the jet results from high- $p_{\rm T}$ muon bremsstrahlung, and in such cases the jet should be removed and the muon retained. Such jets are characterised by having very few matching inner-detector tracks. Selected muons that satisfy $\Delta R(\mu, \text{jet}) < 0.04 + 10 \text{ GeV}/p_T^{\mu}$ are rejected if the jet has at least three tracks originating from the primary vertex; otherwise the jet is removed and the muon is kept. The overlap removal procedure in the $tqH(\tau\tau)$ search is similar to that of the tqH(bb) search, except that the first step is the removal of τ_{had} candidates within $\Delta R = 0.2$ of electrons or muons, and the last step is the removal of jets whose axis lies within $\Delta R = 0.2$ of the leading (highest- $p_{\rm T}$) $\tau_{\rm had}$ candidate or the two leading $\tau_{\rm had}$ candidates (depending on the search channel). In addition, the muon-jet overlap removal is slightly different: if a muon lies within $\Delta R = 0.2$ of the axis of a jet, the jet is removed if either it has fewer than three tracks originating from the primary vertex or it has a small $p_{\rm T}$ compared with that of the muon (the $p_{\rm T}$ of the jet is less than 50% of the $p_{\rm T}$ of the muon, or the scalar sum of the $p_{\rm T}$ of the tracks associated with the jet is less than 70% of the $p_{\rm T}$ of the muon).

The missing transverse momentum $\vec{p}_{T}^{\text{miss}}$ (with magnitude E_{T}^{miss}) is defined as the negative vector sum of the p_{T} of all selected and calibrated objects in the event, including a term to account for momentum from soft particles in the event which are not associated with any of the selected objects. This soft term is calculated from inner-detector tracks matched to the selected primary vertex to make it more resilient to contamination from pile-up interactions [60].

4 Data sample and event preselection

Both searches are based on a dataset of pp collisions at $\sqrt{s} = 13$ TeV with 25 ns bunch spacing collected in 2015 and 2016, corresponding to an integrated luminosity of 36.1 fb⁻¹. Only events recorded with a single-electron trigger, a single-muon trigger, or a di- τ trigger under stable beam conditions and for which all detector subsystems were operational are considered. The number of pp interactions per bunch crossing in this dataset ranges from about 8 to 45, with an average of 24.

Single-electron and single-muon triggers with low $p_{\rm T}$ thresholds and lepton isolation requirements are combined in a logical OR with higher-threshold triggers but with a looser identification criterion and without any isolation requirement. The lowest $p_{\rm T}$ threshold used for muons is 20 (26) GeV in 2015 (2016), while for electrons the threshold is 24 (26) GeV. For di- τ triggers, the $p_{\rm T}$ threshold of the leading (trailing) $\tau_{\rm had}$ candidate is 35 (25) GeV. In both searches, events satisfying the trigger selection are required to have at least one primary vertex candidate.

Events selected by the tqH(bb) search are recorded with a single-electron or singlemuon trigger and are required to have exactly one electron or muon that matches, with $\Delta R < 0.15$, the lepton reconstructed by the trigger. Furthermore, at least four jets are required, of which at least two must be *b*-tagged.

In the $tqH(\tau\tau)$ search, events are classified into $\tau_{\text{lep}}\tau_{\text{had}}$ and $\tau_{\text{had}}\tau_{\text{had}}$ channels depending on the multiplicity of selected leptons. Events in the $\tau_{\text{lep}}\tau_{\text{had}}$ channel are recorded with a single-electron or single-muon trigger and are required to have exactly one selected electron or muon and at least one τ_{had} candidate. The selected electron or muon is required to match, with $\Delta R < 0.15$, the lepton reconstructed by the trigger and to have a p_{T} exceeding the trigger p_{T} threshold by 1 GeV or 2 GeV (depending on the lepton trigger and data-taking conditions). In addition, its electric charge is required to be of opposite sign to that of the leading τ_{had} candidate. Events in the $\tau_{\text{had}}\tau_{\text{had}}$ channel are recorded with a di- τ trigger, and are required to have at least two τ_{had} candidates and no selected electrons or muons. The two leading τ_{had} candidates are required to have charges of opposite sign. In addition, in both $tqH(\tau\tau)$ search channels, trigger matching for τ_{had} candidates, at least three jets and exactly one *b*-tagged jet are required.

The above requirements apply to the reconstructed objects defined in section 3. These requirements, which ensure a negligible overlap between the $tqH(b\bar{b})$ and $tqH(\tau\tau)$ searches, are referred to as the preselection and are summarised in table 1.

Preselection requirements									
Requirement	$tqH(b\bar{b})$ search	$tqH(\tau\tau)$ search							
		$\tau_{\rm lep} \tau_{\rm had}$ channel	$\tau_{\rm had}\tau_{\rm had}$ channel						
Trigger	single-lepton trigger	single-lepton trigger	di- τ trigger						
Leptons	=1 isolated e or μ	=1 isolated e or μ	no isolated e or μ						
		$\geq 1 \tau_{\rm had}$	$\geq 2 \tau_{\rm had}$						
Electric charge (q)		$q_\ell \times q_{\tau_{\text{had},1}} < 0$	$q_{\tau_{\text{had},1}} \times q_{\tau_{\text{had},2}} < 0$						
Jets	≥ 4 jets	≥ 3 jets	≥ 3 jets						
b-tagging	$\geq 2 b$ -tagged jets	=1 b-tagged jets	=1 b-tagged jets						

Table 1. Summary of preselection requirements for the $tqH(b\bar{b})$ and $tqH(\tau\tau)$ searches. The leading and trailing τ_{had} candidates are denoted by $\tau_{had,1}$ and $\tau_{had,2}$ respectively.

5 Signal and background modelling

Signal and most background processes are modelled using Monte Carlo (MC) simulation. After the event preselection, the main background is $t\bar{t}$ production, often in association with jets, denoted by $t\bar{t}$ +jets in the following. Small contributions arise from single-topquark, W/Z+jets, multijet and diboson (WW, WZ, ZZ) production, as well as from the associated production of a vector boson V (V = W, Z) or a Higgs boson and a $t\bar{t}$ pair ($t\bar{t}V$ and $t\bar{t}H$). All backgrounds with prompt leptons, i.e. those originating from the decay of a W boson, a Z boson, or a τ -lepton, are estimated using samples of simulated events and initially normalised to their theoretical cross sections. In the simulation, the top-quark and SM Higgs boson masses are set to 172.5 GeV and 125 GeV, respectively, and the Higgs boson is allowed to decay into all SM particles with branching ratios calculated using HDECAY [61]. Backgrounds with non-prompt electrons or muons, with photons or jets misidentified as electrons, or with jets misidentified as τ_{had} candidates, generically referred to as fake leptons, are estimated using data-driven methods. The background prediction is further improved during the statistical analysis by performing a likelihood fit to data using several signal-depleted analysis regions, as discussed in sections 6 and 7.

5.1 Simulated signal and background processes

Samples of simulated $t\bar{t} \to WbHq$ events were generated with the next-to-leading-order (NLO) generator⁴ MADGRAPH5_aMC@NLO 2.4.3 [62] (referred to in the following as MG5_aMC) with the NNPDF3.0 NLO [63] parton distribution function (PDF) set and interfaced to PYTHIA 8.212 [64] with the NNPDF2.3 LO [65] PDF set for the modelling of parton showering, hadronisation, and the underlying event. The A14 [66] set of tuned parameters in PYTHIA controlling the description of multiparton interactions and initialand final-state radiation, referred to as the tune, was used. The signal sample is normalised to the same total cross section as used for the inclusive $t\bar{t} \to WbWb$ sample (see discussion below) and assuming an arbitrary branching ratio of $\mathscr{B}_{ref}(t \to Hq) = 1\%$. The case of both

⁴In the following, the order of a generator should be understood as referring to the order in the strong coupling constant at which the matrix-element calculation is performed.

top quarks decaying into Hq is neglected in the analysis given the existing upper limits on $\mathscr{B}(t \to Hq)$ (section 1).

The nominal sample used to model the $t\bar{t}$ background was generated with the NLO generator POWHEG-BOX v2 [67–70] using the NNPDF3.0 NLO PDF set. The POWHEG-BOX model parameter h_{damp} , which controls matrix element to parton shower matching and effectively regulates the high- $p_{\rm T}$ radiation, was set to 1.5 times the top-quark mass. The parton showers, hadronisation, and underlying event were modelled by PYTHIA 8.210 with the NNPDF2.3 LO PDF set in combination with the A14 tune. Alternative $t\bar{t}$ simulation samples used to derive systematic uncertainties are described in section 8.3. The generated $t\bar{t}$ samples are normalised to a theoretical cross section of 832^{+46}_{-51} pb, computed using TOP++ v2.0 [71] at next-to-next-to-leading order (NNLO), including resummation of next-to-next-to-leading logarithmic (NNLL) soft gluon terms [72–76].

The $t\bar{t}$ background selected by the $tqH(b\bar{b})$ search is enriched in $t\bar{t}$ +heavy-flavour production, and thus requires a more sophisticated treatment than provided by the nominal $t\bar{t}$ sample; this treatment is briefly outlined below. A detailed discussion can be found in ref. [77]. The simulated $t\bar{t}$ events are categorised depending on the flavour content of additional particle jets not originating from the decay of the $t\bar{t}$ system. Events labelled as either $t\bar{t} + >1b$ or $t\bar{t} + >1c$ are generically referred to in the following as $t\bar{t} + HF$ events, where HF stands for heavy flavour. The remaining events are labelled as $t\bar{t}$ +light-jets events, including those with no additional jets. A finer categorisation of $t\bar{t} + \geq 1b$ events is considered for the purpose of applying further corrections and assigning systematic uncertainties associated with the modelling of heavy-flavour production in different event topologies [77]. In particular, the $t\bar{t} + \geq 1b$ events are reweighted to an NLO prediction in the four-flavour (4F) scheme of $t\bar{t} +> 1b$ production including parton showering [78], based on SHERPA+OPENLOOPS [79, 80] (referred to as SHERPAOL in the following) using the CT10 4F PDF set. This reweighting is performed in such a way that the inter-normalisations of the $t\bar{t}+>1b$ categories are at NLO accuracy, while preserving the $t\bar{t}+>1b$ cross section of the nominal $t\bar{t}$ sample. This reweighting is also applied to the alternative $t\bar{t}$ samples that are used to study systematic uncertainties.

Samples of single-top-quark events corresponding to the *t*-channel production mechanism were generated with the POWHEG-BOX v1 [81] generator, using the 4F scheme for the NLO matrix-element calculations and the fixed 4F CT10f4 [82] PDF set. Samples corresponding to the *tW*- and *s*-channel production mechanisms were generated with POWHEG-BOX v1 using the CT10 PDF set. Overlaps between the $t\bar{t}$ and tW final states were avoided by using the diagram removal scheme [83]. The parton showers, hadronisation and the underlying event were modelled using PYTHIA 6.428 [84] with the CTEQ6L1 [85, 86] PDF set in combination with the Perugia 2012 tune [87]. The single-top-quark samples are normalised to the approximate NNLO theoretical cross sections [88–90].

Samples of W/Z+jets events were generated with the SHERPA 2.2.1 [79] generator. The matrix element was calculated for up to two partons at NLO and up to four partons at LO using COMIX [91] and OPENLOOPS [80]. The matrix-element calculation is merged with the SHERPA parton shower [92] using the ME+PS@NLO prescription [93]. The PDF set used for the matrix-element calculation is NNPDF3.0 NNLO [63] with a dedicated parton shower tuning developed for SHERPA. Separate samples were generated for different W/Z+jets categories using filters for a *b*-jet (W/Z+ $\geq 1b$ +jets), a *c*-jet and no *b*-jet (W/Z+ $\geq 1c$ +jets), and with a veto on *b*- and *c*-jets (W/Z+light-jets), which are combined into the inclusive W/Z+jets samples. Both the W+jets and Z+jets samples are normalised to their respective inclusive NNLO theoretical cross sections calculated with FEWZ [94].

Samples of WW/WZ/ZZ+jets events were generated with SHERPA 2.2.1 using the CT10 PDF set and include processes containing up to four electroweak vertices. In the case of WW/WZ+jets (ZZ+jets) the matrix element was calculated for zero (up to one) additional partons at NLO and up to three partons at LO using the same procedure as for the W/Z+jets samples. The final states simulated require one of the bosons to decay leptonically and the other hadronically. All diboson samples are normalised to their NLO theoretical cross sections provided by SHERPA.

Samples of $t\bar{t}V$ and $t\bar{t}H$ events were generated with MG5_aMC 2.2.1, using NLO matrix elements and the NNPDF3.0 NLO PDF set, and interfaced to PYTHIA 8.210 with the NNPDF2.3 LO PDF set and the A14 tune. Instead, the $t\bar{t}V$ samples used in the $tqH(b\bar{b})$ search are based on LO matrix elements computed for up to two additional partons using the NNPDF3.0 NLO PDF set, and merged using the CKKW-L approach [95]. The $t\bar{t}V$ samples are normalised to the NLO cross section computed with MG5_aMC, while the $t\bar{t}H$ sample is normalised using the NLO cross section recommended in ref. [96].

All generated samples, except those produced with the SHERPA [79] event generator, utilise EVTGEN 1.2.0 [97] to model the decays of heavy-flavour hadrons. To model the effects of pile-up, events from minimum-bias interactions were generated using PYTHIA 8.186 [64] in combination with the A2 tune [98], and overlaid onto the simulated hard-scatter events according to the luminosity profile of the recorded data. The generated events were processed through a simulation [99] of the ATLAS detector geometry and response using GEANT4 [100]. A faster simulation, where the full GEANT4 simulation of the calorimeter response is replaced by a detailed parameterisation of the shower shapes [101], was adopted for some of the samples used to estimate systematic uncertainties in background modelling. Simulated events were processed through the same reconstruction software as the data, and corrections were applied so that the object identification efficiencies, energy scales and energy resolutions match those determined from data control samples.

5.2 Backgrounds with fake leptons

5.2.1 Fake electrons and muons

In the $tqH(b\bar{b})$ search, the background from multijet production (multijet background in the following) contributes to the selected data sample via several production and misreconstruction mechanisms. In the electron channel, it consists of non-prompt electrons (from semileptonic *b*- or *c*-hadron decays) as well as misidentified photons (from a conversion of a photon into an e^+e^- pair) or jets with a high fraction of their energy deposited in the EM calorimeter. In the muon channel, the multijet background originates mainly from nonprompt muons. The multijet background normalisation and shape are estimated directly from data by using the matrix method technique [102, 103], which exploits differences in lepton identification and isolation properties between prompt leptons and leptons that are either non-prompt or result from the misidentification of photons or jets.

5.2.2 Fake τ -lepton candidates

In the $tqH(\tau\tau)$ search, the background with one or more fake τ_{had} candidates mainly arises from $t\bar{t}$ or multijet production, depending on the search channel, with W+jets production contributing to a lesser extent. Studies based on the simulation show that, for all the above processes, fake τ_{had} candidates primarily result from the misidentification of lightquark jets, with the contribution from *b*-quarks and gluon jets playing a subdominant role. It is also found that the fake rate decreases for all jet flavours as the τ_{had} candidate $p_{\rm T}$ increases.

This background is estimated directly from data by defining control regions (CR) enriched in fake τ_{had} candidates via loosened τ_{had} requirements or flipped charge. These CRs do not overlap with the main search regions (SRs), discussed in section 7. The CR selection requirements are analogous to those used to define the different SRs, except that the leading (trailing) τ_{had} candidate in the $\tau_{lep}\tau_{had}$ ($\tau_{had}\tau_{had}$) channel is required to fail the medium τ_{had} identification but pass the loose identification, or the two τ_{had} candidates have the same charge.

The fake τ_{had} background prediction in a given SR is modelled by the distribution (referred to as the fake τ_{had} template) derived from data in the corresponding CR. The fake τ_{had} template is defined as the data distribution from which the contributions from the simulated backgrounds with real τ_{had} candidates, originating primarily from $W(\to \tau \nu)$ +jets and $Z(\to \tau \tau)$ +jets, are subtracted. In the $\tau_{\rm lep} \tau_{\rm had}$ channel, simulation studies indicate that the fake τ_{had} background composition is consistent between the SR and the CR, and dominated by tt production. In the $\tau_{had}\tau_{had}$ channel, the fake τ_{had} background is expected to be dominated by multijet production. However, simulation studies indicate that the contribution of $t\bar{t}$ events to the fake τ_{had} background is higher in the SR than in the CR. Therefore, an appropriate number of simulated $t\bar{t}$ events with fake τ_{had} candidates in the CR is added to the fake τ_{had} template to match the fake τ_{had} background composition in the SR. In both the $\tau_{\text{lep}}\tau_{\text{had}}$ and $\tau_{\text{had}}\tau_{\text{had}}$ channels, the fake τ_{had} template in each SR is initially normalised to the estimated fake τ_{had} background yield, defined as the data yield minus the contributions from the simulated backgrounds with real $\tau_{\rm had}$ candidates (assuming no signal contribution). During the statistical analysis, the normalisation of the fake τ_{had} background in each SR is allowed to vary freely in the fit to data, as discussed in section 10.2.

6 Strategy for the $tqH(b\bar{b})$ search

This section presents an overview of the analysis strategy adopted in the tqH(bb) search, which closely follows that of the previous search performed on the Run 1 dataset [27].

6.1 Event categorisation

Given that the $W \to \ell \nu$ and $H \to b\bar{b}$ decay modes are chosen, the $t\bar{t} \to WbHq$ signal is expected to have four jets in the final state, three of them originating from *b*-quarks, which

can be effectively exploited to suppress the background. Additional jets can also be present because of initial- or final-state radiation. However, the use of the 60% *b*-tagging efficiency operating point, characterised by a low mistag rate for *c*- and light-jets, results in both the $t\bar{t} \rightarrow WbHc$ and $t\bar{t} \rightarrow WbHu$ signals having a similar *b*-tag multiplicity distribution, with a very small fraction of events having four or more *b*-tagged jets.

In order to optimise the sensitivity of the search, the selected events are categorised into different analysis regions depending on the number of jets (4, 5 and \geq 6) and on the number of *b*-tagged jets (2, 3 and \geq 4). Therefore, a total of nine analysis regions are considered: (4j, 2b), (4j, 3b), (4j, 4b), (5j, 2b), (5j, 3b), (5j, \geq 4b), (\geq 6j, 2b), (\geq 6j, 3b), and (\geq 6j, \geq 4b), where (*n*j, *m*b) indicates *n* selected jets and *m b*-tagged jets.

The overall rate and composition of the $t\bar{t}$ +jets background strongly depends on the jet and b-tag multiplicities, as illustrated in figure 1. Regions with exactly two b-tagged jets are dominated by $t\bar{t}$ +light-jets, while regions with at least four b-tagged jets are dominated by $t\bar{t}+\geq 1b$. Intermediate compositions are found in regions with exactly three b-tagged jets. Most of the $t\bar{t}$ +light-jets background events in these regions have a b-tagged charm jet from the hadronic W boson decay, in addition to the two b-jets from the top-quark decays.

In the regions with four or five jets and exactly three b-tagged jets, which dominate the sensitivity of this search, the selected signal events have a $H \to b\bar{b}$ decay in more than 97% of the events. The other regions have significantly lower signal-to-background ratios, but they are used to improve the $t\bar{t}$ +jets background prediction and constraining the related systematic uncertainties through a likelihood fit to data. Because of a somewhat larger fraction of $t\bar{t} \to WbHc$ signal in the regions with exactly three b-tagged jets, resulting from the higher mistag rate for c-jets than for light-jets, this analysis is expected to have slightly better sensitivity to a $t\bar{t} \to WbHc$ signal than to a $t\bar{t} \to WbHu$ signal.

6.2 Likelihood discriminant

After event categorisation, the signal-to-background ratio is insufficient even in the best cases to achieve sensitivity, and a suitable discriminating variable between signal and background needs to be constructed in order to improve the sensitivity of the search. Since both signal and background result from the $t\bar{t}$ decay, their discrimination is a challenge and it is based on a few measured quantities. The most prominent features are the different resonances present in the decay (the Higgs boson in the case of the $t\bar{t} \rightarrow WbHq$ signal and a hadronically decaying W boson in the case of the $t\bar{t} \rightarrow WbWb$ background), and the different flavours of the jets forming those resonances. However, the large number of jets in the final state causes ambiguities in the calculation of these kinematic variables to discriminate signal events from background events.

This search uses a likelihood (LH) discriminant similar to that developed in ref. [27]. The LH variable for a given event is defined as:

$$L(\mathbf{x}) = \frac{P^{\text{sig}}(\mathbf{x})}{P^{\text{sig}}(\mathbf{x}) + P^{\text{bkg}}(\mathbf{x})},$$

where $P^{\text{sig}}(\mathbf{x})$ and $P^{\text{bkg}}(\mathbf{x})$ represent the probability density functions (pdf) of a given event under the signal hypothesis $(t\bar{t} \to WbHq)$ and under the background hypothesis

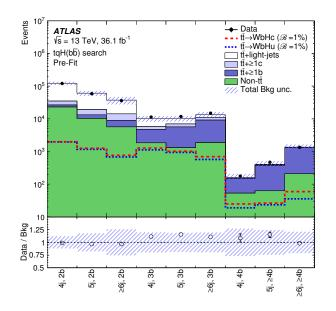


Figure 1. $tqH(b\bar{b})$ search: comparison between the data and predicted background for the event yields in each of the analysis regions considered before the fit to data ("Pre-Fit"). All events satisfy the preselection requirements, whereas those with exactly two *b*-tagged jets are in addition required to have a value of the likelihood discriminant above 0.6 (see section 6.2). Backgrounds are normalised to their nominal cross sections. The small contributions from W/Z+jets, single-topquark, diboson and multijet backgrounds are combined into a single background source referred to as "Non- $t\bar{t}$ ". The expected $t\bar{t} \rightarrow WbHc$ and $t\bar{t} \rightarrow WbHu$ signals (dashed histograms) are shown separately normalised to $\mathscr{B}(t \rightarrow Hq) = 1\%$. The bottom panel displays the ratio of data to the SM background ("Bkg") prediction. The hashed area represents the total uncertainty of the background, excluding the normalisation uncertainty of the $t\bar{t} + \geq 1b$ background, which is determined via a likelihood fit to data.

 $(t\bar{t} \rightarrow WbWb)$, respectively. Both P^{sig} and P^{bkg} are functions of \mathbf{x} , representing the fourmomentum vectors of all final-state particles at the reconstruction level: the lepton, the missing transverse momentum, and the selected jets in a given analysis region. The value of the multivariate b-tagging discriminant for each jet is also included in \mathbf{x} . As in ref. [27], P^{sig} and P^{bkg} are approximated as a product of one-dimensional pdfs over the set of twobody and three-body invariant masses that correspond to the expected resonances in the event (the leptonically decaying W boson, the Higgs boson or the hadronically decaying W boson, and the corresponding parent top quarks) and averaged over all possible partonjet matching combinations. Combinations are weighted using the per-jet multivariate btagging discriminant value to suppress the impact from parton-jet assignments that are inconsistent with the correct flavour of the parton candidates. The invariant masses are computed from the reconstructed lepton, missing transverse momentum, and jets. After a suitable transformation of the three-body invariant masses (see ref. [27]), all considered invariant mass variables are largely uncorrelated, thus making possible the factorisation of P^{sig} and P^{bkg} as discussed above.

Two background hypotheses are considered, corresponding to the dominant backgrounds in the analysis: $t\bar{t}$ +light-jets and $t\bar{t}$ + $\geq 1b$. Thus, P^{bkg} is computed as the average of the pdfs for the two hypotheses, weighted by their relative fractions found in simulated $t\bar{t}$ +jets events, which depend on the analysis region considered. Furthermore, in a significant fraction of $t\bar{t} \rightarrow WbHq$ simulated events (about 40–50% in regions with exactly three *b*-tagged jets), the light-quark jet from the hadronic top-quark decay is not among the selected jets. Similarly, in about 30–40% (50–90%) of simulated $t\bar{t}$ +light-jets ($t\bar{t} + \geq 1b$) background events in regions with exactly three *b*-tagged jets, the light-quark jet originating from the *W* boson decay is also not selected. Thus, the calculation of P^{sig} and P^{bkg} also includes an additional hypothesis to account for this topology, again weighted by the corresponding fractions. In this case, the invariant masses involving the missing jet are computed using the highest- p_{T} jet not matched to a decay product from the $t\bar{t}$ system.

Figure 2 shows a comparison between data and prediction in the most sensitive analysis region, (4j, 3b), for several kinematic variables associated with the reconstructed lepton, jets, and missing transverse momentum. The distributions shown correspond to the lepton $p_{\rm T}$, the $E_{\rm T}^{\rm miss}$, the scalar sum of the transverse momenta of the jets, and the invariant mass distribution of the two b-tagged jets with lowest ΔR separation. The variables displayed do not correspond directly to those used internally in the evaluation the LH discriminant, as to build them it is necessary to select a particular signal or background hypothesis and a jet permutation. Instead, these distributions are shown to demonstrate that a good description of the data by the background prediction is observed in several kinematic variables related to the information used in the LH discriminant construction.

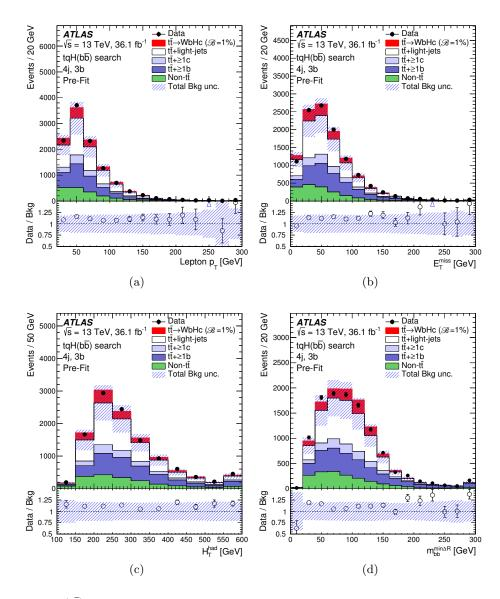
Figure 3 compares the shape of the LH discriminant distribution between the $t\bar{t} \rightarrow WbHc$ and $t\bar{t} \rightarrow WbHu$ signals and the $t\bar{t} \rightarrow WbWb$ background in each of the analysis regions considered. Since this analysis has higher expected sensitivity to a $t\bar{t} \rightarrow WbHc$ signal than to a $t\bar{t} \rightarrow WbHu$ signal, in order to allow probing of the $\mathscr{B}(t \rightarrow Hu)$ versus $\mathscr{B}(t \rightarrow Hc)$ plane, the LH discriminant optimised for $t\bar{t} \rightarrow WbHc$ is used for both decay modes. It was verified that using the $t\bar{t} \rightarrow WbHc$ discriminant for the $t\bar{t} \rightarrow WbHu$ search does not result in a significant sensitivity loss.

7 Strategy for the $tqH(\tau\tau)$ search

The analysis strategy adopted in the $tqH(\tau\tau)$ search closely follows that developed in ref. [104] and is summarised in this section.

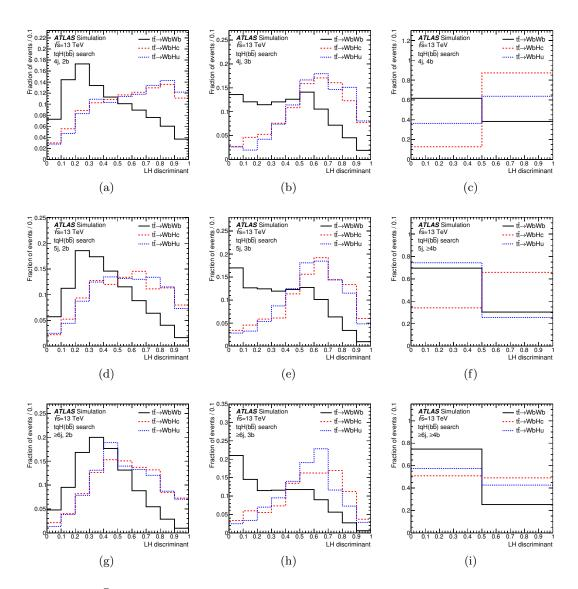
7.1 Event categorisation and kinematic reconstruction

In the $tqH(\tau\tau)$ search, the $t\bar{t} \to WbHq$ signal being probed is characterised by the presence of τ -leptons from the decay of the Higgs boson and at least four jets, only one of which originates from a *b*-quark. If one of the τ -leptons decays leptonically, an isolated electron or muon and significant $E_{\rm T}^{\rm miss}$ is also expected. However, in a significant fraction of the events the lowest- $p_{\rm T}$ jet from the *W* boson decay fails the minimum $p_{\rm T}$ requirement of 30 GeV, resulting in signal events with only three jets reconstructed. In order to optimise the sensitivity of the search, the selected events are categorised into four SRs depending on the number of $\tau_{\rm lep}$ and $\tau_{\rm had}$ candidates, and on the number of jets: ($\tau_{\rm lep}\tau_{\rm had}$, 3j), ($\tau_{\rm lep}\tau_{\rm had}$, $\geq 4j$), ($\tau_{\rm had}\tau_{\rm had}$, 3j), and ($\tau_{\rm had}\tau_{\rm had}$, $\geq 4j$).



JHEP05 (2019) 123

Figure 2. $tqH(b\bar{b})$ search: comparison between the data and predicted background after preselection for several kinematic distributions in the (4j, 3b) region before the fit to data ("Pre-Fit"). The distributions are shown for (a) lepton $p_{\rm T}$, (b) $E_{\rm T}^{\rm miss}$, (c) scalar sum of the transverse momenta of the jets ($H_{\rm T}^{\rm had}$), and (d) the invariant mass of the two b-tagged jets with lowest ΔR separation ($m_{bb}^{\rm min\Delta R}$). The small contributions from $t\bar{t}V$, $t\bar{t}H$, single-top-quark, W/Z+jets, diboson, and multijet backgrounds are combined into a single background source referred to as "Non- $t\bar{t}$ ". The expected $t\bar{t} \rightarrow WbHc$ signal (solid red) corresponding to $\mathscr{B}(t \rightarrow Hc) = 1\%$ is also shown, added to the background prediction. The last bin in all figures contains the overflow. The bottom panel displays the ratio of data to the SM background ("Bkg") prediction. The blue triangles indicate points that are outside the vertical range of the figure. The hashed area represents the total uncertainty of the background, excluding the normalisation uncertainty of the $t\bar{t} + \geq 1b$ background, which is determined via a likelihood fit to data.



JHEP05 (2019) 123

Figure 3. $tqH(b\bar{b})$ search: comparison of the distributions of the LH discriminant after preselection of the $t\bar{t} \rightarrow WbHc$ (red dashed) and $t\bar{t} \rightarrow WbHu$ (blue dotted) signals, and the $t\bar{t} \rightarrow WbWb$ background (black solid) in different regions considered in the analysis: (a) (4j, 2b), (b) (4j, 3b), (c) (4j, 4b), (d) (5j, 2b), (e) (5j, 3b), (f) (5j, \geq 4b), (g) (\geq 6j, 2b), (h) (\geq 6j, 3b), and (i) (\geq 6j, \geq 4b). In the regions with \geq 4 *b*-tagged jets, the signal acceptance is small, which translates into a small number of events for the simulated samples. Therefore, only two bins are used for these distributions.

This event categorisation is primarily motivated by the different quality of the event kinematic reconstruction, depending on the amount of $E_{\rm T}^{\rm miss}$ in the event (larger in $\tau_{\rm lep}\tau_{\rm had}$ events compared with $\tau_{\rm had}\tau_{\rm had}$ events), and whether a jet from the hadronic top-quark decay is missing or not (events with exactly three jets or at least four jets). The event kinematic reconstruction is based on the strategy used in ref. [104], and is summarised below.

Events with exactly three jets that are compatible with having a fully reconstructed hadronically decaying top quark $(t \to Wb \to qqb)$ are rejected, as the $t \to Hq$ decay cannot be reconstructed due to the missing light-quark jet. This compatibility is assessed via a likelihood function that depends on the reconstructed mass of the three-jet system and the two non-b-tagged jets. For the remaining events, the selected jets are assigned to the different top-quark decay products via a criterion based on minimising a sum of angular distances between objects. Finally, the four-momenta of the invisible decay products for each τ -lepton decay are estimated by minimising a χ^2 function based on the probability density functions for the angular distance of the visible and invisible products of the τ lepton decay, and including Gaussian constraints on the τ -lepton mass, the Higgs boson mass and the measured $E_{\rm T}^{\rm miss}$ within their expected resolutions. The resolution on the τ -lepton mass and the Higgs boson mass are taken to be 1.8 GeV and 20 GeV, respectively, while the resolution on the measured $E_{\rm T}^{\rm miss}$ is parameterised as a linear function of $\sqrt{\sum E_T}$, with $\sum E_T$ denoting the scalar sum of the p_T of all physics objects contributing to the E_T^{miss} reconstruction [60]. After the χ^2 minimisation, the Higgs boson four-momentum, and hence its invariant mass, as well as the four-momentum of the parent top quark, are determined with better resolution. Following the event kinematic reconstruction, several kinematic variables that discriminate between signal and background are defined. These variables are used in the multivariate analysis discussed in the next section.

7.2 Multivariate discriminant

Boosted decision trees are used in each SR to improve the separation between signal and background. In the training, only $t\bar{t} \to W(qq)bH(\tau\tau)q$ signal events are used against the total SM background (including both real and fake τ_{had} contributions), whereas to obtain the result the contributions from $t\bar{t} \to W(\ell\nu)bHq$ signal events are also taken into account.

A large set of potential variables were investigated in each SR separately, and only those variables that led to better discrimination by the BDT were kept. The discrimination of a given variable was quantified by the "separation" and "importance" measures provided by the TMVA package [105]. The BDT input variables in each SR are listed in table 2 and defined in the following:

- $m_{\tau\tau}^{\text{fit}}$: the invariant mass of the two τ -lepton candidates after the reconstruction of the neutrinos, indicating the reconstructed Higgs boson mass.
- m_{Hq} : the invariant mass of the reconstructed Higgs boson and the associated lightquark jet in the $t \to Hq$ decay, corresponding to the reconstructed mass of the parent top quark.

	$\tau_{\rm lep} \tau_{\rm had}$		$\tau_{\rm had} \tau_{\rm had}$	
Variable	3j	$\geq 4j$	3j	$\geq 4j$
$m_{ au au}^{ m fit}$	Х	×	Х	×
m_{Hq}	×	×	×	×
$m_{ m T,lep}$	×	×		
$p_{\mathrm{T},1}$	×	×	×	×
$p_{\mathrm{T},2}$	×	×	\times	\times
$E_{\rm T}^{\rm miss}~\phi$ centrality	×	×	\times	×
$E_{\mathrm{T},\parallel}^{\mathrm{miss}}$	×	×	×	×
$E_{\mathrm{T},\perp}^{\mathrm{miss}}$	×	×		
m_{bj_1}	×	×	×	×
$m_{{ m lep}j}$	×	×		
$m_{ au j}$	×	×		
x_1^{fit}	×	×	×	×
x_2^{fit}	×	×	×	×
$m_{bj_1j_2}$		×		×

Table 2. $tqH(\tau\tau)$ search: discriminating variables used in the training of the BDT for each search region (denoted by \times). The description of each variable is provided in the text.

- $m_{\rm T,lep}$: the transverse mass calculated from the lepton and $\vec{p}_{\rm T}^{\rm miss}$ in the $\tau_{\rm lep}\tau_{\rm had}$ channel.
- $p_{T,1}$ and $p_{T,2}$: the transverse momenta of the lepton and τ_{had} candidate (referred to as particles 1 and 2 respectively) in the $\tau_{lep}\tau_{had}$ channel, or the transverse momenta of the leading and trailing τ_{had} candidates (referred to as particles 1 and 2 respectively) in the $\tau_{had}\tau_{had}$ channel.
- $E_{\rm T}^{\rm miss} \phi$ centrality: a variable that quantifies the angular position of $\vec{p}_{\rm T}^{\rm miss}$ relative to the visible τ -lepton decay products in the transverse plane. It is defined as:

$$E_{\rm T}^{\rm miss} \ \phi \ \text{centrality} = \frac{\sin(\phi_{\rm miss} - \phi_1) + \sin(\phi_{\rm miss} - \phi_2)}{\sqrt{\sin^2(\phi_{\rm miss} - \phi_1) + \sin^2(\phi_{\rm miss} - \phi_2)}}$$

where ϕ_{miss} denotes the azimuthal angle of $\vec{p}_{\text{T}}^{\text{miss}}$, and ϕ_1 and ϕ_2 denote the azimuthal angles the two τ -lepton candidates (the lepton and τ_{had} candidate in the $\tau_{\text{lep}}\tau_{\text{had}}$ channel, or the leading and trailing τ_{had} candidates in the $\tau_{\text{had}}\tau_{\text{had}}$ channel), referred to as particles 1 and 2 respectively.

- $E_{\mathrm{T},\parallel}^{\mathrm{miss}}$: the magnitude of the projection of the original $\vec{p}_{\mathrm{T}}^{\mathrm{miss}}$ vector parallel to the fitted $\vec{p}_{\mathrm{T}}^{\mathrm{miss}}$ vector, minus the magnitude of the fitted $\vec{p}_{\mathrm{T}}^{\mathrm{miss}}$ vector.
- $E_{\mathrm{T},\perp}^{\mathrm{miss}}$: the magnitude of the projection of the original $\vec{p}_{\mathrm{T}}^{\mathrm{miss}}$ vector perpendicular to the fitted $\vec{p}_{\mathrm{T}}^{\mathrm{miss}}$ vector.
- m_{bj_1} : the invariant mass of the *b*-jet and the leading jet candidate from the hadronically decaying *W* boson.

- $m_{\text{lep}j}$: the invariant mass of the lepton and the jet that has the smallest angular distance to the τ_{lep} candidate.
- $m_{\tau j}$: the invariant mass of the τ_{had} candidate and the jet that has the smallest angular distance to the τ_{had} candidate.
- x_1^{fit} and x_2^{fit} : the momentum fractions carried by the visible decay products from the two τ -lepton candidates (whether τ_{lep} or τ_{had}) per event. It is based on the best-fit four-momentum of the neutrino(s) according to the event reconstruction procedure outlined in section 7.1.
- $m_{bj_1j_2}$: the invariant mass of the *b*-jet and the two jets originating from the *W* boson in the $t \to Wb \to j_1j_2b$ decay, corresponding to the reconstructed mass of the parent top quark. This variable is only defined for events with at least four jets.

Among these variables, the most discriminating are $m_{\tau\tau}^{\text{fit}}$, $p_{\text{T},2}$, x_1^{fit} and x_2^{fit} . A comparison between data and the predicted background for some of these variables in each of the SRs considered is shown in figures 4 and 5. A good description of the data by the background model is observed in all cases. The level of discrimination between signal and background achieved by the BDTs is illustrated in figure 6.

8 Systematic uncertainties

Several sources of systematic uncertainty that can affect the normalisation of signal and background and/or the shape of their corresponding discriminant distributions are considered. Each source is considered to be uncorrelated with the other sources. Correlations of a given systematic uncertainty are maintained across processes and channels as appropriate. The following sections describe the systematic uncertainties considered.

8.1 Luminosity

The uncertainty in the integrated luminosity is 2.1%, affecting the overall normalisation of all processes estimated from the simulation. It is derived, following a methodology similar to that detailed in ref. [106], and using the LUCID-2 detector for the baseline luminosity measurements [107], from a calibration of the luminosity scale using x-y beam-separation scans.

8.2 Reconstructed objects

Uncertainties associated with electrons, muons, and τ_{had} candidates arise from the trigger, reconstruction, identification and isolation (in the case of electrons and muons) efficiencies, as well as the momentum scale and resolution. These are measured using $Z \to \ell^+ \ell^-$ and $J/\psi \to \ell^+ \ell^-$ events ($\ell = e, \mu$) [41, 43] in the case of electrons and muons, and using $Z \to \tau^+ \tau^-$ events in the case of τ_{had} candidates [59].

Uncertainties associated with jets arise from the jet energy scale and resolution, and the efficiency to pass the JVT requirements. The largest contribution results from the

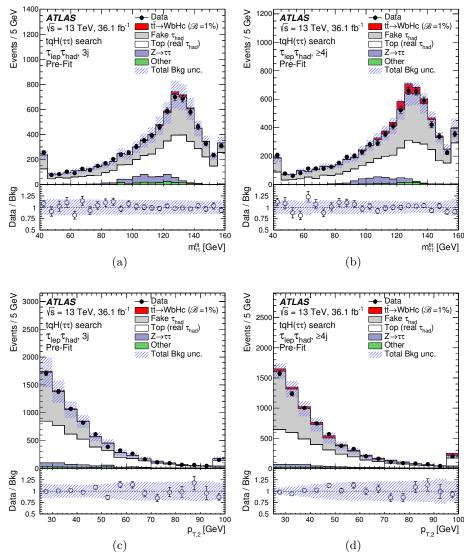


Figure 4. $tqH(\tau\tau)$ search: comparison between the data and predicted background after preselection for the distributions of two of the most discriminating BDT input variables in the $\tau_{\text{lep}}\tau_{\text{had}}$ channel before the fit to data ("Pre-Fit"). The distributions are shown for $m_{\tau\tau}^{\text{fit}}$ in (a) the ($\tau_{\text{lep}}\tau_{\text{had}}$, 3j) region and (b) the ($\tau_{\text{lep}}\tau_{\text{had}}, \geq 4j$) region, and for $p_{\text{T},2}$ in (c) the ($\tau_{\text{lep}}\tau_{\text{had}}, 3j$) region and (d) the ($\tau_{\text{lep}}\tau_{\text{had}}, \geq 4j$) region. The contributions with real τ_{had} candidates from $t\bar{t}, t\bar{t}V, t\bar{t}H$, and single-topquark backgrounds are combined into a single background source referred to as "Top (real τ_{had})", whereas the small contributions from $Z \rightarrow \ell^+ \ell^-$ ($\ell = e, \mu$) and diboson backgrounds are combined into "Other". The expected $t\bar{t} \rightarrow WbHc$ signal (solid red) corresponding to $\mathscr{B}(t \rightarrow Hc) = 1\%$ is also shown, added to the background prediction. The first and the last bins in all figures contain the underflow and overflow respectively. The bottom panel displays the ratio of data to the SM background ("Bkg") prediction. The hashed area represents the total uncertainty of the background, excluding the normalisation uncertainty of the fake τ_{had} background, which is determined via a likelihood fit to data.

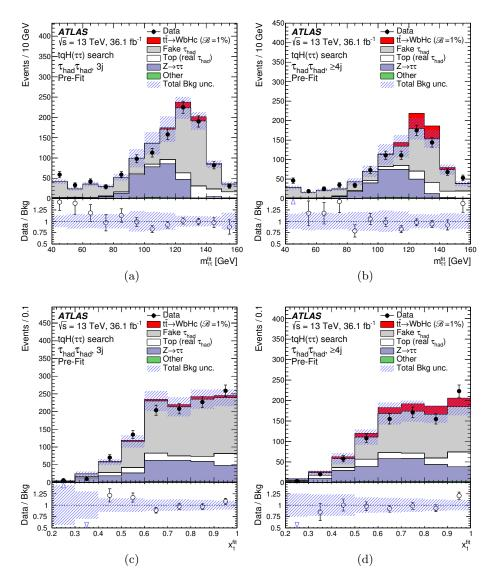


Figure 5. $tqH(\tau\tau)$ search: comparison between the data and predicted background after preselection for the distributions of two of the most discriminating BDT input variables in the $\tau_{had}\tau_{had}$ channel before the fit to data ("Pre-Fit"). The distributions are shown for $m_{\tau\tau}^{fit}$ in (a) the ($\tau_{had}\tau_{had}$, 3j) region and (b) the ($\tau_{had}\tau_{had}$, $\geq 4j$) region, and for x_1^{fit} in (c) the ($\tau_{had}\tau_{had}$, 3j) region and (d) the ($\tau_{had}\tau_{had}$, $\geq 4j$) region. The contributions with real τ_{had} candidates from $t\bar{t}, t\bar{t}V, t\bar{t}H$, and single-topquark backgrounds are combined into a single background source referred to as "Top (real τ_{had})", whereas the small contributions from $Z \rightarrow \ell^+ \ell^-$ ($\ell = e, \mu$) and diboson backgrounds are combined into "Other". The expected $t\bar{t} \rightarrow WbHc$ signal (solid red) corresponding to $\mathscr{B}(t \rightarrow Hc) = 1\%$ is also shown, added to the background prediction. The first and the last bins in the figures in (a) and (b) contain the underflow and overflow respectively. The bottom panel displays the ratio of data to the SM background ("Bkg") prediction. The hashed area represents the total uncertainty of the background, excluding the normalisation uncertainty of the fake τ_{had} background, which is determined via a likelihood fit to data.

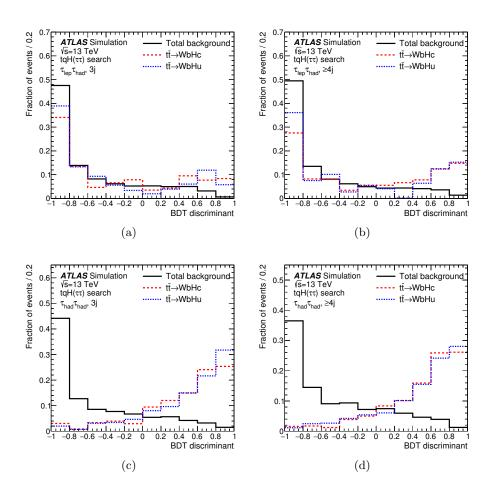


Figure 6. $tqH(\tau\tau)$ search: comparison of the distributions of the BDT discriminant after preselection of the $t\bar{t} \rightarrow WbHc$ (red dashed) and $t\bar{t} \rightarrow WbHu$ (blue dotted) signals, and the total background (black solid) in the different search regions considered: (a) ($\tau_{\text{lep}}\tau_{\text{had}}$, 3j), (b) ($\tau_{\text{lep}}\tau_{\text{had}}$, ≥ 4 j), (c) ($\tau_{\text{had}}\tau_{\text{had}}$, 3j), and (d) ($\tau_{\text{had}}\tau_{\text{had}}$, ≥ 4 j).

jet energy scale, whose uncertainty dependence on jet $p_{\rm T}$ and η , jet flavour, and pile-up treatment, is split into 21 uncorrelated components that are treated independently [48].

Uncertainties associated with energy scales and resolutions of leptons and jets are propagated to $E_{\rm T}^{\rm miss}$. Additional uncertainties originating from the modelling of the underlying event, in particular its impact on the $p_{\rm T}$ scale and resolution of unclustered energy, are negligible.

Efficiencies to tag *b*-jets and *c*-jets in the simulation are corrected to match the efficiencies in data by $p_{\rm T}$ -dependent factors, whereas the light-jet efficiency is scaled by $p_{\rm T}$ and η -dependent factors. The *b*-jet efficiency is measured in a data sample enriched in $t\bar{t}$ events [108], while the *c*-jet efficiency is measured using $t\bar{t}$ events [109] or W+c-jet events [53]. The light-jet efficiency is measured in a multijet data sample enriched in lightflavour jets [110]. Since the $t\bar{t}$ sample used to measure the *c*-jet tagging efficiency overlaps with the analysis sample, the $tqH(b\bar{b})$ search uses instead the W+c-jet scale factors. In the case of the $tqH(b\bar{b})$ ($tqH(\tau\tau)$) search, the uncertainties in these scale factors include a total of 6 independent sources affecting *b*-jets, 1 (2) source(s) affecting *c*-jets, and 17 sources affecting light-jets. These systematic uncertainties are taken as uncorrelated between *b*jets, *c*-jets, and light-jets. An additional uncertainty is included due to the extrapolation of these corrections to jets with $p_{\rm T}$ beyond the kinematic reach of the data calibration samples used ($p_{\rm T} > 300$ GeV for *b*- and *c*-jets, and $p_{\rm T} > 750$ GeV for light-jets); it is taken to be correlated among the three jet flavours. Since the fraction of signal and background in this kinematic regime is very small, these uncertainties have a negligible impact in the analyses. Finally, an uncertainty related to the application of *c*-jet scale factors to τ -jets is considered, which also has a negligible impact.

8.3 Background modelling

A number of sources of systematic uncertainty affecting the modelling of $t\bar{t}$ +jets are considered. An uncertainty of 6% is assigned to the inclusive $t\bar{t}$ production cross section [71], including contributions from varying the factorisation and renormalisation scales, as well as from the top-quark mass, the PDF and $\alpha_{\rm S}$. The latter two represent the largest contribution to the overall theoretical uncertainty in the cross section and were calculated using the PDF4LHC prescription [111] with the MSTW 2008 68% CL NNLO, CT10 NNLO [82, 112] and NNPDF2.3 5F FFN [65] PDF sets. The uncertainty associated with the choice of NLO generator is derived by comparing the nominal prediction from POWHEG-BOX+PYTHIA 8 with a prediction from SHERPA 2.2.1. For the latter, the matrix-element calculation is performed for up to two partons at NLO and up to four partons at LO using COMIX and OPENLOOPS, and merged with the SHERPA parton shower using the ME+PS@NLO prescription. The uncertainty due to the choice of parton shower and hadronisation (PS & Had) model is derived by comparing the predictions from POWHEG-BOX interfaced either to Pythia 8 or Herwig 7. The latter uses the MMHT2014 LO [113] PDF set in combination with the H7UE tune [114]. The uncertainty in the modelling of additional radiation is assessed with two alternative POWHEG-BOX+PYTHIA 8 samples: a sample with increased radiation (referred to as radHi) is obtained by decreasing the renormalisation and factorisation scales by a factor of two, doubling the h_{damp} parameter, and using the Var3c upward variation of the A14 parameter set; a sample with decreased radiation (referred to as radLow) is obtained by increasing the scales by a factor of two and using the Var3c downward variation of the A14 set [115].

In the case of the $tqH(b\bar{b})$ search, where the $t\bar{t}$ +HF background plays a prominent role (see figure 1), a more detailed treatment of its associated systematic uncertainties is used. In particular, since several analysis regions have a sufficiently large number of $t\bar{t}+\geq 1b$ background events, its normalisation is determined in the fit to data. In the case of the $t\bar{t}+\geq 1c$ normalisation, an uncertainty of 50% is assumed, as the fit to the data is unable to precisely determine it, and the analysis has very limited sensitivity to this uncertainty. Since the diagrams that contribute to $t\bar{t}$ +light-jets, $t\bar{t}+\geq 1c$, and $t\bar{t}+\geq 1b$ production are different, all above uncertainties in $t\bar{t}$ +jets background modelling (NLO generator, PS & Had, and radHi/radLow), except the uncertainty of the inclusive cross section, are considered to be uncorrelated among these processes. Additional uncertainties of the $t\bar{t}+\geq 1b$ background are considered associated with the NLO prediction from SHERPAOL, which is used for reweighting the nominal POWHEG-BOX+PYTHIA 8 prediction. These include three different scale variations, a different shower-recoil model scheme, and two alternative PDF sets (MSTW 2008 NLO and NNPDF2.3 NLO). Additional uncertainties are assessed for the contributions to the $t\bar{t}+\geq 1b$ background originating from multiple parton interactions. Finally, an additional uncertainty is assigned to the $t\bar{t}+\geq 1b$ background by comparing the predictions from POWHEG-BOX+PYTHIA 8 and SHERPAOL 4F (5F vs 4F). In the derivation of the above uncertainties, the overall normalisations of the $t\bar{t}+\geq 1c$ and $t\bar{t}+\geq 1b$ backgrounds at the particle level are fixed to the nominal prediction. In order to maintain the inclusive $t\bar{t}$ cross section, the normalisation of the $t\bar{t}+$ light-jets background at the particle level is adjusted accordingly.

Uncertainties affecting the normalisation of the V+jets background are estimated for the sum of W+jets and Z+jets, and separately for V+light-jets, $V+\geq 1c+jets$, and $V+\geq 1b+jets$ subprocesses. The total normalisation uncertainty of V+jets processes is estimated by comparing the data and total background prediction in the different analysis regions considered, but requiring exactly zero b-tagged jets. Agreement between data and predicted background in these modified regions, which are dominated by V+light-jets, is found to be within approximately 30%. This bound is taken to be the normalisation uncertainty, correlated across all V+jets subprocesses. Since SHERPA 2.2 has been found to underestimate V+heavy-flavour production by about a factor of 1.3 [116], additional 30% normalisation uncertainties are assumed for $V+\geq 1c+jets$ and $V+\geq 1b+jets$ subprocesses, considered uncorrelated between them.

Uncertainties affecting the modelling of the single-top-quark background include a +5%/-4% uncertainty of the total cross section estimated as a weighted average of the theoretical uncertainties in t-, tW- and s-channel production [88–90]. Additional uncertainties associated with the modelling of additional radiation are assessed by comparing the nominal samples with alternative samples where generator parameters are varied. For the t- and tW-channel processes, an uncertainty due to the choice of parton shower and hadronisation model is derived by comparing events produced by POWHEG-BOX interfaced to PYTHIA 6 or HERWIG++. These uncertainties are treated as fully correlated among single-top-quark production processes, but uncorrelated with the corresponding uncertainty of the $t\bar{t}$ +jets background. An additional systematic uncertainty in tW-channel production concerning the separation between $t\bar{t}$ and tW at NLO is assessed by comparing the nominal sample, which uses the diagram removal scheme [117], with an alternative sample using the diagram subtraction scheme [117].

Uncertainties of the diboson background normalisation include 5% from the NLO theory cross sections [118, 119], as well as an additional 24% normalisation uncertainty added in quadrature for each additional inclusive jet-multiplicity bin, based on a comparison among different algorithms for merging LO matrix elements and parton showers [120] (it is assumed that two jets originate from the W/Z decay, as in $WW/WZ \rightarrow \ell \nu j j$). Therefore, the total normalisation uncertainty is 5% $\oplus \sqrt{N-2} \times 24\%$, where N is the selected jet multiplicity, resulting in 34%, 42%, and 48%, for events with exactly 4 jets, exactly 5 jets, and ≥ 6 jets, respectively. Recent comparisons between data and SHERPA 2.1.1 for $WZ(\rightarrow \ell \nu \ell \ell) + \geq 4$ jets show agreement within the experimental uncertainty of approximately 40% [121], which further justifies the above uncertainty. Given the very small contribution of this background to the total prediction, the final result is not affected by the assumed modelling uncertainties.

Uncertainties of the $t\bar{t}V$ and $t\bar{t}H$ cross sections are 15% and +10%/-13%, respectively, from the uncertainties of their respective NLO theoretical cross sections [96, 122, 123].

Uncertainties of the data-driven multijet background in the $tqH(b\bar{b})$ search include contributions from the limited size of the data sample, particularly at high jet and *b*tag multiplicities, as well as from the uncertainty in the rate of fake leptons, estimated in different control regions (e.g. selected with an upper requirement on either $E_{\rm T}^{\rm miss}$ or $m_{\rm T}^W$). A combined normalisation uncertainty of 50% due to all these effects is assigned, which is taken as correlated across jet and *b*-tag multiplicity bins, but uncorrelated between electron and muon channels. No explicit shape uncertainty is assigned since the large statistical uncertainties associated with the multijet background prediction, which are uncorrelated between bins in the final discriminant distribution, effectively cover all possible shape uncertainties.

Uncertainties of the data-driven fake τ_{had} background in the $tqH(\tau\tau)$ search are obtained by using additional signal-depleted regions. The construction is similar to that of the SRs and corresponding CRs discussed in section 5.2, but employing further loosened $\tau_{\rm had}$ identification criteria, and thus referred to as "loose SR" and "loose CR". In each loose SR, after subtracting the small simulation-predicted contribution from real τ_{had} candidates, the relative difference in the shape of the distribution between the remaining data and the fake τ_{had} background estimate based on its associated loose CR is assigned as an uncertainty of the prediction in the nominal SR. In addition, a 30% uncertainty is applied to the fraction of $t\bar{t}$ events with a fake τ_{had} candidate from the simulation that are added to the fake τ_{had} template in the $\tau_{had}\tau_{had}$ channel as part of the fake τ_{had} background estimation procedure. This uncertainty, associated with the modelling of the fake τ_{had} rate by the simulation, is estimated by comparing data and simulation in a sample enriched in ttdilepton events plus a fake τ_{had} candidate. The same uncertainty is assigned to the selected signal events with fake τ_{had} candidates. In addition, a systematic uncertainty is assigned to account for the different fractional composition of particles (various types of leptons and partons) producing the fake τ_{had} candidates between each SR and its corresponding CR in the $t\bar{t}$ simulation. Finally, the normalisation of the fake τ_{had} background in each SR is determined in the fit to data.

8.4 Signal modelling

Several normalisation and shape uncertainties are taken into account for the $t\bar{t} \to WbHq$ signal. The uncertainty of the $t\bar{t}$ cross section also applies to the $t\bar{t} \to WbHq$ signal and is taken to be the same as, and fully correlated with, the uncertainty assigned to the $t\bar{t} \to WbWb$ background. Uncertainties of the Higgs boson branching ratios are taken into account following the recommendation in ref. [96]. Additional uncertainties associated with the modelling of additional radiation, with the choice of NLO generator, and with the choice of parton shower and hadronisation model, are estimated from the comparison of the nominal and alternative $t\bar{t} \to WbWb$ background samples (discussed in section 8.3) and applied to $t\bar{t} \to WbHq$ signal. These modelling uncertainties are taken to be uncorrelated with those affecting the $t\bar{t} \to WbWb$ background.

9 Statistical analysis

For each search, the final discriminant distributions across all analysis regions considered are jointly analysed to test for the presence of a signal. The statistical analysis uses a binned likelihood function $\mathcal{L}(\mu, \theta)$ constructed as a product of Poisson probability terms over all bins considered in the search. This function depends on the signal-strength parameter μ , defined as a factor multiplying the expected yield of $t\bar{t} \to WbHq$ signal events normalised to a reference branching ratio $\mathscr{B}_{ref}(t \to Hq) = 1\%$, and θ , a set of nuisance parameters that encode the effect of systematic uncertainties on the signal and background expectations. Therefore, the expected total number of events in a given bin depends on μ and θ . All nuisance parameters are subject to Gaussian or log-normal constraints in the likelihood, with the exception of a few parameters that control the normalisation of some background components (e.g. the $t\bar{t}+\geq 1b$ background in the case of the $tqH(b\bar{b})$ search), which are treated as free parameters in the fit.

For a given value of μ , the nuisance parameters θ allow variations of the expectations for signal and background according to the corresponding systematic uncertainties, and their fitted values result in the deviations from the nominal expectations that globally provide the best fit to the data. This procedure allows a reduction of the impact of systematic uncertainties on the search sensitivity by taking advantage of the highly populated background-dominated bins included in the likelihood fit. Statistical uncertainties in each bin of the predicted final discriminant distributions are taken into account by dedicated parameters in the fit. The best-fit $\mathscr{B}(t \to Hq)$ is obtained by performing a binned likelihood fit to the data under the signal-plus-background hypothesis, maximising the likelihood function $\mathcal{L}(\mu, \theta)$ over μ and θ .

The fitting procedure was initially validated through extensive studies using mock data, defined as the sum of all predicted backgrounds plus an injected signal of variable strength, as well as by performing fits to real data where bins of the final discriminant variable with a signal contamination above 5% are excluded (referred to as blinding requirements). In both cases, the robustness of the model for systematic uncertainties is established by verifying the stability of the fitted background when varying assumptions about some of the leading sources of uncertainty. After this, the blinding requirements are removed in the data and a fit under the signal-plus-background hypothesis is performed. Further checks involve the comparison of the fitted nuisance parameters before and after removal of the blinding requirements, and their values are found to be consistent. In addition, it is verified that the fit is able to correctly determine the strength of a simulated signal injected into the real data.

The test statistic q_{μ} is defined as the profile likelihood ratio, $q_{\mu} = -2\ln(\mathcal{L}(\mu, \hat{\theta}_{\mu})/\mathcal{L}(\hat{\mu}, \hat{\theta}))$, where $\hat{\mu}$ and $\hat{\theta}$ are the values of the parameters that maximise the likelihood function (subject to the constraint $0 \leq \hat{\mu} \leq \mu$), and $\hat{\theta}_{\mu}$ are the values of the nuisance parameters that maximise the likelihood function for a given value of μ . The test

statistic q_{μ} is evaluated with the RooFit package [124, 125]. A related statistic is used to determine whether the observed data is compatible with the background-only hypothesis (the so-called discovery test) by setting $\mu = 0$ in the profile likelihood ratio and leaving $\hat{\mu}$ unconstrained: $q_0 = -2 \ln(\mathcal{L}(0, \hat{\theta}_0) / \mathcal{L}(\hat{\mu}, \hat{\theta}))$. The *p*-value (referred to as p_0), representing the level of agreement between the data and the background-only hypothesis, is estimated by integrating the distribution of q_0 based on the asymptotic formulae in ref. [126], above the observed value of q_0 in the data. Upper limits on μ , and thus on $\mathscr{B}(t \to Hq)$, are derived by using q_{μ} in the CL_s method [127, 128]. For a given signal scenario, values of the $\mathscr{B}(t \to Hq)$ yielding CL_s < 0.05, where CL_s is computed using the asymptotic approximation [126], are excluded at $\geq 95\%$ CL.

10 Results

This section presents the results obtained from the individual searches for $t\bar{t} \rightarrow WbHq$, as well as their combination, following the statistical analysis discussed in section 9.

10.1 $tqH(b\bar{b})$ search

A binned likelihood fit under the signal-plus-background hypothesis is performed on the LH discriminant distributions in the nine analysis regions considered. In the regions with exactly three b-tagged jets, which have the highest sensitivity, the full LH distribution is used with ten equal-width bins. In contrast, in the regions with at least four b-tagged jets, which have a limited number of data events and a small signal fraction, only two equal-width bins are used. Finally, in the regions with exactly two b-tagged jets the total event yield after requiring the LH discriminant to be above 0.6, is used. The unconstrained parameters of the fit are the signal strength and a global normalisation factor applied to the $t\bar{t}+\geq 1b$ background common to all analysis regions. Figures 7 and 8 show a comparison of the LH discriminant for data and prediction in the regions with exactly three and at least four b-tagged jets, both before and after performing the fit to data, in the case of the $t\bar{t} \rightarrow WbHc$ search. Tables summarising the pre-fit and post-fit yields can be found in appendix A.

The best-fit branching ratio obtained is $\mathscr{B}(t \to Hc) = [-0.2^{+0.7}_{-0.7} (\text{stat})^{+2.2}_{-2.3} (\text{syst})] \times 10^{-3}$, assuming $\mathscr{B}(t \to Hu) = 0$. A similar fit is performed for the $t\bar{t} \to WbHu$ search, yielding $\mathscr{B}(t \to Hu) = [0.2^{+0.8}_{-0.7} (\text{stat})^{+2.5}_{-2.9} (\text{syst})] \times 10^{-3}$, assuming $\mathscr{B}(t \to Hc) = 0$. The total uncertainties of the measured branching ratios are dominated by systematic uncertainties.

The large number of events in the analysis regions considered, together with their different background compositions, allows the fit to place constraints on the combined effect of several sources of systematic uncertainty. As a result, an improved background prediction is obtained with a significantly reduced uncertainty, not only in the signaldepleted regions, but also in the most sensitive analysis regions for this search, (4j, 3b) and (5j, 3b). The regions with two *b*-tagged jets are used to constrain the leading uncertainties affecting the $t\bar{t}$ +light-jets background prediction, while the channels with at least four *b*tagged jets are sensitive to the uncertainties affecting the $t\bar{t}$ +HF background prediction. In particular, one of the main corrections applied by the fit is an increase of the $t\bar{t}+\geq 1b$ normalisation by a factor of 1.17 ± 0.15 relative to the nominal prediction by adjusting the corresponding nuisance parameter. The $t\bar{t} + \geq 1c$ normalisation is also increased, by a factor of 1.34 ± 0.40 . These corrections are in agreement with those found in ref. [77]. Additionally, a few nuisance parameters are adjusted by the fit, with the largest effects corresponding to the leading nuisance parameters related to the b-tagging and c-tagging calibrations (by about 0.8 standard deviations), and those related to $t\bar{t} + > 1b$ and $t\bar{t} + > 1c$ modelling, which are based on a comparison with alternative generators (by 0.5 standard deviations or less). The leading uncertainties affecting the signal extraction by the fit are related to the c-tagging calibration ($\Delta \mathscr{B} \sim 1.5 \times 10^{-3}$), followed by the $t\bar{t}$ +light-jets PS & Had uncertainty ($\Delta \mathscr{B} \sim 1.2 \times 10^{-3}$). Smaller contributions ($\Delta \mathscr{B} \sim 0.5 - 1.0 \times 10^{-3}$) each) result from the uncertainties associated with the $t\bar{t}+\geq 1b$ 5F vs 4F comparison, the dependence of jet energy scale on the jet flavour, the uncertainty of the $t\bar{t} + \geq 1c$ normalisation, and the limited size of the simulated samples in some of the bins with the highest signal-to-background ratio. The uncertainty most strongly constrained by the fit is that related to the c-tagging calibration. It is reduced by about a factor of two of its value as originally determined in W+c-jet events [53]. This is possible because the fit exploits the large number of $t\bar{t}$ events with two and three b-tagged jets to effectively perform a c-tagging calibration, whose results are found to be consistent with those of ref. [109]. Beyond the constraints on a few individual uncertainties, the significant reduction of the total background uncertainty achieved by the fit primarily derives from the anti-correlations found among systematic uncertainties from different sources.

In the absence of a significant excess of data events above the background expectation, 95% CL limits are set on $\mathscr{B}(t \to Hc)$ and $\mathscr{B}(t \to Hu)$. The observed (expected) 95% CL upper limits on the branching ratios are $\mathscr{B}(t \to Hc) < 4.2 \times 10^{-3} (4.0 \times 10^{-3})$ and $\mathscr{B}(t \to Hu) < 5.2 \times 10^{-3} (4.9 \times 10^{-3})$.

10.2 $tqH(\tau\tau)$ search

A binned likelihood fit under the signal-plus-background hypothesis is performed on the BDT discriminant distributions in the four analysis regions considered. The unconstrained parameters of the fit are the signal strength, and four independent parameters associated with the normalisation of the fake τ_{had} background in each of the analysis regions. No significant pulls or constraints are obtained for the fitted nuisance parameters, resulting in a post-fit background prediction in each analysis region that is very close to the pre-fit prediction, albeit with reduced uncertainties due to the anti-correlations among sources of systematic uncertainty resulting from the fit. Figure 9 shows a comparison of the data and prediction for the BDT discriminant distribution in the $(\tau_{lep}\tau_{had}, 3j)$ and $(\tau_{lep}\tau_{had}, \geq 4j)$ regions, both pre- and post-fit to data, in the case of the $t\bar{t} \rightarrow WbHc$ search. A similar comparison for the $(\tau_{had}\tau_{had}, 3j)$ and $(\tau_{had}\tau_{had}, \geq 4j)$ regions is shown in figure 10. Tables summarising the pre-fit and post-fit yields can be found in appendix B.

The best-fit branching ratio obtained is $\mathscr{B}(t \to Hc) = [-4.4^{+7.7}_{-7.0} (\text{stat})^{+6.2}_{-4.9} (\text{syst})] \times 10^{-4}$, assuming $\mathscr{B}(t \to Hu) = 0$. The best-fit normalisation factors for the fake τ_{had} background are: 0.82 ± 0.23 in the $(\tau_{\text{lep}}\tau_{\text{had}}, 3j)$ region, $0.84^{+0.25}_{-0.28}$ in the $(\tau_{\text{lep}}\tau_{\text{had}}, \geq 4j)$

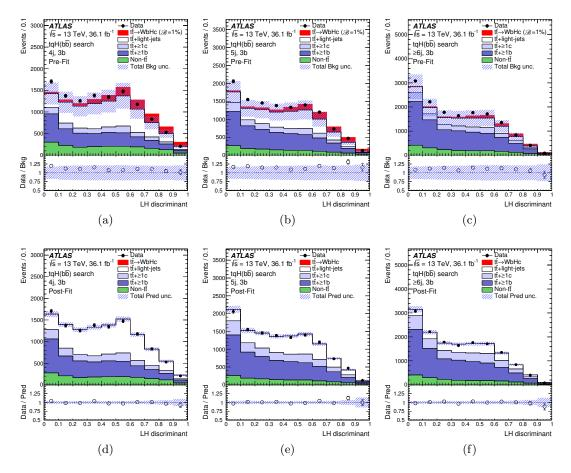


Figure 7. $tqH(b\bar{b})$ search: comparison between the data and prediction for the LH discriminant distribution in the regions with three *b*-tagged jets, before and after the fit to data ("Pre-Fit" and "Post-Fit", respectively) under the signal-plus-background hypothesis. Shown are the (4j, 3b) region (a) pre-fit and (d) post-fit, the (5j, 3b) region (b) pre-fit and (e) post-fit, and the ($\geq 6j$, 3b) region (c) pre-fit and (f) post-fit. The small contributions from $t\bar{t}V$, $t\bar{t}H$, single-top-quark, W/Z+jets, diboson, and multijet backgrounds are combined into a single background source referred to as "Non- $t\bar{t}$ ". In the pre-fit figures the expected $t\bar{t} \rightarrow WbHc$ signal (solid red) corresponding to $\mathscr{B}(t \rightarrow Hc) = 1\%$ is also shown, added to the background prediction. In the post-fit figures, the $t\bar{t} \rightarrow WbHc$ signal is normalised using the best-fit branching ratio, $\mathscr{B}(t \rightarrow Hc) = (-0.2^{+2.3}_{-2.4}) \times 10^{-3}$. The bottom panels display the ratios of data to either the SM background prediction before the fit ("Bkg") or the total signal-plus-background. In the case of the pre-fit background uncertainty, the normalisation uncertainty of the $t\bar{t} + \geq 1b$ background is not included.

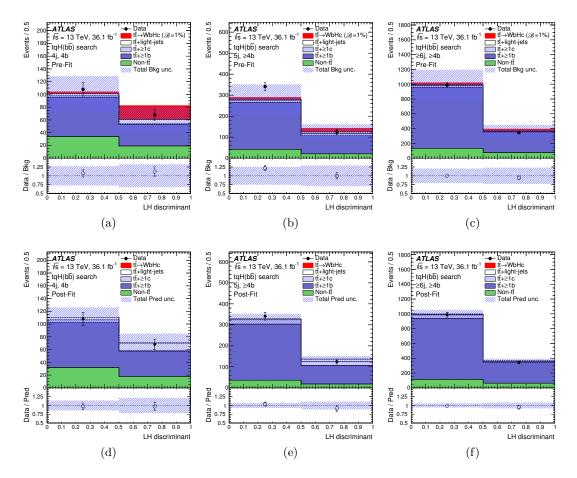


Figure 8. $tqH(b\bar{b})$ search: comparison between the data and prediction for the LH discriminant distribution in the regions with at least four *b*-tagged jets, before and after the fit to data ("Pre-Fit" and "Post-Fit", respectively) under the signal-plus-background hypothesis. Shown are the (4j, 4b) region (a) pre-fit and (d) post-fit, the (5j, \geq 4b) region (b) pre-fit and (e) post-fit, and the (\geq 6j, \geq 4b) region (c) pre-fit and (f) post-fit. The small contributions from $t\bar{t}V$, $t\bar{t}H$, single-top-quark, W/Z+jets, diboson, and multijet backgrounds are combined into a single background source referred to as "Non- $t\bar{t}$ ". In the pre-fit figures the expected $t\bar{t} \rightarrow WbHc$ signal (solid red) corresponding to $\mathscr{B}(t \rightarrow Hc) = 1\%$ is also shown, added to the background prediction. In the post-fit figures, the $t\bar{t} \rightarrow WbHc$ signal is normalised using the best-fit branching ratio, $\mathscr{B}(t \rightarrow Hc) = (-0.2^{+2.3}_{-2.4}) \times 10^{-3}$. The bottom panels display the ratios of data to either the SM background prediction before the fit ("Bkg") or the total signal-plus-background. In the case of the pre-fit background uncertainty, the normalisation uncertainty of the background. In the case of the pre-fit background uncertainty, the normalisation uncertainty of the background is not included.

region, $0.94^{+0.18}_{-0.17}$ in the $(\tau_{\rm had}\tau_{\rm had}, 3j)$ region, and 0.90 ± 0.26 in the $(\tau_{\rm had}\tau_{\rm had}, \geq 4j)$ region. A similar fit is performed for the $t\bar{t} \to WbHu$ search, yielding $\mathscr{B}(t \to Hu) = [-5.3^{+7.3}_{-6.5} (\text{stat})^{+5.3}_{-4.2} (\text{syst})] \times 10^{-4}$, assuming $\mathscr{B}(t \to Hc) = 0$. The obtained normalisation factors for the fake $\tau_{\rm had}$ background agree within 1% with those obtained by the $t\bar{t} \to WbHc$ search. In both cases, the uncertainty of the measured branching ratio is dominated by the statistical uncertainty. The main contributions to the total systematic uncertainty arise from the fake $\tau_{\rm had}$ background estimation and the uncertainty associated with the different responses to quark-initiated and gluon-initiated jets. No significant excess of data events above the background expectation is found, and observed (expected) 95% CL limits are set on $\mathscr{B}(t \to Hc)$ and $\mathscr{B}(t \to Hu)$: $\mathscr{B}(t \to Hc) < 1.9 \times 10^{-3} (2.1 \times 10^{-3})$ and $\mathscr{B}(t \to Hu) < 1.7 \times 10^{-3} (2.0 \times 10^{-3})$. These results are dominated by the $\tau_{\rm had} \tau_{\rm had}$ channel, which has a sensitivity a factor of two better than that of the $\tau_{\rm hep}\tau_{\rm had}$ channel.

10.3 Combination of ATLAS searches

Į

The $tqH(b\bar{b})$ and $tqH(\tau\tau)$ searches are combined with the ATLAS searches in diphoton [29] and multilepton [30] final states of events in the same data set, referred to as " $tqH(\gamma\gamma)$ search" and "tqH(ML) search", respectively. Since all searches, with the exception of the $tqH(b\bar{b})$ search, are dominated by the data statistical uncertainty, and in each search the dominant systematic uncertainties are different, the combined result is insensitive to the assumed correlations of systematic uncertainties across searches. Therefore, the only systematic uncertainties taken to be fully correlated among the four searches are those affecting the integrated luminosity, the $t\bar{t}$ cross section, signal modelling, a subset of the uncertainties on the Higgs boson branching ratios (those associated with uncertainties in $\alpha_{\rm S}$ and m_b), and a subset of jet-related uncertainties (jet energy resolution and JVT requirement). The rest of the jet-related uncertainties (jet energy scale and *b*-tagging) are taken as fully correlated among the $tqH(b\bar{b})$, $tqH(\tau\tau)$, and tqH(ML) searches, but uncorrelated with the $tqH(\gamma\gamma)$ search. The rest of the uncertainties, e.g. those related to leptons and to background modelling, are taken as uncorrelated among the four searches.

The first set of combined results is obtained for each branching ratio separately, setting the other branching ratio to zero. The best-fit combined branching ratios are $\mathscr{B}(t \to Hc) =$ $[3.0^{+3.0}_{-2.7} (\mathrm{stat})^{+2.6}_{-2.1} (\mathrm{syst})] \times 10^{-4}$ and $\mathscr{B}(t \to Hu) = [4.2^{+3.2}_{-2.9} (\mathrm{stat})^{+2.6}_{-2.1} (\mathrm{syst})] \times 10^{-4}$. A comparison of the best-fit branching ratios for the individual searches and their combination is shown in figure 11 for $\mathscr{B}(t \to Hc)$ and figure 12 for $\mathscr{B}(t \to Hu)$. The observed (expected) 95% CL combined upper limits on the branching ratios are $\mathscr{B}(t \to Hc) < 1.1 \times 10^{-3} (8.3 \times 10^{-4})$ and $\mathscr{B}(t \to Hu) < 1.2 \times 10^{-3} (8.3 \times 10^{-4})$. A summary of the upper limits on the branching ratios obtained by the individual searches, as well as their combination, is given in table 3 and in figures 13 and 14.

Upper limits on the branching ratios $\mathscr{B}(t \to Hq)$ (q = u, c) can be translated into upper limits on the non-flavour-diagonal Yukawa couplings λ_{tqH} appearing in the Lagrangian [129]:

$$\mathcal{L}_{\text{FCNC}} = -\lambda_{t_{\text{L}}q_{\text{R}}} \bar{t}_{\text{L}} q_{\text{R}} H - \lambda_{q_{\text{L}}t_{\text{R}}} \bar{q}_{\text{L}} t_{\text{R}} H + \text{h.c.}$$

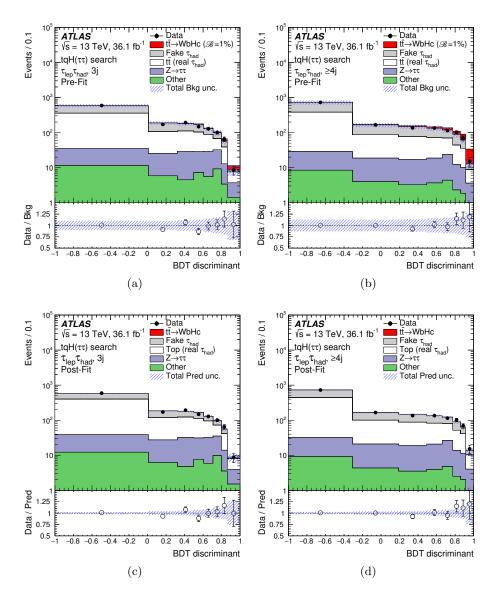
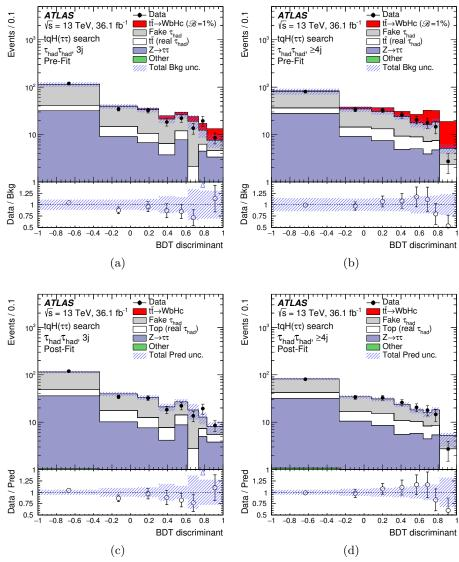


Figure 9. $tqH(\tau\tau)$ search: comparison between the data and prediction for the BDT discriminant distribution in the $\tau_{\text{lep}}\tau_{\text{had}}$ channel, before and after the fit to data ("Pre-Fit" and "Post-Fit", respectively) under the signal-plus-background hypothesis. Shown are the ($\tau_{\text{lep}}\tau_{\text{had}}$, 3j) region (a) pre-fit and (c) post-fit, and the ($\tau_{\text{lep}}\tau_{\text{had}}$, $\geq 4j$) region (b) pre-fit and (d) post-fit. The contributions with real τ_{had} candidates from $t\bar{t}$, $t\bar{t}V$, $t\bar{t}H$, and single-top-quark backgrounds are combined into a single background source referred to as "Top (real τ_{had})", whereas the small contributions from $Z \rightarrow \ell^+ \ell^-$ ($\ell = e, \mu$) and diboson backgrounds are combined into "Other". In the pre-fit figures the expected $t\bar{t} \rightarrow WbHc$ signal (solid red) corresponding to $\mathscr{B}(t \rightarrow Hc) = 1\%$ is also shown, added to the background prediction. In the post-fit figures, the $t\bar{t} \rightarrow WbHc$ signal is normalised using the best-fit branching ratio, $\mathscr{B}(t \rightarrow Hc) = (-4.4^{+9.9}_{-8.5}) \times 10^{-4}$. The bottom panels display the ratios of data to either the SM background prediction before the fit ("Bkg") or the total signalplus-background prediction after the fit ("Pred"). The hashed area represents the total uncertainty of the background. In the case of the pre-fit background uncertainty, the normalisation uncertainty of the fake τ_{had} background is not included.



JHEP05 (2019) 123 Figure 10. $tqH(\tau\tau)$ search: comparison between the data and prediction for the BDT discriminant

distribution in the $\tau_{had}\tau_{had}$ channel, before and after the fit to data ("Pre-Fit" and "Post-Fit", respectively) under the signal-plus-background hypothesis. Shown are the $(\tau_{had}\tau_{had}, 3j)$ region (a) pre-fit and (c) post-fit, and the $(\tau_{had}\tau_{had}, \geq 4j)$ region (b) pre-fit and (d) post-fit. The contributions with real τ_{had} candidates from $t\bar{t}$, $t\bar{t}V$, $t\bar{t}H$, and single-top-quark backgrounds are combined into a single background source referred to as "Top (real τ_{had})", whereas the small contributions from $Z \to \ell^+ \ell^-$ ($\ell = e, \mu$) and diboson backgrounds are combined into "Other". In the pre-fit figures the expected $t\bar{t} \to WbHc$ signal (solid red) corresponding to $\mathscr{B}(t \to Hc) = 1\%$ is also shown, added to the background prediction. In the post-fit figures, the $t\bar{t} \rightarrow WbHc$ signal is normalised using the best-fit branching ratio, $\mathscr{B}(t \to Hc) = (-4.4^{+9.9}_{-8.5}) \times 10^{-4}$. The bottom panels display the ratios of data to either the SM background prediction before the fit ("Bkg") or the total signal-plusbackground prediction after the fit ("Pred"). The blue triangles indicate points that are outside the vertical range of the figure. The hashed area represents the total uncertainty of the background. In the case of the pre-fit background uncertainty, the normalisation uncertainty of the fake τ_{had} background is not included.

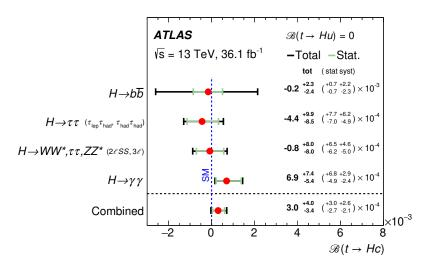


Figure 11. Summary of the best-fit $\mathscr{B}(t \to Hc)$ for the individual searches as well as their combination, assuming $\mathscr{B}(t \to Hu) = 0$.

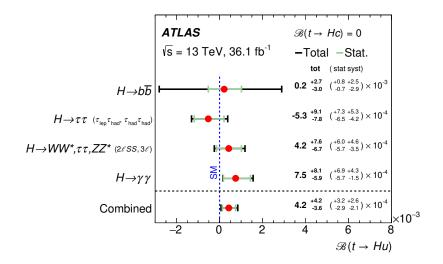


Figure 12. Summary of the best-fit $\mathscr{B}(t \to Hu)$ for the individual searches as well as their combination, assuming $\mathscr{B}(t \to Hc) = 0$.

The branching ratio $\mathscr{B}(t \to Hq)$ is estimated as the ratio of its partial width [9] to the SM $t \to Wb$ partial width [130], which is assumed to be dominant. Both predicted partial widths include next-to-leading-order QCD corrections. Using the expression derived in ref. [26], the coupling $|\lambda_{tqH}|$ can be extracted as $|\lambda_{tqH}| = (1.92 \pm 0.02)\sqrt{\mathscr{B}(t \to Hq)}$. The λ_{tqH} coupling corresponds to the sum in quadrature of the couplings relative to the two possible chirality combinations of the quark fields, $\lambda_{tqH} \equiv \sqrt{|\lambda_{tLqR}|^2 + |\lambda_{qLtR}|^2}$ [129]. The observed (expected) upper limits on the couplings from the combination of the searches are $|\lambda_{tcH}| < 0.064 (0.055)$ and $|\lambda_{tuH}| < 0.066 (0.055)$.

A similar set of results can be obtained by simultaneously varying both branching ratios in the likelihood function. Figure 15(a) shows the 95% CL upper limits on the branching

	95% CL upper limits	95% CL upper limits
	on $\mathscr{B}(t \to Hc)$	on $\mathscr{B}(t \to Hu)$
	Observed (Expected)	Observed (Expected)
$H \rightarrow b\bar{b}$	$4.2 \times 10^{-3} (4.0 \times 10^{-3})$	$5.2 \times 10^{-3} (4.9 \times 10^{-3})$
$H \to \tau \tau \ (\tau_{\rm lep} \tau_{\rm had}, \tau_{\rm had} \tau_{\rm had})$	$1.9 \times 10^{-3} \ (2.1 \times 10^{-3})$	$1.7 \times 10^{-3} \ (2.0 \times 10^{-3})$
$H \to WW^*, \tau\tau, ZZ^* \ (2\ell SS, 3\ell) \ [30]$	$1.6 \times 10^{-3} \ (1.5 \times 10^{-3})$	$1.9 \times 10^{-3} \ (1.5 \times 10^{-3})$
$H \to \gamma \gamma \ [29]$	$2.2 \times 10^{-3} \ (1.6 \times 10^{-3})$	$2.4 \times 10^{-3} (1.7 \times 10^{-3})$
Combination	$1.1 \times 10^{-3} \ (8.3 \times 10^{-4})$	$1.2 \times 10^{-3} \ (8.3 \times 10^{-4})$

Table 3. Summary of 95% CL upper limits on $\mathscr{B}(t \to Hc)$ and $\mathscr{B}(t \to Hu)$, in each case neglecting the other decay mode. Signatures with two same-charge (three) leptons and no τ_{had} candidates are denoted by $2\ell SS$ (3ℓ).

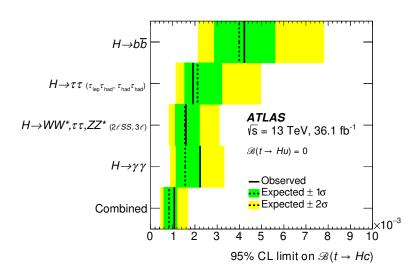


Figure 13. 95% CL upper limits on $\mathscr{B}(t \to Hc)$ for the individual searches as well as their combination, assuming $\mathscr{B}(t \to Hu) = 0$. The observed limits (solid lines) are compared with the expected (median) limits under the background-only hypothesis (dotted lines). The surrounding shaded bands correspond to the 68% and 95% CL intervals around the expected limits, denoted by $\pm 1\sigma$ and $\pm 2\sigma$, respectively.

ratios in the $\mathscr{B}(t \to Hu)$ versus $\mathscr{B}(t \to Hc)$ plane. The small differences between the limiting values (on the x- and y-axes) of the branching ratio limits obtained in the twodimensional scan and those reported in table 3, result from slightly different choices in the tqH(ML) search regarding the final discriminant, which in the two-dimensional case should be common to both signals, and its binning. The corresponding upper limits on the couplings in the $|\lambda_{tuH}|$ versus $|\lambda_{tcH}|$ plane are shown in figure 15(b).

11 Conclusion

A search for flavour-changing neutral-current decays of a top quark into an up-type quark (q = u, c) and the Standard Model Higgs boson, $t \to Hq$, is presented. The search is based on a dataset of pp collisions at $\sqrt{s} = 13$ TeV recorded in 2015 and 2016 with the

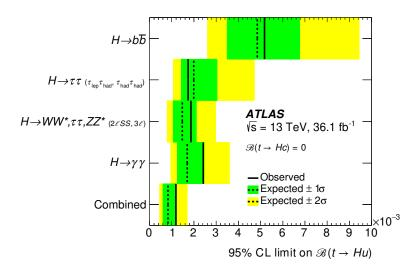


Figure 14. 95% CL upper limits on $\mathscr{B}(t \to Hu)$ for the individual searches as well as their combination, assuming $\mathscr{B}(t \to Hc) = 0$. The observed limits (solid lines) are compared with the expected (median) limits under the background-only hypothesis (dotted lines). The surrounding shaded bands correspond to the 68% and 95% CL intervals around the expected limits, denoted by $\pm 1\sigma$ and $\pm 2\sigma$, respectively.

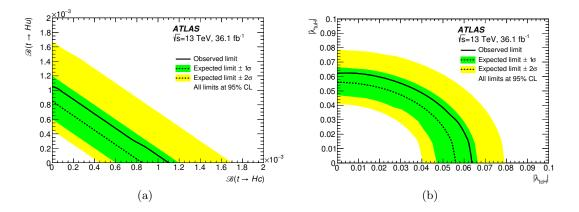


Figure 15. 95% CL upper limits (a) on the plane of $\mathscr{B}(t \to Hu)$ versus $\mathscr{B}(t \to Hc)$ and (b) on the plane of $|\lambda_{tuH}|$ versus $|\lambda_{tcH}|$ for the combination of the searches. The observed limits (solid lines) are compared with the expected (median) limits under the background-only hypothesis (dotted lines). The surrounding shaded bands correspond to the 68% and 95% CL intervals around the expected limits, denoted by $\pm 1\sigma$ and $\pm 2\sigma$, respectively.

ATLAS detector at the CERN Large Hadron Collider and corresponding to an integrated luminosity of 36.1 fb⁻¹. Two complementary analyses are performed to search for topquark pair events in which one top quark decays into Wb and the other top quark decays into Hq, and target the $H \to b\bar{b}$ and $H \to \tau^+\tau^-$ decay modes, respectively. The $tqH(b\bar{b})$ search selects events with one isolated electron or muon from the $W \to \ell\nu$ decay, and multiple jets, with several of them being identified with high purity as originating from the hadronisation of *b*-quarks. The $tqH(\tau\tau)$ search selects events with either one or two hadronically decaying τ -lepton candidates, as well as multiple jets. Both searches employ multivariate techniques to discriminate between the signal and the background on the basis of their different kinematics. No significant excess of events above the background expectation is found, and 95% CL upper limits on the $t \to Hq$ branching ratios are derived. In the case of the $tqH(b\bar{b})$ search, the observed (expected) 95% CL upper limits on the $t \to Hc$ and $t \to Hu$ branching ratios are $4.2 \times 10^{-3} (4.0 \times 10^{-3})$ and $5.2 \times 10^{-3} (4.9 \times 10^{-3})$, respectively. In the case of the $tqH(\tau\tau)$ search, the observed (expected) 95% CL upper limits on the $t \to Hc$ and $t \to Hu$ branching ratios are $1.9 \times 10^{-3} (2.1 \times 10^{-3})$ and $1.7 \times 10^{-3} (2.0 \times 10^{-3})$, respectively. The combination of these searches with ATLAS searches in diphoton and multilepton final states yields observed (expected) 95% CL upper limits on the $t \to Hc$ and $t \to Hu$ branching ratios of $1.1 \times 10^{-3} (8.3 \times 10^{-4})$ and $1.2 \times 10^{-3} (8.3 \times 10^{-4})$, assuming $\mathscr{B}(t \to Hu) = 0$ and $\mathscr{B}(t \to Hc) = 0$ respectively. The corresponding combined observed (expected) upper limits on the $|\lambda_{tcH}|$ and $|\lambda_{tuH}|$ couplings are 0.064 (0.055) and 0.066 (0.055), respectively.

Acknowledgments

We thank CERN for the very successful operation of the LHC, as well as the support staff from our institutions without whom ATLAS could not be operated efficiently.

We acknowledge the support of ANPCyT, Argentina; YerPhI, Armenia; ARC, Australia; BMWFW and FWF, Austria; ANAS, Azerbaijan; SSTC, Belarus; CNPq and FAPESP, Brazil; NSERC, NRC and CFI, Canada; CERN; CONICYT, Chile; CAS, MOST and NSFC, China; COLCIENCIAS, Colombia; MSMT CR, MPO CR and VSC CR, Czech Republic; DNRF and DNSRC, Denmark; IN2P3-CNRS, CEA-DRF/IRFU, France; SRNSFG, Georgia; BMBF, HGF, and MPG, Germany; GSRT, Greece; RGC, Hong Kong SAR, China; ISF and Benoziyo Center, Israel; INFN, Italy; MEXT and JSPS, Japan; CNRST, Morocco; NWO, Netherlands; RCN, Norway; MNiSW and NCN, Poland; FCT, Portugal; MNE/IFA, Romania; MES of Russia and NRC KI, Russian Federation; JINR; MESTD, Serbia; MSSR, Slovakia; ARRS and MIZS, Slovenia; DST/NRF, South Africa; MINECO, Spain; SRC and Wallenberg Foundation, Sweden; SERI, SNSF and Cantons of Bern and Geneva, Switzerland; MOST, Taiwan; TAEK, Turkey; STFC, United Kingdom; DOE and NSF, United States of America. In addition, individual groups and members have received support from BCKDF, CANARIE, CRC and Compute Canada, Canada; COST, ERC, ERDF, Horizon 2020, and Marie Skłodowska-Curie Actions, European Union; Investissements d' Avenir Labex and Idex, ANR, France; DFG and AvH Foundation, Germany; Herakleitos, Thales and Aristeia programmes co-financed by EU-ESF and the Greek NSRF, Greece; BSF-NSF and GIF, Israel; CERCA Programme Generalitat de Catalunya, Spain; The Royal Society and Leverhulme Trust, United Kingdom.

The crucial computing support from all WLCG partners is acknowledged gratefully, in particular from CERN, the ATLAS Tier-1 facilities at TRIUMF (Canada), NDGF (Denmark, Norway, Sweden), CC-IN2P3 (France), KIT/GridKA (Germany), INFN-CNAF (Italy), NL-T1 (Netherlands), PIC (Spain), ASGC (Taiwan), RAL (U.K.) and BNL (U.S.A.), the Tier-2 facilities worldwide and large non-WLCG resource providers. Major contributors of computing resources are listed in ref. [131].

A Pre-fit and post-fit event yields in the $tqH(b\bar{b})$ search

Table 4 presents the observed and predicted yields in each of the analysis regions for the $tqH(b\bar{b})$ search before the fit to data. Tables 5 and 6 present the observed and predicted yields in each of the analysis regions after the fit to the data under the signal-plusbackground hypothesis, assuming $t\bar{t} \to WbHc$ and $t\bar{t} \to WbHu$ as signal, respectively.

_	4j, 2b	4j, 3b	4j, 4b
$t\bar{t} \rightarrow WbHc$	1990 ± 190	1260 ± 190	24.8 ± 9.5
$t\bar{t} \rightarrow WbHu$	1950 ± 190	1110 ± 170	19 ± 16
$t\bar{t}$ +light-jets	87000 ± 11000	4300 ± 1200	10.2 ± 9.6
$t\bar{t}+ \ge 1c$	8300 ± 4300	1050 ± 640	3.2 ± 3.3
$t\bar{t}+ \ge 1b$	3620 ± 440	2900 ± 580	95 ± 33
$t\bar{t}V$	176 ± 31	34.8 ± 6.9	2.84 ± 0.74
$t\bar{t}H$	61.7 ± 9.2	48.7 ± 8.3	5.1 ± 1.0
W+jets	5400 ± 2400	280 ± 130	3.3 ± 1.8
Z+jets	2120 ± 960	115 ± 55	2.4 ± 1.4
Single top	7100 ± 1300	400 ± 120	7.8 ± 6.0
Diboson	267 ± 97	17.2 ± 6.5	0.58 ± 0.27
Multijet	7800 ± 3400	930 ± 360	31 ± 17
Total background	120000 ± 15000	10000 ± 2000	162 ± 44
Data	120572	11275	176
	E: 01	E: 01.	E: \ 41.
17 . 1171 11	5j, 2b	5j, 3b	5j, ≥4b
$t\bar{t} \rightarrow WbHc$	1260 ± 240	1010 ± 190	26.2 ± 8.8
$t\bar{t} \rightarrow WbHu$	1160 ± 240	930 ± 160	23 ± 12
$t\bar{t}$ +light-jets	41300 ± 9100	3200 ± 900	13 ± 11
$t\bar{t}+\geq 1c$	5900 ± 3100	1320 ± 760	21 ± 17
$t\bar{t}+\geq 1b$	3040 ± 250	4300 ± 760	310 ± 83
$t\bar{t}V$	175 ± 29	67 ± 12	9.1 ± 2.0
$t\bar{t}H$	81.3 ± 9.5	103 ± 15	18.4 ± 3.5
W+jets	2400 ± 1100	186 ± 89	7.3 ± 3.9
Z+jets	780 ± 350	83 ± 39	6.1 ± 3.8
Single top	2990 ± 780	350 ± 110	16.6 ± 7.6
Diboson	125 ± 56	13.7 ± 6.3	0.89 ± 0.47
Multijet	3700 ± 1500	500 ± 230	3.8 ± 4.9
Total background	60000 ± 11000	10100 ± 1900	405 ± 98
Data	58557	11707	466
	\geq 6j, 2b	≥6j, 3b	$\geq 6j, \geq 4b$
$t\bar{t} \rightarrow WbHc$	$\frac{2}{760 \pm 250}$	690 ± 210	$\frac{200}{60 \pm 60}$
$t\bar{t} \rightarrow WbHu$	680 ± 240	570 ± 180	36 ± 40
$t\bar{t}$ +light-jets	22900 ± 8100	2400 ± 910	14 ± 18
$t\bar{t}$ +light-jets $t\bar{t}$ + > 1c	5300 ± 3000	1800 ± 1100	14 ± 10 29 ± 23
$t\bar{t}+\geq 1c$ $t\bar{t}+\geq 1b$	3270 ± 510	1300 ± 1100 7300 ± 1300	23 ± 23 1100 ± 240
$t\bar{t} \neq 10$ $t\bar{t}V$	3270 ± 310 229 ± 41	154 ± 30	1100 ± 240 30.8 ± 6.9
$t\bar{t}V$	140 ± 18	134 ± 30 262 ± 39	50.0 ± 0.3 71 ± 14
W+jets	140 ± 18 1360 ± 630	202 ± 39 200 ± 100	11 ± 14 15.4 ± 8.2
Z + jets	410 ± 200	63 ± 32	5.1 ± 4.0
Single top	410 ± 200 1510 ± 560	360 ± 160	3.1 ± 4.0 34 ± 20
Diboson	1310 ± 300 93 ± 47	300 ± 100 18.5 ± 9.6	34 ± 20 2.1 ± 1.2
Multijet	93 ± 47 1920 ± 820	18.5 ± 9.0 780 ± 360	2.1 ± 1.2 43 ± 29
Total background	1920 ± 820 37100 ± 9600	13400 ± 360 13400 ± 2600	43 ± 29 1360 ± 290
<u>_</u>			
Data	35886	14877	1335

Table 4. $tqH(b\bar{b})$ search: predicted and observed yields in each of the analysis regions considered. The prediction is shown before the fit to data. Also shown are the signal expectations for $t\bar{t} \rightarrow WbHc$ and $t\bar{t} \rightarrow WbHu$ assuming $\mathscr{B}(t \rightarrow Hc) = 1\%$ and $\mathscr{B}(t \rightarrow Hu) = 1\%$ respectively. The quoted uncertainties are the sum in quadrature of statistical and systematic uncertainties of the yields, excluding the normalisation uncertainty of the $t\bar{t}+ \geq 1b$ background, which is determined via a likelihood fit to data.

$\begin{array}{c c c c c c c c c c c c c c c c c c c $				
$\begin{array}{c c c c c c c c c c c c c c c c c c c $		4j, 2b	4j, 3b	4j, 4b
$\begin{array}{c c c c c c c c c c c c c c c c c c c $	$t\bar{t} \rightarrow WbHc$	$^{7}bHc -30 \pm 470 -20 \pm 300$		-0.4 ± 5.9
$\begin{array}{c c c c c c c c c c c c c c c c c c c $	$t\bar{t}$ +light-jets	82900 ± 4200	4900 ± 500	16 ± 12
$\begin{array}{c c c c c c c c c c c c c c c c c c c $	$t\bar{t}+\geq 1c$	11400 ± 4800	1360 ± 550	5.9 ± 4.2
$\begin{array}{c ccccccccccccccccccccccccccccccccccc$	$t\bar{t}+\geq 1b$	4270 ± 590	3400 ± 350	110 ± 17
$\begin{array}{c cccccc} W+{\rm jets} & 4800 \pm 1800 & 260 \pm 100 & 2.9 \pm 1.3 \\ Z+{\rm jets} & 1870 \pm 730 & 102 \pm 41 & 1.9 \pm 1.0 \\ {\rm Single-top} & 6360 \pm 980 & 393 \pm 96 & 7.6 \pm 5.2 \\ {\rm Diboson} & 242 \pm 84 & 16.3 \pm 5.7 & 0.50 \pm 0.22 \\ {\rm Multijet} & 9000 \pm 3500 & 820 \pm 240 & 29 \pm 16 \\ {\rm Total} & 121100 \pm 2200 & 11290 \pm 280 & 181 \pm 23 \\ {\rm Data} & 120572 & 11275 & 176 \\ \hline \\ $	$t\bar{t}V$	174 ± 28	35.0 ± 5.9	2.69 ± 0.55
$\begin{array}{c c c c c c c c c c c c c c c c c c c $	$t\bar{t}H$	62.6 ± 7.8	47.3 ± 6.3	4.68 ± 0.69
$\begin{array}{llllllllllllllllllllllllllllllllllll$	W+jets	4800 ± 1800	260 ± 100	2.9 ± 1.3
$\begin{array}{c c c c c c c c c c c c c c c c c c c $	Z+jets	1870 ± 730	102 ± 41	1.9 ± 1.0
$\begin{array}{c c c c c c c c c c c c c c c c c c c $	Single-top	6360 ± 980	393 ± 96	7.6 ± 5.2
$\begin{array}{c c c c c c c c c c c c c c c c c c c $	Diboson	242 ± 84	16.3 ± 5.7	0.50 ± 0.22
$\begin{array}{c c c c c c c c c c c c c c c c c c c $	Multijet	9000 ± 3500	820 ± 240	29 ± 16
$\begin{array}{c c c c c c c c c c c c c c c c c c c $	Total	121100 ± 2200	11290 ± 280	181 ± 23
$\begin{array}{c ccccccccccccccccccccccccccccccccccc$	Data	120572	11275	176
$\begin{array}{c ccccccccccccccccccccccccccccccccccc$				
$\begin{array}{c cccc} t\bar{t} + \mathrm{light-jets} & 3800 \pm 3100 & 3480 \pm 460 & 15.8 \pm 9.5 \\ t\bar{t} + \geq 1c & 8300 \pm 3400 & 2000 \pm 760 & 39 \pm 18 \\ t\bar{t} + \geq 1b & 3410 \pm 470 & 4900 \pm 460 & 356 \pm 29 \\ t\bar{t}V & 168 \pm 26 & 65 \pm 10 & 8.2 \pm 1.4 \\ t\bar{t}H & 81.1 \pm 8.9 & 99 \pm 12 & 16.6 \pm 2.3 \\ W + \mathrm{jets} & 2080 \pm 820 & 169 \pm 68 & 6.0 \pm 2.8 \\ Z + \mathrm{jets} & 700 \pm 270 & 74 \pm 30 & 5.6 \pm 3.2 \\ \mathrm{Single-top} & 2560 \pm 590 & 322 \pm 90 & 13.3 \pm 5.8 \\ \mathrm{Diboson} & 111 \pm 48 & 12.5 \pm 5.4 & 0.76 \pm 0.39 \\ \mathrm{Multijet} & 3380 \pm 950 & 560 \pm 230 & 3.6 \pm 4.8 \\ \mathrm{Total} & 58800 \pm 1400 & 11690 \pm 360 & 465 \pm 29 \\ \mathrm{Data} & 58557 & 11707 & 466 \\ \hline t\bar{t} \rightarrow WbHc & -10 \pm 180 & -10 \pm 160 & -1 \pm 14 \\ t\bar{t} + \mathrm{light-jets} & 20100 \pm 2500 & 2560 \pm 490 & 21 \pm 23 \\ t\bar{t} + \geq 1c & 7800 \pm 3300 & 3000 \pm 1100 & 59 \pm 25 \\ t\bar{t} + \geq 1b & 3390 \pm 480 & 7510 \pm 760 & 1106 \pm 83 \\ t\bar{t}H & 134 \pm 15 & 240 \pm 30 & 61.6 \pm 8.8 \\ W + \mathrm{jets} & 1200 \pm 470 & 183 \pm 75 & 12.5 \pm 5.7 \\ Z + \mathrm{jets} & 350 \pm 150 & 56 \pm 24 & 3.5 \pm 2.2 \\ \mathrm{Single-top} & 1220 \pm 400 & 310 \pm 120 & 27 \pm 14 \\ \mathrm{Diboson} & 82 \pm 40 & 16.7 \pm 8.2 & 1.70 \pm 0.90 \\ \mathrm{Multijet} & 1540 \pm 530 & 860 \pm 340 & 37 \pm 26 \\ \overline{\mathrm{Total}} & 36000 \pm 1300 & 1480 \pm 500 & 1360 \pm 72 \\ \end{array}$			0,	
$\begin{array}{c c c c c c c c c c c c c c c c c c c $				
$\begin{array}{c c c c c c c c c c c c c c c c c c c $	0.			
$\begin{array}{c c c c c c c c c c c c c c c c c c c $		8300 ± 3400		
$\begin{array}{c c c c c c c c c c c c c c c c c c c $		3410 ± 470	4900 ± 460	356 ± 29
$\begin{array}{c c c c c c c c c c c c c c c c c c c $	$t\bar{t}V$	168 ± 26	65 ± 10	8.2 ± 1.4
$\begin{array}{c c c c c c c c c c c c c c c c c c c $	$t\bar{t}H$	81.1 ± 8.9	99 ± 12	16.6 ± 2.3
$\begin{array}{c c c c c c c c c c c c c c c c c c c $	W+jets	2080 ± 820	169 ± 68	6.0 ± 2.8
$\begin{array}{c c c c c c c c c c c c c c c c c c c $	Z+jets	700 ± 270	74 ± 30	5.6 ± 3.2
$\begin{array}{c c c c c c c c c c c c c c c c c c c $	Single-top	2560 ± 590	322 ± 90	13.3 ± 5.8
$\begin{array}{c c c c c c c c c c c c c c c c c c c $	Diboson	111 ± 48	12.5 ± 5.4	0.76 ± 0.39
$\begin{array}{c c c c c c c c c c c c c c c c c c c $	Multijet	3380 ± 950	560 ± 230	3.6 ± 4.8
$\begin{array}{c c c c c c c c c c c c c c c c c c c $	Total	58800 ± 1400	11690 ± 360	465 ± 29
$\begin{array}{c ccccc} t\bar{t} \rightarrow WbHc & -10 \pm 180 & -10 \pm 160 & -1 \pm 14 \\ t\bar{t} + \text{light-jets} & 20100 \pm 2500 & 2560 \pm 490 & 21 \pm 23 \\ t\bar{t} + \geq 1c & 7800 \pm 3300 & 3000 \pm 1100 & 59 \pm 25 \\ t\bar{t} + \geq 1b & 3390 \pm 480 & 7510 \pm 760 & 1106 \pm 83 \\ t\bar{t}V & 213 \pm 34 & 145 \pm 24 & 27.0 \pm 4.8 \\ t\bar{t}H & 134 \pm 15 & 240 \pm 30 & 61.6 \pm 8.8 \\ W + \text{jets} & 1200 \pm 470 & 183 \pm 75 & 12.5 \pm 5.7 \\ Z + \text{jets} & 350 \pm 150 & 56 \pm 24 & 3.5 \pm 2.2 \\ \text{Single-top} & 1220 \pm 400 & 310 \pm 120 & 27 \pm 14 \\ \text{Diboson} & 82 \pm 40 & 16.7 \pm 8.2 & 1.70 \pm 0.90 \\ \text{Multijet} & 1540 \pm 530 & 860 \pm 340 & 37 \pm 26 \\ \hline \text{Total} & 36000 \pm 1300 & 14880 \pm 500 & 1360 \pm 72 \\ \end{array}$	Data	58557	11707	466
$\begin{array}{c ccccc} t\bar{t} \rightarrow WbHc & -10 \pm 180 & -10 \pm 160 & -1 \pm 14 \\ t\bar{t} + \text{light-jets} & 20100 \pm 2500 & 2560 \pm 490 & 21 \pm 23 \\ t\bar{t} + \geq 1c & 7800 \pm 3300 & 3000 \pm 1100 & 59 \pm 25 \\ t\bar{t} + \geq 1b & 3390 \pm 480 & 7510 \pm 760 & 1106 \pm 83 \\ t\bar{t}V & 213 \pm 34 & 145 \pm 24 & 27.0 \pm 4.8 \\ t\bar{t}H & 134 \pm 15 & 240 \pm 30 & 61.6 \pm 8.8 \\ W + \text{jets} & 1200 \pm 470 & 183 \pm 75 & 12.5 \pm 5.7 \\ Z + \text{jets} & 350 \pm 150 & 56 \pm 24 & 3.5 \pm 2.2 \\ \text{Single-top} & 1220 \pm 400 & 310 \pm 120 & 27 \pm 14 \\ \text{Diboson} & 82 \pm 40 & 16.7 \pm 8.2 & 1.70 \pm 0.90 \\ \text{Multijet} & 1540 \pm 530 & 860 \pm 340 & 37 \pm 26 \\ \hline \text{Total} & 36000 \pm 1300 & 14880 \pm 500 & 1360 \pm 72 \\ \end{array}$		2 01 01	N 61 01	20121
$\begin{array}{c ccccc} t\bar{t} + \text{light-jets} & 20100 \pm 2500 & 2560 \pm 490 & 21 \pm 23 \\ t\bar{t} + \geq 1c & 7800 \pm 3300 & 3000 \pm 1100 & 59 \pm 25 \\ t\bar{t} + \geq 1b & 3390 \pm 480 & 7510 \pm 760 & 1106 \pm 83 \\ t\bar{t}V & 213 \pm 34 & 145 \pm 24 & 27.0 \pm 4.8 \\ t\bar{t}H & 134 \pm 15 & 240 \pm 30 & 61.6 \pm 8.8 \\ W + \text{jets} & 1200 \pm 470 & 183 \pm 75 & 12.5 \pm 5.7 \\ Z + \text{jets} & 350 \pm 150 & 56 \pm 24 & 3.5 \pm 2.2 \\ \text{Single-top} & 1220 \pm 400 & 310 \pm 120 & 27 \pm 14 \\ \text{Diboson} & 82 \pm 40 & 16.7 \pm 8.2 & 1.70 \pm 0.90 \\ \text{Multijet} & 1540 \pm 530 & 860 \pm 340 & 37 \pm 26 \\ \hline \text{Total} & 36000 \pm 1300 & 14880 \pm 500 & 1360 \pm 72 \\ \end{array}$				
$ \begin{array}{rrrrrrrrrrrrrrrrrrrrrrrrrrrrrrrrrrrr$				
$ \begin{array}{ccccccc} t\bar{t}+\geq 1b & 3390\pm 480 & 7510\pm 760 & 1106\pm 83\\ t\bar{t}V & 213\pm 34 & 145\pm 24 & 27.0\pm 4.8\\ t\bar{t}H & 134\pm 15 & 240\pm 30 & 61.6\pm 8.8\\ W+{\rm jets} & 1200\pm 470 & 183\pm 75 & 12.5\pm 5.7\\ Z+{\rm jets} & 350\pm 150 & 56\pm 24 & 3.5\pm 2.2\\ {\rm Single-top} & 1220\pm 400 & 310\pm 120 & 27\pm 14\\ {\rm Diboson} & 82\pm 40 & 16.7\pm 8.2 & 1.70\pm 0.90\\ {\rm Multijet} & 1540\pm 530 & 860\pm 340 & 37\pm 26\\ \hline {\rm Total} & 36000\pm 1300 & 14880\pm 500 & 1360\pm 72\\ \end{array} $				
$ \begin{array}{cccccc} t\bar{t}V & 213\pm 34 & 145\pm 24 & 27.0\pm 4.8 \\ t\bar{t}H & 134\pm 15 & 240\pm 30 & 61.6\pm 8.8 \\ W+{\rm jets} & 1200\pm 470 & 183\pm 75 & 12.5\pm 5.7 \\ Z+{\rm jets} & 350\pm 150 & 56\pm 24 & 3.5\pm 2.2 \\ {\rm Single-top} & 1220\pm 400 & 310\pm 120 & 27\pm 14 \\ {\rm Diboson} & 82\pm 40 & 16.7\pm 8.2 & 1.70\pm 0.90 \\ {\rm Multijet} & 1540\pm 530 & 860\pm 340 & 37\pm 26 \\ \hline {\rm Total} & 36000\pm 1300 & 14880\pm 500 & 1360\pm 72 \\ \end{array} $	_			
$ \begin{array}{ccccc} t\bar{t}H & 134\pm15 & 240\pm30 & 61.6\pm8.8 \\ W+{\rm jets} & 1200\pm470 & 183\pm75 & 12.5\pm5.7 \\ Z+{\rm jets} & 350\pm150 & 56\pm24 & 3.5\pm2.2 \\ {\rm Single-top} & 1220\pm400 & 310\pm120 & 27\pm14 \\ {\rm Diboson} & 82\pm40 & 16.7\pm8.2 & 1.70\pm0.90 \\ {\rm Multijet} & 1540\pm530 & 860\pm340 & 37\pm26 \\ \hline {\rm Total} & 36000\pm1300 & 14880\pm500 & 1360\pm72 \\ \end{array} $	_			
$W+$ jets 1200 ± 470 183 ± 75 12.5 ± 5.7 $Z+$ jets 350 ± 150 56 ± 24 3.5 ± 2.2 Single-top 1220 ± 400 310 ± 120 27 ± 14 Diboson 82 ± 40 16.7 ± 8.2 1.70 ± 0.90 Multijet 1540 ± 530 860 ± 340 37 ± 26 Total 36000 ± 1300 14880 ± 500 1360 ± 72				
Z+jets 350 ± 150 56 ± 24 3.5 ± 2.2 Single-top 1220 ± 400 310 ± 120 27 ± 14 Diboson 82 ± 40 16.7 ± 8.2 1.70 ± 0.90 Multijet 1540 ± 530 860 ± 340 37 ± 26 Total 36000 ± 1300 14880 ± 500 1360 ± 72				
Single-top 1220 ± 400 310 ± 120 27 ± 14 Diboson 82 ± 40 16.7 ± 8.2 1.70 ± 0.90 Multijet 1540 ± 530 860 ± 340 37 ± 26 Total 36000 ± 1300 14880 ± 500 1360 ± 72	-			
Diboson 82 ± 40 16.7 ± 8.2 1.70 ± 0.90 Multijet 1540 ± 530 860 ± 340 37 ± 26 Total 36000 ± 1300 14880 ± 500 1360 ± 72	0			
Multijet 1540 ± 530 860 ± 340 37 ± 26 Total 36000 ± 1300 14880 ± 500 1360 ± 72				
Total 36000 ± 1300 14880 ± 500 1360 ± 72				1.70 ± 0.90
	0			
Data 35886 14877 1335	Total	36000 ± 1300	14880 ± 500	1360 ± 72
	Data	35886	14877	1335

Table 5. $tqH(b\bar{b})$ search: predicted and observed yields in each of the analysis regions considered. The background prediction is shown after the fit to data under the signal-plus-background hypothesis (assuming $t\bar{t} \rightarrow WbHc$ as signal). The quoted uncertainties are the sum in quadrature of statistical and systematic uncertainties of the yields, computed taking into account correlations among nuisance parameters and among processes.

	4j, 2b		4j, 4b
$t\bar{t} \rightarrow WbHu$	40 ± 550	20 ± 320	0.4 ± 5.3
$t\bar{t}$ +light-jets	82700 ± 4400	4860 ± 530	15 ± 12
$t\bar{t}+\geq 1c$	11500 ± 5100	1400 ± 580	5.8 ± 4.2
$t\bar{t}+\geq 1b$	4260 ± 590	3400 ± 350	110 ± 17
$t\bar{t}V$	173 ± 28	34.8 ± 5.8	2.68 ± 0.54
$t\bar{t}H$	62.4 ± 7.7	47.1 ± 6.2	4.66 ± 0.68
W+jets	4800 ± 1900	260 ± 100	2.9 ± 1.4
Z+jets	1880 ± 740	103 ± 42	1.9 ± 1.0
Single-top	6380 ± 990	392 ± 96	7.5 ± 5.2
Diboson	243 ± 85	16.3 ± 5.7	0.50 ± 0.22
Multijet	9000 ± 3500	810 ± 240	29 ± 16
Total	121000 ± 2300	11290 ± 290	181 ± 23
Data	120572	11275	176
	5j, 2b	5j, 3b	$5j, \ge 4b$
$t\bar{t} \rightarrow WbHu$	20 ± 330	20 ± 270	0.4 ± 6.6
$t\bar{t}$ +light-jets	37800 ± 3400	3450 ± 500	15.8 ± 9.7
$t\bar{t}+\geq 1c$	8400 ± 3700	2000 ± 800	39 ± 19
$t\bar{t}+\geq 1b$	3400 ± 470	4920 ± 460	356 ± 29
$t\bar{t}V$	168 ± 26	65 ± 10	8.2 ± 1.4
$t\bar{t}H$	81.0 ± 8.9	99 ± 12	16.6 ± 2.3
W+jets	2100 ± 840	169 ± 69	6.0 ± 2.8
Z+jets	710 ± 280	74 ± 30	5.5 ± 3.2
Single-top	2570 ± 600	320 ± 90	13.4 ± 5.8
Diboson	112 ± 48	12.5 ± 5.5	0.77 ± 0.39
Multijet	3430 ± 990	560 ± 230	3.6 ± 4.8
Total	58800 ± 1500	11690 ± 380	465 ± 29
Data	58557	11707	466
_	$\geq 6j, 2b$	≥6j, 3b	$\geq 6j, \geq 4b$
$t\bar{t} \rightarrow WbHu$	10 ± 190	10 ± 160	1 ± 10
$t\bar{t}$ +light-jets	20000 ± 2700	2530 ± 520	20 ± 24
$t\bar{t}+\geq 1c$	7900 ± 3600	3000 ± 1200	58 ± 26
$t\bar{t}+\geq 1b$	3390 ± 480	7520 ± 760	1106 ± 83
$t\bar{t}V$	010 1 04	147 ± 24	27.0 ± 4.8
$t\bar{t}H$	213 ± 34		
	135 ± 16	241 ± 30	61.9 ± 9.0
W+jets	$\begin{array}{c} 135\pm16\\ 1210\pm480 \end{array}$	$\begin{array}{c} 241 \pm 30 \\ 184 \pm 76 \end{array}$	61.9 ± 9.0 12.6 ± 5.8
W+jets Z+jets	135 ± 16	241 ± 30	61.9 ± 9.0
-	$\begin{array}{c} 135\pm16\\ 1210\pm480 \end{array}$	$\begin{array}{c} 241 \pm 30 \\ 184 \pm 76 \end{array}$	61.9 ± 9.0 12.6 ± 5.8
Z+jets	135 ± 16 1210 ± 480 360 ± 150	$241 \pm 30 \\ 184 \pm 76 \\ 57 \pm 24 \\ 320 \pm 120 \\ 16.8 \pm 8.3$	$\begin{array}{c} 61.9 \pm 9.0 \\ 12.6 \pm 5.8 \\ 3.6 \pm 2.2 \\ 27 \pm 14 \\ 1.71 \pm 0.91 \end{array}$
Z+jets Single-top	135 ± 16 1210 ± 480 360 ± 150 1240 ± 400	241 ± 30 184 ± 76 57 ± 24 320 ± 120	$\begin{array}{c} 61.9 \pm 9.0 \\ 12.6 \pm 5.8 \\ 3.6 \pm 2.2 \\ 27 \pm 14 \end{array}$
Z+jets Single-top Diboson	135 ± 16 1210 ± 480 360 ± 150 1240 ± 400 83 ± 40	$241 \pm 30 \\ 184 \pm 76 \\ 57 \pm 24 \\ 320 \pm 120 \\ 16.8 \pm 8.3$	$\begin{array}{c} 61.9 \pm 9.0 \\ 12.6 \pm 5.8 \\ 3.6 \pm 2.2 \\ 27 \pm 14 \\ 1.71 \pm 0.91 \end{array}$

Table 6. $tqH(b\bar{b})$ search: predicted and observed yields in each of the analysis regions considered. The background prediction is shown after the fit to data under the signal-plus-background hypothesis (assuming $t\bar{t} \rightarrow WbHu$ as signal). The quoted uncertainties are the sum in quadrature of statistical and systematic uncertainties of the yields, computed taking into account correlations among nuisance parameters and among processes.

B Pre-fit and post-fit event yields in the $tqH(\tau\tau)$ search

Table 7 presents the observed and predicted yields in each of the analysis regions for the $tqH(\tau\tau)$ search before the fit to data. Tables 8 and 9 present the observed and predicted yields in each of the analysis regions after the fit to the data under the signal-plusbackground hypothesis, assuming $t\bar{t} \to WbHc$ and $t\bar{t} \to WbHu$ as signal, respectively.

	$\tau_{\rm lep} \tau_{\rm had}, 3 { m j}$	$\tau_{\rm lep} \tau_{\rm had}, \geq 4j$	$ au_{ m had} au_{ m had}, 3{ m j}$	$\tau_{\rm had} \tau_{\rm had}, \geq 4j$
$t\bar{t} \rightarrow WbHc$	89 ± 14	226 ± 43	46 ± 14	122 ± 32
$t\bar{t} \rightarrow WbHu$	100 ± 17	237 ± 47	32 ± 10	114 ± 28
Fake τ_{had}	2828 ± 78	3200 ± 100	710 ± 110	500 ± 62
Top (real τ_{had})	3840 ± 720	3160 ± 890	113 ± 72	117 ± 35
$Z \to \tau \tau$	420 ± 140	320 ± 120	283 ± 99	267 ± 96
Other	168 ± 56	103 ± 33	8.9 ± 2.5	11.2 ± 2.5
Total background	7260 ± 730	6770 ± 880	1120 ± 120	900 ± 120
Data	7259	6768	1119	894

Table 7. $tqH(\tau\tau)$ search: predicted and observed yields in each of the analysis regions considered. The prediction is shown before the fit to data. Also shown are the signal expectations for $t\bar{t} \to WbHc$ and $t\bar{t} \to WbHu$ assuming $\mathscr{B}(t \to Hc) = 1\%$ and $\mathscr{B}(t \to Hu) = 1\%$ respectively. The contributions with real τ_{had} candidates from $t\bar{t}$, $t\bar{t}V$, $t\bar{t}H$, and single-top-quark backgrounds are combined into a single background source referred to as "Top (real τ_{had})", whereas the small contributions from $Z \to \ell^+ \ell^-$ ($\ell = e, \mu$) and diboson backgrounds are combined into "Other". The quoted uncertainties are the sum in quadrature of statistical and systematic uncertainties of the yields, excluding the normalisation uncertainty of the fake τ_{had} background, which is determined via a likelihood fit to data.

	$\tau_{\rm lep} \tau_{\rm had}, 3 { m j}$	$\tau_{\rm lep} \tau_{\rm had}, \geq 4j$	$\tau_{\rm had} \tau_{\rm had}, 3$ j	$\tau_{\rm had} \tau_{\rm had}, \geq 4j$
17 . 11/1 11				
$tt \rightarrow WbHc$	-4.2 ± 8.2	-11 ± 21	-2.4 ± 4.3	-10 ± 11
Fake τ_{had}	2290 ± 680	2640 ± 880	640 ± 110	440 ± 100
Top (real τ_{had})	4300 ± 670	3660 ± 860	147 ± 84	139 ± 35
$Z \to \tau \tau$	500 ± 100	359 ± 90	320 ± 79	306 ± 76
Other	178 ± 45	112 ± 28	9.6 ± 2.6	12.5 ± 2.6
Total	7230 ± 160	6760 ± 170	1117 ± 65	893 ± 45
Data	7259	6768	1119	894

Table 8. $tqH(\tau\tau)$ search: predicted and observed yields in each of the analysis regions considered. The background prediction is shown after the fit to data under the signal-plus-background hypothesis (assuming $t\bar{t} \to WbHc$ as signal). The contributions with real τ_{had} candidates from $t\bar{t}, t\bar{t}V, t\bar{t}H$, and single-top-quark backgrounds are combined into a single background source referred to as "Top (real τ_{had})", whereas the small contributions from $Z \to \ell^+ \ell^-$ ($\ell = e, \mu$) and diboson backgrounds are combined into "Other". The quoted uncertainties are the sum in quadrature of statistical and systematic uncertainties of the yields, computed taking into account correlations among nuisance parameters and among processes.

	$\tau_{\rm lep} \tau_{\rm had}, 3 { m j}$	$\tau_{\rm lep} \tau_{\rm had}, \geq 4j$	$\tau_{\rm had} \tau_{\rm had}, 3 { m j}$	$\tau_{\rm had} \tau_{\rm had}, \geq 4j$
$t\bar{t} \rightarrow WbHu$	-5.7 ± 8.6	-14 ± 21	$-2,0\pm2.8$	-7.1 ± 9.8
Fake τ_{had}	2270 ± 680	2620 ± 880	640 ± 110	440 ± 100
Top (real $\tau_{\rm had}$)	4320 ± 660	3680 ± 860	148 ± 84	140 ± 35
$Z \to \tau \tau$	470 ± 100	359 ± 89	321 ± 79	308 ± 77
Other	177 ± 44	111 ± 27	9.7 ± 2.6	12.5 ± 2.6
Total	7230 ± 160	6760 ± 160	1118 ± 66	892 ± 45
Data	7259	6768	1119	894

Table 9. $tqH(\tau\tau)$ search: predicted and observed yields in each of the analysis regions considered. The background prediction is shown after the fit to data under the signal-plus-background hypothesis (assuming $t\bar{t} \to WbHu$ as signal). The contributions with real τ_{had} candidates from $t\bar{t}, t\bar{t}V, t\bar{t}H$, and single-top-quark backgrounds are combined into a single background source referred to as "Top (real τ_{had})", whereas the small contributions from $Z \to \ell^+ \ell^-$ ($\ell = e, \mu$) and diboson backgrounds are combined into "Other". The quoted uncertainties are the sum in quadrature of statistical and systematic uncertainties of the yields, computed taking into account correlations among nuisance parameters and among processes.

Open Access. This article is distributed under the terms of the Creative Commons Attribution License (CC-BY 4.0), which permits any use, distribution and reproduction in any medium, provided the original author(s) and source are credited.

References

- ATLAS collaboration, Observation of a new particle in the search for the standard model Higgs boson with the ATLAS detector at the LHC, Phys. Lett. B 716 (2012) 1 [arXiv:1207.7214] [INSPIRE].
- [2] CMS collaboration, Observation of a new boson at a mass of 125 GeV with the CMS experiment at the LHC, Phys. Lett. B 716 (2012) 30 [arXiv:1207.7235] [INSPIRE].
- [3] ATLAS and CMS collaborations, Combined Measurement of the Higgs boson mass in pp collisions at √s = 7 and 8 TeV with the ATLAS and CMS experiments, Phys. Rev. Lett. 114 (2015) 191803 [arXiv:1503.07589] [INSPIRE].
- [4] TOP QUARK WORKING GROUP collaboration, Working Group Report: Top Quark, in the proceedings of the 2013 Community Summer Study on the Future of U.S. Particle Physics: Snowmass on the Mississippi (CSS2013), July 29-August 6, Minneapolis, U.S.A. (2013), arXiv:1311.2028 [INSPIRE].
- [5] S.L. Glashow, J. Iliopoulos and L. Maiani, Weak interactions with lepton-hadron symmetry, Phys. Rev. D 2 (1970) 1285 [INSPIRE].
- [6] G. Eilam, J.L. Hewett and A. Soni, Rare decays of the top quark in the standard and two Higgs doublet models, Phys. Rev. D 44 (1991) 1473 [Erratum ibid. D 59 (1999) 039901]
 [INSPIRE].
- [7] B. Mele, S. Petrarca and A. Soddu, A new evaluation of the t → cH decay width in the standard model, Phys. Lett. B 435 (1998) 401 [hep-ph/9805498] [INSPIRE].
- [8] J.A. Aguilar-Saavedra, Top flavor-changing neutral interactions: theoretical expectations and experimental detection, Acta Phys. Polon. B 35 (2004) 2695 [hep-ph/0409342]
 [INSPIRE].

- C. Zhang and F. Maltoni, Top-quark decay into Higgs boson and a light quark at next-to-leading order in QCD, Phys. Rev. D 88 (2013) 054005 [arXiv:1305.7386]
 [INSPIRE].
- [10] J.A. Aguilar-Saavedra, Effects of mixing with quark singlets, Phys. Rev. D 67 (2003)
 035003 [Erratum ibid. D 69 (2004) 099901] [hep-ph/0210112] [INSPIRE].
- S. Bejar, J. Guasch and J. Solà, Loop induced flavor changing neutral decays of the top quark in a general two Higgs doublet model, Nucl. Phys. B 600 (2001) 21 [hep-ph/0011091]
 [INSPIRE].
- [12] J. Guasch and J. Solà, FCNC top quark decays: a door to SUSY physics in high luminosity colliders?, Nucl. Phys. B 562 (1999) 3 [hep-ph/9906268] [INSPIRE].
- [13] J.J. Cao et al., SUSY-induced FCNC top-quark processes at the Large Hadron Collider, Phys. Rev. D 75 (2007) 075021 [hep-ph/0702264] [INSPIRE].
- [14] J. Cao et al., SUSY induced top quark FCNC decay $t \rightarrow ch$ after Run I of LHC, Eur. Phys. J. C 74 (2014) 3058 [arXiv:1404.1241] [INSPIRE].
- [15] G. Eilam et al., Top quark rare decay $t \rightarrow ch$ in *R*-parity violating SUSY, Phys. Lett. **B** 510 (2001) 227 [hep-ph/0102037] [INSPIRE].
- [16] A. Azatov, G. Panico, G. Perez and Y. Soreq, On the flavor structure of natural composite Higgs models & top flavor violation, JHEP 12 (2014) 082 [arXiv:1408.4525] [INSPIRE].
- [17] A. Azatov, M. Toharia and L. Zhu, Higgs mediated FCNC's in warped extra dimensions, Phys. Rev. D 80 (2009) 035016 [arXiv:0906.1990] [INSPIRE].
- [18] T.P. Cheng and M. Sher, Mass matrix ansatz and flavor nonconservation in models with multiple Higgs doublets, Phys. Rev. D 35 (1987) 3484 [INSPIRE].
- [19] I. Baum, G. Eilam and S. Bar-Shalom, Scalar flavor changing neutral currents and rare top quark decays in a two Higgs doublet model 'for the top quark', Phys. Rev. D 77 (2008) 113008 [arXiv:0802.2622] [INSPIRE].
- [20] K.-F. Chen, W.-S. Hou, C. Kao and M. Kohda, When the Higgs meets the top: search for $t \rightarrow ch^0$ at the LHC, Phys. Lett. **B** 725 (2013) 378 [arXiv:1304.8037] [INSPIRE].
- [21] C.-W. Chiang, H. Fukuda, M. Takeuchi and T.T. Yanagida, *Flavor-changing neutral-current decays in top-specific variant axion model*, *JHEP* **11** (2015) 057 [arXiv:1507.04354] [INSPIRE].
- [22] A. Crivellin, J. Heeck and P. Stoffer, A perturbed lepton-specific two-Higgs-doublet model facing experimental hints for physics beyond the Standard Model, Phys. Rev. Lett. 116 (2016) 081801 [arXiv:1507.07567] [INSPIRE].
- [23] F.J. Botella, G.C. Branco, M. Nebot and M.N. Rebelo, Flavour changing Higgs couplings in a class of two Higgs doublet models, Eur. Phys. J. C 76 (2016) 161 [arXiv:1508.05101]
 [INSPIRE].
- [24] S. Gori, C. Grojean, A. Juste and A. Paul, *Heavy Higgs searches: flavour matters*, *JHEP* 01 (2018) 108 [arXiv:1710.03752] [INSPIRE].
- [25] C.-W. Chiang, H. Fukuda, M. Takeuchi and T.T. Yanagida, Current Status of Top-Specific Variant Axion Model, Phys. Rev. D 97 (2018) 035015 [arXiv:1711.02993] [INSPIRE].
- [26] ATLAS collaboration, Search for top quark decays $t \to qH$ with $H \to \gamma\gamma$ using the ATLAS detector, JHEP 06 (2014) 008 [arXiv:1403.6293] [INSPIRE].

- [27] ATLAS collaboration, Search for flavour-changing neutral current top quark decays $t \to Hq$ in pp collisions at $\sqrt{s} = 8$ TeV with the ATLAS detector, JHEP **12** (2015) 061 [arXiv:1509.06047] [INSPIRE].
- [28] CMS collaboration, Search for top quark decays via Higgs-boson-mediated flavor-changing neutral currents in pp collisions at $\sqrt{s} = 8 \text{ TeV}$, JHEP **02** (2017) 079 [arXiv:1610.04857] [INSPIRE].
- [29] ATLAS collaboration, Search for top quark decays $t \to qH$, with $H \to \gamma\gamma$, in $\sqrt{s} = 13$ TeV pp collisions using the ATLAS detector, JHEP 10 (2017) 129 [arXiv:1707.01404] [INSPIRE].
- [30] ATLAS collaboration, Search for flavor-changing neutral currents in top quark decays $t \rightarrow Hc$ and $t \rightarrow Hu$ in multilepton final states in proton-proton collisions at $\sqrt{s} = 13$ TeV with the ATLAS detector, Phys. Rev. D 98 (2018) 032002 [arXiv:1805.03483] [INSPIRE].
- [31] CMS collaboration, Search for the flavor-changing neutral current interactions of the top quark and the Higgs boson which decays into a pair of b quarks at $\sqrt{s} = 13$ TeV, JHEP 06 (2018) 102 [arXiv:1712.02399] [INSPIRE].
- [32] ATLAS and CMS collaborations, Measurements of the Higgs boson production and decay rates and constraints on its couplings from a combined ATLAS and CMS analysis of the LHC pp collision data at $\sqrt{s} = 7$ and 8 TeV, JHEP **08** (2016) 045 [arXiv:1606.02266] [INSPIRE].
- [33] CMS collaboration, Combined measurements of Higgs boson couplings in proton-proton collisions at $\sqrt{s} = 13 \text{ TeV}$, submitted to Eur. Phys. J. (2018), arXiv:1809.10733 [INSPIRE].
- [34] A. Greljo, J.F. Kamenik and J. Kopp, Disentangling flavor violation in the top-Higgs sector at the LHC, JHEP 07 (2014) 046 [arXiv:1404.1278] [INSPIRE].
- [35] ATLAS collaboration, The ATLAS experiment at the CERN Large Hadron Collider, 2008 JINST **3** S08003 [INSPIRE].
- [36] ATLAS collaboration, ATLAS insertable B-layer technical design report, ATLAS-TDR-19 (2010).
- [37] ATLAS collaboration, ATLAS insertable B-layer technical design report addendum, ATLAS-TDR-19-ADD-1 (2012).
- [38] ATLAS IBL collaboration, Production and integration of the ATLAS insertable B-layer, 2018 JINST 13 T05008 [arXiv:1803.00844] [INSPIRE].
- [39] ATLAS collaboration, Performance of the ATLAS trigger system in 2015, Eur. Phys. J. C 77 (2017) 317 [arXiv:1611.09661] [INSPIRE].
- [40] ATLAS collaboration, Vertex reconstruction performance of the ATLAS detector at $\sqrt{s} = 13 \ TeV$, ATL-PHYS-PUB-2015-026 (2015).
- [41] ATLAS collaboration, Electron efficiency measurements with the ATLAS detector using the 2015 LHC proton-proton collision data, ATLAS-CONF-2016-024 (2016).
- [42] ATLAS collaboration, Electron and photon energy calibration with the ATLAS detector using 2015–2016 LHC proton-proton collision data, 2019 JINST 14 P03017
 [arXiv:1812.03848] [INSPIRE].
- [43] ATLAS collaboration, Muon reconstruction performance of the ATLAS detector in proton-proton collision data at $\sqrt{s} = 13 \text{ TeV}$, Eur. Phys. J. C 76 (2016) 292 [arXiv:1603.05598] [INSPIRE].

- [44] M. Cacciari, G.P. Salam and G. Soyez, The anti- k_t jet clustering algorithm, JHEP 04 (2008) 063 [arXiv:0802.1189] [INSPIRE].
- [45] M. Cacciari and G.P. Salam, Dispelling the N^3 myth for the k_t jet-finder, Phys. Lett. B 641 (2006) 57 [hep-ph/0512210] [INSPIRE].
- [46] M. Cacciari, G.P. Salam and G. Soyez, FastJet user manual, Eur. Phys. J. C 72 (2012) 1896 [arXiv:1111.6097] [INSPIRE].
- [47] ATLAS collaboration, Topological cell clustering in the ATLAS calorimeters and its performance in LHC Run 1, Eur. Phys. J. C 77 (2017) 490 [arXiv:1603.02934] [INSPIRE].
- [48] ATLAS collaboration, Jet energy scale measurements and their systematic uncertainties in proton-proton collisions at $\sqrt{s} = 13$ TeV with the ATLAS detector, Phys. Rev. **D** 96 (2017) 072002 [arXiv:1703.09665] [INSPIRE].
- [49] M. Cacciari, G.P. Salam and G. Soyez, The catchment area of jets, JHEP 04 (2008) 005 [arXiv:0802.1188] [INSPIRE].
- [50] ATLAS collaboration, Selection of jets produced in 13 TeV proton-proton collisions with the ATLAS detector, ATLAS-CONF-2015-029 (2015).
- [51] ATLAS collaboration, Performance of pile-up mitigation techniques for jets in pp collisions at $\sqrt{s} = 8 \text{ TeV}$ using the ATLAS detector, Eur. Phys. J. C 76 (2016) 581 [arXiv:1510.03823] [INSPIRE].
- [52] ATLAS collaboration, Identification and rejection of pile-up jets at high pseudorapidity with the ATLAS detector, Eur. Phys. J. C 77 (2017) 580 [Erratum ibid. C 77 (2017) 712] [arXiv:1705.02211] [INSPIRE].
- [53] ATLAS collaboration, Performance of b-jet identification in the ATLAS experiment, 2016 JINST 11 P04008 [arXiv:1512.01094] [INSPIRE].
- [54] ATLAS collaboration, Optimisation of the ATLAS b-tagging performance for the 2016 LHC Run, ATL-PHYS-PUB-2016-012 (2016).
- [55] ATLAS collaboration, Reconstruction, energy calibration and identification of hadronically decaying tau leptons in the ATLAS experiment for Run-2 of the LHC, ATL-PHYS-PUB-2015-045 (2015).
- [56] L. Breiman, J. Friedman, R.A. Olshen and C.J. Stone, *Classification and regression trees*, Chapman and Hall, New York U.S.A. (1984).
- [57] J.H. Friedman, Stochastic gradient boosting, Comput. Stat. Data Anal. 38 (2002) 367.
- [58] Y. Freund and R.E. Schapire, A decision-theoretic generalization of on-line learning and an application to boosting, J. Comput. Syst. Sci. 55 (1997) 119.
- [59] ATLAS collaboration, Measurement of the tau lepton reconstruction and identification performance in the ATLAS experiment using pp collisions at $\sqrt{s} = 13$ TeV, ATLAS-CONF-2017-029 (2017).
- [60] ATLAS collaboration, Performance of missing transverse momentum reconstruction with the ATLAS detector using proton-proton collisions at $\sqrt{s} = 13 \text{ TeV}$, Eur. Phys. J. C 78 (2018) 903 [arXiv:1802.08168] [INSPIRE].
- [61] A. Djouadi, J. Kalinowski and M. Spira, HDECAY: a program for Higgs boson decays in the standard model and its supersymmetric extension, Comput. Phys. Commun. 108 (1998) 56 [hep-ph/9704448] [INSPIRE].

- [62] J. Alwall et al., The automated computation of tree-level and next-to-leading order differential cross sections and their matching to parton shower simulations, JHEP 07 (2014) 079 [arXiv:1405.0301] [INSPIRE].
- [63] NNPDF collaboration, Parton distributions for the LHC Run II, JHEP **04** (2015) 040 [arXiv:1410.8849] [INSPIRE].
- [64] T. Sjöstrand, S. Mrenna and P.Z. Skands, A brief introduction to PYTHIA 8.1, Comput. Phys. Commun. 178 (2008) 852 [arXiv:0710.3820] [INSPIRE].
- [65] R.D. Ball et al., Parton distributions with LHC data, Nucl. Phys. B 867 (2013) 244 [arXiv:1207.1303] [INSPIRE].
- [66] ATLAS collaboration, ATLAS Run 1 PYTHIA8 tunes, ATL-PHYS-PUB-2014-021 (2014).
- [67] S. Frixione, P. Nason and G. Ridolfi, A positive-weight next-to-leading-order Monte Carlo for heavy flavour hadroproduction, JHEP 09 (2007) 126 [arXiv:0707.3088] [INSPIRE].
- [68] P. Nason, A new method for combining NLO QCD with shower Monte Carlo algorithms, JHEP 11 (2004) 040 [hep-ph/0409146] [INSPIRE].
- [69] S. Frixione, P. Nason and C. Oleari, Matching NLO QCD computations with Parton Shower simulations: the POWHEG method, JHEP 11 (2007) 070 [arXiv:0709.2092] [INSPIRE].
- S. Alioli, P. Nason, C. Oleari and E. Re, A general framework for implementing NLO calculations in shower Monte Carlo programs: the POWHEG BOX, JHEP 06 (2010) 043
 [arXiv:1002.2581] [INSPIRE].
- [71] M. Czakon and A. Mitov, Top++: a program for the calculation of the top-pair cross-section at hadron colliders, Comput. Phys. Commun. 185 (2014) 2930
 [arXiv:1112.5675] [INSPIRE].
- [72] M. Cacciari, M. Czakon, M. Mangano, A. Mitov and P. Nason, Top-pair production at hadron colliders with next-to-next-to-leading logarithmic soft-gluon resummation, Phys. Lett. B 710 (2012) 612 [arXiv:1111.5869] [INSPIRE].
- [73] P. Bärnreuther, M. Czakon and A. Mitov, Percent level precision physics at the Tevatron: first genuine NNLO QCD corrections to $q\bar{q} \rightarrow t\bar{t} + X$, Phys. Rev. Lett. **109** (2012) 132001 [arXiv:1204.5201] [INSPIRE].
- [74] M. Czakon and A. Mitov, NNLO corrections to top-pair production at hadron colliders: the all-fermionic scattering channels, JHEP 12 (2012) 054 [arXiv:1207.0236] [INSPIRE].
- [75] M. Czakon and A. Mitov, NNLO corrections to top pair production at hadron colliders: the quark-gluon reaction, JHEP 01 (2013) 080 [arXiv:1210.6832] [INSPIRE].
- [76] M. Czakon, P. Fiedler and A. Mitov, Total top-quark pair-production cross section at hadron colliders through $O(\alpha_S^4)$, Phys. Rev. Lett. **110** (2013) 252004 [arXiv:1303.6254] [INSPIRE].
- [77] ATLAS collaboration, Search for the standard model Higgs boson produced in association with top quarks and decaying into a $b\bar{b}$ pair in pp collisions at $\sqrt{s} = 13$ TeV with the ATLAS detector, Phys. Rev. D 97 (2018) 072016 [arXiv:1712.08895] [INSPIRE].
- [78] F. Cascioli et al., NLO matching for ttbb production with massive b-quarks, Phys. Lett. B 734 (2014) 210 [arXiv:1309.5912] [INSPIRE].
- [79] T. Gleisberg et al., Event generation with SHERPA 1.1, JHEP 02 (2009) 007
 [arXiv:0811.4622] [INSPIRE].
- [80] F. Cascioli, P. Maierhofer and S. Pozzorini, Scattering amplitudes with open loops, Phys. Rev. Lett. 108 (2012) 111601 [arXiv:1111.5206] [INSPIRE].

- [81] R. Frederix, E. Re and P. Torrielli, Single-top t-channel hadroproduction in the four-flavour scheme with POWHEG and aMC@NLO, JHEP 09 (2012) 130 [arXiv:1207.5391]
 [INSPIRE].
- [82] H.-L. Lai et al., New parton distributions for collider physics, Phys. Rev. D 82 (2010) 074024 [arXiv:1007.2241] [INSPIRE].
- [83] S. Frixione et al., Single-top production in MC@NLO, JHEP 03 (2006) 092
 [hep-ph/0512250] [INSPIRE].
- [84] T. Sjöstrand, S. Mrenna and P.Z. Skands, PYTHIA 6.4 physics and manual, JHEP 05 (2006) 026 [hep-ph/0603175] [INSPIRE].
- [85] J. Pumplin et al., New generation of parton distributions with uncertainties from global QCD analysis, JHEP 07 (2002) 012 [hep-ph/0201195] [INSPIRE].
- [86] P.M. Nadolsky et al., Implications of CTEQ global analysis for collider observables, Phys. Rev. D 78 (2008) 013004 [arXiv:0802.0007] [INSPIRE].
- [87] P.Z. Skands, Tuning Monte Carlo generators: the Perugia tunes, Phys. Rev. D 82 (2010) 074018 [arXiv:1005.3457] [INSPIRE].
- [88] N. Kidonakis, Next-to-next-to-leading-order collinear and soft gluon corrections for t-channel single top quark production, Phys. Rev. D 83 (2011) 091503 [arXiv:1103.2792] [INSPIRE].
- [89] N. Kidonakis, Two-loop soft anomalous dimensions for single top quark associated production with a W⁻ or H⁻, Phys. Rev. D 82 (2010) 054018 [arXiv:1005.4451]
 [INSPIRE].
- [90] N. Kidonakis, NNLL resummation for s-channel single top quark production, Phys. Rev. D 81 (2010) 054028 [arXiv:1001.5034] [INSPIRE].
- [91] T. Gleisberg and S. Hoeche, Comix, a new matrix element generator, JHEP 12 (2008) 039 [arXiv:0808.3674] [INSPIRE].
- [92] S. Schumann and F. Krauss, A parton shower algorithm based on Catani-Seymour dipole factorisation, JHEP 03 (2008) 038 [arXiv:0709.1027] [INSPIRE].
- [93] S. Hoeche, F. Krauss, M. Schonherr and F. Siegert, QCD matrix elements + parton showers: the NLO case, JHEP 04 (2013) 027 [arXiv:1207.5030] [INSPIRE].
- [94] C. Anastasiou, L.J. Dixon, K. Melnikov and F. Petriello, High precision QCD at hadron colliders: electroweak gauge boson rapidity distributions at NNLO, Phys. Rev. D 69 (2004) 094008 [hep-ph/0312266] [INSPIRE].
- [95] L. Lönnblad, Correcting the color dipole cascade model with fixed order matrix elements, JHEP 05 (2002) 046 [hep-ph/0112284] [INSPIRE].
- [96] LHC HIGGS CROSS SECTION WORKING GROUP collaboration, Handbook of LHC Higgs Cross sections: 4. Deciphering the nature of the Higgs sector, arXiv:1610.07922 [INSPIRE].
- [97] D.J. Lange, The EvtGen particle decay simulation package, Nucl. Instrum. Meth. A 462 (2001) 152 [INSPIRE].
- [98] ATLAS collaboration, Further ATLAS tunes of PYTHIA6 and PYTHIA 8, ATL-PHYS-PUB-2011-014 (2011).
- [99] ATLAS collaboration, The ATLAS simulation infrastructure, Eur. Phys. J. C 70 (2010) 823 [arXiv:1005.4568] [INSPIRE].
- [100] GEANT4 collaboration, GEANT4: a simulation toolkit, Nucl. Instrum. Meth. A 506 (2003) 250 [INSPIRE].

- [101] ATLAS collaboration, The simulation principle and performance of the ATLAS fast calorimeter simulation FastCaloSim, ATL-PHYS-PUB-2010-013 (2010).
- [102] ATLAS collaboration, Measurement of the top quark-pair production cross section with ATLAS in pp collisions at $\sqrt{s} = 7$ TeV, Eur. Phys. J. C 71 (2011) 1577 [arXiv:1012.1792] [INSPIRE].
- [103] ATLAS collaboration, Estimation of non-prompt and fake lepton backgrounds in final states with top quarks produced in proton-proton collisions at $\sqrt{s} = 8$ TeV with the ATLAS detector, ATLAS-CONF-2014-058 (2014).
- [104] X. Chen and L. Xia, Searching for flavor changing neutral currents in $t \to Hc$, $H \to \tau \tau$ decays at the LHC, Phys. Rev. **D** 93 (2016) 113010 [arXiv:1509.08149] [INSPIRE].
- [105] A. Hocker et al., TMVA Toolkit for Multivariate Data Analysis, physics/0703039 [INSPIRE].
- [106] ATLAS collaboration, Luminosity determination in pp collisions at $\sqrt{s} = 8$ TeV using the ATLAS detector at the LHC, Eur. Phys. J. C 76 (2016) 653 [arXiv:1608.03953] [INSPIRE].
- [107] G. Avoni et al., The new LUCID-2 detector for luminosity measurement and monitoring in ATLAS, 2018 JINST 13 P07017 [INSPIRE].
- [108] ATLAS collaboration, Measurements of b-jet tagging efficiency with the ATLAS detector using $t\bar{t}$ events at $\sqrt{s} = 13 \ TeV$, JHEP **08** (2018) 089 [arXiv:1805.01845] [INSPIRE].
- [109] ATLAS collaboration, Measurement of b-tagging efficiency of c-jets in tt events using a likelihood approach with the ATLAS detector, ATLAS-CONF-2018-001 (2018).
- [110] ATLAS collaboration, Calibration of light-flavour jet b-tagging rates on ATLAS proton-proton collision data at $\sqrt{s} = 13$ TeV, ATLAS-CONF-2018-006 (2018).
- [111] M. Botje et al., The PDF4LHC working group interim recommendations, arXiv:1101.0538
 [INSPIRE].
- [112] J. Gao et al., CT10 next-to-next-to-leading order global analysis of QCD, Phys. Rev. D 89 (2014) 033009 [arXiv:1302.6246] [INSPIRE].
- [113] L.A. Harland-Lang, A.D. Martin, P. Motylinski and R.S. Thorne, Parton distributions in the LHC era: MMHT 2014 PDFs, Eur. Phys. J. C 75 (2015) 204 [arXiv:1412.3989]
 [INSPIRE].
- [114] J. Bellm et al., HERWIG 7.0/HERWIG++ 3.0 release note, Eur. Phys. J. C 76 (2016) 196
 [arXiv:1512.01178] [INSPIRE].
- [115] ATLAS collaboration, Simulation of top quark production for the ATLAS experiment at $\sqrt{s} = 13 \ TeV$, ATL-PHYS-PUB-2016-004 (2016).
- [116] ATLAS collaboration, Evidence for the $H \rightarrow b\bar{b}$ decay with the ATLAS detector, JHEP 12 (2017) 024 [arXiv:1708.03299] [INSPIRE].
- [117] S. Frixione et al., Single-top hadroproduction in association with a W boson, JHEP 07 (2008) 029 [arXiv:0805.3067] [INSPIRE].
- [118] J.M. Campbell and R.K. Ellis, Update on vector boson pair production at hadron colliders, Phys. Rev. D 60 (1999) 113006 [hep-ph/9905386] [INSPIRE].
- [119] J.M. Campbell, R.K. Ellis and C. Williams, Vector boson pair production at the LHC, JHEP 07 (2011) 018 [arXiv:1105.0020] [INSPIRE].
- [120] J. Alwall et al., Comparative study of various algorithms for the merging of parton showers and matrix elements in hadronic collisions, Eur. Phys. J. C 53 (2008) 473
 [arXiv:0706.2569] [INSPIRE].

- [121] ATLAS collaboration, Measurement of the W[±]Z boson pair-production cross section in pp collisions at √s = 13 TeV with the ATLAS Detector, Phys. Lett. B 762 (2016) 1
 [arXiv:1606.04017] [INSPIRE].
- [122] J.M. Campbell and R.K. Ellis, $t\bar{t}W^{\pm}$ production and decay at NLO, JHEP 07 (2012) 052 [arXiv:1204.5678] [INSPIRE].
- [123] M.V. Garzelli, A. Kardos, C.G. Papadopoulos and Z. Trócsányi, ttW[±] and ttZ hadroproduction at NLO accuracy in QCD with Parton Shower and Hadronization effects, JHEP 11 (2012) 056 [arXiv:1208.2665] [INSPIRE].
- [124] W. Verkerke and D.P. Kirkby, The RooFit toolkit for data modeling, eConf C 0303241 (2003) MOLT007 [physics/0306116] [INSPIRE].
- [125] W. Verkerke and D. Kirkby, Roofit users manual, http://roofit.sourceforge.net.
- [126] G. Cowan, K. Cranmer, E. Gross and O. Vitells, Asymptotic formulae for likelihood-based tests of new physics, Eur. Phys. J. C 71 (2011) 1554 [Erratum ibid. C 73 (2013) 2501]
 [arXiv:1007.1727] [INSPIRE].
- [127] T. Junk, Confidence level computation for combining searches with small statistics, Nucl. Instrum. Meth. A 434 (1999) 435 [hep-ex/9902006] [INSPIRE].
- [128] A.L. Read, Presentation of search results: the CL_s technique, J. Phys. **G 28** (2002) 2693 [INSPIRE].
- [129] R. Harnik, J. Kopp and J. Zupan, Flavor violating Higgs decays, JHEP 03 (2013) 026 [arXiv:1209.1397] [INSPIRE].
- [130] A. Denner and T. Sack, The top width, Nucl. Phys. B 358 (1991) 46 [INSPIRE].
- [131] ATLAS collaboration, ATLAS computing acknowledgements, ATL-GEN-PUB-2016-002 (2016).

The ATLAS collaboration

M. Aaboud^{34d}, G. Aad⁹⁹, B. Abbott¹²⁵, D.C. Abbott¹⁰⁰, O. Abdinov^{13,*}, B. Abeloos¹²⁹, D.K. Abhayasinghe⁹¹, S.H. Abidi¹⁶⁴, O.S. AbouZeid³⁹, N.L. Abraham¹⁵³, H. Abramowicz¹⁵⁸, H. Abreu¹⁵⁷, Y. Abulaiti⁶, B.S. Acharya^{64a,64b,p}, S. Adachi¹⁶⁰, L. Adam⁹⁷, L. Adamczyk^{81a}, L. Adamek¹⁶⁴, J. Adelman¹¹⁹, M. Adersberger¹¹², A. Adiguzel^{12c,ai}, T. Adye¹⁴¹, A.A. Affolder¹⁴³, Y. Afik¹⁵⁷, C. Agheorghiesei^{27c}, J.A. Aguilar-Saavedra^{137f,137a,ah}, F. Ahmadov^{77,af}, G. Aielli^{71a,71b}, S. Akatsuka⁸³, T.P.A. Åkesson⁹⁴, E. Akilli⁵², A.V. Akimov¹⁰⁸, G.L. Alberghi^{23b,23a}, J. Albert¹⁷³, P. Albicocco⁴⁹, M.J. Alconada Verzini⁸⁶, S. Alderweireldt¹¹⁷, M. Aleksa³⁵, I.N. Aleksandrov⁷⁷, C. Alexa^{27b}, D. Alexandre¹⁹, T. Alexopoulos¹⁰, M. Alhroob¹²⁵, B. Ali¹³⁹, G. Alimonti^{66a}, J. Alison³⁶, S.P. Alkire¹⁴⁵, C. Allaire¹²⁹, B.M.M. Allbrooke¹⁵³, B.W. Allen¹²⁸, P.P. Allport²¹, A. Aloisio^{67a,67b}, A. Alonso³⁹, F. Alonso⁸⁶, C. Alpigiani¹⁴⁵, A.A. Alshehri⁵⁵, M.I. Alstaty⁹⁹, B. Alvarez Gonzalez³⁵, D. Álvarez Piqueras¹⁷¹, M.G. Alviggi^{67a,67b}, B.T. Amadio¹⁸, Y. Amaral Coutinho^{78b}, A. Ambler¹⁰¹, L. Ambroz¹³², C. Amelung²⁶, D. Amidei¹⁰³, S.P. Amor Dos Santos^{137a,137c}, S. Amoroso⁴⁴, C.S. Amrouche⁵², F. An⁷⁶, C. Anastopoulos¹⁴⁶, L.S. Ancu⁵², N. Andari¹⁴², T. Andeen¹¹, C.F. Anders^{59b}, J.K. Anders²⁰, K.J. Anderson³⁶, A. Andreazza^{66a,66b}, V. Andrei^{59a}, C.R. Anelli¹⁷³, S. Angelidakis³⁷, I. Angelozzi¹¹⁸, A. Angerami³⁸, A.V. Anisenkov^{120b,120a}, A. Annovi^{69a}, C. Antel^{59a}, M.T. Anthony¹⁴⁶, M. Antonelli⁴⁹, D.J.A. Antrim¹⁶⁸, F. Anulli^{70a}, M. Aoki⁷⁹, J.A. Aparisi Pozo¹⁷¹, L. Aperio Bella³⁵, G. Arabidze¹⁰⁴, J.P. Araque^{137a}, V. Araujo Ferraz^{78b}, R. Araujo Pereira^{78b}, A.T.H. Arce⁴⁷, R.E. Ardell⁹¹, F.A. Arduh⁸⁶, J-F. Arguin¹⁰⁷, S. Argyropoulos⁷⁵, J.-H. Arling⁴⁴, A.J. Armbruster³⁵, L.J. Armitage⁹⁰, A. Armstrong¹⁶⁸, O. Arnaez¹⁶⁴, H. Arnold¹¹⁸, M. Arratia³¹, O. Arslan²⁴, A. Artamonov^{109,*}, G. Artoni¹³², S. Artz⁹⁷, S. Asai¹⁶⁰, N. Asbah⁵⁷, E.M. Asimakopoulou¹⁶⁹, L. Asquith¹⁵³, K. Assamagan²⁹, R. Astalos^{28a}, R.J. Atkin^{32a}, M. Atkinson¹⁷⁰, N.B. Atlay¹⁴⁸, K. Augsten¹³⁹, G. Avolio³⁵, R. Avramidou^{58a}, M.K. Ayoub^{15a}, A.M. Azoulay^{165b}, G. Azuelos^{107,av}, A.E. Baas^{59a}, M.J. Baca²¹, H. Bachacou¹⁴², K. Bachas^{65a,65b}, M. Backes¹³², P. Bagnaia^{70a,70b}, M. Bahmani⁸², H. Bahrasemani¹⁴⁹, A.J. Bailey¹⁷¹, V.R. Bailey¹⁷⁰, J.T. Baines¹⁴¹, M. Bajic³⁹, C. Bakalis¹⁰, O.K. Baker¹⁸⁰, P.J. Bakker¹¹⁸, D. Bakshi Gupta⁸, S. Balaji¹⁵⁴, E.M. Baldin^{120b,120a}, P. Balek¹⁷⁷, F. Balli¹⁴², W.K. Balunas¹³⁴, J. Balz⁹⁷, E. Banas⁸², A. Bandyopadhyay²⁴, S. Banerjee^{178,1}, A.A.E. Bannoura¹⁷⁹, L. Barak¹⁵⁸, W.M. Barbe³⁷, E.L. Barberio¹⁰², D. Barberis^{53b,53a}, M. Barbero⁹⁹, T. Barillari¹¹³, M-S. Barisits³⁵, J. Barkeloo¹²⁸, T. Barklow¹⁵⁰, R. Barnea¹⁵⁷, S.L. Barnes^{58c}, B.M. Barnett¹⁴¹, R.M. Barnett¹⁸, Z. Barnovska-Blenessy^{58a}, A. Baroncelli^{72a}, G. Barone²⁹, A.J. Barr¹³², L. Barranco Navarro¹⁷¹, F. Barreiro⁹⁶, J. Barreiro Guimarães da Costa^{15a}, R. Bartoldus¹⁵⁰, A.E. Barton⁸⁷, P. Bartos^{28a}, A. Basalaev¹³⁵, A. Bassalat¹²⁹, R.L. Bates⁵⁵, S.J. Batista¹⁶⁴, S. Batlamous^{34e}, J.R. Batley³¹, M. Battaglia¹⁴³, M. Bauce^{70a,70b}, F. Bauer¹⁴², K.T. Bauer¹⁶⁸, H.S. Bawa¹⁵⁰, J.B. Beacham¹²³, T. Beau¹³³, P.H. Beauchemin¹⁶⁷, P. Bechtle²⁴, H.C. Beck⁵¹, H.P. Beck^{20,s}, K. Becker⁵⁰, M. Becker⁹⁷, C. Becot⁴⁴, A. Beddall^{12d}, A.J. Beddall^{12a}, V.A. Bednyakov⁷⁷, M. Bedognetti¹¹⁸, C.P. Bee¹⁵², T.A. Beermann⁷⁴, M. Begalli^{78b}, M. Begel²⁹, A. Behera¹⁵², J.K. Behr⁴⁴, F. Beisiegel²⁴, A.S. Bell⁹², G. Bella¹⁵⁸, L. Bellagamba^{23b}, A. Bellerive³³, M. Bellomo¹⁵⁷, P. Bellos⁹, K. Belotskiy¹¹⁰, N.L. Belyaev¹¹⁰, O. Benary^{158,*}, D. Benchekroun^{34a}, M. Bender¹¹², N. Benekos¹⁰, Y. Benhammou¹⁵⁸, E. Benhar Noccioli¹⁸⁰, J. Benitez⁷⁵, D.P. Benjamin⁶, M. Benoit⁵², J.R. Bensinger²⁶, S. Bentvelsen¹¹⁸, L. Beresford¹³², M. Beretta⁴⁹, D. Berge⁴⁴, E. Bergeaas Kuutmann¹⁶⁹, N. Berger⁵, B. Bergmann¹³⁹, L.J. Bergsten²⁶, J. Beringer¹⁸, S. Berlendis⁷, N.R. Bernard¹⁰⁰, G. Bernardi¹³³, C. Bernius¹⁵⁰, F.U. Bernlochner²⁴, T. Berry⁹¹,

- P. Berta⁹⁷, C. Bertella^{15a}, G. Bertoli^{43a,43b}, I.A. Bertram⁸⁷, G.J. Besjes³⁹,
- O. Bessidskaia Bylund¹⁷⁹, M. Bessner⁴⁴, N. Besson¹⁴², A. Bethani⁹⁸, S. Bethke¹¹³, A. Betti²⁴,

A.J. Bevan⁹⁰, J. Beyer¹¹³, R. Bi¹³⁶, R.M. Bianchi¹³⁶, O. Biebel¹¹², D. Biedermann¹⁹, R. Bielski³⁵, K. Bierwagen⁹⁷, N.V. Biesuz^{69a,69b}, M. Biglietti^{72a}, T.R.V. Billoud¹⁰⁷, M. Bindi⁵¹, A. Bingul^{12d}, C. Bini^{70a,70b}, S. Biondi^{23b,23a}, M. Birman¹⁷⁷, T. Bisanz⁵¹, J.P. Biswal¹⁵⁸, C. Bittrich⁴⁶, D.M. Bjergaard⁴⁷, J.E. Black¹⁵⁰, K.M. Black²⁵, T. Blazek^{28a}, I. Bloch⁴⁴, C. Blocker²⁶, A. Blue⁵⁵, U. Blumenschein⁹⁰, Dr. Blunier^{144a}, G.J. Bobbink¹¹⁸, V.S. Bobrovnikov^{120b,120a}, S.S. Bocchetta⁹⁴, A. Bocci⁴⁷, D. Boerner¹⁷⁹, D. Bogavac¹¹², A.G. Bogdanchikov^{120b,120a}, C. Bohm^{43a}, V. Boisvert⁹¹, P. Bokan^{51,169}, T. Bold^{81a}, A.S. Boldyrev¹¹¹, A.E. Bolz^{59b}, M. Bomben¹³³, M. Bona⁹⁰, J.S. Bonilla¹²⁸, M. Boonekamp¹⁴², H.M. Borecka-Bielska⁸⁸, A. Borisov¹²¹, G. Borissov⁸⁷, J. Bortfeldt³⁵, D. Bortoletto¹³², V. Bortolotto^{71a,71b}, D. Boscherini^{23b}, M. Bosman¹⁴, J.D. Bossio Sola³⁰, K. Bouaouda^{34a}, J. Boudreau¹³⁶, E.V. Bouhova-Thacker⁸⁷, D. Boumediene³⁷, C. Bourdarios¹²⁹, S.K. Boutle⁵⁵, A. Boveia¹²³, J. Boyd³⁵, D. Boye^{32b}, I.R. Boyko⁷⁷, A.J. Bozson⁹¹, J. Bracinik²¹, N. Brahimi⁹⁹, A. Brandt⁸, G. Brandt¹⁷⁹, O. Brandt^{59a}, F. Braren⁴⁴, U. Bratzler¹⁶¹, B. Brau¹⁰⁰, J.E. Brau¹²⁸, W.D. Breaden Madden⁵⁵, K. Brendlinger⁴⁴, L. Brenner⁴⁴, R. Brenner¹⁶⁹, S. Bressler¹⁷⁷, B. Brickwedde⁹⁷, D.L. Briglin²¹, D. Britton⁵⁵, D. Britzger¹¹³, I. Brock²⁴, R. Brock¹⁰⁴, G. Brooijmans³⁸, T. Brooks⁹¹, W.K. Brooks^{144b}, E. Brost¹¹⁹, J.H Broughton²¹, P.A. Bruckman de Renstrom⁸², D. Bruncko^{28b}, A. Bruni^{23b}, G. Bruni^{23b}, L.S. Bruni¹¹⁸, S. Bruno^{71a,71b}, B.H. Brunt³¹, M. Bruschi^{23b}, N. Bruscino¹³⁶, P. Bryant³⁶, L. Bryngemark⁹⁴, T. Buanes¹⁷, Q. Buat³⁵, P. Buchholz¹⁴⁸, A.G. Buckley⁵⁵, I.A. Budagov⁷⁷, M.K. Bugge¹³¹, F. Bührer⁵⁰, O. Bulekov¹¹⁰, D. Bullock⁸, T.J. Burch¹¹⁹, S. Burdin⁸⁸, C.D. Burgard¹¹⁸, A.M. Burger⁵, B. Burghgrave¹¹⁹, K. Burka⁸², S. Burke¹⁴¹, I. Burmeister⁴⁵, J.T.P. Burr¹³², V. Büscher⁹⁷, E. Buschmann⁵¹, P. Bussey⁵⁵, J.M. Butler²⁵, C.M. Buttar⁵⁵, J.M. Butterworth⁹², P. Butti³⁵, W. Buttinger³⁵, A. Buzatu¹⁵⁵, A.R. Buzykaev^{120b,120a}, G. Cabras^{23b,23a}, S. Cabrera Urbán¹⁷¹, D. Caforio¹³⁹, H. Cai¹⁷⁰, V.M.M. Cairo², O. Cakir^{4a}, N. Calace³⁵, P. Calafiura¹⁸, A. Calandri⁹⁹, G. Calderini¹³³, P. Calfayan⁶³, G. Callea⁵⁵, L.P. Caloba^{78b}, S. Calvente Lopez⁹⁶, D. Calvet³⁷, S. Calvet³⁷, T.P. Calvet¹⁵², M. Calvetti^{69a,69b}, R. Camacho Toro¹³³, S. Camarda³⁵, D. Camarero Munoz⁹⁶, P. Camarri^{71a,71b}, D. Cameron¹³¹, R. Caminal Armadans¹⁰⁰, C. Camincher³⁵, S. Campana³⁵, M. Campanelli⁹², A. Camplani³⁹, A. Campoverde¹⁴⁸, V. Canale^{67a,67b}, M. Cano Bret^{58c}, J. Cantero¹²⁶, T. Cao¹⁵⁸, Y. Cao¹⁷⁰, M.D.M. Capeans Garrido³⁵, I. Caprini^{27b}, M. Caprini^{27b}, M. Capua^{40b,40a}, R.M. Carbone³⁸, R. Cardarelli^{71a}, F.C. Cardillo¹⁴⁶, I. Carli¹⁴⁰, T. Carli³⁵, G. Carlino^{67a}, B.T. Carlson¹³⁶, L. Carminati^{66a,66b}, R.M.D. Carney^{43a,43b}, S. Caron¹¹⁷, E. Carquin^{144b}, S. Carrá^{66a,66b}, J.W.S. Carter¹⁶⁴, D. Casadei^{32b}, M.P. Casado^{14,g}, A.F. Casha¹⁶⁴, D.W. Casper¹⁶⁸, R. Castelijn¹¹⁸, F.L. Castillo¹⁷¹, V. Castillo Gimenez¹⁷¹, N.F. Castro^{137a,137e}, A. Catinaccio³⁵, J.R. Catmore¹³¹, A. Cattai³⁵, J. Caudron²⁴, V. Cavaliere²⁹, E. Cavallaro¹⁴, D. Cavalli^{66a}, M. Cavalli-Sforza¹⁴, V. Cavasinni^{69a,69b}, E. Celebi^{12b}, F. Ceradini^{72a,72b}, L. Cerda Alberich¹⁷¹, A.S. Cerqueira^{78a}, A. Cerri¹⁵³, L. Cerrito^{71a,71b}, F. Cerutti¹⁸, A. Cervelli^{23b,23a}, S.A. Cetin^{12b}, A. Chafaq^{34a}, D. Chakraborty¹¹⁹, S.K. Chan⁵⁷, W.S. Chan¹¹⁸, W.Y. Chan⁸⁸, J.D. Chapman³¹, B. Chargeishvili^{156b}, D.G. Charlton²¹, C.C. Chau³³, C.A. Chavez Barajas¹⁵³, S. Che¹²³, A. Chegwidden¹⁰⁴, S. Chekanov⁶, S.V. Chekulaev^{165a}, G.A. Chelkov^{77,au}, M.A. Chelstowska³⁵, B. Chen⁷⁶, C. Chen^{58a}, C.H. Chen⁷⁶, H. Chen²⁹, J. Chen^{58a}, J. Chen³⁸, S. Chen¹³⁴, S.J. Chen^{15c}, X. Chen^{15b,at}, Y. Chen⁸⁰, Y-H. Chen⁴⁴, H.C. Cheng^{61a}, H.J. Cheng^{15d}, A. Cheplakov⁷⁷, E. Cheremushkina¹²¹, R. Cherkaoui El Moursli^{34e}, E. Cheu⁷, K. Cheung⁶², T.J.A. Chevalérias¹⁴², L. Chevalier¹⁴², V. Chiarella⁴⁹, G. Chiarelli^{69a}, G. Chiodini^{65a}, A.S. Chisholm^{35,21}, A. Chitan^{27b}, I. Chiu¹⁶⁰, Y.H. Chiu¹⁷³, M.V. Chizhov⁷⁷, K. Choi⁶³, A.R. Chomont¹²⁹, S. Chouridou¹⁵⁹, Y.S. Chow¹¹⁸, V. Christodoulou⁹², M.C. Chu^{61a}, J. Chudoba¹³⁸, A.J. Chuinard¹⁰¹, J.J. Chwastowski⁸², L. Chytka¹²⁷, D. Cinca⁴⁵, V. Cindro⁸⁹, I.A. Cioară²⁴, A. Ciocio¹⁸, F. Cirotto^{67a,67b},

Z.H. Citron¹⁷⁷, M. Citterio^{66a}, A. Clark⁵², M.R. Clark³⁸, P.J. Clark⁴⁸, C. Clement^{43a,43b},

Y. Coadou⁹⁹, M. Cobal^{64a,64c}, A. Coccaro^{53b,53a}, J. Cochran⁷⁶, H. Cohen¹⁵⁸, A.E.C. Coimbra¹⁷⁷, L. Colasurdo¹¹⁷, B. Cole³⁸, A.P. Colijn¹¹⁸, J. Collot⁵⁶, P. Conde Muiño^{137a,i}, E. Coniavitis⁵⁰, S.H. Connell^{32b}, I.A. Connelly⁹⁸, S. Constantinescu^{27b}, F. Conventi^{67a,aw}, A.M. Cooper-Sarkar¹³², F. Cormier¹⁷², K.J.R. Cormier¹⁶⁴, L.D. Corpe⁹², M. Corradi^{70a,70b}, E.E. Corrigan⁹⁴, F. Corriveau^{101,ad}, A. Cortes-Gonzalez³⁵, M.J. Costa¹⁷¹, F. Costanza⁵, D. Costanzo¹⁴⁶, G. Cottin³¹, G. Cowan⁹¹, J.W. Cowley³¹, B.E. Cox⁹⁸, J. Crane⁹⁸, K. Cranmer¹²², S.J. Crawley⁵⁵, R.A. Creager¹³⁴, G. Cree³³, S. Crépé-Renaudin⁵⁶, F. Crescioli¹³³, M. Cristinziani²⁴, V. Croft¹²², G. Crosetti^{40b,40a}, A. Cueto⁹⁶, T. Cuhadar Donszelmann¹⁴⁶, A.R. Cukierman¹⁵⁰, S. Czekierda⁸², P. Czodrowski³⁵, M.J. Da Cunha Sargedas De Sousa^{58b}, C. Da Via⁹⁸, W. Dabrowski^{81a}, T. Dado^{28a,y}, S. Dahbi^{34e}, T. Dai¹⁰³, F. Dallaire¹⁰⁷, C. Dallapiccola¹⁰⁰, M. Dam³⁹, G. D'amen^{23b,23a}, J. Damp⁹⁷, J.R. Dandoy¹³⁴, M.F. Daneri³⁰, N.P. Dang^{178,1}, N.D Dann⁹⁸, M. Danninger¹⁷², V. Dao³⁵, G. Darbo^{53b}, S. Darmora⁸, O. Dartsi⁵, A. Dattagupta¹²⁸, T. Daubney⁴⁴, S. D'Auria^{66a,66b}, W. Davey²⁴, C. David⁴⁴, T. Davidek¹⁴⁰, D.R. Davis⁴⁷, E. Dawe¹⁰², I. Dawson¹⁴⁶, K. De⁸, R. De Asmundis^{67a}, A. De Benedetti¹²⁵, M. De Beurs¹¹⁸, S. De Castro^{23b,23a}, S. De Cecco^{70a,70b}, N. De Groot¹¹⁷, P. de Jong¹¹⁸, H. De la Torre¹⁰⁴, F. De Lorenzi⁷⁶, A. De Maria^{69a,69b}, D. De Pedis^{70a}, A. De Salvo^{70a}, U. De Sanctis^{71a,71b}, M. De Santis^{71a,71b}, A. De Santo¹⁵³, K. De Vasconcelos Corga⁹⁹, J.B. De Vivie De Regie¹²⁹, C. Debenedetti¹⁴³, D.V. Dedovich⁷⁷, N. Dehghanian³, M. Del Gaudio^{40b,40a}, J. Del Peso⁹⁶, Y. Delabat Diaz⁴⁴, D. Delgove¹²⁹, F. Deliot¹⁴², C.M. Delitzsch⁷, M. Della Pietra^{67a,67b}, D. Della Volpe⁵², A. Dell'Acqua³⁵, L. Dell'Asta²⁵, M. Delmastro⁵, C. Delporte¹²⁹, P.A. Delsart⁵⁶, D.A. DeMarco¹⁶⁴, S. Demers¹⁸⁰, M. Demichev⁷⁷, S.P. Denisov¹²¹, D. Denysiuk¹¹⁸, L. D'Eramo¹³³, D. Derendarz⁸², J.E. Derkaoui^{34d}, F. Derue¹³³, P. Dervan⁸⁸, K. Desch²⁴, C. Deterre⁴⁴, K. Dette¹⁶⁴, M.R. Devesa³⁰, P.O. Deviveiros³⁵, A. Dewhurst¹⁴¹, S. Dhaliwal²⁶, F.A. Di Bello⁵², A. Di Ciaccio^{71a,71b}, L. Di Ciaccio⁵, W.K. Di Clemente¹³⁴, C. Di Donato^{67a,67b}, A. Di Girolamo³⁵, G. Di Gregorio^{69a,69b}, B. Di Micco^{72a,72b}, R. Di Nardo¹⁰⁰, K.F. Di Petrillo⁵⁷, R. Di Sipio¹⁶⁴, D. Di Valentino³³, C. Diaconu⁹⁹, M. Diamond¹⁶⁴, F.A. Dias³⁹, T. Dias Do Vale^{137a}, M.A. Diaz^{144a}, J. Dickinson¹⁸, E.B. Diehl¹⁰³, J. Dietrich¹⁹, S. Díez Cornell⁴⁴, A. Dimitrievska¹⁸, J. Dingfelder²⁴, F. Dittus³⁵, F. Djama⁹⁹, T. Djobava^{156b}, J.I. Djuvsland¹⁷, M.A.B. Do Vale^{78c}, M. Dobre^{27b}, D. Dodsworth²⁶, C. Doglioni⁹⁴, J. Dolejsi¹⁴⁰, Z. Dolezal¹⁴⁰, M. Donadelli^{78d}, J. Donini³⁷, A. D'onofrio⁹⁰, M. D'Onofrio⁸⁸, J. Dopke¹⁴¹, A. Doria^{67a}, M.T. Dova⁸⁶, A.T. Doyle⁵⁵, E. Drechsler¹⁴⁹, E. Dreyer¹⁴⁹, T. Dreyer⁵¹, Y. Du^{58b}, F. Dubinin¹⁰⁸, M. Dubovsky^{28a}, A. Dubreuil⁵², E. Duchovni¹⁷⁷, G. Duckeck¹¹², A. Ducourthial¹³³, O.A. Ducu^{107,x}, D. Duda¹¹³, A. Dudarev³⁵, A.C. Dudder⁹⁷, E.M. Duffield¹⁸, L. Duflot¹²⁹, M. Dührssen³⁵, C. Dülsen¹⁷⁹, M. Dumancic¹⁷⁷, A.E. Dumitriu^{27b,e}, A.K. Duncan⁵⁵, M. Dunford^{59a}, A. Duperrin⁹⁹, H. Duran Yildiz^{4a}, M. Düren⁵⁴, A. Durglishvili^{156b}, D. Duschinger⁴⁶, B. Dutta⁴⁴, D. Duvnjak¹, M. Dyndal⁴⁴, S. Dysch⁹⁸, B.S. Dziedzic⁸², K.M. Ecker¹¹³, R.C. Edgar¹⁰³, T. Eifert³⁵, G. Eigen¹⁷, K. Einsweiler¹⁸, T. Ekelof¹⁶⁹, M. El Kacimi^{34c}, R. El Kosseifi⁹⁹, V. Ellajosyula⁹⁹, M. Ellert¹⁶⁹, F. Ellinghaus¹⁷⁹, A.A. Elliot⁹⁰, N. Ellis³⁵, J. Elmsheuser²⁹, M. Elsing³⁵, D. Emeliyanov¹⁴¹, A. Emerman³⁸, Y. Enari¹⁶⁰, J.S. Ennis¹⁷⁵, M.B. Epland⁴⁷, J. Erdmann⁴⁵, A. Ereditato²⁰, S. Errede¹⁷⁰, M. Escalier¹²⁹, C. Escobar¹⁷¹, O. Estrada Pastor¹⁷¹, A.I. Etienvre¹⁴², E. Etzion¹⁵⁸, H. Evans⁶³, A. Ezhilov¹³⁵, M. Ezzi^{34e}, F. Fabbri⁵⁵, L. Fabbri^{23b,23a}, V. Fabiani¹¹⁷, G. Facini⁹², R.M. Faisca Rodrigues Pereira^{137a}, R.M. Fakhrutdinov¹²¹, S. Falciano^{70a}, P.J. Falke⁵, S. Falke⁵, J. Faltova¹⁴⁰, Y. Fang^{15a}, M. Fanti^{66a,66b}, A. Farbin⁸, A. Farilla^{72a}, E.M. Farina^{68a,68b}, T. Farooque¹⁰⁴, S. Farrell¹⁸, S.M. Farrington¹⁷⁵, P. Farthouat³⁵, F. Fassi^{34e}, P. Fassnacht³⁵, D. Fassouliotis⁹, M. Faucci Giannelli⁴⁸, W.J. Fawcett³¹, L. Fayard¹²⁹, O.L. Fedin^{135,q}, W. Fedorko¹⁷², M. Feickert⁴¹, S. Feigl¹³¹, L. Feligioni⁹⁹, C. Feng^{58b}, E.J. Feng³⁵, M. Feng⁴⁷, M.J. Fenton⁵⁵, A.B. Fenyuk¹²¹, J. Ferrando⁴⁴, A. Ferrari¹⁶⁹, P. Ferrari¹¹⁸, R. Ferrari^{68a},

D.E. Ferreira de Lima^{59b}, A. Ferrer¹⁷¹, D. Ferrere⁵², C. Ferretti¹⁰³, F. Fiedler⁹⁷, A. Filipčič⁸⁹,

F. Filthaut¹¹⁷, K.D. Finelli²⁵, M.C.N. Fiolhais^{137a,137c,a}, L. Fiorini¹⁷¹, C. Fischer¹⁴, W.C. Fisher¹⁰⁴, N. Flaschel⁴⁴, I. Fleck¹⁴⁸, P. Fleischmann¹⁰³, R.R.M. Fletcher¹³⁴, T. Flick¹⁷⁹, B.M. Flierl¹¹², L.M. Flores¹³⁴, L.R. Flores Castillo^{61a}, F.M. Follega^{73a,73b}, N. Fomin¹⁷, G.T. Forcolin^{73a,73b}, A. Formica¹⁴², F.A. Förster¹⁴, A.C. Forti⁹⁸, A.G. Foster²¹, D. Fournier¹²⁹, H. Fox⁸⁷, S. Fracchia¹⁴⁶, P. Francavilla^{69a,69b}, M. Franchini^{23b,23a}, S. Franchino^{59a}, D. Francis³⁵, L. Franconi¹⁴³, M. Franklin⁵⁷, M. Frate¹⁶⁸, M. Fraternali^{68a,68b}, A.N. Fray⁹⁰, D. Freeborn⁹², B. Freund¹⁰⁷, W.S. Freund^{78b}, E.M. Freundlich⁴⁵, D.C. Frizzell¹²⁵, D. Froidevaux³⁵, J.A. Frost¹³², C. Fukunaga¹⁶¹, E. Fullana Torregrosa¹⁷¹, E. Fumagalli^{53b,53a}, T. Fusayasu¹¹⁴, J. Fuster¹⁷¹, O. Gabizon¹⁵⁷, A. Gabrielli^{23b,23a}, A. Gabrielli¹⁸, G.P. Gach^{81a}, S. Gadatsch⁵², P. Gadow¹¹³, G. Gagliardi^{53b,53a}, L.G. Gagnon¹⁰⁷, C. Galea^{27b}, B. Galhardo^{137a,137c}, E.J. Gallas¹³², B.J. Gallop¹⁴¹, P. Gallus¹³⁹, G. Galster³⁹, R. Gamboa Goni⁹⁰, K.K. Gan¹²³, S. Ganguly¹⁷⁷, J. Gao^{58a}, Y. Gao⁸⁸, Y.S. Gao^{150,n}, C. García¹⁷¹, J.E. García Navarro¹⁷¹, J.A. García Pascual^{15a}, C. Garcia-Argos⁵⁰, M. Garcia-Sciveres¹⁸, R.W. Gardner³⁶, N. Garelli¹⁵⁰, S. Gargiulo⁵⁰, V. Garonne¹³¹, K. Gasnikova⁴⁴, A. Gaudiello^{53b,53a}, G. Gaudio^{68a}, I.L. Gavrilenko¹⁰⁸, A. Gavrilyuk¹⁰⁹, C. Gay¹⁷², G. Gaycken²⁴, E.N. Gazis¹⁰, C.N.P. Gee¹⁴¹, J. Geisen⁵¹, M. Geisen⁹⁷, M.P. Geisler^{59a}, C. Gemme^{53b}, M.H. Genest⁵⁶, C. Geng¹⁰³, S. Gentile^{70a,70b}, S. George⁹¹, D. Gerbaudo¹⁴, G. Gessner⁴⁵, S. Ghasemi¹⁴⁸, M. Ghasemi Bostanabad¹⁷³, M. Ghneimat²⁴, B. Giacobbe^{23b}, S. Giagu^{70a,70b}, N. Giangiacomi^{23b,23a}, P. Giannetti^{69a}, A. Giannini^{67a,67b}, S.M. Gibson⁹¹, M. Gignac¹⁴³, D. Gillberg³³, G. Gilles¹⁷⁹, D.M. Gingrich^{3,av}, M.P. Giordani^{64a,64c}, F.M. Giorgi^{23b}, P.F. Giraud¹⁴², P. Giromini⁵⁷, G. Giugliarelli^{64a,64c}, D. Giugni^{66a}, F. Giuli¹³², M. Giulini^{59b}, S. Gkaitatzis¹⁵⁹, I. Gkialas^{9,k}, E.L. Gkougkousis¹⁴, P. Gkountoumis¹⁰, L.K. Gladilin¹¹¹, C. Glasman⁹⁶, J. Glatzer¹⁴, P.C.F. Glavsher⁴⁴, A. Glazov⁴⁴, M. Goblirsch-Kolb²⁶, J. Godlewski⁸², S. Goldfarb¹⁰², T. Golling⁵², D. Golubkov¹²¹, A. Gomes^{137a,137b}, R. Goncalves Gama⁵¹, R. Gonçalo^{137a}, G. Gonella⁵⁰, L. Gonella²¹, A. Gongadze⁷⁷, F. Gonnella²¹, J.L. Gonski⁵⁷, S. González de la Hoz¹⁷¹, S. Gonzalez-Sevilla⁵², L. Goossens³⁵, P.A. Gorbounov¹⁰⁹, H.A. Gordon²⁹, B. Gorini³⁵, E. Gorini^{65a,65b}, A. Gorišek⁸⁹, A.T. Goshaw⁴⁷, C. Gössling⁴⁵, M.I. Gostkin⁷⁷, C.A. Gottardo²⁴, C.R. Goudet¹²⁹, D. Goujdami^{34c}, A.G. Goussiou¹⁴⁵, N. Govender^{32b,c}, C. Goy⁵, E. Gozani¹⁵⁷, I. Grabowska-Bold^{81a}, P.O.J. Gradin¹⁶⁹, E.C. Graham⁸⁸, J. Gramling¹⁶⁸, E. Gramstad¹³¹, S. Grancagnolo¹⁹, V. Gratchev¹³⁵, P.M. Gravila^{27f}, F.G. Gravili^{65a,65b}, C. Gray⁵⁵, H.M. Gray¹⁸, Z.D. Greenwood^{93,al}, C. Grefe²⁴, K. Gregersen⁹⁴, I.M. Gregor⁴⁴, P. Grenier¹⁵⁰, K. Grevtsov⁴⁴, N.A. Grieser¹²⁵, J. Griffiths⁸, A.A. Grillo¹⁴³, K. Grimm^{150,b}, S. Grinstein^{14,z}, Ph. Gris³⁷, J.-F. Grivaz¹²⁹, S. Groh⁹⁷, E. Gross¹⁷⁷, J. Grosse-Knetter⁵¹, G.C. Grossi⁹³, Z.J. Grout⁹², C. Grud¹⁰³, A. Grummer¹¹⁶, L. Guan¹⁰³, W. Guan¹⁷⁸, J. Guenther³⁵, A. Guerguichon¹²⁹, F. Guescini^{165a}, D. Guest¹⁶⁸, R. Gugel⁵⁰, B. Gui¹²³, T. Guillemin⁵, S. Guindon³⁵, U. Gul⁵⁵, J. Guo^{58c}, W. Guo¹⁰³, Y. Guo^{58a,t}, Z. Guo⁹⁹, R. Gupta⁴⁴, S. Gurbuz^{12c}, G. Gustavino¹²⁵, P. Gutierrez¹²⁵, C. Gutschow⁹², C. Guyot¹⁴², M.P. Guzik^{81a}, C. Gwenlan¹³², C.B. Gwilliam⁸⁸, A. Haas¹²², C. Haber¹⁸, H.K. Hadavand⁸, N. Haddad^{34e}, A. Hadef^{58a}, S. Hageböck²⁴, M. Hagihara¹⁶⁶, M. Haleem¹⁷⁴, J. Haley¹²⁶, G. Halladjian¹⁰⁴, G.D. Hallewell⁹⁹, K. Hamacher¹⁷⁹, P. Hamal¹²⁷, K. Hamano¹⁷³, A. Hamilton^{32a}, G.N. Hamity¹⁴⁶, K. Han^{58a,ak}, L. Han^{58a}, S. Han^{15d}, K. Hanagaki^{79,v}, M. Hance¹⁴³, D.M. Handl¹¹², B. Haney¹³⁴, R. Hankache¹³³, P. Hanke^{59a}, E. Hansen⁹⁴, J.B. Hansen³⁹, J.D. Hansen³⁹, M.C. Hansen²⁴, P.H. Hansen³⁹, K. Hara¹⁶⁶, A.S. Hard¹⁷⁸, T. Harenberg¹⁷⁹, S. Harkusha¹⁰⁵, P.F. Harrison¹⁷⁵, N.M. Hartmann¹¹², Y. Hasegawa¹⁴⁷, A. Hasib⁴⁸, S. Hassani¹⁴², S. Haug²⁰, R. Hauser¹⁰⁴, L. Hauswald⁴⁶, L.B. Havener³⁸, M. Havranek¹³⁹, C.M. Hawkes²¹, R.J. Hawkings³⁵, D. Hayden¹⁰⁴, C. Hayes¹⁵², C.P. Hays¹³², J.M. Hays⁹⁰, H.S. Hayward⁸⁸, S.J. Haywood¹⁴¹, F. He^{58a}, M.P. Heath⁴⁸, V. Hedberg⁹⁴, L. Heelan⁸, S. Heer²⁴, K.K. Heidegger⁵⁰, J. Heilman³³, S. Heim⁴⁴, T. Heim¹⁸,

B. Heinemann^{44,aq}, J.J. Heinrich¹¹², L. Heinrich¹²², C. Heinz⁵⁴, J. Hejbal¹³⁸, L. Helary³⁵,

A. Held¹⁷², S. Hellesund¹³¹, C.M. Helling¹⁴³, S. Hellman^{43a,43b}, C. Helsens³⁵, R.C.W. Henderson⁸⁷, Y. Heng¹⁷⁸, S. Henkelmann¹⁷², A.M. Henriques Correia³⁵, G.H. Herbert¹⁹, H. Herde²⁶, V. Herget¹⁷⁴, Y. Hernández Jiménez^{32c}, H. Herr⁹⁷, M.G. Herrmann¹¹², T. Herrmann⁴⁶, G. Herten⁵⁰, R. Hertenberger¹¹², L. Hervas³⁵, T.C. Herwig¹³⁴, G.G. Hesketh⁹², N.P. Hessey^{165a}, A. Higashida¹⁶⁰, S. Higashino⁷⁹, E. Higón-Rodriguez¹⁷¹, K. Hildebrand³⁶, E. Hill¹⁷³, J.C. Hill³¹, K.K. Hill²⁹, K.H. Hiller⁴⁴, S.J. Hillier²¹, M. Hils⁴⁶, I. Hinchliffe¹⁸, F. Hinterkeuser²⁴, M. Hirose¹³⁰, D. Hirschbuehl¹⁷⁹, B. Hiti⁸⁹, O. Hladik¹³⁸, D.R. Hlaluku^{32c}, X. Hoad⁴⁸, J. Hobbs¹⁵², N. Hod^{165a}, M.C. Hodgkinson¹⁴⁶, A. Hoecker³⁵, M.R. Hoeferkamp¹¹⁶, F. Hoenig¹¹², D. Hohn⁵⁰, D. Hohov¹²⁹, T.R. Holmes³⁶, M. Holzbock¹¹², M. Homann⁴⁵, B.H. Hommels³¹, S. Honda¹⁶⁶, T. Honda⁷⁹, T.M. Hong¹³⁶, A. Hönle¹¹³, B.H. Hooberman¹⁷⁰, W.H. Hopkins¹²⁸, Y. Horii¹¹⁵, P. Horn⁴⁶, A.J. Horton¹⁴⁹, L.A. Horyn³⁶, J-Y. Hostachy⁵⁶, A. Hostiuc¹⁴⁵, S. Hou¹⁵⁵, A. Hoummada^{34a}, J. Howarth⁹⁸, J. Hoya⁸⁶, M. Hrabovsky¹²⁷, J. Hrdinka³⁵, I. Hristova¹⁹, J. Hrivnac¹²⁹, A. Hrynevich¹⁰⁶, T. Hryn'ova⁵, P.J. Hsu⁶², S.-C. Hsu¹⁴⁵, Q. Hu²⁹, S. Hu^{58c}, Y. Huang^{15a}, Z. Hubacek¹³⁹, F. Hubaut⁹⁹, M. Huebner²⁴, F. Huegging²⁴, T.B. Huffman¹³², M. Huhtinen³⁵, R.F.H. Hunter³³, P. Huo¹⁵², A.M. Hupe³³, N. Huseynov^{77,af}, J. Huston¹⁰⁴, J. Huth⁵⁷, R. Hyneman¹⁰³, G. Iacobucci⁵², G. Iakovidis²⁹. I. Ibragimov¹⁴⁸, L. Iconomidou-Fayard¹²⁹, Z. Idrissi^{34e}, P. Iengo³⁵, R. Ignazzi³⁹, O. Igonkina^{118,ab}, R. Iguchi¹⁶⁰, T. Iizawa⁵², Y. Ikegami⁷⁹, M. Ikeno⁷⁹, D. Iliadis¹⁵⁹, N. Ilic¹¹⁷, F. Iltzsche⁴⁶, G. Introzzi^{68a,68b}, M. Iodice^{72a}, K. Iordanidou³⁸, V. Ippolito^{70a,70b}, M.F. Isacson¹⁶⁹, N. Ishijima¹³⁰, M. Ishino¹⁶⁰, M. Ishitsuka¹⁶², W. Islam¹²⁶, C. Issever¹³², S. Istin¹⁵⁷, F. Ito¹⁶⁶, J.M. Iturbe Ponce^{61a}, R. Iuppa^{73a,73b}, A. Ivina¹⁷⁷, H. Iwasaki⁷⁹, J.M. Izen⁴², V. Izzo^{67a}, P. Jacka¹³⁸, P. Jackson¹, R.M. Jacobs²⁴, V. Jain², G. Jäkel¹⁷⁹, K.B. Jakobi⁹⁷, K. Jakobs⁵⁰, S. Jakobsen⁷⁴, T. Jakoubek¹³⁸, D.O. Jamin¹²⁶, R. Jansky⁵², J. Janssen²⁴, M. Janus⁵¹, P.A. Janus^{81a}, G. Jarlskog⁹⁴, N. Javadov^{77,af}, T. Javůrek³⁵, M. Javurkova⁵⁰, F. Jeanneau¹⁴², L. Jeanty¹⁸, J. Jejelava^{156a,ag}, A. Jelinskas¹⁷⁵, P. Jenni^{50,d}, J. Jeong⁴⁴, N. Jeong⁴⁴, S. Jézéquel⁵, H. Ji¹⁷⁸, J. Jia¹⁵², H. Jiang⁷⁶, Y. Jiang^{58a}, Z. Jiang^{150,r}, S. Jiggins⁵⁰, F.A. Jimenez Morales³⁷, J. Jimenez Pena¹⁷¹, S. Jin^{15c}, A. Jinaru^{27b}, O. Jinnouchi¹⁶², H. Jivan^{32c}, P. Johansson¹⁴⁶, K.A. Johns⁷, C.A. Johnson⁶³, K. Jon-And^{43a,43b}, R.W.L. Jones⁸⁷, S.D. Jones¹⁵³, S. Jones⁷, T.J. Jones⁸⁸, J. Jongmanns^{59a}, P.M. Jorge^{137a,137b}, J. Jovicevic^{165a}, X. Ju¹⁸, J.J. Junggeburth¹¹³, A. Juste Rozas^{14,z}, A. Kaczmarska⁸², M. Kado¹²⁹, H. Kagan¹²³, M. Kagan¹⁵⁰, T. Kaji¹⁷⁶, E. Kajomovitz¹⁵⁷, C.W. Kalderon⁹⁴, A. Kaluza⁹⁷, S. Kama⁴¹, A. Kamenshchikov¹²¹, L. Kanjir⁸⁹, Y. Kano¹⁶⁰, V.A. Kantserov¹¹⁰, J. Kanzaki⁷⁹, L.S. Kaplan¹⁷⁸, D. Kar^{32c}, M.J. Kareem^{165b}, E. Karentzos¹⁰, S.N. Karpov⁷⁷, Z.M. Karpova⁷⁷, V. Kartvelishvili⁸⁷, A.N. Karyukhin¹²¹, L. Kashif¹⁷⁸, R.D. Kass¹²³, A. Kastanas^{43a,43b}, Y. Kataoka¹⁶⁰, C. Kato^{58d,58c}, J. Katzy⁴⁴, K. Kawade⁸⁰, K. Kawagoe⁸⁵, T. Kawaguchi¹¹⁵, T. Kawamoto¹⁶⁰, G. Kawamura⁵¹, E.F. Kay⁸⁸, V.F. Kazanin^{120b,120a}, R. Keeler¹⁷³, R. Kehoe⁴¹, J.S. Keller³³, E. Kellermann⁹⁴, J.J. Kempster²¹, J. Kendrick²¹, O. Kepka¹³⁸, S. Kersten¹⁷⁹, B.P. Kerševan⁸⁹, S. Ketabchi Haghighat¹⁶⁴, R.A. Keyes¹⁰¹, M. Khader¹⁷⁰, F. Khalil-Zada¹³, A. Khanov¹²⁶, A.G. Kharlamov^{120b,120a}, T. Kharlamova^{120b,120a}, E.E. Khoda¹⁷², A. Khodinov¹⁶³, T.J. Khoo⁵², E. Khramov⁷⁷, J. Khubua^{156b}, S. Kido⁸⁰, M. Kiehn⁵², C.R. Kilby⁹¹, Y.K. Kim³⁶, N. Kimura^{64a,64c}, O.M. Kind¹⁹, B.T. King⁸⁸, D. Kirchmeier⁴⁶, J. Kirk¹⁴¹, A.E. Kiryunin¹¹³, T. Kishimoto¹⁶⁰, D. Kisielewska^{81a}, V. Kitali⁴⁴, O. Kivernyk⁵, E. Kladiva^{28b,*}, T. Klapdor-Kleingrothaus⁵⁰, M.H. Klein¹⁰³, M. Klein⁸⁸, U. Klein⁸⁸, K. Kleinknecht⁹⁷, P. Klimek¹¹⁹, A. Klimentov²⁹, T. Klingl²⁴, T. Klioutchnikova³⁵, F.F. Klitzner¹¹², P. Kluit¹¹⁸, S. Kluth¹¹³, E. Kneringer⁷⁴, E.B.F.G. Knoops⁹⁹, A. Knue⁵⁰, A. Kobayashi¹⁶⁰, D. Kobayashi⁸⁵, T. Kobayashi¹⁶⁰, M. Kobel⁴⁶, M. Kocian¹⁵⁰, P. Kodys¹⁴⁰, P.T. Koenig²⁴, T. Koffas³³, E. Koffeman¹¹⁸, N.M. Köhler¹¹³, T. Koi¹⁵⁰, M. Kolb^{59b}, I. Koletsou⁵, T. Kondo⁷⁹, N. Kondrashova^{58c}, K. Köneke⁵⁰, A.C. König¹¹⁷,

T. Kono⁷⁹, R. Konoplich^{122,an}, V. Konstantinides⁹², N. Konstantinidis⁹², B. Konya⁹⁴,

R. Kopeliansky⁶³, S. Koperny^{81a}, K. Korcyl⁸², K. Kordas¹⁵⁹, G. Koren¹⁵⁸, A. Korn⁹², I. Korolkov¹⁴, E.V. Korolkova¹⁴⁶, N. Korotkova¹¹¹, O. Kortner¹¹³, S. Kortner¹¹³, T. Kosek¹⁴⁰, V.V. Kostyukhin²⁴, A. Kotwal⁴⁷, A. Koulouris¹⁰, A. Kourkoumeli-Charalampidi^{68a,68b}, C. Kourkoumelis⁹, E. Kourlitis¹⁴⁶, V. Kouskoura²⁹, A.B. Kowalewska⁸², R. Kowalewski¹⁷³, T.Z. Kowalski^{81a}, C. Kozakai¹⁶⁰, W. Kozanecki¹⁴², A.S. Kozhin¹²¹, V.A. Kramarenko¹¹¹, G. Kramberger⁸⁹, D. Krasnopevtsev^{58a}, M.W. Krasny¹³³, A. Krasznahorkay³⁵, D. Krauss¹¹³, J.A. Kremer^{81a}, J. Kretzschmar⁸⁸, P. Krieger¹⁶⁴, K. Krizka¹⁸, K. Kroeninger⁴⁵, H. Kroha¹¹³, J. Kroll¹³⁸, J. Kroll¹³⁴, J. Krstic¹⁶, U. Kruchonak⁷⁷, H. Krüger²⁴, N. Krumnack⁷⁶, M.C. Kruse⁴⁷, T. Kubota¹⁰², S. Kuday^{4b}, J.T. Kuechler¹⁷⁹, S. Kuehn³⁵, A. Kugel^{59a}, T. Kuhl⁴⁴, V. Kukhtin⁷⁷, R. Kukla⁹⁹, Y. Kulchitsky^{105,aj}, S. Kuleshov^{144b}, Y.P. Kulinich¹⁷⁰, M. Kuna⁵⁶, T. Kunigo⁸³, A. Kupco¹³⁸, T. Kupfer⁴⁵, O. Kuprash¹⁵⁸, H. Kurashige⁸⁰, L.L. Kurchaninov^{165a}, Y.A. Kurochkin¹⁰⁵, A. Kurova¹¹⁰, M.G. Kurth^{15d}, E.S. Kuwertz³⁵, M. Kuze¹⁶², J. Kvita¹²⁷, T. Kwan¹⁰¹, A. La Rosa¹¹³, J.L. La Rosa Navarro^{78d}, L. La Rotonda^{40b,40a}, F. La Ruffa^{40b,40a}, C. Lacasta¹⁷¹, F. Lacava^{70a,70b}, J. Lacey⁴⁴, D.P.J. Lack⁹⁸, H. Lacker¹⁹, D. Lacour¹³³, E. Ladygin⁷⁷, R. Lafaye⁵, B. Laforge¹³³, T. Lagouri^{32c}, S. Lai⁵¹, S. Lammers⁶³, W. Lampl⁷, E. Lançon²⁹, U. Landgraf⁵⁰, M.P.J. Landon⁹⁰, M.C. Lanfermann⁵², V.S. Lang⁴⁴, J.C. Lange⁵¹, R.J. Langenberg³⁵, A.J. Lankford¹⁶⁸, F. Lanni²⁹, K. Lantzsch²⁴, A. Lanza^{68a}, A. Lapertosa^{53b,53a}, S. Laplace¹³³, J.F. Laporte¹⁴², T. Lari^{66a}, F. Lasagni Manghi^{23b,23a}, M. Lassnig³⁵, T.S. Lau^{61a}, A. Laudrain¹²⁹, M. Lavorgna^{67a,67b}, M. Lazzaroni^{66a,66b}, B. Le¹⁰², O. Le Dortz¹³³, E. Le Guirriec⁹⁹, E.P. Le Quilleuc¹⁴², M. LeBlanc⁷, T. LeCompte⁶, F. Ledroit-Guillon⁵⁶, C.A. Lee²⁹, G.R. Lee^{144a}, L. Lee⁵⁷, S.C. Lee¹⁵⁵, B. Lefebvre¹⁰¹, M. Lefebvre¹⁷³, F. Legger¹¹², C. Leggett¹⁸, K. Lehmann¹⁴⁹, N. Lehmann¹⁷⁹, G. Lehmann Miotto³⁵, W.A. Leight⁴⁴, A. Leisos^{159,w}, M.A.L. Leite^{78d}, R. Leitner¹⁴⁰, D. Lellouch¹⁷⁷, K.J.C. Leney⁹², T. Lenz²⁴, B. Lenzi³⁵, R. Leone⁷, S. Leone^{69a}, C. Leonidopoulos⁴⁸, G. Lerner¹⁵³, C. Leroy¹⁰⁷, R. Les¹⁶⁴, A.A.J. Lesage¹⁴², C.G. Lester³¹, M. Levchenko¹³⁵, J. Levêque⁵, D. Levin¹⁰³, L.J. Levinson¹⁷⁷, D. Lewis⁹⁰, B. Li^{15b}, B. Li¹⁰³, C-Q. Li^{58a,am}, H. Li^{58a}, H. Li^{58b}, L. Li^{58c}, M. Li^{15a}, Q. Li^{15d}, Q.Y. Li^{58a}, S. Li^{58d,58c}, X. Li^{58c}, Y. Li¹⁴⁸, Z. Liang^{15a}, B. Liberti^{71a}, A. Liblong¹⁶⁴, K. Lie^{61c}, S. Liem¹¹⁸, A. Limosani¹⁵⁴, C.Y. Lin³¹, K. Lin¹⁰⁴, T.H. Lin⁹⁷, R.A. Linck⁶³, J.H. Lindon²¹, B.E. Lindquist¹⁵², A.L. Lionti⁵², E. Lipeles¹³⁴, A. Lipniacka¹⁷, M. Lisovyi^{59b}, T.M. Liss^{170,as}, A. Lister¹⁷², A.M. Litke¹⁴³, J.D. Little⁸, B. Liu⁷⁶, B.L Liu⁶, H.B. Liu²⁹, H. Liu¹⁰³, J.B. Liu^{58a}, J.K.K. Liu¹³², K. Liu¹³³, M. Liu^{58a}, P. Liu¹⁸, Y. Liu^{15a}, Y.L. Liu^{58a}, Y.W. Liu^{58a}, M. Livan^{68a,68b}, A. Lleres⁵⁶, J. Llorente Merino^{15a}, S.L. Lloyd⁹⁰, C.Y. Lo^{61b}, F. Lo Sterzo⁴¹, E.M. Lobodzinska⁴⁴, P. Loch⁷, T. Lohse¹⁹, K. Lohwasser¹⁴⁶, M. Lokajicek¹³⁸, J.D. Long¹⁷⁰, R.E. Long⁸⁷, L. Longo^{65a,65b}, K.A. Looper¹²³, J.A. Lopez^{144b}, I. Lopez Paz⁹⁸, A. Lopez Solis¹⁴⁶, J. Lorenz¹¹², N. Lorenzo Martinez⁵, M. Losada²², P.J. Lösel¹¹², A. Lösle⁵⁰, X. Lou⁴⁴, X. Lou^{15a}, A. Lounis¹²⁹, J. Love⁶, P.A. Love⁸⁷, J.J. Lozano Bahilo¹⁷¹, H. Lu^{61a}, M. Lu^{58a}, Y.J. Lu⁶², H.J. Lubatti¹⁴⁵, C. Luci^{70a,70b}, A. Lucotte⁵⁶, C. Luedtke⁵⁰, F. Luehring⁶³, I. Luise¹³³, L. Luminari^{70a}, B. Lund-Jensen¹⁵¹, M.S. Lutz¹⁰⁰, P.M. Luzi¹³³, D. Lynn²⁹, R. Lysak¹³⁸, E. Lytken⁹⁴, F. Lyu^{15a}, V. Lyubushkin⁷⁷, T. Lyubushkina⁷⁷, H. Ma²⁹, L.L. Ma^{58b}, Y. Ma^{58b}, G. Maccarrone⁴⁹, A. Macchiolo¹¹³, C.M. Macdonald¹⁴⁶, J. Machado Miguens^{134,137b}, D. Madaffari¹⁷¹, R. Madar³⁷, W.F. Mader⁴⁶, N. Madysa⁴⁶, J. Maeda⁸⁰, K. Maekawa¹⁶⁰, S. Maeland¹⁷, T. Maeno²⁹, M. Maerker⁴⁶, A.S. Maevskiv¹¹¹, V. Magerl⁵⁰, D.J. Mahon³⁸, C. Maidantchik^{78b}, T. Maier¹¹², A. Maio^{137a,137b,137d}, O. Majersky^{28a}, S. Majewski¹²⁸, Y. Makida⁷⁹, N. Makovec¹²⁹, B. Malaescu¹³³, Pa. Malecki⁸², V.P. Maleev¹³⁵, F. Malek⁵⁶, U. Mallik⁷⁵, D. Malon⁶, C. Malone³¹, S. Maltezos¹⁰, S. Malyukov³⁵, J. Mamuzic¹⁷¹, G. Mancini⁴⁹, I. Mandić⁸⁹, J. Maneira^{137a}, L. Manhaes de Andrade Filho^{78a}, J. Manjarres Ramos⁴⁶, K.H. Mankinen⁹⁴, A. Mann¹¹², A. Manousos⁷⁴, B. Mansoulie¹⁴², S. Manzoni^{66a,66b},

A. Marantis¹⁵⁹, G. Marceca³⁰, L. March⁵², L. Marchese¹³², G. Marchiori¹³³, M. Marcisovsky¹³⁸,

C. Marcon⁹⁴, C.A. Marin Tobon³⁵, M. Marjanovic³⁷, F. Marroquim^{78b}, Z. Marshall¹⁸, M.U.F Martensson¹⁶⁹, S. Marti-Garcia¹⁷¹, C.B. Martin¹²³, T.A. Martin¹⁷⁵, V.J. Martin⁴⁸, B. Martin dit Latour¹⁷, M. Martinez^{14,z}, V.I. Martinez Outschoorn¹⁰⁰, S. Martin-Haugh¹⁴¹, V.S. Martoiu^{27b}, A.C. Martyniuk⁹², A. Marzin³⁵, L. Masetti⁹⁷, T. Mashimo¹⁶⁰, R. Mashinistov¹⁰⁸, J. Masik⁹⁸, A.L. Maslennikov^{120b,120a}, L.H. Mason¹⁰², L. Massa^{71a,71b}, P. Massarotti^{67a,67b}, P. Mastrandrea¹⁵², A. Mastroberardino^{40b,40a}, T. Masubuchi¹⁶⁰, P. Mättig²⁴, J. Maurer^{27b}, B. Maček⁸⁹, S.J. Maxfield⁸⁸, D.A. Maximov^{120b,120a}, R. Mazini¹⁵⁵, I. Maznas¹⁵⁹, S.M. Mazza¹⁴³, S.P. Mc Kee¹⁰³, A. McCarn⁴¹, T.G. McCarthy¹¹³, L.I. McClymont⁹², W.P. McCormack¹⁸, E.F. McDonald¹⁰², J.A. Mcfayden³⁵, G. Mchedlidze⁵¹, M.A. McKay⁴¹, K.D. McLean¹⁷³, S.J. McMahon¹⁴¹, P.C. McNamara¹⁰², C.J. McNicol¹⁷⁵, R.A. McPherson^{173,ad}, J.E. Mdhluli^{32c}, Z.A. Meadows¹⁰⁰, S. Meehan¹⁴⁵, T.M. Megy⁵⁰, S. Mehlhase¹¹², A. Mehta⁸⁸, T. Meideck⁵⁶, B. Meirose⁴², D. Melini^{171,h}, B.R. Mellado Garcia^{32c}, J.D. Mellenthin⁵¹, M. Melo^{28a}, F. Meloni⁴⁴, A. Melzer²⁴, S.B. Menary⁹⁸, E.D. Mendes Gouveia^{137a}, L. Meng⁸⁸, X.T. Meng¹⁰³, S. Menke¹¹³, E. Meoni^{40b,40a}, S. Mergelmeyer¹⁹, S.A.M. Merkt¹³⁶, C. Merlassino²⁰, P. Mermod⁵², L. Merola^{67a,67b}, C. Meroni^{66a}, F.S. Merritt³⁶, A. Messina^{70a,70b}, J. Metcalfe⁶, A.S. Mete¹⁶⁸, C. Meyer⁶³, J. Meyer¹⁵⁷, J-P. Meyer¹⁴², H. Meyer Zu Theenhausen^{59a}, F. Miano¹⁵³, R.P. Middleton¹⁴¹, L. Mijović⁴⁸, G. Mikenberg¹⁷⁷, M. Mikestikova¹³⁸, M. Mikuž⁸⁹, M. Milesi¹⁰², A. Milic¹⁶⁴, D.A. Millar⁹⁰, D.W. Miller³⁶, A. Milov¹⁷⁷, D.A. Milstead^{43a,43b}, R.A. Mina^{150,r}, A.A. Minaenko¹²¹, M. Miñano Moya¹⁷¹, I.A. Minashvili^{156b}, A.I. Mincer¹²², B. Mindur^{81a}, M. Mineev⁷⁷, Y. Minegishi¹⁶⁰, Y. Ming¹⁷⁸, L.M. Mir¹⁴, A. Mirto^{65a,65b}, K.P. Mistry¹³⁴, T. Mitani¹⁷⁶, J. Mitrevski¹¹², V.A. Mitsou¹⁷¹, M. Mittal^{58c}, A. Miucci²⁰, P.S. Miyagawa¹⁴⁶, A. Mizukami⁷⁹, J.U. Mjörnmark⁹⁴, T. Mkrtchyan¹⁸¹, M. Mlynarikova¹⁴⁰, T. Moa^{43a,43b}, K. Mochizuki¹⁰⁷, P. Mogg⁵⁰, S. Mohapatra³⁸, S. Molander^{43a,43b}, R. Moles-Valls²⁴, M.C. Mondragon¹⁰⁴, K. Mönig⁴⁴, J. Monk³⁹, E. Monnier⁹⁹, A. Montalbano¹⁴⁹, J. Montejo Berlingen³⁵, F. Monticelli⁸⁶, S. Monzani^{66a}, N. Morange¹²⁹, D. Moreno²², M. Moreno Llácer³⁵, P. Morettini^{53b}, M. Morgenstern¹¹⁸, S. Morgenstern⁴⁶, D. Mori¹⁴⁹, M. Morii⁵⁷, M. Morinaga¹⁷⁶, V. Morisbak¹³¹, A.K. Morley³⁵, G. Mornacchi³⁵, A.P. Morris⁹², J.D. Morris⁹⁰, L. Morvaj¹⁵², P. Moschovakos¹⁰, M. Mosidze^{156b}, H.J. Moss¹⁴⁶, J. Moss^{150,o}, K. Motohashi¹⁶², R. Mount¹⁵⁰, E. Mountricha³⁵, E.J.W. Moyse¹⁰⁰, S. Muanza⁹⁹, F. Mueller¹¹³, J. Mueller¹³⁶, R.S.P. Mueller¹¹², D. Muenstermann⁸⁷, G.A. Mullier⁹⁴, F.J. Munoz Sanchez⁹⁸, P. Murin^{28b}, W.J. Murray^{175,141}, A. Murrone^{66a,66b}, M. Muškinja⁸⁹, C. Mwewa^{32a}, A.G. Myagkov^{121,ao}, J. Myers¹²⁸, M. Myska¹³⁹, B.P. Nachman¹⁸, O. Nackenhorst⁴⁵, K. Nagai¹³², K. Nagano⁷⁹, Y. Nagasaka⁶⁰, M. Nagel⁵⁰, E. Nagy⁹⁹, A.M. Nairz³⁵, Y. Nakahama¹¹⁵, K. Nakamura⁷⁹, T. Nakamura¹⁶⁰, I. Nakano¹²⁴, H. Nanjo¹³⁰, F. Napolitano^{59a}, R.F. Naranjo Garcia⁴⁴, R. Narayan¹¹, D.I. Narrias Villar^{59a}, I. Naryshkin¹³⁵, T. Naumann⁴⁴, G. Navarro²², R. Nayyar⁷, H.A. Neal^{103,*}, P.Y. Nechaeva¹⁰⁸, T.J. Neep¹⁴², A. Negri^{68a,68b}, M. Negrini^{23b}, S. Nektarijevic¹¹⁷, C. Nellist⁵¹, M.E. Nelson¹³², S. Nemecek¹³⁸, P. Nemethy¹²², M. Nessi^{35,f}, M.S. Neubauer¹⁷⁰, M. Neumann¹⁷⁹, P.R. Newman²¹, T.Y. Ng^{61c}, Y.S. Ng¹⁹, Y.W.Y. Ng¹⁶⁸, H.D.N. Nguyen⁹⁹, T. Nguyen Manh¹⁰⁷, E. Nibigira³⁷, R.B. Nickerson¹³², R. Nicolaidou¹⁴², D.S. Nielsen³⁹, J. Nielsen¹⁴³, N. Nikiforou¹¹, V. Nikolaenko^{121,ao}, I. Nikolic-Audit¹³³, K. Nikolopoulos²¹, P. Nilsson²⁹, H.R. Nindhito⁵², Y. Ninomiya⁷⁹, A. Nisati^{70a}, N. Nishu^{58c}, R. Nisius¹¹³, I. Nitsche⁴⁵, T. Nitta¹⁷⁶, T. Nobe¹⁶⁰, Y. Noguchi⁸³, M. Nomachi¹³⁰, I. Nomidis¹³³, M.A. Nomura²⁹, T. Nooney⁹⁰, M. Nordberg³⁵, N. Norjoharuddeen¹³², T. Novak⁸⁹, O. Novgorodova⁴⁶, R. Novotny¹³⁹, L. Nozka¹²⁷, K. Ntekas¹⁶⁸, E. Nurse⁹², F. Nuti¹⁰², F.G. Oakham^{33,av}, H. Oberlack¹¹³, J. Ocariz¹³³, A. Ochi⁸⁰, I. Ochoa³⁸, J.P. Ochoa-Ricoux^{144a}, K. O'Connor²⁶, S. Oda⁸⁵, S. Odaka⁷⁹, S. Oerdek⁵¹, A. Oh⁹⁸, S.H. Oh⁴⁷, C.C. Ohm¹⁵¹, H. Oide^{53b,53a}, M.L. Ojeda¹⁶⁴, H. Okawa¹⁶⁶, Y. Okazaki⁸³, Y. Okumura¹⁶⁰, T. Okuyama⁷⁹,

A. Olariu^{27b}, L.F. Oleiro Seabra^{137a}, S.A. Olivares Pino^{144a}, D. Oliveira Damazio²⁹, J.L. Oliver¹,

M.J.R. Olsson³⁶, A. Olszewski⁸², J. Olszowska⁸², D.C. O'Neil¹⁴⁹, A. Onofre^{137a,137e}, K. Onogi¹¹⁵, P.U.E. Onyisi¹¹, H. Oppen¹³¹, M.J. Oreglia³⁶, G.E. Orellana⁸⁶, Y. Oren¹⁵⁸, D. Orestano^{72a,72b}, E.C. Orgill⁹⁸, N. Orlando^{61b}, A.A. O'Rourke⁴⁴, R.S. Orr¹⁶⁴, B. Osculati^{53b,53a,*}, V. O'Shea⁵⁵, R. Ospanov^{58a}, G. Otero y Garzon³⁰, H. Otono⁸⁵, M. Ouchrif^{34d}, F. Ould-Saada¹³¹, A. Ouraou¹⁴², Q. Ouyang^{15a}, M. Owen⁵⁵, R.E. Owen²¹, V.E. Ozcan^{12c}, N. Ozturk⁸, J. Pacalt¹²⁷, H.A. Pacey³¹, K. Pachal¹⁴⁹, A. Pacheco Pages¹⁴, L. Pacheco Rodriguez¹⁴², C. Padilla Aranda¹⁴, S. Pagan Griso¹⁸, M. Paganini¹⁸⁰, G. Palacino⁶³, S. Palazzo⁴⁸, S. Palestini³⁵, M. Palka^{81b}, D. Pallin³⁷, I. Panagoulias¹⁰, C.E. Pandini³⁵, J.G. Panduro Vazquez⁹¹, P. Pani³⁵, G. Panizzo^{64a,64c}, L. Paolozzi⁵², T.D. Papadopoulou¹⁰, K. Papageorgiou^{9,k}, A. Paramonov⁶, D. Paredes Hernandez^{61b}, S.R. Paredes Saenz¹³², B. Parida¹⁶³, T.H. Park³³, A.J. Parker⁸⁷, K.A. Parker⁴⁴, M.A. Parker³¹, F. Parodi^{53b,53a}, J.A. Parsons³⁸, U. Parzefall⁵⁰, V.R. Pascuzzi¹⁶⁴, J.M.P. Pasner¹⁴³, E. Pasqualucci^{70a}, S. Passaggio^{53b}, F. Pastore⁹¹, P. Pasuwan^{43a,43b}, S. Pataraia⁹⁷, J.R. Pater⁹⁸, A. Pathak^{178,1}, T. Pauly³⁵, B. Pearson¹¹³, M. Pedersen¹³¹. L. Pedraza Diaz¹¹⁷, R. Pedro^{137a,137b}, S.V. Peleganchuk^{120b,120a}, O. Penc¹³⁸, C. Peng^{61b}, C. Peng^{15d}, H. Peng^{58a}, B.S. Peralva^{78a}, M.M. Perego¹²⁹, A.P. Pereira Peixoto^{137a}, L. Pereira Sanchez^{43b}, D.V. Perepelitsa²⁹, F. Peri¹⁹, L. Perini^{66a,66b}, H. Pernegger³⁵, S. Perrella^{67a,67b}, V.D. Peshekhonov^{77,*}, K. Peters⁴⁴, R.F.Y. Peters⁹⁸, B.A. Petersen³⁵, T.C. Petersen³⁹, E. Petit⁵⁶, A. Petridis¹, C. Petridou¹⁵⁹, P. Petroff¹²⁹, M. Petrov¹³², F. Petrucci^{72a,72b}, M. Pettee¹⁸⁰, N.E. Pettersson¹⁰⁰, A. Peyaud¹⁴², R. Pezoa^{144b}, T. Pham¹⁰², F.H. Phillips¹⁰⁴, P.W. Phillips¹⁴¹, M.W. Phipps¹⁷⁰, G. Piacquadio¹⁵², E. Pianori¹⁸, A. Picazio¹⁰⁰, R.H. Pickles⁹⁸, R. Piegaia³⁰, J.E. Pilcher³⁶, A.D. Pilkington⁹⁸, M. Pinamonti^{71a,71b}, J.L. Pinfold³, M. Pitt¹⁷⁷, L. Pizzimento^{71a,71b}, M.-A. Pleier²⁹, V. Pleskot¹⁴⁰, E. Plotnikova⁷⁷, D. Pluth⁷⁶, P. Podberezko^{120b,120a}, R. Poettgen⁹⁴, R. Poggi⁵², L. Poggioli¹²⁹, I. Pogrebnyak¹⁰⁴, D. Pohl²⁴, I. Pokharel⁵¹, G. Polesello^{68a}, A. Poley¹⁸, A. Policicchio^{70a,70b}, R. Polifka³⁵, A. Polini^{23b}, C.S. Pollard⁴⁴, V. Polychronakos²⁹, D. Ponomarenko¹¹⁰, L. Pontecorvo³⁵, G.A. Popeneciu^{27d}, D.M. Portillo Quintero¹³³, S. Pospisil¹³⁹, K. Potamianos⁴⁴, I.N. Potrap⁷⁷, C.J. Potter³¹, H. Potti¹¹, T. Poulsen⁹⁴, J. Poveda³⁵, T.D. Powell¹⁴⁶, M.E. Pozo Astigarraga³⁵, P. Pralavorio⁹⁹, S. Prell⁷⁶, D. Price⁹⁸, M. Primavera^{65a}, S. Prince¹⁰¹, M.L. Proffitt¹⁴⁵, N. Proklova¹¹⁰, K. Prokofiev^{61c}, F. Prokoshin^{144b}, S. Protopopescu²⁹, J. Proudfoot⁶, M. Przybycien^{81a}, A. Puri¹⁷⁰, P. Puzo¹²⁹, J. Qian¹⁰³, Y. Qin⁹⁸, A. Quadt⁵¹, M. Queitsch-Maitland⁴⁴, A. Qureshi¹, P. Rados¹⁰², F. Ragusa^{66a,66b}, G. Rahal⁹⁵, J.A. Raine⁵², S. Rajagopalan²⁹, A. Ramirez Morales⁹⁰, K. Ran^{15a}, T. Rashid¹²⁹, S. Raspopov⁵, M.G. Ratti^{66a,66b}, D.M. Rauch⁴⁴, F. Rauscher¹¹², S. Rave⁹⁷, B. Ravina¹⁴⁶, I. Ravinovich¹⁷⁷, J.H. Rawling⁹⁸, M. Raymond³⁵, A.L. Read¹³¹, N.P. Readioff⁵⁶, M. Reale^{65a,65b}, D.M. Rebuzzi^{68a,68b}, A. Redelbach¹⁷⁴, G. Redlinger²⁹, R. Reece¹⁴³, R.G. Reed^{32c}, K. Reeves⁴², L. Rehnisch¹⁹, J. Reichert¹³⁴, D. Reikher¹⁵⁸, A. Reiss⁹⁷, A. Rej¹⁴⁸, C. Rembser³⁵, H. Ren^{15d}, M. Rescigno^{70a}, S. Resconi^{66a}, E.D. Resseguie¹³⁴, S. Rettie¹⁷², E. Reynolds²¹, O.L. Rezanova^{120b,120a}, P. Reznicek¹⁴⁰, E. Ricci^{73a,73b}, R. Richter¹¹³, S. Richter⁴⁴, E. Richter-Was^{81b}, O. Ricken²⁴, M. Ridel¹³³, P. Rieck¹¹³, C.J. Riegel¹⁷⁹, O. Rifki⁴⁴, M. Rijssenbeek¹⁵², A. Rimoldi^{68a,68b}, M. Rimoldi²⁰, L. Rinaldi^{23b}, G. Ripellino¹⁵¹, B. Ristić⁸⁷, E. Ritsch³⁵, I. Riu¹⁴, J.C. Rivera Vergara^{144a}, F. Rizatdinova¹²⁶, E. Rizvi⁹⁰, C. Rizzi¹⁴, R.T. Roberts⁹⁸, S.H. Robertson^{101,ad}, D. Robinson³¹, J.E.M. Robinson⁴⁴, A. Robson⁵⁵, E. Rocco⁹⁷, C. Roda^{69a,69b}, Y. Rodina⁹⁹, S. Rodriguez Bosca¹⁷¹, A. Rodriguez Perez¹⁴, D. Rodriguez Rodriguez¹⁷¹, A.M. Rodríguez Vera^{165b}, S. Roe³⁵, C.S. Rogan⁵⁷, O. Røhne¹³¹, R. Röhrig¹¹³, C.P.A. Roland⁶³, J. Roloff⁵⁷, A. Romaniouk¹¹⁰, M. Romano^{23b,23a}, N. Rompotis⁸⁸, M. Ronzani¹²², L. Roos¹³³, S. Rosati^{70a}, K. Rosbach⁵⁰, N-A. Rosien⁵¹, B.J. Rosser¹³⁴, E. Rossi⁴⁴, E. Rossi^{72a,72b}, E. Rossi^{67a,67b}, L.P. Rossi^{53b}, L. Rossini^{66a,66b}, J.H.N. Rosten³¹, R. Rosten¹⁴, M. Rotaru^{27b}, J. Rothberg¹⁴⁵, D. Rousseau¹²⁹, D. Roy^{32c}, A. Rozanov⁹⁹, Y. Rozen¹⁵⁷, X. Ruan^{32c},

F. Rubbo¹⁵⁰, F. Rühr⁵⁰, A. Ruiz-Martinez¹⁷¹, Z. Rurikova⁵⁰, N.A. Rusakovich⁷⁷, H.L. Russell¹⁰¹,

J.P. Rutherfoord⁷, E.M. Rüttinger^{44,m}, Y.F. Ryabov¹³⁵, M. Rybar³⁸, G. Rybkin¹²⁹, S. Ryu⁶, A. Ryzhov¹²¹, G.F. Rzehorz⁵¹, P. Sabatini⁵¹, G. Sabato¹¹⁸, S. Sacerdoti¹²⁹, H.F-W. Sadrozinski¹⁴³, R. Sadykov⁷⁷, F. Safai Tehrani^{70a}, P. Saha¹¹⁹, M. Sahinsoy^{59a}, A. Sahu¹⁷⁹, M. Saimpert⁴⁴, M. Saito¹⁶⁰, T. Saito¹⁶⁰, H. Sakamoto¹⁶⁰, A. Sakharov^{122,an}, D. Salamani⁵², G. Salamanna^{72a,72b}, J.E. Salazar Loyola^{144b}, P.H. Sales De Bruin¹⁶⁹, D. Salihagic¹¹³, A. Salnikov¹⁵⁰, J. Salt¹⁷¹, D. Salvatore^{40b,40a}, F. Salvatore¹⁵³, A. Salvucci^{61a,61b,61c}, A. Salzburger³⁵, J. Samarati³⁵, D. Sammel⁵⁰, D. Sampsonidis¹⁵⁹, D. Sampsonidou¹⁵⁹, J. Sánchez¹⁷¹, A. Sanchez Pineda^{64a,64c}, H. Sandaker¹³¹, C.O. Sander⁴⁴, M. Sandhoff¹⁷⁹, C. Sandoval²², D.P.C. Sankey¹⁴¹, M. Sannino^{53b,53a}, Y. Sano¹¹⁵, A. Sansoni⁴⁹, C. Santoni³⁷, H. Santos^{137a}, I. Santoyo Castillo¹⁵³, A. Santra¹⁷¹, A. Sapronov⁷⁷, J.G. Saraiva^{137a,137d}, O. Sasaki⁷⁹, K. Sato¹⁶⁶, E. Sauvan⁵, P. Savard^{164,av}, N. Savic¹¹³, R. Sawada¹⁶⁰, C. Sawyer¹⁴¹, L. Sawyer^{93,al}, C. Sbarra^{23b}, A. Sbrizzi^{23a}, T. Scanlon⁹², J. Schaarschmidt¹⁴⁵, P. Schacht¹¹³, B.M. Schachtner¹¹², D. Schaefer³⁶, L. Schaefer¹³⁴, J. Schaeffer⁹⁷, S. Schaepe³⁵, U. Schäfer⁹⁷, A.C. Schaffer¹²⁹, D. Schaile¹¹², R.D. Schamberger¹⁵², N. Scharmberg⁹⁸, V.A. Schegelsky¹³⁵, D. Scheirich¹⁴⁰, F. Schenck¹⁹, M. Schernau¹⁶⁸, C. Schiavi^{53b,53a}, S. Schier¹⁴³, L.K. Schildgen²⁴, Z.M. Schillaci²⁶, E.J. Schioppa³⁵, M. Schioppa^{40b,40a}, K.E. Schleicher⁵⁰, S. Schlenker³⁵, K.R. Schmidt-Sommerfeld¹¹³, K. Schmieden³⁵, C. Schmitt⁹⁷, S. Schmitt⁴⁴, S. Schmitz⁹⁷, J.C. Schmoeckel⁴⁴, U. Schnoor⁵⁰, L. Schoeffel¹⁴², A. Schoening^{59b}, E. Schopf¹³², M. Schott⁹⁷. J.F.P. Schouwenberg¹¹⁷, J. Schovancova³⁵, S. Schramm⁵², A. Schulte⁹⁷, H-C. Schultz-Coulon^{59a}, M. Schumacher⁵⁰, B.A. Schumm¹⁴³, Ph. Schune¹⁴², A. Schwartzman¹⁵⁰, T.A. Schwarz¹⁰³, Ph. Schwemling¹⁴², R. Schwienhorst¹⁰⁴, A. Sciandra²⁴, G. Sciolla²⁶, M. Scornajenghi^{40b,40a}, F. Scuri^{69a}, F. Scutti¹⁰², L.M. Scyboz¹¹³, C.D. Sebastiani^{70a,70b}, P. Seema¹⁹, S.C. Seidel¹¹⁶, A. Seiden¹⁴³, T. Seiss³⁶, J.M. Seixas^{78b}, G. Sekhniaidze^{67a}, K. Sekhon¹⁰³, S.J. Sekula⁴¹, N. Semprini-Cesari^{23b,23a}, S. Sen⁴⁷, S. Senkin³⁷, C. Serfon¹³¹, L. Serin¹²⁹, L. Serkin^{64a,64b}, M. Sessa^{58a}, H. Severini¹²⁵, F. Sforza¹⁶⁷, A. Sfyrla⁵², E. Shabalina⁵¹, J.D. Shahinian¹⁴³, N.W. Shaikh^{43a,43b}, D. Shaked Renous¹⁷⁷, L.Y. Shan^{15a}, R. Shang¹⁷⁰, J.T. Shank²⁵, M. Shapiro¹⁸, A.S. Sharma¹, A. Sharma¹³², P.B. Shatalov¹⁰⁹, K. Shaw¹⁵³, S.M. Shaw⁹⁸, A. Shcherbakova¹³⁵, Y. Shen¹²⁵, N. Sherafati³³, A.D. Sherman²⁵, P. Sherwood⁹², L. Shi^{155,ar}, S. Shimizu⁷⁹, C.O. Shimmin¹⁸⁰, Y. Shimogama¹⁷⁶, M. Shimojima¹¹⁴, I.P.J. Shipsey¹³², S. Shirabe⁸⁵, M. Shiyakova⁷⁷, J. Shlomi¹⁷⁷, A. Shmeleva¹⁰⁸, D. Shoaleh Saadi¹⁰⁷, M.J. Shochet³⁶, S. Shojaii¹⁰², D.R. Shope¹²⁵, S. Shrestha¹²³, E. Shulga¹¹⁰, P. Sicho¹³⁸, A.M. Sickles¹⁷⁰, P.E. Sidebo¹⁵¹, E. Sideras Haddad^{32c}, O. Sidiropoulou³⁵, A. Sidoti^{23b,23a}, F. Siegert⁴⁶, Dj. Sijacki¹⁶, J. Silva^{137a}, M. Silva Jr.¹⁷⁸, M.V. Silva Oliveira^{78a}, S.B. Silverstein^{43a}, S. Simion¹²⁹, E. Simioni⁹⁷, M. Simon⁹⁷, R. Simoniello⁹⁷, P. Sinervo¹⁶⁴, N.B. Sinev¹²⁸, M. Sioli^{23b,23a}, I. Siral¹⁰³, S.Yu. Sivoklokov¹¹¹, J. Sjölin^{43a,43b}, P. Skubic¹²⁵, M. Slater²¹, T. Slavicek¹³⁹, M. Slawinska⁸², K. Sliwa¹⁶⁷, R. Slovak¹⁴⁰, V. Smakhtin¹⁷⁷, B.H. Smart⁵, J. Smiesko^{28a}, N. Smirnov¹¹⁰, S.Yu. Smirnov¹¹⁰, Y. Smirnov¹¹⁰, L.N. Smirnova¹¹¹, O. Smirnova⁹⁴, J.W. Smith⁵¹, M. Smizanska⁸⁷, K. Smolek¹³⁹, A. Smykiewicz⁸², A.A. Snesarev¹⁰⁸, I.M. Snyder¹²⁸, S. Snyder²⁹, R. Sobie^{173,ad}, A.M. Soffa¹⁶⁸, A. Soffer¹⁵⁸, A. Søgaard⁴⁸, F. Sohns⁵¹, G. Sokhrannyi⁸⁹, C.A. Solans Sanchez³⁵, M. Solar¹³⁹, E.Yu. Soldatov¹¹⁰, U. Soldevila¹⁷¹, A.A. Solodkov¹²¹, A. Soloshenko⁷⁷, O.V. Solovyanov¹²¹, V. Solovyev¹³⁵, P. Sommer¹⁴⁶, H. Son¹⁶⁷, W. Song¹⁴¹, W.Y. Song^{165b}, A. Sopczak¹³⁹, F. Sopkova^{28b}, C.L. Sotiropoulou^{69a,69b}, S. Sottocornola^{68a,68b}, R. Soualah^{64a,64c,j}, A.M. Soukharev^{120b,120a}, D. South⁴⁴, S. Spagnolo^{65a,65b}, M. Spalla¹¹³, M. Spangenberg¹⁷⁵, F. Spanò⁹¹, D. Sperlich¹⁹, T.M. Spieker^{59a}, R. Spighi^{23b}, G. Spigo³⁵, L.A. Spiller¹⁰², D.P. Spiteri⁵⁵, M. Spousta¹⁴⁰, A. Stabile^{66a,66b}, R. Stamen^{59a}, S. Stamm¹⁹, E. Stanecka⁸², R.W. Stanek⁶, C. Stanescu^{72a}, B. Stanislaus¹³², M.M. Stanitzki⁴⁴, B. Stapf¹¹⁸, S. Stapnes¹³¹, E.A. Starchenko¹²¹, G.H. Stark¹⁴³, J. Stark⁵⁶, S.H Stark³⁹, P. Staroba¹³⁸, P. Starovoitov^{59a}, S. Stärz¹⁰¹, R. Staszewski⁸², M. Stegler⁴⁴, P. Steinberg²⁹, B. Stelzer¹⁴⁹,

H.J. Stelzer³⁵, O. Stelzer-Chilton^{165a}, H. Stenzel⁵⁴, T.J. Stevenson⁹⁰, G.A. Stewart³⁵, M.C. Stockton³⁵, G. Stoicea^{27b}, P. Stolte⁵¹, S. Stonjek¹¹³, A. Straessner⁴⁶, J. Strandberg¹⁵¹, S. Strandberg^{43a,43b}, M. Strauss¹²⁵, P. Strizenec^{28b}, R. Ströhmer¹⁷⁴, D.M. Strom¹²⁸, R. Stroynowski⁴¹, A. Strubig⁴⁸, S.A. Stucci²⁹, B. Stugu¹⁷, J. Stupak¹²⁵, N.A. Styles⁴⁴, D. Su¹⁵⁰, J. Su¹³⁶, S. Suchek^{59a}, Y. Sugaya¹³⁰, M. Suk¹³⁹, V.V. Sulin¹⁰⁸, M.J. Sullivan⁸⁸, D.M.S. Sultan⁵², S. Sultansoy^{4c}, T. Sumida⁸³, S. Sun¹⁰³, X. Sun³, K. Suruliz¹⁵³, C.J.E. Suster¹⁵⁴, M.R. Sutton¹⁵³, S. Suzuki⁷⁹, M. Svatos¹³⁸, M. Swiatlowski³⁶, S.P. Swift², A. Sydorenko⁹⁷, I. Sykora^{28a}, M. Sykora¹⁴⁰, T. Sykora¹⁴⁰, D. Ta⁹⁷, K. Tackmann^{44,aa}, J. Taenzer¹⁵⁸, A. Taffard¹⁶⁸, R. Tafirout^{165a}, E. Tahirovic⁹⁰, N. Taiblum¹⁵⁸, H. Takai²⁹, R. Takashima⁸⁴, E.H. Takasugi¹¹³, K. Takeda⁸⁰, T. Takeshita¹⁴⁷, Y. Takubo⁷⁹, M. Talby⁹⁹, A.A. Talyshev^{120b,120a}, J. Tanaka¹⁶⁰, M. Tanaka¹⁶², R. Tanaka¹²⁹, B.B. Tannenwald¹²³, S. Tapia Araya^{144b}, S. Tapprogge⁹⁷, A. Tarek Abouelfadl Mohamed¹³³, S. Tarem¹⁵⁷, G. Tarna^{27b,e}, G.F. Tartarelli^{66a}, P. Tas¹⁴⁰, M. Tasevsky¹³⁸, T. Tashiro⁸³, E. Tassi^{40b,40a}, A. Tavares Delgado^{137a,137b}, Y. Tayalati^{34e}, A.J. Taylor⁴⁸, G.N. Taylor¹⁰², P.T.E. Taylor¹⁰², W. Taylor^{165b}, A.S. Tee⁸⁷, R. Teixeira De Lima¹⁵⁰, P. Teixeira-Dias⁹¹, H. Ten Kate³⁵, J.J. Teoh¹¹⁸, S. Terada⁷⁹, K. Terashi¹⁶⁰, J. Terron⁹⁶, S. Terzo¹⁴, M. Testa⁴⁹, R.J. Teuscher^{164,ad}, S.J. Thais¹⁸⁰, T. Theveneaux-Pelzer⁴⁴, F. Thiele³⁹, D.W. Thomas⁹¹, J.P. Thomas²¹, A.S. Thompson⁵⁵, P.D. Thompson²¹, L.A. Thomsen¹⁸⁰, E. Thomson¹³⁴, Y. Tian³⁸, R.E. Ticse Torres⁵¹, V.O. Tikhomirov^{108,ap}, Yu.A. Tikhonov^{120b,120a}, S. Timoshenko¹¹⁰, P. Tipton¹⁸⁰, S. Tisserant⁹⁹, K. Todome¹⁶², S. Todorova-Nova⁵, S. Todt⁴⁶, J. Tojo⁸⁵, S. Tokár^{28a}, K. Tokushuku⁷⁹, E. Tolley¹²³, K.G. Tomiwa^{32c}, M. Tomoto¹¹⁵, L. Tompkins^{150,r}, K. Toms¹¹⁶, B. Tong⁵⁷ P. Tornambe⁵⁰, E. Torrence¹²⁸, H. Torres⁴⁶, E. Torró Pastor¹⁴⁵, C. Tosciri¹³², J. Toth^{99,ac}, F. Touchard⁹⁹, D.R. Tovey¹⁴⁶, C.J. Treado¹²², T. Trefzger¹⁷⁴, F. Tresoldi¹⁵³, A. Tricoli²⁹, I.M. Trigger^{165a}, S. Trincaz-Duvoid¹³³, W. Trischuk¹⁶⁴, B. Trocmé⁵⁶, A. Trofymov¹²⁹, C. Troncon^{66a}, M. Trovatelli¹⁷³, F. Trovato¹⁵³, L. Truong^{32b}, M. Trzebinski⁸², A. Trzupek⁸², F. Tsai⁴⁴, J.C-L. Tseng¹³², P.V. Tsiareshka^{105,aj}, A. Tsirigotis¹⁵⁹, N. Tsirintanis⁹, V. Tsiskaridze¹⁵², E.G. Tskhadadze^{156a}, I.I. Tsukerman¹⁰⁹, V. Tsulaia¹⁸, S. Tsuno⁷⁹, D. Tsybychev^{152,163}, Y. Tu^{61b}, A. Tudorache^{27b}, V. Tudorache^{27b}, T.T. Tulbure^{27a}, A.N. Tuna⁵⁷, S. Turchikhin⁷⁷, D. Turgeman¹⁷⁷, I. Turk Cakir^{4b,u}, R.T. Turra^{66a}, P.M. Tuts³⁸, S. Tzamarias¹⁵⁹, E. Tzovara⁹⁷, G. Ucchielli⁴⁵, I. Ueda⁷⁹, M. Ughetto^{43a,43b}, F. Ukegawa¹⁶⁶, G. Unal³⁵, A. Undrus²⁹, G. Unel¹⁶⁸, F.C. Ungaro¹⁰², Y. Unno⁷⁹, K. Uno¹⁶⁰, J. Urban^{28b}, P. Urquijo¹⁰², G. Usai⁸, J. Usui⁷⁹, L. Vacavant⁹⁹, V. Vacek¹³⁹, B. Vachon¹⁰¹, K.O.H. Vadla¹³¹, A. Vaidya⁹², C. Valderanis¹¹², E. Valdes Santurio^{43a,43b}, M. Valente⁵², S. Valentinetti^{23b,23a}, A. Valero¹⁷¹, L. Valéry⁴⁴, R.A. Vallance²¹, A. Vallier⁵, J.A. Valls Ferrer¹⁷¹, T.R. Van Daalen¹⁴, H. Van der Graaf¹¹⁸, P. Van Gemmeren⁶, I. Van Vulpen¹¹⁸, M. Vanadia^{71a,71b}, W. Vandelli³⁵, A. Vaniachine¹⁶³, P. Vankov¹¹⁸, R. Vari^{70a}, E.W. Varnes⁷, C. Varni^{53b,53a}, T. Varol⁴¹, D. Varouchas¹²⁹, K.E. Varvell¹⁵⁴, G.A. Vasquez^{144b}, J.G. Vasquez¹⁸⁰, F. Vazeille³⁷, D. Vazquez Furelos¹⁴, T. Vazquez Schroeder³⁵, J. Veatch⁵¹, V. Vecchio^{72a,72b}, L.M. Veloce¹⁶⁴, F. Veloso^{137a,137c}, S. Veneziano^{70a}, A. Ventura^{65a,65b}, N. Venturi³⁵, V. Vercesi^{68a}, M. Verducci^{72a,72b}, C.M. Vergel Infante⁷⁶, C. Vergis²⁴, W. Verkerke¹¹⁸, A.T. Vermeulen¹¹⁸, J.C. Vermeulen¹¹⁸, M.C. Vetterli^{149,av}, N. Viaux Maira^{144b}, M. Vicente Barreto Pinto⁵², I. Vichou^{170,*}, T. Vickey¹⁴⁶, O.E. Vickey Boeriu¹⁴⁶, G.H.A. Viehhauser¹³², S. Viel¹⁸, L. Vigani¹³², M. Villa^{23b,23a}, M. Villaplana Perez^{66a,66b}, E. Vilucchi⁴⁹, M.G. Vincter³³, V.B. Vinogradov⁷⁷, A. Vishwakarma⁴⁴, C. Vittori^{23b,23a}, I. Vivarelli¹⁵³, S. Vlachos¹⁰, M. Vogel¹⁷⁹, P. Vokac¹³⁹, G. Volpi¹⁴, S.E. von Buddenbrock^{32c}, E. Von Toerne²⁴, V. Vorobel¹⁴⁰, K. Vorobev¹¹⁰, M. Vos¹⁷¹, J.H. Vossebeld⁸⁸, N. Vranjes¹⁶, M. Vranjes Milosavljevic¹⁶, V. Vrba¹³⁹, M. Vreeswijk¹¹⁸,

T. Šfiligoj⁸⁹, R. Vuillermet³⁵, I. Vukotic³⁶, T. Ženiš^{28a}, L. Živković¹⁶, P. Wagner²⁴,

W. Wagner¹⁷⁹, J. Wagner-Kuhr¹¹², H. Wahlberg⁸⁶, S. Wahrmund⁴⁶, K. Wakamiya⁸⁰,

V.M. Walbrecht¹¹³, J. Walder⁸⁷, R. Walker¹¹², S.D. Walker⁹¹, W. Walkowiak¹⁴⁸, V. Wallangen^{43a,43b}, A.M. Wang⁵⁷, C. Wang^{58b}, F. Wang¹⁷⁸, H. Wang¹⁸, H. Wang³, J. Wang¹⁵⁴, J. Wang^{59b}, P. Wang⁴¹, Q. Wang¹²⁵, R.-J. Wang¹³³, R. Wang^{58a}, R. Wang⁶, S.M. Wang¹⁵⁵, W.T. Wang^{58a}, W. Wang^{15c,ae}, W.X. Wang^{58a,ae}, Y. Wang^{58a,am}, Z. Wang^{58c}, C. Wanotayaroj⁴⁴, A. Warburton¹⁰¹, C.P. Ward³¹, D.R. Wardrope⁹², A. Washbrook⁴⁸, P.M. Watkins²¹, A.T. Watson²¹, M.F. Watson²¹, G. Watts¹⁴⁵, S. Watts⁹⁸, B.M. Waugh⁹², A.F. Webb¹¹, S. Webb⁹⁷, C. Weber¹⁸⁰, M.S. Weber²⁰, S.A. Weber³³, S.M. Weber^{59a}, A.R. Weidberg¹³², J. Weingarten⁴⁵, M. Weirich⁹⁷, C. Weiser⁵⁰, P.S. Wells³⁵, T. Wenaus²⁹, T. Wengler³⁵, S. Wenig³⁵, N. Wermes²⁴, M.D. Werner⁷⁶, P. Werner³⁵, M. Wessels^{59a}, T.D. Weston²⁰, K. Whalen¹²⁸, N.L. Whallon¹⁴⁵, A.M. Wharton⁸⁷, A.S. White¹⁰³, A. White⁸, M.J. White¹, R. White^{144b}, D. Whiteson¹⁶⁸, B.W. Whitmore⁸⁷, F.J. Wickens¹⁴¹, W. Wiedenmann¹⁷⁸, M. Wielers¹⁴¹, C. Wiglesworth³⁹, L.A.M. Wiik-Fuchs⁵⁰, F. Wilk⁹⁸, H.G. Wilkens³⁵, L.J. Wilkins⁹¹, H.H. Williams¹³⁴, S. Williams³¹, C. Willis¹⁰⁴, S. Willocq¹⁰⁰, J.A. Wilson²¹, I. Wingerter-Seez⁵, E. Winkels¹⁵³, F. Winklmeier¹²⁸, O.J. Winston¹⁵³, B.T. Winter⁵⁰, M. Wittgen¹⁵⁰, M. Wobisch⁹³, A. Wolf⁹⁷, T.M.H. Wolf¹¹⁸, R. Wolff⁹⁹, J. Wollrath⁵⁰, M.W. Wolter⁸², H. Wolters^{137a,137c}, V.W.S. Wong¹⁷², N.L. Woods¹⁴³, S.D. Worm²¹, B.K. Wosiek⁸², K.W. Woźniak⁸², K. Wraight⁵⁵, M. Wu³⁶, S.L. Wu¹⁷⁸, X. Wu⁵², Y. Wu^{58a}, T.R. Wyatt⁹⁸, B.M. Wynne⁴⁸, S. Xella³⁹, Z. Xi¹⁰³, L. Xia¹⁷⁵, D. Xu^{15a}, H. Xu^{58a,e}, L. Xu²⁹, T. Xu¹⁴², W. Xu¹⁰³, Z. Xu¹⁵⁰, B. Yabsley¹⁵⁴, S. Yacoob^{32a}, K. Yajima¹³⁰, D.P. Yallup⁹², D. Yamaguchi¹⁶², Y. Yamaguchi¹⁶², A. Yamamoto⁷⁹, T. Yamanaka¹⁶⁰, F. Yamane⁸⁰, M. Yamatani¹⁶⁰, T. Yamazaki¹⁶⁰, Y. Yamazaki⁸⁰, Z. Yan²⁵, H.J. Yang^{58c,58d}, H.T. Yang¹⁸, S. Yang⁷⁵, Y. Yang¹⁶⁰, Z. Yang¹⁷, W-M. Yao¹⁸, Y.C. Yap⁴⁴, Y. Yasu⁷⁹, E. Yatsenko^{58c,58d}, J. Ye⁴¹, S. Ye²⁹, I. Yeletskikh⁷⁷, E. Yigitbasi²⁵, E. Yildirim⁹⁷, K. Yorita¹⁷⁶, K. Yoshihara¹³⁴, C.J.S. Young³⁵, C. Young¹⁵⁰, J. Yu⁸, J. Yu⁷⁶, X. Yue^{59a}, S.P.Y. Yuen²⁴, B. Zabinski⁸², G. Zacharis¹⁰, E. Zaffaroni⁵², R. Zaidan¹⁴, A.M. Zaitsev^{121,ao}, T. Zakareishvili^{156b}, N. Zakharchuk³³, S. Zambito⁵⁷, D. Zanzi³⁵, D.R. Zaripovas⁵⁵, S.V. Zeißner⁴⁵, C. Zeitnitz¹⁷⁹, G. Zemaityte¹³², J.C. Zeng¹⁷⁰, Q. Zeng¹⁵⁰, O. Zenin¹²¹, D. Zerwas¹²⁹, M. Zgubič¹³², D.F. Zhang^{58b}, D. Zhang¹⁰³, F. Zhang¹⁷⁸, G. Zhang^{58a}, G. Zhang^{15b}, H. Zhang^{15c}, J. Zhang⁶, L. Zhang^{15c}, L. Zhang^{58a}, M. Zhang¹⁷⁰, P. Zhang^{15c}, R. Zhang^{58a}, R. Zhang²⁴, X. Zhang^{58b}, Y. Zhang^{15d}, Z. Zhang¹²⁹, P. Zhao⁴⁷, Y. Zhao^{58b,129,ak}, Z. Zhao^{58a}, A. Zhemchugov⁷⁷, Z. Zheng¹⁰³, D. Zhong¹⁷⁰, B. Zhou¹⁰³, C. Zhou¹⁷⁸, M.S. Zhou^{15d}, M. Zhou¹⁵², N. Zhou^{58c}, Y. Zhou⁷, C.G. Zhu^{58b}, H.L. Zhu^{58a}, H. Zhu^{15a}, J. Zhu¹⁰³, Y. Zhu^{58a}, X. Zhuang^{15a}, K. Zhukov¹⁰⁸, V. Zhulanov^{120b,120a}, A. Zibell¹⁷⁴, D. Zieminska⁶³, N.I. Zimine⁷⁷, S. Zimmermann⁵⁰, Z. Zinonos¹¹³, M. Ziolkowski¹⁴⁸, G. Zobernig¹⁷⁸, A. Zoccoli^{23b,23a}, K. Zoch⁵¹, T.G. Zorbas¹⁴⁶, R. Zou³⁶, M. Zur Nedden¹⁹, L. Zwalinski³⁵

- ¹ Department of Physics, University of Adelaide, Adelaide; Australia
- ² Physics Department, SUNY Albany, Albany NY; United States of America
- ³ Department of Physics, University of Alberta, Edmonton AB; Canada
- ⁴ Department of Physics^(a), Ankara University, Ankara; Istanbul Aydin University^(b), Istanbul; Division of Physics^(c), TOBB University of Economics and Technology, Ankara; Turkey
- ⁵ LAPP, Université Grenoble Alpes, Université Savoie Mont Blanc, CNRS/IN2P3, Annecy; France
- ⁶ High Energy Physics Division, Argonne National Laboratory, Argonne IL; United States of America
- ⁷ Department of Physics, University of Arizona, Tucson AZ; United States of America
- ⁸ Department of Physics, University of Texas at Arlington, Arlington TX; United States of America
- ⁹ Physics Department, National and Kapodistrian University of Athens, Athens; Greece
- ¹⁰ Physics Department, National Technical University of Athens, Zografou; Greece
- ¹¹ Department of Physics, University of Texas at Austin, Austin TX; United States of America
- ¹² Bahcesehir University^(a), Faculty of Engineering and Natural Sciences, Istanbul; Istanbul Bilgi University^(b), Faculty of Engineering and Natural Sciences, Istanbul; Department of Physics^(c), Bogazici University, Istanbul; Department of Physics Engineering^(d), Gaziantep University, Gaziantep; Turkey

- ¹³ Institute of Physics, Azerbaijan Academy of Sciences, Baku; Azerbaijan
- ¹⁴ Institut de Física d'Altes Energies (IFAE), Barcelona Institute of Science and Technology, Barcelona; Spain
- ¹⁵ Institute of High Energy Physics^(a), Chinese Academy of Sciences, Beijing; Physics Department^(b), Tsinghua University, Beijing; Department of Physics^(c), Nanjing University, Nanjing; University of Chinese Academy of Science (UCAS)^(d), Beijing; China
- ¹⁶ Institute of Physics, University of Belgrade, Belgrade; Serbia
- ¹⁷ Department for Physics and Technology, University of Bergen, Bergen; Norway
- ¹⁸ Physics Division, Lawrence Berkeley National Laboratory and University of California, Berkeley CA; United States of America
- ¹⁹ Institut für Physik, Humboldt Universität zu Berlin, Berlin; Germany
- ²⁰ Albert Einstein Center for Fundamental Physics and Laboratory for High Energy Physics, University of Bern, Bern; Switzerland
- ²¹ School of Physics and Astronomy, University of Birmingham, Birmingham; United Kingdom
- ²² Centro de Investigaciónes, Universidad Antonio Nariño, Bogota; Colombia
- ²³ Dipartimento di Fisica e Astronomia^(a), Università di Bologna, Bologna; INFN Sezione di Bologna^(b); Italy
- ²⁴ Physikalisches Institut, Universität Bonn, Bonn; Germany
- ²⁵ Department of Physics, Boston University, Boston MA; United States of America
- ²⁶ Department of Physics, Brandeis University, Waltham MA; United States of America
- ²⁷ Transilvania University of Brasov^(a), Brasov; Horia Hulubei National Institute of Physics and Nuclear Engineering^(b), Bucharest; Department of Physics^(c), Alexandru Ioan Cuza University of Iasi, Iasi; National Institute for Research and Development of Isotopic and Molecular Technologies^(d), Physics Department, Cluj-Napoca; University Politehnica Bucharest^(e), Bucharest; West University in Timisoara^(f), Timisoara; Romania
- ²⁸ Faculty of Mathematics^(a), Physics and Informatics, Comenius University, Bratislava; Department of Subnuclear Physics^(b), Institute of Experimental Physics of the Slovak Academy of Sciences, Kosice; Slovak Republic
- ²⁹ Physics Department, Brookhaven National Laboratory, Upton NY; United States of America
- ³⁰ Departamento de Física, Universidad de Buenos Aires, Buenos Aires; Argentina
- ³¹ Cavendish Laboratory, University of Cambridge, Cambridge; United Kingdom
- ³² Department of Physics^(a), University of Cape Town, Cape Town; Department of Mechanical Engineering Science^(b), University of Johannesburg, Johannesburg; School of Physics^(c), University of the Witwatersrand, Johannesburg; South Africa
- ³³ Department of Physics, Carleton University, Ottawa ON; Canada
- ³⁴ Faculté des Sciences Ain Chock^(a), Réseau Universitaire de Physique des Hautes Energies Université Hassan II, Casablanca; Centre National de l'Energie des Sciences Techniques Nucleaires (CNESTEN)^(b), Rabat; Faculté des Sciences Semlalia^(c), Université Cadi Ayyad, LPHEA-Marrakech; Faculté des Sciences^(d), Université Mohamed Premier and LPTPM, Oujda; Faculté des sciences^(e), Université Mohammed V, Rabat; Morocco
- ³⁵ CERN, Geneva; Switzerland
- ³⁶ Enrico Fermi Institute, University of Chicago, Chicago IL; United States of America
- ³⁷ LPC, Université Clermont Auvergne, CNRS/IN2P3, Clermont-Ferrand; France
- ³⁸ Nevis Laboratory, Columbia University, Irvington NY; United States of America
- ³⁹ Niels Bohr Institute, University of Copenhagen, Copenhagen; Denmark
- ⁴⁰ Dipartimento di Fisica^(a), Università della Calabria, Rende; INFN Gruppo Collegato di Cosenza^(b), Laboratori Nazionali di Frascati; Italy
- ⁴¹ Physics Department, Southern Methodist University, Dallas TX; United States of America
- ⁴² Physics Department, University of Texas at Dallas, Richardson TX; United States of America
- ⁴³ Department of Physics^(a), Stockholm University; Oskar Klein Centre^(b), Stockholm; Sweden
- ⁴⁴ Deutsches Elektronen-Synchrotron DESY, Hamburg and Zeuthen; Germany
- ⁴⁵ Lehrstuhl für Experimentelle Physik IV, Technische Universität Dortmund, Dortmund; Germany

- ⁴⁶ Institut für Kern- und Teilchenphysik, Technische Universität Dresden, Dresden; Germany
- ⁴⁷ Department of Physics, Duke University, Durham NC; United States of America
- ⁴⁸ SUPA School of Physics and Astronomy, University of Edinburgh, Edinburgh; United Kingdom
- ⁴⁹ INFN e Laboratori Nazionali di Frascati, Frascati; Italy
- ⁵⁰ Physikalisches Institut, Albert-Ludwigs-Universität Freiburg, Freiburg; Germany
- ⁵¹ II. Physikalisches Institut, Georg-August-Universität Göttingen, Göttingen; Germany
- ⁵² Département de Physique Nucléaire et Corpusculaire, Université de Genève, Genève; Switzerland
- ⁵³ Dipartimento di Fisica^(a), Università di Genova, Genova; INFN Sezione di Genova^(b); Italy
- ⁵⁴ II. Physikalisches Institut, Justus-Liebig-Universität Giessen, Giessen; Germany
- 55 SUPA School of Physics and Astronomy, University of Glasgow, Glasgow; United Kingdom
- ⁵⁶ LPSC, Université Grenoble Alpes, CNRS/IN2P3, Grenoble INP, Grenoble; France
- ⁵⁷ Laboratory for Particle Physics and Cosmology, Harvard University, Cambridge MA; United States of America
- ⁵⁸ Department of Modern Physics and State Key Laboratory of Particle Detection and Electronics^(a), University of Science and Technology of China, Hefei; Institute of Frontier and Interdisciplinary Science and Key Laboratory of Particle Physics and Particle Irradiation (MOE)^(b), Shandong University, Qingdao; School of Physics and Astronomy^(c), Shanghai Jiao Tong University, KLPPAC-MoE, SKLPPC, Shanghai; Tsung-Dao Lee Institute^(d), Shanghai; China
- ⁵⁹ Kirchhoff-Institut für Physik^(a), Ruprecht-Karls-Universität Heidelberg, Heidelberg; Physikalisches Institut^(b), Ruprecht-Karls-Universität Heidelberg, Heidelberg; Germany
- ⁶⁰ Faculty of Applied Information Science, Hiroshima Institute of Technology, Hiroshima; Japan
- ⁶¹ Department of Physics^(a), Chinese University of Hong Kong, Shatin, N.T., Hong Kong; Department of Physics^(b), University of Hong Kong, Hong Kong; Department of Physics and Institute for Advanced Study^(c), Hong Kong University of Science and Technology, Clear Water Bay, Kowloon, Hong Kong; China
- ⁶² Department of Physics, National Tsing Hua University, Hsinchu; Taiwan
- ⁶³ Department of Physics, Indiana University, Bloomington IN; United States of America
- ⁶⁴ INFN Gruppo Collegato di Udine^(a), Sezione di Trieste, Udine; ICTP^(b), Trieste; Dipartimento di Chimica^(c), Fisica e Ambiente, Università di Udine, Udine; Italy
- ⁶⁵ INFN Sezione di Lecce^(a); Dipartimento di Matematica e Fisica^(b), Università del Salento, Lecce; Italy
- ⁶⁶ INFN Sezione di Milano^(a); Dipartimento di Fisica^(b), Università di Milano, Milano; Italy
- ⁶⁷ INFN Sezione di Napoli^(a); Dipartimento di Fisica^(b), Università di Napoli, Napoli; Italy
- ⁶⁸ INFN Sezione di Pavia^(a); Dipartimento di Fisica^(b), Università di Pavia, Pavia; Italy
- ⁶⁹ INFN Sezione di Pisa^(a); Dipartimento di Fisica E. Fermi^(b), Università di Pisa, Pisa; Italy
- ⁷⁰ INFN Sezione di Roma^(a); Dipartimento di Fisica^(b), Sapienza Università di Roma, Roma; Italy
- ⁷¹ INFN Sezione di Roma Tor Vergata^(a); Dipartimento di Fisica^(b), Università di Roma Tor Vergata, Roma; Italy
- ⁷² INFN Sezione di Roma Tre^(a); Dipartimento di Matematica e Fisica^(b), Università Roma Tre, Roma; Italy
- ⁷³ INFN-TIFPA^(a); Università degli Studi di Trento^(b), Trento; Italy
- ⁷⁴ Institut für Astro- und Teilchenphysik, Leopold-Franzens-Universität, Innsbruck; Austria
- ⁷⁵ University of Iowa, Iowa City IA; United States of America
- ⁷⁶ Department of Physics and Astronomy, Iowa State University, Ames IA; United States of America
- ⁷⁷ Joint Institute for Nuclear Research, Dubna; Russia
- ⁷⁸ Departamento de Engenharia Elétrica^(a), Universidade Federal de Juiz de Fora (UFJF), Juiz de Fora; Universidade Federal do Rio De Janeiro COPPE/EE/IF^(b), Rio de Janeiro; Universidade Federal de São João del Rei (UFSJ)^(c), São João del Rei; Instituto de Física^(d), Universidade de São Paulo, São Paulo; Brazil
- ⁷⁹ KEK, High Energy Accelerator Research Organization, Tsukuba; Japan
- ⁸⁰ Graduate School of Science, Kobe University, Kobe; Japan
- ⁸¹ AGH University of Science and Technology^(a), Faculty of Physics and Applied Computer Science, Krakow; Marian Smoluchowski Institute of Physics^(b), Jagiellonian University, Krakow; Poland

- ⁸² Institute of Nuclear Physics Polish Academy of Sciences, Krakow; Poland
- ⁸³ Faculty of Science, Kyoto University, Kyoto; Japan
- ⁸⁴ Kyoto University of Education, Kyoto; Japan
- ⁸⁵ Research Center for Advanced Particle Physics and Department of Physics, Kyushu University, Fukuoka; Japan
- ⁸⁶ Instituto de Física La Plata, Universidad Nacional de La Plata and CONICET, La Plata; Argentina
- ⁸⁷ Physics Department, Lancaster University, Lancaster; United Kingdom
- ⁸⁸ Oliver Lodge Laboratory, University of Liverpool, Liverpool; United Kingdom
- ⁸⁹ Department of Experimental Particle Physics, Jožef Stefan Institute and Department of Physics, University of Ljubljana, Ljubljana; Slovenia
- ⁹⁰ School of Physics and Astronomy, Queen Mary University of London, London; United Kingdom
- ⁹¹ Department of Physics, Royal Holloway University of London, Egham; United Kingdom
- ⁹² Department of Physics and Astronomy, University College London, London; United Kingdom
- ⁹³ Louisiana Tech University, Ruston LA; United States of America
- ⁹⁴ Fysiska institutionen, Lunds universitet, Lund; Sweden
- ⁹⁵ Centre de Calcul de l'Institut National de Physique Nucléaire et de Physique des Particules (IN2P3), Villeurbanne; France
- ⁹⁶ Departamento de Física Teorica C-15 and CIAFF, Universidad Autónoma de Madrid, Madrid; Spain
- ⁹⁷ Institut für Physik, Universität Mainz, Mainz; Germany
- ⁹⁸ School of Physics and Astronomy, University of Manchester, Manchester; United Kingdom
- ⁹⁹ CPPM, Aix-Marseille Université, CNRS/IN2P3, Marseille; France
- ¹⁰⁰ Department of Physics, University of Massachusetts, Amherst MA; United States of America
- ¹⁰¹ Department of Physics, McGill University, Montreal QC; Canada
- ¹⁰² School of Physics, University of Melbourne, Victoria; Australia
- ¹⁰³ Department of Physics, University of Michigan, Ann Arbor MI; United States of America
- ¹⁰⁴ Department of Physics and Astronomy, Michigan State University, East Lansing MI; United States of America
- ¹⁰⁵ B.I. Stepanov Institute of Physics, National Academy of Sciences of Belarus, Minsk; Belarus
- ¹⁰⁶ Research Institute for Nuclear Problems of Byelorussian State University, Minsk; Belarus
- ¹⁰⁷ Group of Particle Physics, University of Montreal, Montreal QC; Canada
- ¹⁰⁸ P.N. Lebedev Physical Institute of the Russian Academy of Sciences, Moscow; Russia
- ¹⁰⁹ Institute for Theoretical and Experimental Physics (ITEP), Moscow; Russia
- ¹¹⁰ National Research Nuclear University MEPhI, Moscow; Russia
- ¹¹¹ D.V. Skobeltsyn Institute of Nuclear Physics, M.V. Lomonosov Moscow State University, Moscow; Russia
- ¹¹² Fakultät für Physik, Ludwig-Maximilians-Universität München, München; Germany
- ¹¹³ Max-Planck-Institut für Physik (Werner-Heisenberg-Institut), München; Germany
- ¹¹⁴ Nagasaki Institute of Applied Science, Nagasaki; Japan
- ¹¹⁵ Graduate School of Science and Kobayashi-Maskawa Institute, Nagoya University, Nagoya; Japan
- ¹¹⁶ Department of Physics and Astronomy, University of New Mexico, Albuquerque NM; United States of America
- ¹¹⁷ Institute for Mathematics, Astrophysics and Particle Physics, Radboud University Nijmegen/Nikhef, Nijmegen; Netherlands
- ¹¹⁸ Nikhef National Institute for Subatomic Physics and University of Amsterdam, Amsterdam; Netherlands
- ¹¹⁹ Department of Physics, Northern Illinois University, DeKalb IL; United States of America
- ¹²⁰ Budker Institute of Nuclear Physics and NSU^(a), SB RAS, Novosibirsk; Novosibirsk State University Novosibirsk^(b); Russia
- ¹²¹ Institute for High Energy Physics of the National Research Centre Kurchatov Institute, Protvino; Russia
- ¹²² Department of Physics, New York University, New York NY; United States of America

- ¹²³ Ohio State University, Columbus OH; United States of America
- ¹²⁴ Faculty of Science, Okayama University, Okayama; Japan
- ¹²⁵ Homer L. Dodge Department of Physics and Astronomy, University of Oklahoma, Norman OK; United States of America
- ¹²⁶ Department of Physics, Oklahoma State University, Stillwater OK; United States of America
- ¹²⁷ Palacký University, RCPTM, Joint Laboratory of Optics, Olomouc; Czech Republic
- ¹²⁸ Center for High Energy Physics, University of Oregon, Eugene OR; United States of America
- ¹²⁹ LAL, Université Paris-Sud, CNRS/IN2P3, Université Paris-Saclay, Orsay; France
- ¹³⁰ Graduate School of Science, Osaka University, Osaka; Japan
- ¹³¹ Department of Physics, University of Oslo, Oslo; Norway
- ¹³² Department of Physics, Oxford University, Oxford; United Kingdom
- ¹³³ LPNHE, Sorbonne Université, Paris Diderot Sorbonne Paris Cité, CNRS/IN2P3, Paris; France
- ¹³⁴ Department of Physics, University of Pennsylvania, Philadelphia PA; United States of America
- ¹³⁵ Konstantinov Nuclear Physics Institute of National Research Centre "Kurchatov Institute", PNPI, St. Petersburg; Russia
- ¹³⁶ Department of Physics and Astronomy, University of Pittsburgh, Pittsburgh PA; United States of America
- ¹³⁷ Laboratório de Instrumentação e Física Experimental de Partículas LIP^(a); Departamento de Física^(b), Faculdade de Ciências, Universidade de Lisboa, Lisboa; Departamento de Física^(c), Universidade de Coimbra, Coimbra; Centro de Física Nuclear da Universidade de Lisboa^(d), Lisboa; Departamento de Física^(e), Universidade do Minho, Braga; Departamento de Física Teorica y del Cosmos^(f), Universidad de Granada, Granada (Spain); Dep Física and CEFITEC of Faculdade de Ciências e Tecnologia^(g), Universidade Nova de Lisboa, Caparica; Portugal
- ¹³⁸ Institute of Physics, Academy of Sciences of the Czech Republic, Prague; Czech Republic
- ¹³⁹ Czech Technical University in Prague, Prague; Czech Republic
- ¹⁴⁰ Charles University, Faculty of Mathematics and Physics, Prague; Czech Republic
- ¹⁴¹ Particle Physics Department, Rutherford Appleton Laboratory, Didcot; United Kingdom
- ¹⁴² IRFU, CEA, Université Paris-Saclay, Gif-sur-Yvette; France
- ¹⁴³ Santa Cruz Institute for Particle Physics, University of California Santa Cruz, Santa Cruz CA; United States of America
- ¹⁴⁴ Departamento de Física^(a), Pontificia Universidad Católica de Chile, Santiago; Departamento de Física^(b), Universidad Técnica Federico Santa María, Valparaíso; Chile
- ¹⁴⁵ Department of Physics, University of Washington, Seattle WA; United States of America
- ¹⁴⁶ Department of Physics and Astronomy, University of Sheffield, Sheffield; United Kingdom
- ¹⁴⁷ Department of Physics, Shinshu University, Nagano; Japan
- ¹⁴⁸ Department Physik, Universität Siegen, Siegen; Germany
- ¹⁴⁹ Department of Physics, Simon Fraser University, Burnaby BC; Canada
- ¹⁵⁰ SLAC National Accelerator Laboratory, Stanford CA; United States of America
- ¹⁵¹ Physics Department, Royal Institute of Technology, Stockholm; Sweden
- ¹⁵² Departments of Physics and Astronomy, Stony Brook University, Stony Brook NY; United States of America
- ¹⁵³ Department of Physics and Astronomy, University of Sussex, Brighton; United Kingdom
- ¹⁵⁴ School of Physics, University of Sydney, Sydney; Australia
- ¹⁵⁵ Institute of Physics, Academia Sinica, Taipei; Taiwan
- ¹⁵⁶ E. Andronikashvili Institute of Physics^(a), Iv. Javakhishvili Tbilisi State University, Tbilisi; High Energy Physics Institute^(b), Tbilisi State University, Tbilisi; Georgia
- ¹⁵⁷ Department of Physics, Technion, Israel Institute of Technology, Haifa; Israel
- ¹⁵⁸ Raymond and Beverly Sackler School of Physics and Astronomy, Tel Aviv University, Tel Aviv; Israel
- ¹⁵⁹ Department of Physics, Aristotle University of Thessaloniki, Thessaloniki; Greece
- ¹⁶⁰ International Center for Elementary Particle Physics and Department of Physics, University of Tokyo, Tokyo; Japan

- ¹⁶¹ Graduate School of Science and Technology, Tokyo Metropolitan University, Tokyo; Japan
- ¹⁶² Department of Physics, Tokyo Institute of Technology, Tokyo; Japan
- ¹⁶³ Tomsk State University, Tomsk; Russia
- ¹⁶⁴ Department of Physics, University of Toronto, Toronto ON; Canada
- ¹⁶⁵ TRIUMF^(a), Vancouver BC; Department of Physics and Astronomy^(b), York University, Toronto ON; Canada
- ¹⁶⁶ Division of Physics and Tomonaga Center for the History of the Universe, Faculty of Pure and Applied Sciences, University of Tsukuba, Tsukuba; Japan
- ¹⁶⁷ Department of Physics and Astronomy, Tufts University, Medford MA; United States of America
- ¹⁶⁸ Department of Physics and Astronomy, University of California Irvine, Irvine CA; United States of America
- ¹⁶⁹ Department of Physics and Astronomy, University of Uppsala, Uppsala; Sweden
- ¹⁷⁰ Department of Physics, University of Illinois, Urbana IL; United States of America
- ¹⁷¹ Instituto de Física Corpuscular (IFIC), Centro Mixto Universidad de Valencia CSIC, Valencia; Spain
- ¹⁷² Department of Physics, University of British Columbia, Vancouver BC; Canada
- ¹⁷³ Department of Physics and Astronomy, University of Victoria, Victoria BC; Canada
- ¹⁷⁴ Fakultät für Physik und Astronomie, Julius-Maximilians-Universität Würzburg, Würzburg; Germany
- ¹⁷⁵ Department of Physics, University of Warwick, Coventry; United Kingdom
- ¹⁷⁶ Waseda University, Tokyo; Japan
- ¹⁷⁷ Department of Particle Physics, Weizmann Institute of Science, Rehovot; Israel
- ¹⁷⁸ Department of Physics, University of Wisconsin, Madison WI; United States of America
- ¹⁷⁹ Fakultät für Mathematik und Naturwissenschaften, Fachgruppe Physik, Bergische Universität Wuppertal, Wuppertal; Germany
- ¹⁸⁰ Department of Physics, Yale University, New Haven CT; United States of America
- ¹⁸¹ Yerevan Physics Institute, Yerevan; Armenia
 - ^a Also at Borough of Manhattan Community College, City University of New York, NY; United States of America
 - ^b Also at California State University, East Bay; United States of America
 - ^c Also at Centre for High Performance Computing, CSIR Campus, Rosebank, Cape Town; South Africa
 - ^d Also at CERN, Geneva; Switzerland
 - ^e Also at CPPM, Aix-Marseille Université, CNRS/IN2P3, Marseille; France
 - ^f Also at Département de Physique Nucléaire et Corpusculaire, Université de Genève, Genève; Switzerland
 - ^g Also at Departament de Fisica de la Universitat Autonoma de Barcelona, Barcelona; Spain
 - ^h Also at Departamento de Física Teorica y del Cosmos, Universidad de Granada, Granada (Spain); Spain
 - ⁱ Also at Departamento de Física, Instituto Superior Técnico, Universidade de Lisboa, Lisboa; Portugal
 - ^j Also at Department of Applied Physics and Astronomy, University of Sharjah, Sharjah; United Arab Emirates
 - ^k Also at Department of Financial and Management Engineering, University of the Aegean, Chios; Greece
 - ¹ Also at Department of Physics and Astronomy, University of Louisville, Louisville, KY; United States of America
 - ^m Also at Department of Physics and Astronomy, University of Sheffield, Sheffield; United Kingdom
 - ⁿ Also at Department of Physics, California State University, Fresno CA; United States of America
 - ^o Also at Department of Physics, California State University, Sacramento CA; United States of America

- ^p Also at Department of Physics, King's College London, London; United Kingdom
- ^q Also at Department of Physics, St. Petersburg State Polytechnical University, St. Petersburg; Russia
- ^r Also at Department of Physics, Stanford University; United States of America
- ^s Also at Department of Physics, University of Fribourg, Fribourg; Switzerland
- ^t Also at Department of Physics, University of Michigan, Ann Arbor MI; United States of America
- ^u Also at Giresun University, Faculty of Engineering, Giresun; Turkey
- ^v Also at Graduate School of Science, Osaka University, Osaka; Japan
- ^w Also at Hellenic Open University, Patras; Greece
- ^x Also at Horia Hulubei National Institute of Physics and Nuclear Engineering, Bucharest; Romania
- ^y Also at II. Physikalisches Institut, Georg-August-Universität Göttingen, Göttingen; Germany
- ^z Also at Institucio Catalana de Recerca i Estudis Avancats, ICREA, Barcelona; Spain
- ^{aa} Also at Institut für Experimentalphysik, Universität Hamburg, Hamburg; Germany
- ^{ab} Also at Institute for Mathematics, Astrophysics and Particle Physics, Radboud University Nijmegen/Nikhef, Nijmegen; Netherlands
- ^{ac} Also at Institute for Particle and Nuclear Physics, Wigner Research Centre for Physics, Budapest; Hungary
- ^{ad} Also at Institute of Particle Physics (IPP); Canada
- ^{ae} Also at Institute of Physics, Academia Sinica, Taipei; Taiwan
- ^{af} Also at Institute of Physics, Azerbaijan Academy of Sciences, Baku; Azerbaijan
- ^{ag} Also at Institute of Theoretical Physics, Ilia State University, Tbilisi; Georgia
- ^{ah} Also at Instituto de Física Teórica de la Universidad Autónoma de Madrid; Spain
- ^{ai} Also at Istanbul University, Dept. of Physics, Istanbul; Turkey
- ^{aj} Also at Joint Institute for Nuclear Research, Dubna; Russia
- ^{ak} Also at LAL, Université Paris-Sud, CNRS/IN2P3, Université Paris-Saclay, Orsay; France
- ^{al} Also at Louisiana Tech University, Ruston LA; United States of America
- ^{am} Also at LPNHE, Sorbonne Université, Paris Diderot Sorbonne Paris Cité, CNRS/IN2P3, Paris; France
- ^{an} Also at Manhattan College, New York NY; United States of America
- ^{ao} Also at Moscow Institute of Physics and Technology State University, Dolgoprudny; Russia
- ^{ap} Also at National Research Nuclear University MEPhI, Moscow; Russia
- ^{aq} Also at Physikalisches Institut, Albert-Ludwigs-Universität Freiburg, Freiburg; Germany
- ^{ar} Also at School of Physics, Sun Yat-sen University, Guangzhou; China
- ^{as} Also at The City College of New York, New York NY; United States of America
- at Also at The Collaborative Innovation Center of Quantum Matter (CICQM), Beijing; China
- ^{au} Also at Tomsk State University, Tomsk, and Moscow Institute of Physics and Technology State University, Dolgoprudny; Russia
- ^{av} Also at TRIUMF, Vancouver BC; Canada
- ^{aw} Also at Universita di Napoli Parthenope, Napoli; Italy
- * Deceased