Shiba states and zero-bias anomalies in the hybrid normal-superconductor Anderson model

Rok Žitko,^{1,2} Jong Soo Lim,³ Rosa López,^{4,5} and Ramón Aguado⁶

¹Jožef Stefan Institute, Jamova 39, SI-1000 Ljubljana, Slovenia

²Faculty of Mathematics and Physics, University of Ljubljana, Jadranska 19, SI-1000 Ljubljana, Slovenia

³School of Physics, Korea Institute for Advanced Study, Seoul 130-722, Korea

⁴Instituto de Física Interdisciplinar y Sistemas Complejos IFISC (UIB-CSIC), E-07122 Palma de Mallorca, Spain

⁵Kavli Institute for Theoretical Physics, University of California, Santa Barbara, California 93106-4030, USA

⁶Instituto de Ciencia de Materiales de Madrid, Consejo Superior de Investigaciones Científicas (ICMM-CSIC), Sor Juana Inés de la Cruz 3,

28049 Madrid, Spain

(Received 5 June 2014; revised manuscript received 14 January 2015; published 30 January 2015)

Hybrid semiconductor-superconductor systems are interesting melting pots where various fundamental effects in condensed-matter physics coexist. For example, when a quantum dot is coupled to a superconducting electrode two very distinct phenomena, superconductivity and the Kondo effect, compete. As a result of this competition, the system undergoes a quantum phase transition when the superconducting gap Δ is of the order of the Kondo temperature T_K . The underlying physics behind such transition ultimately relies on the physics of the Anderson model where the standard metallic host is replaced by a superconducting one, namely the physics of a (quantum) magnetic impurity in a superconductor. A characteristic feature of this hybrid system is the emergence of subgap bound states, the so-called Yu-Shiba-Rusinov (YSR) states, which cross zero energy across the quantum phase transition, signaling a switching of the fermion parity and spin (doublet or singlet) of the ground state. Interestingly, similar hybrid devices based on semiconducting nanowires with spin-orbit coupling may host exotic zero-energy bound states with Majorana character. Both parity crossings and Majorana bound states (MBSs) are experimentally marked by zero-bias anomalies in transport, which are detected by coupling the hybrid device with an extra normal contact. We here demonstrate theoretically that this extra contact, usually considered as a nonperturbing tunneling weak probe, leads to nontrivial effects. This conclusion is supported by numerical renormalization-group calculations of the phase diagram of an Anderson impurity coupled to both superconducting and normal-state leads. We obtain this phase diagram for an arbitrary ratio $\frac{\Delta}{T_{ex}}$, which allows us to analyze relevant experimental scenarios, such as parity crossings as well as Kondo features induced by the normal lead, as this ratio changes. Spectral functions at finite temperatures and magnetic fields, which can be directly linked to experimental tunneling transport characteristics, show zero-energy anomalies irrespective of whether the system is in the doublet or singlet regime. We also derive the analytical condition for the occurrence of Zeeman-induced fermion-parity switches in the presence of interactions which bears unexpected similarities with the condition for emergent MBSs in nanowires.

DOI: 10.1103/PhysRevB.91.045441

PACS number(s): 72.15.Qm, 73.21.La, 73.23.-b, 74.45.+c

I. MOTIVATION AND INTRODUCTION

The Kondo effect has been fundamental in furthering our understanding of strong correlations in condensed-matter physics. First observed some 80 years ago [1], the anomalous behavior of the low-temperature resistivity of dilute magnetic alloys can be understood as the many-body screening of magnetic moments in a metal. This screening occurs via quasiparticle spin exchange well below the Kondo temperature T_K [2,3]. During the last decades the interest in the Kondo effect has revived following its discovery in quantum dots based on semiconductors [4], carbon nanotubes [5], and nanowires [6]. Quantum dots behave as magnetic impurities but, in contrast to real ones, are fully tunable such that Kondo physics can be controlled in precise detail.

Interestingly, hybrid devices based on quantum dots coupled to superconductors can also be fabricated and the physics of magnetic impurities in a superconductor can be studied in an unprecedented manner [7]. A characteristic feature of these systems is the presence of subgap excitations, the so-called Yu-Shiba-Rusinov (YSR) bound states or simply Shiba states [8,9], that appear owing to the pair-breaking effects that magnetic moments have on superconductivity. Their physical meaning can be understood already at the level of a classical spin S exchange-coupled to the superconductor by a coupling J. This interaction gives rise to an effective magnetic field JS which lowers the energy for quasiparticle excitations by an amount

$$E_b = \Delta \frac{1 - (\pi J S \rho_0)^2}{1 + (\pi J S \rho_0)^2},$$
(1)

where ρ_0 is the normal-state density of states at the Fermi energy and Δ is the superconducting gap. For weak exchange, $JS \ll 1/\pi\rho_0$, the ground state is a standard BCS wave function, with all single-particle states forming Cooper pairs, plus an unscreened impurity spin. Single-quasiparticle excitations on top of this ground state, as described by Eq. (1), occur at energies close to the gap. For large enough J, however, E_b can cross zero energy such that the state with one unpaired quasiparticle, which is a non-BCS state, becomes the new ground state. Zero energy crossings of the YSR state thus signal a quantum phase transition (QPT) where *the fermionic parity of the ground state changes* [10].

Quantum fluctuations lead to a very complex scenario since exchange is mediated by Kondo processes. In a superconductor

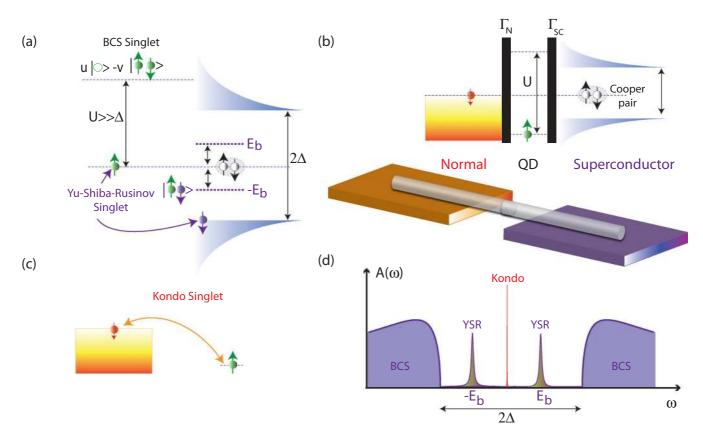


FIG. 1. (Color online) (a) Lowest energy many-particle eigenstates of an Anderson impurity coupled to a superconductor with the typical BCS density of states $\sim [(\omega/\Delta)^2 - 1]^{-1/2}$ for large on-site interaction $U \gg \Delta$. The magnetic impurity ground state develops singlet correlations with the quasiparticles in the superconducting leads and forms a Yu-Shiba-Rusinov-like (YSR) singlet eigenstate. This excited state gives rise to subgap spectral peaks at energies E_b and $-E_b$. When these subgap excitations cross zero energy, the system undergoes a parity-changing quantum phase transition and the YSR singlet becomes the new ground state. At higher energies there are BCS-like excited singlet states resulting from the hybridization between the empty and doubly occupied states of the quantum impurity. These singlets occur at subgap energies in the opposite limit $U \ll \Delta$ (not shown). (b) Top: Schematics of a normal–quantum dot–superconducting hybrid system with all the relevant energies involved in the problem. In odd-occupancy Coulomb blockade valleys (charging energy U), the unpaired spin (green) mimics the physics of a magnetic impurity coupled to a superconductor (coupling Γ_{SC}) with a BCS density of states (purple) with gap Δ . This physics can be considerably modified by the weak coupling (Γ_N) to a normal probe (orange-yellow), as we discuss in this work. Bottom: this hybrid system can be realized with, e.g., nanowires deposited on top of normal and superconducting electrodes. (c) Standard Kondo singlets that occur as quasiparticles in the normal metal (red) screen the magnetic doublet. (d) Typical spectral density of the hybridized quantum dot in the magnetic doublet ground-state regime showing the coexistence of YSR singlet subgap excitations and a Kondo resonance. The subgap excitations remove spectral weight from the BCS density of states.

no quasiparticles are available below the gap Δ , hence Kondo screening is incomplete. To analyze all possible ground states, let us consider a single, spin-degenerate quantum impurity level coupled to a superconductor. In general, two spin states are possible: a spin doublet (spin 1/2) $|D\rangle = \uparrow, \downarrow$ and a spin singlet (spin zero) $|S\rangle$. The latter can be of two types (apart from the standard Cooper pairs of the BCS ground state): Kondo-like superpositions between the spin doublet and Bogoliubov quasiparticles in the superconductor and BCS-like superpositions of zero and doubly occupied states of the impurity level [Fig. 1(a)]. In the weak Kondo coupling regime $(T_K \ll \Delta)$, the ground state is the doublet while Kondo-like singlet excitations give rise to YSR bound states [assuming large on-site interaction $U \gg \Delta$, such that the BCS-like singlets are higher in energy than the Kondo ones, Fig. 1(a)]. The position in energy of these YSR excitations smoothly evolves from $E_b \simeq \Delta$ towards positions close to the Fermi level when $T_K \sim \Delta$. At larger T_K , the YSR cross zero energy and the system undergoes a parity-changing QPT where the new ground state is now the Kondo singlet [11].

Experimentally, these complicated correlations can be determined by the transport spectroscopy of a quantum dot (QD) coupled to both a superconductor and a weak normal lead [Fig. 1(b)]. Subgap features in the differential conductance of this setup can be directly ascribed to YSRs [12–25]. Zero bias anomalies (ZBAs), in particular, mark QPT parity crossings [16,25,26].

More recently, subgap states have attracted a great deal of attention in the context of topological superconductors containing Majorana bound states (MBSs). These MBSs are far more elusive than standard YSRs and were predicted to appear as zero-energy bound states in effective spinless *p*-wave nanostructures, such as the ones resulting from the combined action of spin-orbit coupling and Zeeman splitting in nanowires proximized with *s*-wave superconductors [27]. These nanowire devices, very similar to the ones where the YSR parity crossings have been reported, see, e.g., Refs. [21] or [25], are expected to become topological superconductors when the following criterion is satisfied [28,29]:

$$E_Z^2 = \Delta_*^2 + \mu^2,$$
 (2)

where $E_Z = g\mu_B B/2$ is the Zeeman energy (g is the g factor and μ_B is the Bohr magneton), Δ_* is the proximity-induced superconducting pairing, and μ is the chemical potential. Indeed, recent experiments have reported ZBAs in transport through proximized nanowires that can be interpreted as signatures of Majorana states [30–34]. Alternative explanations involving Kondo physics and the associated YSR states were dismissed based on the expected shifts with increasing magnetic field B.

As we will discuss in this work, however, the interplay of strong Coulomb interaction, Zeeman splitting, as well as the hybridization to the normal-state tunneling probe, leads to unanticipated manifestations of Kondo physics, similar to the signatures of Majorana states. For YSRs and MBSs alike, the zero-bias anomalies can be induced by the magnetic field and split into two peaks under certain circumstances. For MBSs, the field plays the crucial role of rendering the system effectively spinless [28,29], while the subsequent splitting could be due to finite-size effects [35]. For YSRs, the field can induce parity crossings in two ways: through the Kondo effect [by reducing the gap so that $\Delta(B) \lesssim T_K$ [19]] or via Zeeman splitting of YSRs [25]. The analysis is additionally complicated by the presence of the tunneling probe which not only trivially broadens the subgap bound states into resonances of finite width, but also leads to further Kondo screening.

Interestingly, it has been shown [36] that Zeeman-induced crossings in very short quantum-dot-like noninteracting nanowires smoothly evolve towards the true MBS as the wire becomes longer. Along similar lines, recent proposals have discussed the possibility of obtaining MBSs in chains of magnetic atoms deposited on top of superconducting surfaces [37]. In such proposals, the YSR bound states on each impurity overlap considerably and form a Shiba band along the chain. Remarkably, this Shiba band can support a topological phase with end MBSs, which is yet another example where YSR bound states smoothly evolve towards MBSs. The recent experimental observations reported in Ref. [38] using spatially resolved scanning tunneling spectroscopy reveal the existence of nearly zero-energy quasibound energy states that, however, are too localized to be reconciled with the Shiba band picture of Majorana end states. A recent theoretical work [39] considers a linear chain of Anderson impurities on a superconductor as the minimal model that might explain the strong localization. While the above works suggest an interesting connection between the physics of magnetic impurities in superconductors and MBSs, they neglect quantum fluctuations (and hence Kondo physics), which are essential for a proper understanding of the YSR bound states.

This state of affairs motivates a detailed study of the minimal Anderson model incorporating both superconducting lead and normal-state tunneling probe, and fully taking into account quantum fluctuations for an arbitrary ratio of the gap to the Kondo temperature. While many theoretical papers have already studied transport in a normal-quantum

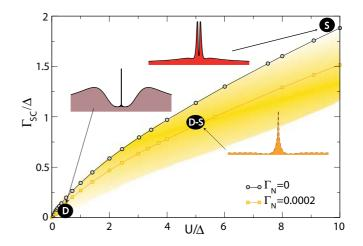


FIG. 2. (Color online) Phase diagram for fixed U = 0.01 and typical spectra for doublet (D), singlet (S), and doublet-singlet crossover (DS) regimes. Shading indicates the estimated width of the crossover region.

dot–superconductor system [40–44], the precise role that the coupling Γ_N to the normal lead has on the phase diagram (beyond trivial broadening effects) remains largely unknown. The presence of the tunneling probe not only trivially broadens the subgap bound states into resonances of finite width, but also leads to further Kondo screening that generates an additional spectral peak pinned to zero frequency.

To address the investigation of the YSR subgap states in this minimal hybrid normal-superconductor Anderson model, we employ a sophisticated and almost *exact* theoretical technique: the numerical renormalization group (NRG) [45-48]. The only NRG calculations of the system studied here were performed in the $\Delta \rightarrow \infty$ limit [49,50], which is unsuitable for understanding realistic experimental situations (arbitrary ratios Δ/T_K) since they exclude all effects of the quasiparticles in the superconductor. We discuss the equilibrium properties of hybrid QD systems such as the local density of states of the quantum dot that provides useful information for the interpretation of experimental findings for the nonlinear conductance [31-34]. Some of our main results are summarized in Fig. 2. Weak coupling to the normal lead, usually considered to be just a nonperturbing tunneling probe that may be ignored in the calculations, changes the phase diagram considerably by replacing the sharp doublet-singlet quantum phase transition line with a very broad crossover region with properties intermediate between those in the respective limits. The spectral functions exhibit a rich phenomenology with zero-bias anomalies of different origins. In the doublet (D) regime, where the impurity would remain unscreened for $\Gamma_N = 0$ down to zero temperature, there is a needlelike resonance due to a Kondo effect with very low Kondo temperature $T_K^N \ll T_K$, which may already have been observed [21]. Here T_K^N is the Kondo temperature associated with the screening from the weakly coupled normal-state lead, while T_K is the standard Kondo temperature associated with the screening from the strongly coupled superconducting lead. During the doublet-singlet (DS) crossover the Shiba resonances merge with the needle Kondo peak to produce an enhanced ZBA of large amplitude. In the singlet (S) regime, this resonance splits into two Shiba states and there is no needlelike feature. In this regime, the magnetic field induces further ZBA through Zeeman splitting of the doublet YSR state; see Fig. 8. We derive the analytical condition for the occurrence of these Zeeman-induced fermion-parity switches in the presence of interactions. Interestingly, the equation describing these fermion-parity switches, Eq. (23), bears unexpected similarities to the inequality for MBS formation in nanowires (2).

This work is structured as follows. In Sec. II we describe the model and provide some details about the numerical technique. In Sec. III we present the results for the modifications of the phase diagram induced by the normal-state lead. In Sec. IV we discuss the effect of finite temperatures and in Sec. V those of the external magnetic field. Apart from NRG numerical results, this section also contains an analytical derivation of the condition for Zeeman-induced parity crossings in the presence of interactions. Some additional technical details are provided in the Appendices. They include a detailed discussion about the definition of the crossover lines in the phase diagram (Appendix A) and a Schrieffer-Wolff transformation including both normal and superconducting leads (Appendix B).

II. MODEL AND METHOD

The physical system under consideration is a nanodevice (such as a segment of a nanowire) where charge can be trapped under the effect of electric potentials. If the number of confined electrons is small, such that the separation between the energy levels is non-negligible, the device can be considered as a quantum dot. In the simplest case, there will be a single orbital. This orbital hybridizes with a superconducting substrate as well as with a tunneling probe, and it is exposed to an external magnetic field. We thus consider the following Anderson impurity model [see the schematic representation in Fig. 1(b)]:

$$H = \xi (n_d - 1) + \frac{U}{2} (n_d - 1)^2 + g \mu_B B S_z + \sum_{k,\sigma,\alpha} \epsilon_{k_\alpha} c^{\dagger}_{k_\alpha\sigma} c_{k_\alpha\sigma}$$
$$+ \sum_{k,\sigma,\alpha} \left(V_\alpha d^{\dagger}_\sigma c_{k_\alpha\sigma} + \text{H.c.} \right) + \sum_k \left(\Delta c^{\dagger}_{k_{SC}\uparrow} c^{\dagger}_{k_{SC}\downarrow} + \text{H.c.} \right).$$
(3)

 c^{\dagger} creates an electron in the normal or superconducting lead ($\alpha = \{N, SC\}$ is the channel index) and d^{\dagger} at the impurity level. The impurity occupation is $n_d = n_{d\uparrow} + n_{d\downarrow}$ with $n_{\sigma} = d_{\sigma}^{\dagger} d_{\sigma}$, while its spin is $S_z = (n_{\uparrow} - n_{\downarrow})/2$. The parameter $\xi \equiv \epsilon + \frac{U}{2}$, where ϵ is the impurity level and U the on-site repulsion, measures deviations from the particle-hole symmetry when the occupancy is fixed exactly at 1. Here, for simplicity, we shall focus on electron-hole symmetric configurations $\xi = 0$, unless stated otherwise. The coupling between the impurity and the leads is described by the amplitudes V_{α} which define two tunneling rates: $\Gamma_{\alpha} = \pi |V_{\alpha}|^2 \rho_{\alpha}$, where ρ_{α} is the density of states of the lead. The energy unit is half the bandwidth. The Hamiltonian does not include any spin-orbit coupling which is known not to qualitatively affect Kondo physics because it does not break the Kramers degeneracy [51–54].

Since we are aiming at an accurate nonperturbative study of the problem, we adopt the NRG method [45–48]. The NRG is essentially an exact diagonalization procedure where the only approximations are the discretization of the continuum of states in the leads, and the truncation of the almost decoupled high-energy excitations at each iteration step; both are controlled and, in principle, accuracies below 1% can be achieved. The calculations become numerically demanding as the number of "channels" (i.e., leads, here one normal and one superconducting) increases and as the symmetry is reduced (here the only remaining symmetry in the presence of the magnetic field is the conservation of the spin projection S_z). The present problem is at the very border of the currently feasible NRG computations. We employ an iterative diagonalization scheme which consists of including a single site from the Wilson chains in each NRG step, alternatively from the superconducting and from the normal-state lead; we have verified that the difference compared to the conventional approach where two sites are included at once is inconsequential (differences of a few percent). Here this approach works very well because the two channels have very asymmetric coupling and are different in nature, thus the alternating site adding does not lead to the breaking of the energy-scale separation that is necessary in the NRG approach. The discretization parameter was $\Lambda = 4$ and we typically kept up to 6000 multiplets per NRG iteration. We made use of the spin symmetry: SU(2) in the absence of field, U(1) in its presence. The spectral function is calculated using the full-density matrix algorithm which is the most reliable approach at finite temperatures [55].

All relevant physical quantities can be extracted from the QD Green's functions in the Nambu space defined as

$$\hat{G}(t,t') = -i\langle \Psi(t)\Psi^{\dagger}(t')\rangle, \qquad (4)$$

where $\Psi = (d_{\uparrow} d_{\downarrow}^{\dagger})^{T}$. The spectral function $A(\omega)$ is defined as

$$A(\omega) = -\frac{1}{\pi} \text{Im} G^r_{dd}(\omega), \qquad (5)$$

where $G_{dd}^r(\omega)$ is the Fourier transform of the QD retarded Green's function, namely

$$G^{r}_{dd}(\omega) = -i \int_{0}^{\infty} dt \ e^{i\omega t} \langle \{d_{\sigma}(t), d^{\dagger}_{\sigma}(0)\} \rangle.$$
 (6)

The doublet-singlet transition can be characterized by the changes in the anomalous spectral function

$$B(\omega) = -\frac{1}{\pi} \text{Im} F_{dd}^{r}(\omega)$$
(7)

of the anomalous component of the propagator

$$F_{dd}^{r}(\omega) = -i \int_{0}^{\infty} dt \ e^{i\omega t} \langle \{d_{\uparrow}(t), d_{\downarrow}(0)\} \rangle.$$
(8)

For computing spectral functions we performed averaging over $N_z = 8$ interleaved discretization grids. Since the impurity is coupled to both normal-state and superconducting channels, we performed the broadening using a standard log-Gaussian scheme with b = 0.6.

III. PHASE DIAGRAM

For $\Gamma_N = 0$, large U favors a doublet ground state: in the analytically solvable $\Delta \rightarrow \infty$ limit, the doublet phase occurs for Γ_{SC} below the line

$$U = 2\sqrt{\xi^2 + \Gamma_{SC}^2}.$$
 (9)

For finite Δ , the DS transition needs to be computed numerically (black line with circles in Fig. 2). Large Δ favors a superconducting singlet state, while for smaller Δ Kondo correlations mediated by quasiparticles above the superconducting gap are also possible and the singlet becomes predominantly of Kondo character as Γ_{SC} increases. In this section we discuss how this picture is modified by the presence of the normal-state lead. We describe different criteria for identifying the doublet-singlet crossover region, the origin of the additional zero-bias anomalies, and provide numerical results for the Γ_N dependence.

A. Phase transition vs crossover behavior

For $\Gamma_N \neq 0$, Kondo screening leads to a singlet ground state for all parameter values. We emphasize that this is a statement about the true zero-temperature ground state and that the characteristic temperature scale for reaching such a ground state can be exponentially low, thus experimentally irrelevant. In such circumstances, it is more important to understand the properties at intermediate experimentally relevant temperature scales. We find that the sharp DS quantum phase transition for $\Gamma_N \rightarrow 0$ is replaced at $\Gamma_N \neq 0$ by a smooth crossover between the "singlet" and "doublet regimes" which can be empirically distinguished by analogy with the $\Gamma_N = 0$ case in several ways:

(a) sign of the local pairing term $\langle d_{\uparrow} d_{\downarrow} \rangle$;

(b) merging and splitting of Shiba resonances in the regular spectral function $A(\omega)$;

(c) peak weights in the anomalous spectral function $B(\omega)$.

These criteria are fully equivalent for $\Gamma_N = 0$ when the DS transition marks a true discontinuity in all physical properties, but they define three different lines for finite Γ_N because the crossover is smooth and extended. The line with squares in Fig. 2 corresponds to criterion (a). The width of the crossover region, indicated by the shading in Fig. 2, roughly indicates the range where the YSR resonances are merged [criterion (b), which is experimentally the most relevant]. Due to the significant width of the crossover region even for small Γ_N , the normal-state electrode cannot be considered as a nonperturbing probe.

Further details about the conceptual and technical issues related to defining the position of the crossover lines are given in Appendix A.

B. Origin of the zero bias anomalies

Spectra exhibit features characteristic for the different regimes and ZBAs of different origins emerge as the gap Δ decreases; see Fig. 3(a). In the doublet regime, an extremely narrow *needlelike* Kondo resonance at $\omega = 0$ coexists with Shiba resonances at $\omega \neq 0$. The needle is due to the Kondo screening of the magnetic doublet and has a very low Kondo

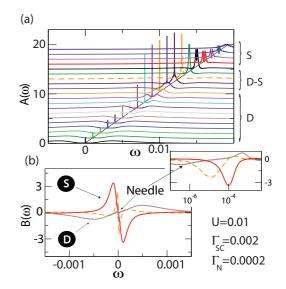


FIG. 3. (Color online) (a) Spectra for Δ ranging from 0.5 (bottom) to 0 (top). Offsets are added for clarity. (b) Anomalous spectral function $B(\omega)$ for $\Delta = 0.004$ (doublet), $\Delta = 0.002$ (doublet-singlet crossover, dashed line), and $\Delta = 0.001$ (singlet). Inset: $B(\omega)$ for $\omega > 0$ on the logarithmic frequency scale. The arrow indicates the peak with negative weight in the doublet regime, which is associated with the Kondo effect and the ultimate spin-singlet ground state.

temperature T_K^N due to small Γ_N . In the DS crossover region, the Shiba resonances merge with this needle Kondo resonance to produce an *enhanced ZBA* ($\Delta = 0.002$, dashed line) with large height and spectral weight. The maximum weight of this peak corresponds quite accurately to the value of Δ where $\langle d_{\uparrow} d_{\downarrow} \rangle$ changes sign [criterion (a)]. Decreasing Δ further, the peak first reduces in amplitude and then splits, signalling the end of the crossover into the singlet phase, characterized by two Shiba resonances at finite energy. Surprisingly, the splitting happens precisely at the DS transition line of the $\Gamma_N = 0$ case.

In Fig. 3(b), we plot the anomalous spectral function $B(\omega)$ which provides information about the induced pairing in the quantum dot. For $\Gamma_N = 0$, inside the gap there would only be δ peaks corresponding to the YSR states with positive weight for $\omega > 0$ in the doublet phase, and negative sign in the singlet phase. For finite Γ_N , the YSR δ peaks are broadened into resonances and the DS crossover corresponds to a transition case featuring both positive and negative spectral weight in $B(\omega)$ for $\omega > 0$. Deeper in the doublet phase ($\Delta = 0.0004$ case), we observe an important detail: although the anomalous spectral function has predominately positive weight for $\omega > 0$, corresponding to an overall doublet character, there is a negative low-weight peak at low frequencies which corresponds to the needlelike ZBA (inset, indicated by an arrow). This small peak allows us to rigorously ascribe the needle ZBA to a Kondo singlet ground state. The anomalous spectrum changes sign at the DS point ($\Delta = 0.002$, dashed). This sign change can be identified as the point where the integrated weights $\Omega^{\pm} \equiv \int_0^{\Delta} d\omega B^{\pm}(\omega)$, with $B^{\pm}(\omega)$ being the positive and negative parts of $B(\omega)$, are equal [criterion (c)]. Beyond this point ($\Delta = 0.001$ in the figure), $B(\omega) < 0$ for $\omega > 0$, as expected for a singlet.

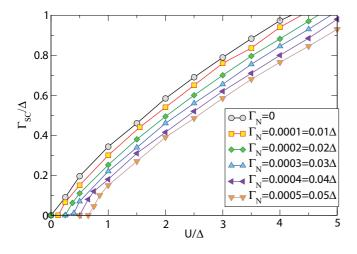


FIG. 4. (Color online) Phase diagram [according to criterion (a)] for the DS crossover when Γ_{SC} and U are tuned for different values of Γ_N . The gap is fixed to $\Delta = 0.01$. Compared to Fig. 2, here Δ is fixed rather than U. For this reason, the behavior near the origin is different. In this figure, the origin corresponds to the noninteracting $U \rightarrow 0$ limit, while in Fig. 2 the origin corresponds to the large-gap $\Delta \rightarrow \infty$ limit.

C. Γ_N dependence

To better understand the role of Γ_N , we summarize the results of comprehensive calculations in Fig. 4 where we distinguish the two regimes when both Γ_{SC} and U are tuned at fixed $\Delta = 0.01$. Even weak coupling to the normal lead has a considerable effect on the phase diagram, the main effect being the significant downward shift (as a function of Γ_{SC}) of the boundary between the singlet and doublet regimes as Γ_N increases from zero at a fixed value of U. Alternatively, one may study changes in the phase diagram as both Γ_N and Δ vary for fixed U and Γ_{SC} . These results are shown in Fig. 5. Again,

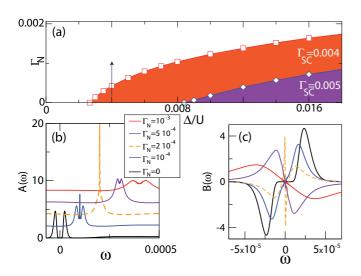


FIG. 5. (Color online) (a) Phase diagram for fixed U = 0.05 and two values of Γ_{SC} as a function of Γ_N and Δ . The colored areas denote doublet regions. (b) Spectral function (curves offset) and (c) anomalous spectrum as we increase Γ_N along the direction of the arrow in panel (a) ($\Delta = 0.0002$ and $\Gamma_{SC} = 0.004$).

small values of Γ_N (the ranges shown on the vertical axis are always smaller than Γ_{SC}) can change the phase diagram and induce DS transitions.

The effect of Γ_N on the width of spectral features and consequently on the extent of the crossover region—is presented also in Fig. 6 through the Γ_{SC} dependence of the spectral function computed for a range of couplings to the normal-state lead Γ_N . The plots very graphically demonstrate the broadening effect of finite Γ_N . While in the $\Gamma_N \rightarrow 0$ limit, the crossing of the doublet and singlet states at $\omega = 0$ is a discrete event that occurs at a well-defined value of Γ_{SC} , for nonzero Γ_N we see that there is an extended range of Γ_{SC} for which an observable resonance is pinned at the Fermi level. This range corresponds to the extent of the DS crossover, indicated in Fig. 2 by shading.

D. Strong Coulomb interaction regime

In the strong Coulomb interaction regime with large U/Δ ratio, one can reduce the gap to very small values before crossing over to the singlet ground state. The phase diagram in this regime, shown in Fig. 5 for two fixed values of Γ_{SC} , demonstrates the role of Γ_N : an increasing Γ_N can drive a DS crossover [see also panels (b) and (c)] which, for the chosen parameter set, occurs at $\Gamma_N \approx 2 \times 10^{-4} = 5 \times 10^{-2}\Gamma_{SC}$. For large U, the spectra are quite different from the ones shown in Fig. 2. Starting from a typical configuration with a needle [Fig. 7(a), bottom curves], the spectral function evolves for decreasing gap into a characteristic shape which, apart from the needle Kondo peak, has two large Coulomb blockade peaks, two BCS gap-edge singularities, and two emerging Shiba satellites (top curve). Despite the significant changes in the overall shape for varying Δ , these spectra all belong to the doublet regime.

IV. ROLE OF FINITE TEMPERATURES

The role of finite *T* is most pronounced in the doublet regime. The Kondo temperature of the needle peak, T_K^N , depends exponentially on Γ_N , but not in the standard way since *U* is renormalized by the screening from the superconducting lead (see Appendix C). Importantly, T_K^N grows as Δ decreases, as indicated by the numerical results in Fig. 7(b) and by the Schrieffer-Wolff transformation which shows an enhanced Kondo exchange coupling as Δ is reduced, as demonstrated in Appendix B. In the large-*U* regime, this temperature scale may be of the order or larger than the splitting of YSR states after the DS transition. This results in large ZBAs as the gap closes; see Fig. 7(c). Similar features in the spectrum could be attributed to emergent MBSs [31–33]. Therefore, a word of caution about this interpretation is in order.

V. ROLE OF MAGNETIC FIELDS

A. Field-induced zero-bias anomaly

Magnetic field is used to induce topologically nontrivial phases with Majorana states in nanowires, hence it is interesting to see whether ZBAs can be generated by the field also in the quantum dot system. The spectra for a range of fields are presented in Fig. 8. In the doublet regime [panel (a)], we

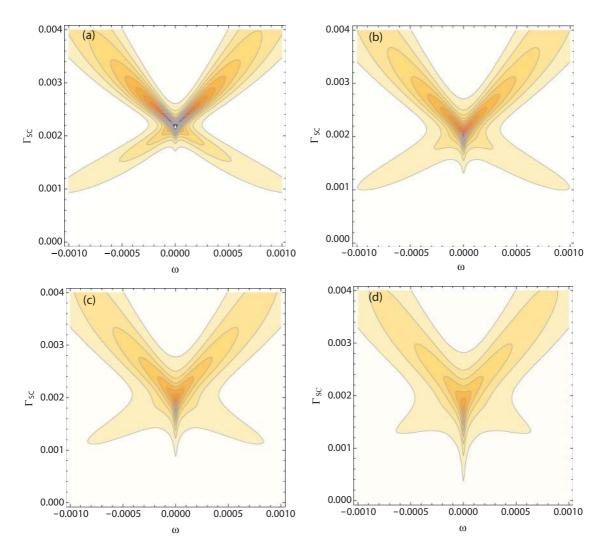


FIG. 6. (Color online) Impurity spectral function $A(\omega)$ vs coupling to the superconducting lead Γ_{SC} . Calculations are performed at fixed U = 0.01 and $U/\Delta = 5$, and plotted for a range of increasing coupling to the normal-state lead Γ_N : (a) $\Gamma_N = 0.0001$, (b) $\Gamma_N = 0.0002$, (c) $\Gamma_N = 0.0003$, and (d) $\Gamma_N = 0.0004$. Note the progressively wide range of Γ_{SC} where a zero-bias resonance exists as Γ_N increases.

observe outward shift of the Shiba states induced by enlarged DS excitation energy as B is increased, as well as the Zeeman splitting of the needle ZBA leading to a pronounced dip structure at moderate B. In the DS crossover regime [panel (b)] where the Kondo peak is already merged with Shiba states, we see the splitting of this collective ZBA. The most interesting case is the S regime [panel (c)], where parity crossings occur as one of the Zeeman split doublet states becomes the new ground state at some finite B: at this point a sizeable ZBA is formed, in agreement with the experiments of Ref. [25]. We note that the combined action of the above phenomenology with the previously discussed DS transitions as one reduces the gap would lead to ZBAs that split and reform, similar to the observations in, e.g., Ref. [33].

In Fig. 9 we plot the dependence of the spectral function on the external magnetic field for a range of hybridization strengths to the normal-state lead Γ_N . For small Γ_N , the crossing of the lower doublet state with the single YSR state is characterized by a very pronounced zero-bias anomaly occurring at a well defined value of the magnetic field. As Γ_N increases, the spectral features become more diffuse, thus there is an extended range of magnetic fields with enhanced spectral densities near the Fermi level. This is similar to the behavior observed in some experiments aiming at the detection of Majorana bound states.

B. Linear *B* vs Γ_{SC} dependence

The Zeeman-induced ZBA in the singlet regime is continuously connected with the DS crossing at B = 0 for a different value of Γ_{SC} . In fact, our numerical results show that the position in the *B* field of this ZBA depends *linearly* on Γ_{SC} for any value of Δ [Fig. 8(d)]. This is highly surprising, since the singlet-doublet splitting is nonlinear in Γ_{SC} , and the Zeeman splitting is nonlinear in both Γ_{SC} and *B*; nevertheless, the intersection happens along a straight line in the (B, Γ_{SC}) plane as long as the system is particle-hole symmetric.

This linear dependence can be obtained analytically in the small Γ_N limit by studying the conditions for the occurrence of the subgap states exactly at the Fermi level at $\omega = 0$. We will

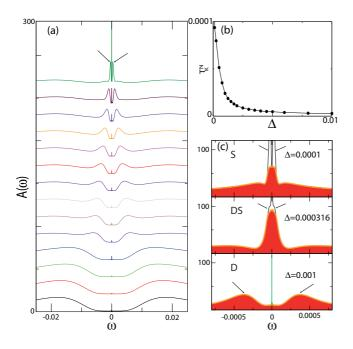


FIG. 7. (Color online) Large U case, U = 0.05. (a) Spectral densities for decreasing Δ (curves offset) from $\Delta = 0.05$ (bottom) to $\Delta = 0.001$ (top). Other parameters: $\Gamma_{SC} = 0.004$, $\Gamma_N = 0.0004$. (b) T_K^N vs Δ for the same parameters. (c) Spectral functions at finite temperature T = 0.002U (shaded curves) as the gap decreases (for a typical charging energy of $U \sim 1$ meV, the temperature used in the calculations would correspond to $T \sim 2 \mu eV \sim 23$ mK). The corresponding zero-temperature results are shown as thin lines.

thus focus on the $|\omega| \ll \Delta$ limit, noting that this is not at all the same as the $\Delta \rightarrow \infty$ limit. We assume that the magnetic field is applied along the *z* axis.

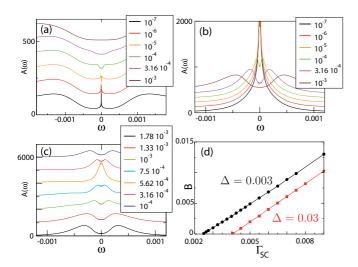


FIG. 8. (Color online) Effect of the magnetic field on the spectral functions. We plot the spin-averaged spectral function for a range of magnetic fields *B* in (a) doublet ($\Gamma_{SC} = 0.001$), (b) DS crossover ($\Gamma_{SC} = 0.00225$), and (c) singlet ($\Gamma_{SC} = 0.003$) regimes (curves vertically offset for clarity). Other parameters are U = 0.01, $\Gamma_N = 0.0002$, $\Delta = 0.003$. (d) Position of the parity crossing in magnetic field vs Γ_{SC} .

The interaction effects are fully described by the self-energy matrix, introduced through the Dyson equation

$$\hat{G}(z)^{-1} = \hat{G}^{(0)}(z)^{-1} - \hat{\Sigma}(z), \qquad (10)$$

where the noninteracting Green's-function matrix is

$$\hat{G}^{(0)}(z)^{-1} = z - \epsilon \tau_3 - E_Z \sigma_3 - V^2 \tau_3 \frac{1}{N} \sum_k g_k(z) \tau_3.$$
(11)

Here z is the complex frequency argument (taken to be $z = \omega + i\delta$ at the end of the calculation to obtain the retarded Green's functions), $E_Z = g\mu_B B/2$ is the Zeeman energy, V is the coupling to the superconducting lead (the normal lead is not considered in this section), N is the number of k states in the lead, $g_k(z)$ is the Green's function for an electron in the superconducting lead and, finally, τ_i are Pauli matrices in the Nambu (particle-hole) space, while σ_i are Pauli matrices in the spin space. For magnetic field applied along the z axis, it is possible to work either with the 2×2 Nambu structure with $\Psi = (d_{\uparrow} d_{\downarrow} d_{\uparrow}^{\dagger})^T$. In the latter case, the 2×2 submatrices are actually diagonal. In the former case, the σ_3 matrix in Eq. (11) needs to be replaced by the identity.

Since

$$g_k(z)^{-1} = z - \epsilon_k \tau_3 + \Delta \tau_1 \sigma_3, \qquad (12)$$

one finds

$$g_k(z) = \frac{z + \epsilon_k \tau_3 - \Delta \tau_1 \sigma_3}{z^2 - (\epsilon_k^2 + \Delta^2)}.$$
(13)

Summing over k in Eq. (11), one obtains

$$G^{(0)}(z)^{-1} = z - \epsilon \tau_3 - E_Z \sigma_3 + \Gamma_{SC} \frac{(z + \Delta \tau_1 \sigma_3)}{E(z)}, \quad (14)$$

where the last term is the self-energy originating from the coupling with the superconducting lead. E(z) can be analytically continued to $E(\omega) = \sqrt{\Delta^2 - \omega^2}$. In the $\omega \to 0$ limit, $E(0) = \Delta$ and the coupling self-energy reduces to $\Gamma_{SC}\tau_1\sigma_3$. Note that in this limit the gap Δ disappears from the problem such that Γ_{SC} plays the role of an effective pairing term.

The Shiba states are identified as the poles of the Green's function inside the gap:

$$\det[G^{-1}(z)] = 0, \tag{15}$$

where z needs to be on the real axis for a true bound state, while resonances correspond to true solutions with a small imaginary component (this would be the case for $\Gamma_N \neq 0$). In the absence of interactions, the condition for a subgap state takes the following form:

$$z^{2} - \epsilon^{2} - E_{Z}z + E_{Z}^{2} - \Gamma_{SC}^{2} \frac{\Delta^{2} - z^{2}}{E(z)^{2}} + \frac{2z(z - E_{Z})\Gamma_{SC}}{E(z)} = 0.$$
(16)

Taking the $|z| \ll \Delta$ limit, this yields

$$E_Z^2 = \Gamma_{SC}^2 + \epsilon^2. \tag{17}$$

Interestingly, this condition for a Zeeman-induced zero-energy YSR state in a noninteracting quantum dot is the same as the one in Eq. (2) for obtaining the MBS in a nanowire (as we

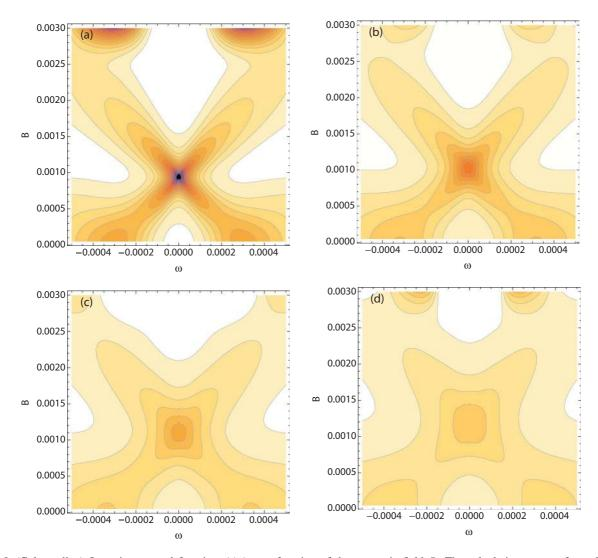


FIG. 9. (Color online) Impurity spectral function $A(\omega)$ as a function of the magnetic field *B*. The calculations are performed at fixed U = 0.01, $\Gamma_{SC} = 0.003$, $\Delta/U = 0.3$, and plotted for a range of increasing coupling to the normal-state lead Γ_N : (a) $\Gamma_N = 0.0001$, (b) $\Gamma_N = 0.0002$, (c) $\Gamma_N = 0.0003$ and (d) $\Gamma_N = 0.0004$. Note that $\Gamma_N \ll \Gamma_{SC}$ for all cases considered.

mentioned, in the $z \rightarrow 0$ limit Γ_{SC} plays the role of an effective pairing term Δ_* , while ϵ plays the role of a chemical potential in the quantum dot).

Equation (17) can be easily generalized to the interacting case. The structure of the self-energy matrix is

$$\hat{\Sigma}(z) = \begin{pmatrix} \Sigma_{\uparrow}(z) & 0 & \Sigma_{a}(z) & 0\\ 0 & \Sigma_{\downarrow}(z) & 0 & -\Sigma_{a}(-z)\\ \Sigma_{a}(z) & 0 & -\Sigma_{\downarrow}(-z) & 0\\ 0 & -\Sigma_{a}(-z) & 0 & -\Sigma_{\uparrow}(-z) \end{pmatrix},$$
(18)

where $\Sigma_{\sigma}(z)$ are the regular self-energy components, while $\Sigma_a(z)$ is the anomalous component. To study the positions of the subgap peaks, a low-order expansion can be performed:

$$\hat{\Sigma}(z) = \hat{\Sigma}(0) + \hat{\Sigma}'(0)z = \hat{\Sigma}(0) + (1 - \hat{Z}^{-1})z, \qquad (19)$$

where \hat{Z} is the (matrix-valued) quasiparticle renormalization factor $\hat{Z}^{-1} = 1 - \hat{\Sigma}'(0)$ whose deviation from the identity matrix quantifies the strength of the interaction effects. In fact, for our consideration of the zero crossing, we truncate the expansion at the first term. This is an important observation which holds in general: the condition for the zero-energy Shiba state does not depend explicitly on the quasiparticle renormalization factor (i.e., on the Kondo temperature). We are thus only interested in the zero-frequency values, $\hat{\Sigma}(0)$. These are purely real, since the self-energy has zero imaginary part inside the superconducting gap. We insert the self-energy matrix in Eq. (11), evaluate the determinant in the $|\omega| \ll \Delta$ limit, and after some lengthy algebra obtain the following expression:

$$(E_Z + \Sigma_B)^2 = (\Gamma_{SC} - \Sigma_a)^2 + (\epsilon + \Sigma_0)^2, \qquad (20)$$

where we have introduced the spin-averaged normal selfenergy $\Sigma_0 \equiv \frac{1}{2} [\Sigma_{\uparrow}(0) + \Sigma_{\downarrow}(0)]$ and the spin component $\Sigma_B \equiv \frac{1}{2} [\Sigma_{\uparrow}(0) - \Sigma_{\downarrow}(0)]$, with $\Sigma_{\sigma}(0) = U n_{\bar{\sigma}}$. This equation maintains the structure of Eq. (17); the only new effects are the interaction-induced shifts. In the particle-hole symmetric case, one has $\Sigma_0 = U/2$ and $\epsilon = -U/2$, thus the last term drops out. Then

$$E_Z + \Sigma_B = \Gamma_{SC} - \Sigma_a. \tag{21}$$

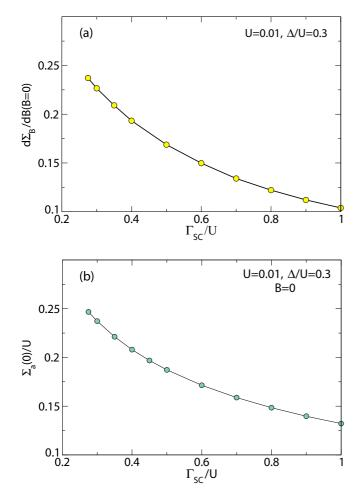


FIG. 10. (Color online) (a) Slope of the real part of $\Sigma_B(B)$ self-energy function. This quantity can be interpreted as the renormalization of the effective *g* factor due to interactions. (b) Zero-frequency value of the real part of the anomalous self-energy, $\text{Re}\Sigma_a(\omega = 0)$ in the singlet regime, $\Gamma > \Gamma_{DS}$.

This equation turns out to describe a linear relation between E_Z (i.e., field *B*) and Γ_{SC} despite the nontrivial Γ_{SC} dependence of the self-energies Σ_B and Σ_a , since Σ_B is proportional to *B* to a very good approximation, $\Sigma_B = c(\Gamma_{SC})B$, and there appears to be a connection between the Fermi-level derivative of the spin-dependent self-energy $c(\Gamma_{SC}) = d\Sigma_B/dB|_{\omega=0}$ and the anomalous self-energy $\Sigma_a(\Gamma_{SC})$; see Figs. 10(a) and 10(b). Plotting $[\Gamma - \Sigma_a(\Gamma)]/[1 + d\Sigma_B/dB]$ as a function of Γ , one obtains a straight line with a slope close to 2.

We also note that for zero field, the DS crossover is defined through

$$\Gamma_{SC} = \Sigma_a(\Gamma_{SC}). \tag{22}$$

We conclude that the ZBA occurs for

$$\tilde{E}_Z^2 = \tilde{\Gamma}_{SC}^2 + \tilde{\epsilon}^2. \tag{23}$$

Here, tilde quantities represent parameters renormalized by interactions $X \rightarrow \tilde{X} \equiv X + \text{Re}\Sigma(\omega = 0)$. At the particle-hole symmetric point the last term drops out so that

$$\pm \tilde{E}_Z = \tilde{\Gamma}_{SC}.$$
 (24)

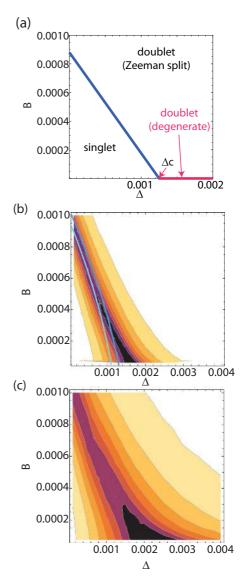


FIG. 11. (Color online) (a) Phase diagram in the (B, Δ) plane for $\Gamma_N = 0$. At $\Delta_c \sim 0.0012$, the ground state of the system at B = 0 changes from singlet to doublet. (b),(c) Zero-frequency spectral function $A(\omega = 0)$ plotted as a function of the gap Δ and the external magnetic field *B*, revealing the behavior of the zero-bias anomaly in the (Δ, B) plane. The coupling to the normal-state lead is (b) $\Gamma_N = 0.0002$, and (c) $\Gamma_N = 0.0004$. In (b) we also plot (in blue) two possible lines for the evolution of the gap for increasing magnetic fields. We use the function $\Delta(B) \sim \Delta[1 - 0.32B - 0.1B^2]$, based on a fitting of the experimental data from Ref. [25]. Both curves correspond to gap values $\Delta = 0.0011$ and 0.0013, respectively, which are located on either side of the $\Gamma_N = 0$ transition around Δ_c . The rest of the parameters are $\Gamma_{SC} = 0.002$ and U = 0.01.

We stress again that this linear relation for arbitrary Uand Δ is remarkable since the corresponding self-energies renormalizing the bare parameters, like, for instance, the renormalized g-factor that can be extracted from \tilde{E}_Z , are themselves nonlinear functions of Γ_{SC} .

Interestingly, Eq. (23) still has the same structure as Eq. (17). Therefore, the general condition for Zeeman-induced parity crossings of YSR bound states, fully taking into account

PHYSICAL REVIEW B 91, 045441 (2015)

interactions, and the condition for reaching a topological phase in a noninteracting nanowire [Eq. (2)] are still analogous.

C. Zero-bias anomalies studied in the (Δ, B) plane

In experiments performed on nanowires exposed to external magnetic field, the role of the field is twofold: (a) it leads to Zeeman splitting of the doublet YSR states, and (b) it suppresses the BCS pairing parameter Δ . Up to now, we have presented results computed for varying *B* at fixed Δ . For completeness, we now provide some results computed as a function of both *B* and Δ : the actual experimental situation corresponds to some $\Delta = \Delta(B)$ curve in this plane.

In Fig. 11(a) we present the phase diagram in the $\Gamma_N \rightarrow 0$ limit. For small Δ , the ground state at zero field is a singlet. As *B* increases, one of the Zeeman-split doublet levels is brought down in energy and eventually becomes the new ground state. In this part of the diagram, we observe linear dependence between Δ and *B* at the doublet-singlet transition. Note that this is yet another unexpected linearity, different (but related) to the one in the (Γ_{SC}, B) plane discussed above.

The effect of the coupling to the normal-state leads is demonstrated in Figs. 11(b) and 11(c), where we plot the dependence of the spectral function at zero frequency, A(0), on Δ and B. The spectra are strongly enhanced (i.e., feature a zero-bias anomaly) in two regions: (i) for small $\Delta < \Delta_c \approx$ 0.0012 for magnetic fields where the singlet and doublet states cross at $\omega = 0$, and (ii) for large $\Delta > \Delta_c$ near zero field, due to the needlelike Kondo resonance induced directly by the normal-state tunneling probe. We note that in this case nonzero Γ_N strongly suppresses the linearity of the ZBA in region (i).

The precise $\Delta(B)$ function form depends on the experimental details. To indicate the possible behavior, we overlayed two curves on Fig. 11(b). Both curves, based on realistic $\Delta(B)$ dependence for the particular experiment described in Ref. [25], indicate that persisting ZBAs can be found in this parameter plane. Both curves correspond to gap values, at B = 0, around Δ_c . The lighter curve corresponds to the case where upon increasing *B*, the ZBA appears and persists practically until the gap closure. The darker curve corresponds to the case where the ZBA first appears and then splits again before the gap is ultimately closed.

VI. CONCLUSION

We have calculated the phase diagram of an Anderson impurity in contact with superconducting and normal-state leads by means of the numerical renormalization group, and established that even a very weak coupling to the normal lead perturbs the system. Our results, valid for an arbitrary ratio $\frac{\Delta}{T_K}$, are analyzed in the context of experimental scenarios such as zero-bias anomalies induced by parity crossing transitions of Yu-Shiba-Rusinov bound states and Kondo features induced by the normal lead. In particular, we have discussed how spectral functions at finite temperatures and magnetic fields, which can be directly linked to experimental tunneling transport characteristics, can show zero-energy anomalies irrespective of whether the system is in the doublet or singlet regime. These results indicate that due caution is needed in interpreting experiments aiming to detect Majorana bound states since in hybrid systems Kondo physics and parity crossings may manifest in unanticipated ways.

We have also derived the analytical condition for the occurrence of Zeeman-induced fermion-parity switches in the presence of interactions, Eq. (23), which bears unexpected similarities with the condition for emergent Majorana bound states in nanowires, Eq. (2). This result suggests that the physics of Zeeman-induced parity crossings in the minimal Anderson model in contact with a superconductor is connected with the condition for emergent Majorana bound states. This similarity thus leads to an interesting question: Is this equivalence between Eqs. (2) and (23) general? While we do not have a final answer for this, we note that the analogy persists for finite spin-orbit coupling in the noninteracting regime: it has been shown [36] that Zeeman-induced parity crossings in short noninteracting nanowires (with finite spinorbit coupling) smoothly evolve towards true topological transitions as the wire becomes longer. Whether our interacting results are also smoothly connected with MBS physics in the finite spin-orbit case and beyond the single quantum impurity limit remains an open question worthwhile to be investigated.

ACKNOWLEDGMENTS

We thank J. Paaske for his comments on the paper. Work was supported by MINECO (Spain) Grants No. FIS2011-23526, No. FIS2012-33521, and by the Kavli Institute for Theoretical Physics through NSF Grant No. PHY11-25915. R.Ž. acknowledges the support of the Slovenian Research Agency (ARRS) under Program P1-0044.

APPENDIX A: DOUBLET-SINGLET TRANSITION INDUCED BY THE NORMAL-STATE LEAD

To better illustrate how the doublet-singlet (DS) transition occurs, we consider a situation in which the superconducting coupling Γ_{SC} increases while the normal-lead coupling is fixed to a very small value $\Gamma_N = 10^{-5}$ (effectively zero). Due to the smallness of Γ_N , this situation can be identified with an effective SC-QD setup. We plot in Fig. 12(a) the impurity spectral function when U = 0.05, at a fixed superconductig gap value $\Delta/U = 0.01$. In order to clearly identify the doublet regions, we include small but finite temperature and magnetic field. Finite B field leads to a sizeable nonzero magnetization sufficiently deep in the doublet phase because the magnetic moment remains unscreened; the magnetization starts to increase at the DS transition. Also, because T is finite, one may indeed characterize the small- Γ_{SC} phase as the doublet phase (in the zero-temperature limit, the ground state is strictly speaking a singlet for any nonzero Γ_N). The impurity spectral function shows the DS transition when $\Gamma_{SC} \approx 5.3 \times 10^{-3}$, which, as expected, corresponds to $T_K \approx 0.3\Delta$.

More rigorously, one may locate the DS transition point by employing several criteria based on the behavior of (i) the pairing term $\langle d_{\uparrow}d_{\downarrow}\rangle$, (ii) the hopping functions $h_{\alpha} = \sum_{\sigma} \langle d_{\sigma}^{\dagger} f_{0\sigma\alpha} + \text{H.c.} \rangle$, where $f_{0\sigma\alpha}$ is the combination of the conduction-band orbitals to which the impurity couples, (iii) charge fluctuations $\langle n^2 \rangle$ (with $n = \sum_{\sigma} d_{\sigma}^{\dagger} d_{\sigma}$ as the total impurity occupation), and finally (iv) $S_z = 1/2(n_{\uparrow} - n_{\downarrow})$ (the *z* component of the impurity spin, i.e., the magnetization).

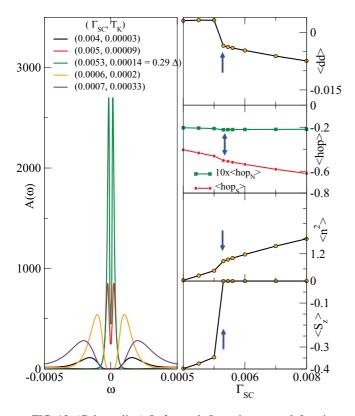


FIG. 12. (Color online) Left panel: Impurity spectral functions for a range of hybridization strengths to the superconducting lead $(U = 0.05 \text{ and } \Delta/U = 0.01)$. Normal lead is nearly decoupled. The doublet-singlet transition occurs for $\Delta = 3.6T_K$ or $T_K = 0.3\Delta$, where T_K is Wilson's Kondo temperature. Right panel: Expectation values as a function of Γ_{SC} . All the criteria show a DS transition at $\Gamma_{SC} \approx$ 5.3×10^{-3} (arrows).

All these quantities are displayed in Fig. 12(b) and show a transition at $\Gamma_{SC} \approx 5.3 \times 10^{-3}$ (arrows), where all these quantities are discontinuous. In particular, $\langle d_{\uparrow} d_{\downarrow} \rangle$ changes sign, while $\langle S_z \rangle$ becomes large in the doublet phase (being essentially zero in the single phase) due to the weak but nonzero external magnetic field.

Now that we have established clear criteria for the DS transition, we study how the above quantities vary as we increase Γ_N for a fixed $\Gamma_{SC} = 0.004$ (Fig. 13). As argued above, different criteria define different values of Γ_N at which the system crosses over from doublet to singlet regime. Here, for instance, the pairing term (top panel) changes sign at $\Gamma_N = 1.25 \times 10^{-3}$ while the magnetization (bottom panel) is nonzero already at $\Gamma_N = 10^{-3}$. These different values of Γ_N according to the different criteria define a sizable crossover region in the phase diagram.

One can also monitor the DS crossover via the anomalous spectral function, as the peak position changes from positive to negative side, indicating the occurrence of the crossover. In Fig. 14(a) we have plotted the anomalous spectral function $B(\omega)$ when Γ_N is varied for a fixed value of $\Gamma_{SC} = 0.004$, and U = 0.05 with $\Delta = 2 \times 10^{-4}$. For completeness we also provide in Fig. 14(b) the regular spectral function that has a pronounced $\omega = 0$ peak precisely when the anomalous spectral function reverses sign. We note especially the case for

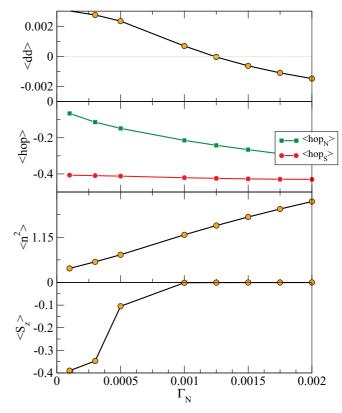


FIG. 13. (Color online) Expectation values as a function of Γ_N for a fixed $\Gamma_{SC} = 0.004$ (the rest of parameters are the same as in Fig. 12). The pairing term (top panel) changes sign at $\Gamma_N \approx 1.25 \times 10^{-3}$ whereas the magnetization (bottom panel) is non-zero for a slightly smaller value $\Gamma_N = 10^{-3}$.

 $\Gamma_N = 2 \times 10^{-4}$ [orange curve in Fig. 14(a)]. The anomalous spectral function $B(\omega)$ has a complex behavior: there is one positive peak at $\omega > 0$, just like in the doublet regime, but also one negative peak for $\omega > 0$ (close to $\omega = 0$), just like in the singlet regime, so this is truly where the crossover between the doublet and singlet regimes can be located. Note, however,

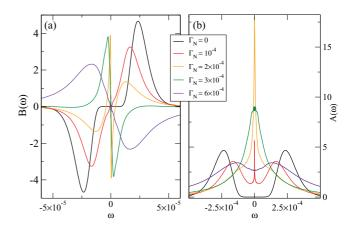


FIG. 14. (Color online) (a) Characterization of the singlet phase by the anomalous spectral function $B(\omega)$ for a range of Γ_N . (b) Spectral function $A(\omega)$. The model parameters are U = 0.05, $\Gamma_{SC} = 0.004$, $\Delta = 0.0002$.

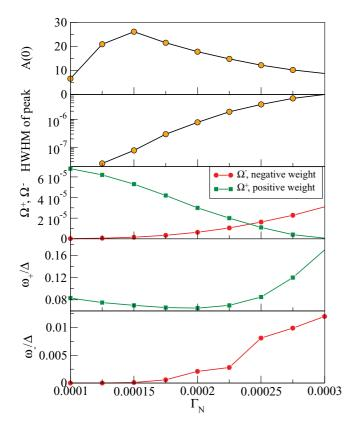


FIG. 15. (Color online) From top to bottom: zero-bias peak in the spectral function A(0), width of the peak at zero frequency, $\Omega^{\pm} \equiv \int_{0}^{\Delta} d\omega B^{\pm}(\omega)$ [with $B^{\pm}(\omega)$ being the positive and negative parts of $B(\omega)$], and positive and negative peak positions of $B(\omega)$.

that there are numerous possible ways to define the "crossover value" of Γ_N : zero-frequency spectral weight A(0), crossing point of the integrated weights of the anomalous spectral function W_+ and W_- , or through peaks positions in $B(\omega)$. The alternative crossover values for Γ_N attending to the previous criteria are illustrated in Fig. 15: the curves do not define a unique special Γ_N point.

We note that for $\Gamma_N = 0$, the DS transition curve is determined by the well-known $T_K = 0.3\Delta$ rule, where T_K is the Kondo temperature according to Wilson's definition, calculated for the SC lead when the superconductivity is suppressed $(\Delta \rightarrow 0)$ limit. A relevant question is whether this rule still holds for $\Gamma_N \neq 0$ with T_K computed for $\Gamma_{\text{eff}} =$ $\Gamma_N + \Gamma_{SC}$. We find that this produces the shift of the crossover line in the correct direction (toward smaller Γ_{SC} ; see Figs. 2 and 4), although quantitatively we find that the effect of finite Γ_N is more complex.

APPENDIX B: SCHRIEFFER-WOLFF TRANSFORMATION FOR A NS-IMPURITY SYSTEM

We perform here the Schrieffer-Wolff transformation [56] for the NS-impurity system. By doing this we obtain the exchange couplings for the impurity spin-flip processes from which a functional form for the Kondo temperature can be inferred. Our starting point is a hybrid normal-superconductor

Anderson Hamiltonian,

$$\mathcal{H} = \mathcal{H}_N + \mathcal{H}_S + \mathcal{H}_D + \mathcal{H}_T = \mathcal{H}_0 + \mathcal{H}_T , \qquad (B1)$$

where

$$\mathcal{H}_N = \sum_{k,\sigma} \epsilon_{k_N \sigma} c_{k_N \sigma}^{\dagger} c_{k_N \sigma}, \qquad (B2a)$$

$$\mathcal{H}_{S} = \sum_{k,\sigma} \epsilon_{k_{SC}} c_{k_{SC}\sigma}^{\dagger} c_{k_{SC}\sigma} + \sum_{k} \left(\Delta c_{k_{SC}\uparrow}^{\dagger} c_{k_{SC}\downarrow}^{\dagger} + \text{H.c.} \right), \text{ (B2b)}$$

$$\mathcal{H}_D = \sum_{\sigma} \epsilon_{d\sigma} d_{\sigma}^{\dagger} d_{\sigma} + U n_{d\uparrow} n_{d\downarrow}, \tag{B2c}$$

$$\mathcal{H}_{T} = \sum_{\alpha,k,\sigma} \left(V_{\alpha} c_{k_{\alpha}\sigma}^{\dagger} d_{\sigma} + \text{H.c.} \right).$$
(B2d)

The operator $c_{k_{\alpha}\sigma}$ $(c_{k_{\alpha}\sigma}^{\dagger})$ annihilates (creates) an electron with wave vector k ($\bar{k} = -k$), energy $\epsilon_{k_{\alpha}}$, and spin $\sigma = \{\uparrow,\downarrow\}$ in the normal or superconducting lead ($\alpha = \{N, SC\}$). Similarly, d_{σ} (d_{σ}^{\dagger}) destroys (creates) an electron with spin σ and energy $\epsilon_{d\sigma}$ at the impurity level. $n_{d\sigma} = d_{\sigma}^{\dagger} d_{\sigma}$ is the impurity occupation and U denotes the on-site Coulomb interaction. Tunneling amplitudes for normal-impurity and superconducting-impurity processes are indicated by V_N , and V_S , respectively. Here, Δ denotes the superconducting gap considered to be real.

It is convenient to introduce the Bogoliubov-Valatin transformation [57–59]

$$\begin{pmatrix} c_{ksc\uparrow} \\ c_{\bar{k}sc\downarrow}^{\dagger} \end{pmatrix} = \begin{pmatrix} u_k & -v_k \\ v_k & u_k \end{pmatrix} \begin{pmatrix} a_k \\ b_{\bar{k}}^{\dagger} \end{pmatrix}.$$
 (B3)

The superconducting coherence factors satisfy the relations

$$u_k^2 = \frac{1}{2} \left(1 + \frac{\epsilon_{k_{SC}}}{E_k} \right), \quad v_k^2 = \frac{1}{2} \left(1 - \frac{\epsilon_{k_{SC}}}{E_k} \right) \tag{B4}$$

with $E_k = \sqrt{\epsilon_{ksc}^2 + \Delta^2}$. $u_k = u_{\bar{k}}$, $v_k = v_{\bar{k}}$, and $E_k = E_{\bar{k}}$ are obeyed. Using the transformation, \mathcal{H}_S becomes

$$\mathcal{H}_{S} = \sum_{k} E_{k} (a_{k}^{\dagger} a_{k} + b_{k}^{\dagger} b_{k}), \tag{B5}$$

while \mathcal{H}_T is expressed in the form

$$\mathcal{H}_{T} = \sum_{k} \{ V_{S}[(u_{k}a_{k}^{\dagger} - v_{k}b_{\bar{k}})d_{\uparrow} + (v_{k}a_{k} + u_{k}b_{\bar{k}}^{\dagger})d_{\downarrow}]$$

$$+ V_{S}[d_{\uparrow}^{\dagger}(u_{k}a_{k} - v_{k}b_{\bar{k}}^{\dagger}) + d_{\downarrow}^{\dagger}(v_{k}a_{k}^{\dagger} + u_{k}b_{\bar{k}})]\}$$

$$+ \sum_{k,\sigma} V_{N}(c_{k_{N}\sigma}^{\dagger}d_{\sigma} + d_{\sigma}^{\dagger}c_{k_{N}\sigma}).$$
(B6)

We make a unitary transformation to get an effective Hamiltonian

$$\mathcal{H}_{\text{eff}} = e^{S} \mathcal{H} e^{-S} = \sum_{n=0}^{\infty} \frac{1}{n!} [S, \mathcal{H}]_n$$
$$\approx \mathcal{H}_0 + \mathcal{H}_T + [S, \mathcal{H}_0] + [S, \mathcal{H}_T] + \frac{1}{2!} [S, [S, \mathcal{H}_0]], \quad (B7)$$

where $[S,\mathcal{H}]_0 = \mathcal{H}$ and $[S,\mathcal{H}]_n = [S,[S,[\ldots,[S,\mathcal{H}]]\ldots]]$. Our purpose is to find an *S* which satisfies

$$\mathcal{H}_T + [S, \mathcal{H}_0] = 0. \tag{B8}$$

The effective Hamiltonian then becomes

$$\mathcal{H}_{\rm eff} = \mathcal{H}_0 + [S, \mathcal{H}_T] + \frac{1}{2!} [S, -\mathcal{H}_T] = \mathcal{H}_0 + \frac{1}{2} [S, \mathcal{H}_T].$$
(B9)

For our setup, the generator $S = S_0 - S_0^{\dagger}$ reads [60]

$$S_{0} = \sum_{k} V_{S} \left\{ \left[\frac{n_{d\downarrow}}{E_{k} - \epsilon_{d\uparrow} - U} + \frac{1 - n_{d\downarrow}}{E_{k} - \epsilon_{d\uparrow}} \right] u_{k} a_{k}^{\dagger} d_{\uparrow} + \left[\frac{n_{d\downarrow}}{E_{\bar{k}} + \epsilon_{d\uparrow} + U} + \frac{1 - n_{d\downarrow}}{E_{\bar{k}} + \epsilon_{d\uparrow}} \right] v_{k} b_{\bar{k}} d_{\uparrow} - \left[\frac{n_{d\uparrow}}{E_{\bar{k}} + \epsilon_{d\downarrow} + U} + \frac{1 - n_{d\downarrow}}{E_{\bar{k}} + \epsilon_{d\downarrow}} \right] v_{k} a_{\bar{k}} d_{\downarrow} + \left[\frac{n_{d\uparrow}}{E_{k} - \epsilon_{d\downarrow} - U} + \frac{1 - n_{d\uparrow}}{E_{k} - \epsilon_{d\downarrow}} \right] u_{k} b_{k}^{\dagger} d_{\downarrow} \right\} + \sum_{k,\sigma} V_{N} \left[\frac{n_{d\bar{\sigma}}}{\epsilon_{kN} - \epsilon_{d\sigma} - U} + \frac{1 - n_{d\bar{\sigma}}}{\epsilon_{kN} - \epsilon_{d\sigma}} \right] c_{kN\sigma}^{\dagger} d_{\sigma}, \quad (B10)$$

where $\bar{\sigma} = \downarrow/\uparrow$ for $\sigma = \uparrow/\downarrow$. It is easy to check that the generator S satisfies Eq. (B8).

The transformed Hamiltonian can be arranged in a concise form,

$$\mathcal{H}_{\rm eff} = \mathcal{H}_0' + \mathcal{H}_{PS} + \mathcal{H}_{SF} + \mathcal{H}_{QSF}.$$
(B11)

Here, \mathcal{H}'_0 corresponds to \mathcal{H}_0 with renormalized parameters and \mathcal{H}_{PS} denotes the potential scattering of electrons off the impurity. The impurity-electron spin-flip processes are described by

$$\mathcal{H}_{SF} = -\frac{1}{2} \sum_{k,p} \sum_{\sigma} J_{N,N,k,p} c^{\dagger}_{k_N \sigma} c_{p_N \bar{\sigma}} d^{\dagger}_{\bar{\sigma}} d_{\sigma} - \frac{1}{2} \sum_{k,p} \sum_{\sigma} J_{N,S,k,p} c^{\dagger}_{k_N \sigma} c_{p_{SC} \bar{\sigma}} d^{\dagger}_{\bar{\sigma}} d_{\sigma} - \frac{1}{2} \sum_{k,p} \sum_{\sigma} J_{S,N,k,p} c^{\dagger}_{k_{SC} \sigma} c_{p_N \bar{\sigma}} d^{\dagger}_{\bar{\sigma}} d_{\sigma} - \frac{1}{2} \sum_{k,p} \sum_{\sigma} J_{S,N,k,p} c^{\dagger}_{k_{SC} \sigma} c_{p_N \bar{\sigma}} d^{\dagger}_{\bar{\sigma}} d_{\sigma} - \frac{1}{2} \sum_{k,p} \sum_{\sigma} J_{S,N,k,p} c^{\dagger}_{k_{SC} \sigma} c_{p_N \bar{\sigma}} d^{\dagger}_{\bar{\sigma}} d_{\sigma} + \frac{1}{2} \sum_{\alpha} \sum_{k,p} \sum_{\sigma} \mathrm{sgn}(\sigma) (T_{S,\alpha,k,p} c_{p_\alpha \bar{\sigma}} c_{\bar{k}_{SC} \bar{\sigma}} d^{\dagger}_{\bar{\sigma}} d_{\sigma} + \mathrm{H.c.}),$$
(B12)

where

$$J_{N,N,k,p} = V_N^2 \left[\frac{1}{\epsilon_{k_N} - \epsilon_d - U} - \frac{1}{\epsilon_{k_N} - \epsilon_d} + \frac{1}{\epsilon_{p_N} - \epsilon_d - U} - \frac{1}{\epsilon_{p_N} - \epsilon_d} \right],\tag{B13}$$

$$J_{N,S,k,p} = J_{S,N,p,k} = V_N V_S \left[\frac{1}{\epsilon_{k_N} - \epsilon_d - U} - \frac{1}{\epsilon_{k_N} - \epsilon_d} \right] + V_S V_N \left[\frac{u_p^2}{E_p - \epsilon_d - U} - \frac{u_p^2}{E_p - \epsilon_d} - \frac{v_p^2}{E_{\bar{p}} + \epsilon_d + U} + \frac{v_p^2}{E_{\bar{p}} + \epsilon_d} \right], \tag{B14}$$

$$J_{S,S,k,p} = V_{S}^{2} \bigg[\frac{u_{k}^{2}}{E_{k} - \epsilon_{d} - U} - \frac{u_{k}^{2}}{E_{k} - \epsilon_{d}} - \frac{v_{k}^{2}}{E_{\bar{k}} + \epsilon_{d} + U} + \frac{v_{k}^{2}}{E_{\bar{k}} + \epsilon_{d}} + \frac{u_{p}^{2}}{E_{p} - \epsilon_{d} - U} - \frac{u_{p}^{2}}{E_{p} - \epsilon_{d}} - \frac{v_{p}^{2}}{E_{\bar{p}} + \epsilon_{d} + U} + \frac{v_{p}^{2}}{E_{\bar{p}} + \epsilon_{d}} \bigg],$$
(B15)

$$T_{S,\alpha,k,p} = V_S V_\alpha u_k v_k \left[\frac{1}{E_k - \epsilon_d - U} - \frac{1}{E_k - \epsilon_d} + \frac{1}{E_{\bar{k}} + \epsilon_d + U} - \frac{1}{E_{\bar{k}} + \epsilon_d} \right].$$
(B16)

The final term shows the charge-transfer interaction given by

$$\mathcal{H}_{QSF} = -\frac{1}{2} \sum_{\alpha} \sum_{k,p} \sum_{\sigma} \left(K_{N,\alpha,k,p} c^{\dagger}_{k_N \sigma} c^{\dagger}_{p_\alpha \bar{\sigma}} d_{\bar{\sigma}} d_{\sigma} + \text{H.c.} \right) - \frac{1}{2} \sum_{\alpha} \sum_{k,p} \sum_{\sigma} \left(K_{S,\alpha,k,p} c^{\dagger}_{k_S c \sigma} c^{\dagger}_{p_\alpha \bar{\sigma}} d_{\bar{\sigma}} d_{\sigma} + \text{H.c.} \right) + \frac{1}{2} \sum_{\alpha} \sum_{k,p} \sum_{\sigma} \text{sgn}(\sigma) \left(L_{S,\alpha,k,p} c^{\dagger}_{p_\alpha \bar{\sigma}} c_{\bar{k}_{SC} \bar{\sigma}} d_{\bar{\sigma}} d_{\sigma} + \text{H.c.} \right),$$
(B17)

where

$$K_{N,\alpha,k,p} = V_N V_{\alpha} \left[\frac{1}{\epsilon_{k_N} - \epsilon_d - U} - \frac{1}{\epsilon_{k_N} - \epsilon_d} \right],$$
(B18a)

$$K_{S,\alpha,k,p} = V_S V_\alpha \left[\frac{u_k^2}{E_k - \epsilon_d - U} - \frac{u_k^2}{E_k - \epsilon_d} - \frac{v_k^2}{E_{\bar{k}} + \epsilon_d + U} + \frac{v_k^2}{E_{\bar{k}} + \epsilon_d} \right],\tag{B18b}$$

$$L_{S,\alpha,k,p} = V_{S}V_{\alpha}u_{k}v_{k}\left[\frac{1}{E_{k} - \epsilon_{d} - U} - \frac{1}{E_{k} - \epsilon_{d}} + \frac{1}{E_{\bar{k}} + \epsilon_{d} + U} - \frac{1}{E_{\bar{k}} + \epsilon_{d}}\right].$$
(B18c)

Since double occupation of the impurity site is suppressed for U > 0, usually \mathcal{H}_{QSF} is neglected [56,60].

045441-14

SHIBA STATES AND ZERO-BIAS ANOMALIES IN THE ...

We focus on the spin-flip exchange interactions responsible for the occurrence of the Kondo effect. First, for the normal spin-flip exchange constant $J_{N,N,k,p}$ it can be approximated as

$$J_{N,N,k,p} \approx 2V_N^2 \frac{U}{(\epsilon_d + U)\epsilon_d}.$$
(B19)

Second, by inserting Eqs. (B4) into (B15) the exchange constant $J_{S,S,k,p}$ mediated by the superconducting lead reads

$$U_{S,S,k,p} = \frac{V_S^2}{2} \left[\frac{U}{(E_k - \epsilon_d - U)(E_k - \epsilon_d)} + \frac{U}{(E_k + \epsilon_d + U)(E_k + \epsilon_d)} \right] + \frac{V_S^2}{2} \frac{\epsilon_{ksc}}{E_k} \left[\frac{U}{(E_k - \epsilon_d - U)(E_k - \epsilon_d)} - \frac{U}{(E_k + \epsilon_d + U)(E_k + \epsilon_d)} \right] + (k \Leftrightarrow p).$$
(B20)

Notice that for $\Delta \rightarrow 0$ we recover the exchange constant equivalent to the normal lead,

$$J_{S,S,k,p} \approx 2V_S^2 \frac{U}{(\epsilon_d + U)\epsilon_d}.$$
 (B21)

In addition, it is worthwhile to realize that at the particle-hole symmetric point $(U = -2\varepsilon_d) J_{S,S,k,p}$ can be simplified to

$$J_{S,S,k,p} = V_S^2 \left[\frac{U}{E_k^2 - U^2/4} \right] + (k \leftrightarrow p).$$
(B22)

Thus, if $\Delta \ll U$ we also recover the normal lead limit, i.e., $J_{S,S,k,p} \approx -8V_S^2/U$. On the other hand, in the limit of $\Delta \gg U$, $J_{S,S,k,p}$ can be neglected. The exchange couplings mediated by both the superconducting and normal leads are described by $J_{N,S,k,p}$ and $J_{S,N,k,p}$. Similar to $J_{S,S,k,p}$, at the particle-hole symmetric point it reduces to

$$J_{N,S,k,p} = J_{S,N,p,k} \approx -\frac{4V_N V_S}{U} + V_S V_N \bigg[\frac{U}{E_p^2 - U^2/4} \bigg].$$
(B23)

We notice that the second term can be neglected in the limit of $\Delta \gg U$. Together with vanishing of $J_{S,S,k,p}$, this partially explains why we observe the needle Kondo peak in the doublet

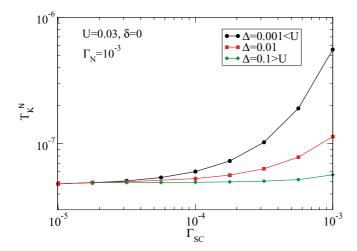


FIG. 16. (Color online) NRG results for the Kondo temperature T_K^N of the needle resonance as a function of the exchange coupling to the superconducting lead, Γ_{SC} , for several values of the BCS gap Δ , both in the small Δ and large Δ limits.

regime. Finally, the constant $T_{S,\alpha,k,p}$ manifests itself only when the superconducting lead is present since it is proportional to $u_k v_k \propto \Delta$. Also, observe that $T_{S,\alpha,k,p}$ vanishes at the particlehole symmetric point.

We may contrast these results with the work based on the continuous unitary transformation (CUT) [44], which is essentially a continuous version of the Schrieffer-Wolff transformation. That work was done in the $\Delta \rightarrow \infty$ limit, resulting in the effective Kondo exchange coupling constant $J = -4U|V_N|^2/(U^2 + 4\Delta_d^2)$, where Δ_d is the proximityinduced on-dot pairing $\Delta_d = \Gamma_{SC}/2$. This implies that with increasing coupling to the SC lead the exchange coupling grows weaker. That results is not general, however: it holds only in the limit of $\Delta \rightarrow \infty$. At the Fermi level, we find more generally (for $\epsilon_d = -U/2$):

$$J_{NN} = -\frac{8V_N^2}{U}, \quad J_{SS} = \frac{2V_S^2U}{\Delta^2 - U^2/4}, \quad (B24)$$
$$J_{NS} = J_{SN} = -V_N V_S \left(\frac{4}{U} + \frac{U}{U^2/4 - \Delta^2}\right).$$

For $V_S \ll V_N$, the leading effect is that of the mixed term J_{NS} , since J_{SS} is subleading in V_S . For small Δ , the expression between the parentheses is positive, thus finite V_S leads to an

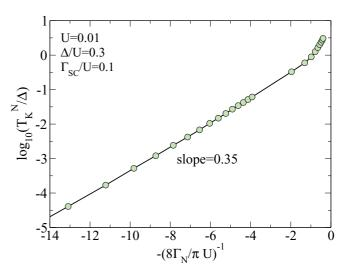


FIG. 17. (Color online) NRG results for the Kondo temperature T_K^N of the needle resonance as a function of the exchange coupling to the normal lead, Γ_N .

enhancement of the exchange coupling. This is also explicitly confirmed by our numerical NRG results in the $\Delta < U$ limit even for $V_S \sim V_N$; see Fig. 16. In fact, the numerical results indicate an enhancement of T_K even for large Δ approaching the half bandwidth D = 1.

APPENDIX C: Γ_N DEPENDENCE OF T_K^N

The Γ_N dependence of the Kondo temperature T_K^N is shown in Fig. 17. The behavior for small Γ_N is exponential, but with

- [2] J. Kondo, Resistance minimum in dilute magnetic alloys, Prog. Theor. Phys. 32, 37 (1964).
- [3] A. C. Hewson, *The Kondo Problem to Heavy Fermions* (Cambridge University Press, Cambridge, England, 1993).
- [4] D. Goldhaber-Gordon, Hadas Shtrikman, D. Mahalu, David Abusch-Magder, U. Meirav, and M. A. Kastner, Kondo effect in a single-electron transistor, Nature (London) **391**, 156 (1998); S. M. Cronenwett, T. H. Oosterkamp, and L. P. Kouwenhoven, A tunable Kondo effect in quantum dots, Science **281**, 540 (1998); L. P. Kouwenhoven and L. Glazman, The revival of the Kondo effect, Phys. World **14**, 33 (2001).
- [5] J. Nygard, D. H. Cobden, and P. E. Lindelof, Kondo physics in carbon nanotubes, Nature (London) 408, 342 (2000); C. H. L. Quay, J. Cumings, S. J. Gamble, R. de Picciotto, H. Kataura, and D. Goldhaber-Gordon, Magnetic field dependence of the spin-¹/₂ and spin-1 Kondo effects in a quantum dot, Phys. Rev. B 76, 245311 (2007).
- [6] T. S. Jespersen, M. Aagesen, C. Sorensen, P. E. Lindelof, and J. Nygard, Kondo physics in tunable semiconductor nanowire quantum dots, Phys. Rev. B 74, 233304 (2006); S. Csonka, L. Hofstetter, F. Freitag, S. Oberholzer, C. Schoenenberger, T. S. Jespersen, M. Aagesen, and J. Nygard, Giant fluctuations and gate control of the g-factor in InAs nanowire quantum dots, Nano Lett. 8, 3932 (2008); H. A. Nilsson, P. Caroff, C. Thelander, M. Larsson, J. B. Wagner, L.-E. Wernersson, L. Samuelson, and H. Q. Xu, Giant, Level-dependent g factors in InSb nanowire quantum dots, *ibid.* 9, 3151 (2009); A. V. Kretinin, R. Popovitz-Biro, D. Mahalu, and H. Shtrikman, Multimode Fabry-Perot conductance oscillations in suspended stacking-faults-free InAs nanowires, *ibid.* 10, 3439 (2010).
- [7] S. De Franceschi, L. P. Kouwenhoven, C. Schönenberg, and W. Wernsdorfer, Hybrid superconductor-quantum dot devices, Nature Nanotech. 5, 703 (2010).
- [8] Y. Luh, Bound state in superconductors with paramagnetic impurities, Acta Phys. Sin. 21, 75 (1965); H. Shiba, Classical spins in superconductors, Prog. Theor. Phys. 40, 435 (1968); A. I. Rusinov, On the theory of gapless superconductivity in alloys containing paramagnetic impurites, Sov. Phys. JETP 29, 1101 (1969); H. Shiba and T. Soda, Superconducting tunneling through the barrier with paramagnetic impurities, Prog. Theor. Phys. 41, 25 (1969).

a nonstandard factor in the exponent:

$$T_K^N \propto \exp\left(-c\frac{\pi U}{8\Gamma_N}\right),$$
 (C1)

where *c* is a constant of order 1 which depends on Δ/U and Γ_{SC}/U ratios; for parameters in the plot, we find c = 0.35. For the standard single-impurity Anderson model with normal lead only, c = 1. The deviation from c = 1 (towards smaller values) indicates a renormalization of the charge fluctuation scale *U* by the coupling to the superconducting lead. *c* decreases (*U* renormalizes more significantly) with increasing Γ_{SC} and decreasing Δ .

- [9] A. V. Balatsky, I. Vekhter, and J.-X. Zhu, Impurity-induced states in conventional and unconventional superconductors, Rev. Mod. Phys. 78, 373 (2006).
- [10] A. Sakurai, Comments on superconductors with magnetic impurities, Prog. Theor. Phys. 44, 1472 (1970).
- [11] O. Sakai, Y. Shimizu, H. Shiba, and K. Satori, Numerical renormalization group study of magnetic impurities in superconductors. II. dynamical excitation spectra and spatial variation of the order parameter, J. Phys. Soc. Jpn. 62, 3181 (1993).
- [12] T. Sand-Jespersen, J. Paaske, B. M. Andersen, K. Grove-Rasmussen, H. I. Jørgensen, M. Aagesen, C. B. Sørensen, P. E. Lindelof, K. Flensberg, and J. Nygard, Kondo-enhanced Andreev tunneling in InAs nanowire quantum dots, Phys. Rev. Lett. 99, 126603 (2007).
- [13] A. Eichler, M. Weiss, S. Oberholzer, C. Schönenberger, A. Levy Yeyati, J. C. Cuevas, and A. Martin-Rodero, Even-odd effect in Andreev transport through a carbon nanotube quantum Dot, Phys. Rev. Lett. 99, 126602 (2007).
- [14] K. Grove-Rasmussen, H. I. Jørgensen, B. M. Andersen, J. Paaske, T. S. Jespersen, J. Nygård, K. Flensberg, and P. E. Lindelof, Superconductivity-enhanced bias spectroscopy in carbon nanotube quantum dots, Phys. Rev. B 79, 134518 (2009).
- [15] J.-D. Pillet, C. H. L. Quay, P. Morfin, C. Bena, A. Levy-Yeyati, and P. Joyez, Andreev bound states in supercurrent-carrying carbon nanotubes revealed, Nat. Phys. 6, 965 (2010).
- [16] R. S. Deacon, Y. Tanaka, A. Oiwa, R. Sakano, K. Yoshida, K. Shibata, K. Hirakawa, and S. Tarucha, Tunneling spectroscopy of Andreev energy levels in a quantum dot coupled to a superconductor, Phys. Rev. Lett. **104**, 076805 (2010).
- [17] T. Dirks, T. L. Hughes, S. Lal, B. Uchoa, Y. Chen, C. Chialvo, P. M. Goldbart, and N. Mason, Transport through Andreev bound states in a graphene quantum dot, Nat. Phys. 7, 386 (2011).
- [18] B. M. Andersen, K. Flensberg, V. Koerting, and J. Paaske, Nonequilibrium transport through a spinful quantum dot with superconducting leads, Phys. Rev. Lett. **107**, 256802 (2011).
- [19] E. J. H. Lee, X. Jiang, R. Aguado, G. Katsaros, C. M. Lieber, and S. De Franceschi, Zero-bias anomaly in a nanowire quantum dot coupled to superconductors, Phys. Rev. Lett. **109**, 186802 (2012).
- [20] B.-K. Kim, Y.-H. Ahn, J.-J. Kim, M.-S. Choi, M.-H. Bae, K. Kang, J. S. Lim, R. Lopez, and N. Kim, Transport measurement of Andreev bound states in a Kondo-correlated quantum dot, Phys. Rev. Lett. **110**, 076803 (2013).

- [21] W. Chang, V. E. Manucharyan, T. S. Jespersen, J. Nygard, and C. M. Marcus, Tunneling spectroscopy of quasiparticle bound states in a spinful Josephson junction, Phys. Rev. Lett. 110, 217005 (2013).
- [22] J.-D. Pillet, P. Joyez, R. Žitko, and M. F. Goffman, Tunneling spectroscopy of a single quantum dot coupled to a superconductor: From Kondo ridge to Andreev bound states, Phys. Rev. B 88, 045101 (2013).
- [23] A. Kumar, M. Gaim, D. Steininger, A. Levy Yeyati, A. Martín-Rodero, A. K. Hüttel, and C. Strunk, Temperature dependence of Andreev spectra in a superconducting carbon nanotube quantum dot, Phys. Rev. B 89, 075428 (2014).
- [24] J. Schindele, A. Baumgartner, R. Maurand, M. Weiss, and C. Schönenberger, Nonlocal spectroscopy of Andreev bound states, Phys. Rev. B 89, 045422 (2014).
- [25] E. J. H. Lee, X. Jiang, M. Houzet, R. Aguado, C. M. Lieber, and S. De Franceschi, Spin-resolved Andreev levels and parity crossings in hybrid superconductor-semiconductor nanostructures, Nature Nanotech. 9, 79 (2014).
- [26] K. J. Franke, G. Schulze, and J. I. Pascual, Competition of superconducting phenomena and Kondo screening at the nanoscale, Science 332, 940 (2011).
- [27] For reviews, see J. Alicea, New directions in the pursuit of Majorana fermions in solid state systems, Rep. Prog. Phys. 75, 076501 (2012); C. Beenakker, Search for Majorana fermions in superconductors, Annu. Rev. Condens. Matter Phys. 4, 113 (2013); T. Stanescu and S. Tewari, Majorana fermions in semiconductor nanowires: Fundamentals, modeling, and experiment, J. Phys.: Condens. Matter 25, 233201 (2013).
- [28] R. M. Lutchyn, J. D. Sau, and S. Das Sarma, Majorana fermions and a topological phase transition in semiconductorsuperconductor heterostructures, Phys. Rev. Lett. **105**, 077001 (2010).
- [29] Y. Oreg, G. Refael, and F. von Oppen, Helical liquids and Majorana bound states in quantum wires, Phys. Rev. Lett. 105, 177002 (2010).
- [30] V. Mourik, K. Zuo, S. M. Frolov, S. R. Plissard, E. P. A. M. Bakkers, and L. P. Kouwenhoven, Signatures of Majorana fermions in hybrid superconductor-semiconductor nanowire devices, Science 336, 1003 (2012).
- [31] A. Das, Y. Ronen, Y. Most, Y. Oreg, M. Heiblum, and H. Shtrikman, Zero-bias peaks and splitting in an Al-InAs nanowire topological superconductor as a signature of Majorana fermions, Nat. Phys. 8, 887 (2012).
- [32] M. T. Deng, C. L. Yu, G. Y. Huang, M. Larsson, P. Caroff, and H. Q. Xu, Anomalous zero-bias conductance peak in a Nb-InSb nanowire-Nb hybrid device, Nano Lett. 12, 6414 (2012).
- [33] A. D. K. Finck, D. J. Van Harlingen, P. K. Mohseni, K. Jung, and X. Li, Anomalous Modulation of a zero-bias peak in a hybrid nanowire-superconductor device, Phys. Rev. Lett. 110, 126406 (2013).
- [34] H. O. H. Churchill, V. Fatemi, K. Grove-Rasmussen, M. T. Deng, P. Caroff, H. Q. Xu, and C. M. Marcus, Superconductornanowire devices from tunneling to the multichannel regime: Zero-bias oscillations and magnetoconductance crossover, Phys. Rev. B 87, 241401 (2013).
- [35] In particular, single Zeeman crossings evolve into multiple crossing showing oscillatory behavior versus magnetic field; see also J. S. Lim, L. Serra, R. López, and R. Aguado, Magnetic-field instability of Majorana modes in multiband semiconductor

wires, Phys. Rev. B **86**, 121103 (2012); E. Prada, P. San-Jose and R. Aguado, Transport spectroscopy of *NS* nanowire junctions with Majorana fermions, *ibid.* **86**, 180503 (2012); D. Rainis, L. Trifunovic, J. Klinovaja, and D. Loss, Towards a realistic transport modeling in a superconducting nanowire with Majorana fermions, *ibid.* **87**, 024515 (2013); S. Das Sarma, J. D. Sau, and T. D. Stanescu, Splitting of the zero-bias conductance peak as smoking gun evidence for the existence of the Majorana mode in a superconductor-semiconductor nanowire, *ibid.* **86**, 220506(R) (2012).

- [36] T. D. Stanescu, R. M. Lutchyn, and S. Das Sarma, Dimensional crossover in spin-orbit-coupled semiconductor nanowires with induced superconducting pairing, Phys. Rev. B 87, 094518 (2013).
- [37] T.-P. Choy, J. M. Edge, A. R. Akhmerov, and C. W. J. Beenakker, Majorana fermions emerging from magnetic nanoparticles on a superconductor without spin-orbit coupling, Phys. Rev. B 84, 195442 (2011); S. Nadj-Perge, I. K. Drozdov, B. A. Bernevig, and A. Yazdani, Proposal for realizing Majorana fermions in chains of magnetic atoms on a superconductor, ibid. 88, 020407 (2013); B. Braunecker and P. Simon, Interplay between classical magnetic moments and superconductivity in quantum one-dimensional conductors: Toward a self-sustained topological Majorana Phase, Phys. Rev. Lett. 111, 147202 (2013); F. Pientka, L. I. Glazman, and F. von Oppen, Topological superconducting phase in helical Shiba chains, Phys. Rev. B 88, 155420 (2013); J. Klinovaja, P. Stano, A. Yazdani, and D. Loss, Topological superconductivity and Majorana Fermions in RKKY systems, Phys. Rev. Lett. 111, 186805 (2013); S. Nakosai, Y. Tanaka, and N. Nagaosa, Two-dimensional *p*-wave superconducting states with magnetic moments on a conventional s-wave superconductor, Phys. Rev. B 88, 180503 (2013); M. M. Vazifeh and M. Franz, Self-organized topological state with Majorana fermions, Phys. Rev. Lett. 111, 206802 (2013); P. M. R. Brydon, H. Hui and J. D. Sau, Topological Shiba chain from spin-orbit coupling, arXiv:1407.6345.
- [38] S. Nadj-Perge, I. K. Drozdov, J. Li, H. Chen, S. Jeon, J. Seo, A. H. MacDonald, B. A. Bernevig, A. Yazdani, Observation of Majorana fermions in ferromagnetic atomic chains on a superconductor, Science 346, 602 (2014).
- [39] Y. Peng, F. Pientka, L. I. Glazman, and F. von Oppen, Strong localization of Majorana end states in chains of magnetic adatoms, arXiv:1412.0151.
- [40] A. Martin-Rodero and A. Levy-Yeyati, Josephson and Andreev transport through quantum dots, Adv. Phys. 60, 899 (2011).
- [41] V. Koerting, B. M. Andersen, K. Flensberg, and J. Paaske, Nonequilibrium transport via spin-induced subgap states in superconductor/quantum dot/normal metal cotunnel junctions, Phys. Rev. B 82, 245108 (2010).
- [42] Y. Yamada, Y. Tanaka, and N. Kawakami, Interplay of Kondo and superconducting correlations in the nonequilibrium Andreev transport through a quantum dot, Phys. Rev. B 84, 075484 (2011).
- [43] J. Barański and T. Domański, In-gap states of a quantum dot coupled between a normal and a superconducting lead, J. Phys.: Condens. Matter 25, 435305 (2013).
- [44] M. Zapalska and T. Domanski, Kondo impurity between superconducting and metallic reservoir: The flow equation approach, arXiv:1402.1291.

- [45] K. G. Wilson, The renormalization group: Critical phenomena and the Kondo problem, Rev. Mod. Phys. 47, 773 (1975).
- [46] H. R. Krishna-murthy, J. W. Wilkins, and K. G. Wilson, Renormalization-group approach to the Anderson model of dilute magnetic alloys. I. Static properties for the symmetric case, Phys. Rev. B 21, 1003 (1980); Renormalization-group approach to the Anderson model of dilute magnetic alloys. II. Static properties for the asymmetric case, *ibid.* 21, 1044 (1980).
- [47] W. Hofstetter, Generalized numerical renormalization group for dynamical quantities, Phys. Rev. Lett. 85, 1508 (2000).
- [48] R. Bulla, T. A. Costi, and T. Pruschke, Numerical renormalization group method for quantum impurity systems, Rev. Mod. Phys. 80, 395 (2008).
- [49] Y. Tanaka, N. Kawakami, and A. Oguri, Numerical renormalization group approach to a quantum dot coupled to normal and superconducting leads, J. Phys. Soc. Jpn. 76, 074701 (2007).
- [50] A. Oguri, Y. Tanaka, and J. Bauer, Interplay between Kondo and Andreev-Josephson effects in a quantum dot coupled to one normal and two superconducting leads, Phys. Rev. B 87, 075432 (2013).

- [51] Y. Meir and N. S. Wingreen, Spin-orbit scattering and the Kondo effect, Phys. Rev. B 50, 4947 (1994).
- [52] R. Žitko, Quantum impurity on the surface of a topological insulator, Phys. Rev. B 81, 241414(R) (2010).
- [53] J. Malecki, The two dimensional Kondo model with Rashba spin-orbit coupling, J. Stat. Phys. 129, 741 (2007).
- [54] R. Žitko and J. Bonča, Kondo effect in the presence of Rashba spin-orbit interaction, Phys. Rev. B 84, 193411 (2011).
- [55] A. Weichselbaum and Jan von Delft, Sum-rule conserving spectral functions from the numerical renormalization group, Phys. Rev. Lett. 99, 076402 (2007).
- [56] J. R. Schrieffer and P. A. Wolff, Relation between the Anderson and Kondo Hamiltonians, Phys. Rev. 149, 491 (1966).
- [57] N. N. Bogoliubov, On a new method in the theory of superconductivity, Nuovo Cimento 7, 794 (1958).
- [58] N. N. Bogoliubov, A new method in the theory of superconductivity. I, Sov. Phys. JETP 7, 41 (1958).
- [59] J. G. Valatin, Comments on the theory of superconductivity, Nuovo Cimento 7, 843 (1958).
- [60] M. M. Salomaa, Schrieffer-wolff transformation for the Anderson Hamiltonian in a superconductor, Phys. Rev. B 37, 9312 (1988).