REVIEW



Spatial information from the odour environment in mammalian olfaction

Alina Cristina Marin^{1,2} · Andreas T Schaefer^{1,2} · Tobias Ackels^{1,2}

Received: 9 October 2020 / Accepted: 10 December 2020 / Published online: 30 January 2021 © The Author(s) 2021

Abstract

The sense of smell is an essential modality for many species, in particular nocturnal and crepuscular mammals, to gather information about their environment. Olfactory cues provide information over a large range of distances, allowing behaviours ranging from simple detection and recognition of objects, to tracking trails and navigating using odour plumes from afar. In this review, we discuss the features of the natural olfactory environment and provide a brief overview of how odour information can be sampled and might be represented and processed by the mammalian olfactory system. Finally, we discuss recent behavioural approaches that address how mammals extract spatial information from the environment in three different contexts: odour trail tracking, odour plume tracking and, more general, olfactory-guided navigation. Recent technological developments have seen the spatiotemporal aspect of mammalian olfaction gain significant attention, and we discuss both the promising aspects of rapidly developing paradigms and stimulus control technologies as well as their limitations. We conclude that, while still in its beginnings, research on the odour environment offers an entry point into understanding the mechanisms how mammals extract information about space.

Keywords Spatial information · Odour · Mammalian olfaction · Odour plumes

Introduction

Every organism regardless of biological complexity is constantly exposed to a plethora of different sensory stimuli that they need to parse to obtain information about the nature and location of predator, prey, mates and themselves. For nocturnal and crepuscular animals, such as common laboratory species like rats and mice, the sense of smell is particularly a crucial sense for gaining insight into the external world. When visual cues are limited or even absent, olfactory cues are especially useful, as they provide information over a large range of distances, allowing behaviours from the simple detection and recognition of objects, to tracking and navigating using distant odour plumes. In this review,

- ✓ Andreas T Schaefer andreas.schaefer@crick.ac.uk
- ☐ Tobias Ackels tobias.ackels@crick.ac.uk
- Sensory Circuits and Neurotechnology Laboratory, The Francis Crick Institute, London, UK
- Department of Neuroscience, Physiology & Pharmacology, University College London, London, UK

we will discuss recent work into the central questions of which spatial information animals can extract from the olfactory environment and highlight progress made both in terms of understanding the physics of the olfactory scenery, behavioural experimental approaches and initial work on neural mechanisms underlying these behaviours. We will focus on mammals, in particular mice and rats, whilst only touching upon the rich work performed in invertebrates, where research into olfactory-driven navigation is significantly more advanced, as outlined in a number of excellent reviews (Baker et al. 2018; Cardé and Willis 2008; Vickers 2000).

In the following sections, we will first outline the features of a natural olfactory environment and the type of information present in odour plumes. We will then provide a brief overview of how this information is sampled and might be extracted by the mammalian olfactory system. Finally, we will describe recent developments of different behavioural paradigms aimed to address how mammals extract spatial information from the environment in three specific settings, odour trail tracking, odour plume tracking and, more general, olfactory-guided navigation. While this field is still in its infancy, both experimental paradigms and stimulus control technologies are rapidly developing. This points



towards a bright future where experiments investigating how the olfactory environment can inform mammals about space might provide a gateway into a general mechanistic understanding of how the mammalian nervous system extracts spatial information.

Physical features of the olfactory environment

The olfactory world comprises an enormous variety of odours that rarely occur in isolation. Rather, it is made up of complex olfactory mixtures which vary in composition and concentration of their constituent odour molecules (Mori et al. 1999). This potentially provides a rich picture of the environment that can be harnessed over a large range of animal behaviours, from detecting food sources to complex navigation strategies required to find mates or avoid predators.

Importantly, natural odorants are not stationary but are often transported as plumes by complex air movements generated by environmental conditions (Fig. 1a). The turbulent nature of this airflow disturbs any gradients that might form through diffusion and structures the plume in isolated patches of varying concentrations, creating an odour

signal that is dynamic in both space and time (Celani et al. 2014; Moore and Crimaldi 2004; Murlis et al. 1992; Mylne and Mason 1991; Shraiman and Siggia 2000). Thus, fluid dynamic conditions play a major role in shaping the spatiotemporal structure of the odour plume and olfactory signals in general. Such spatiotemporal structures of odour plumes have been described in detail for aquatic and air environments, often in the context of studying olfactory navigation in crustaceans or insects (Celani et al. 2014; Justus et al. 2002; Moore and Crimaldi 2004; Murlis 1997; Murlis and Jones 1981; Mylne and Mason 1991). The spatiotemporal structure of odour plumes can be recorded from single locations downstream of an odour source using photoionisation detectors (Justus et al. 2002), proton transfer reaction mass spectrometry (Riffell et al. 2014) or electroantennography (Arn et al. 1975; Schneider 1957). While technically more challenging and with some trade-off in temporal resolution, planar laser-induced fluorescence allows the simultaneous measurement of a large number of spatial locations (Connor et al. 2018; Crimaldi and Koseff 2001). Turbulent plumes have been recorded over longer ranges and in different outdoor environments by employing gas tracers (Mylne and Mason 1991), pheromone plumes (Murlis et al. 2000) and flower scents (Riffell et al. 2014). Laboratory studies have

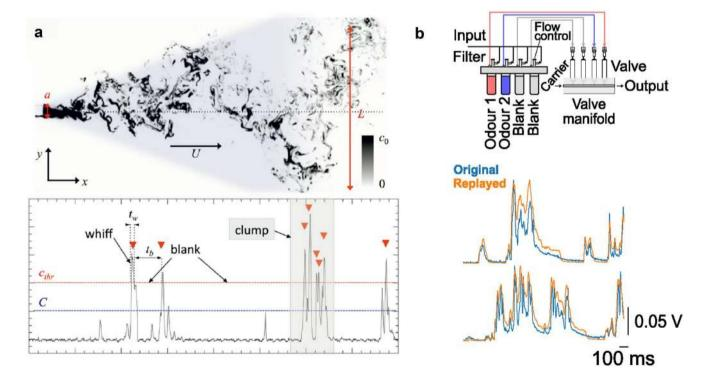


Fig. 1 Structure and reproduction of complex odour plumes. **a** *Top*: Two-dimensional section of a turbulent odour plume highlighting its chaotic distribution in water. *Bottom*: Recording of the odour concentration fluctuation over time at a given point in space (from Celani et al. 2014). **b** *Top*: Schematic of a multi-channel high band-

width odour delivery device (adapted from Erskine et al. 2019). *Bottom*: Two example plume structures as recorded with a photoionization detector (PID) (blue) and replayed with the multi-channel high bandwidth odour delivery device (orange; Marin, Ackels, Dasgupta, Warner, Schaefer, unpublished results)



been carried over shorter distances inside tightly controlled wind tunnels (Justus et al. 2002; Vickers et al. 2001; Victor et al. 2019), and computational fluid dynamics simulations can be employed alongside such recordings to investigate information encoded in odour plumes (Boie et al. 2018).

How do animals deal with the complexity of the olfactory environment? Do they adopt more complex strategies to solve behavioural challenges, and if so, which? Extensive research in insects and crustaceans shows that animals are not only capable of navigating in turbulent odour plumes, but they might also use the turbulent aspect of odour plumes to perform odour source localisation. Some animals are thought to use the fluctuations in odour plumes as navigation cues (Keller and Weissburg 2004; Koehl 2001; Mafra-Neto and Cardé 1994), while others use odour-gated anemotaxis, a strategy that combines odour detection with multisensory integration of information about the environment, with the resulting behaviour of upwind movement in the presence of an odour, and casting in the absence of the odour (Kennedy and Marsh 1974; Murlis et al. 1992).

Much less is known in mammals compared with invertebrates. In addition to the complexity of the environment discussed above, a challenge faced by mammalian research is that of access to the stimulus: In insects, olfactory sensory neurons on antenna and maxillary palp are accessible and directly exposed to the odour stimulus, and electroantennogram recordings can provide an estimate of the temporal profile of the odour stimuli reaching the animal (Arn et al. 1975; Schneider 1957). In mammals, odours are sampled with active sniffing, and thereby are sucked through the turbinates of the nasal cavity and need to pass a mucus layer before they reach the olfactory receptor neurons that are experimentally poorly accessible, buried deep in the nasal cavity. Measuring the dynamics of an odour plume at the naris with, e.g., sucking air into a fast photoionization detector (PID), will inevitably substantially perturb the odour stimulus itself. We will discuss in "Sampling of odour information" how sampling behaviours gate olfactory sensory perception and are modulated by both stimulus and context features. Understanding the link between stimulus features, sampling behaviours and navigation is an active field of research (Findley et al. 2020; Jordan et al. 2018a, 2018b). Due to the difficulties in measuring the exact spatiotemporal profile of a turbulent odour plume as it is sampled by an animal, a more recent strategy to investigate the link between complex stimuli and an animal's response is to employ high-speed odour delivery devices (Fig. 1b) that can deliver temporally complex odour stimuli, including reproduced odour plume structures (Erskine et al. 2019; Raiser et al. 2017).

As airflow turbulence is a result of the environment in which it is created, it has been suggested that the spatiotemporal structure of the plume contains information about the location, distance and composition of odour sources: The temporal structure imposed on odour concentration dynamics by turbulent air flow can aid in performing source separation by identifying chemicals emerging from the same source by their correlated concentration fluctuations (Erskine et al. 2019; Hopfield 1991). Furthermore, as a plume widens in space as it travels, the statistics of concentration fluctuations will also change with increasing distance to the source (Moore and Atema 1991; Murlis et al. 1992, 2000; Vickers et al. 2001; Weissburg et al. 2002). Moreover, several features have been identified to vary reliably with distance to the source, such as height and onset slope of a peak (Moore and Atema 1991), intermittency (Riffell et al. 2014) and average bout count (Schmuker et al. 2016). In these settings, odour molecules are transported across distances of centimetres or even metres, leaving convection rather than diffusion as the dominant force of transport at these length scales. Insects and crustaceans, in particular, have been observed to follow chemical plumes to sources that routinely are tens to hundreds, and even thousands, of body lengths away (Moore and Crimaldi 2004; Weissburg et al. 2002).

Sampling of odour information

The continuous gathering of information about the olfactory environment is often crucial for animal survival. Odour sampling behaviour is thus the prerequisite for an animal to reliably and quickly assess its ever-changing olfactory surroundings. Across modalities, sensory information is transformed into neural activity in both temporal and spatial dimensions (Panzeri et al. 2017; Smith 2008). In mammalian olfaction, active sampling of the environment has long been known to shape how odours are represented and processed in the brain (Adrian 1942, 1950; Cang and Isaacson 2003; Cury and Uchida 2010; Macrides and Chorover 1972; Margrie and Schaefer 2003; Shusterman et al. 2011). Active sampling presents an essential asset to selectively regulate stimulus intensity and dynamics to ultimately optimise sensory processing (Wachowiak 2011). The invertebrate olfactory system is continuously exposed to air or water as the external medium. Considered as the functional equivalent of vertebrate sniffing (Atema 1985; Schmitt and Ache 1979), active odour sampling behaviour manifests itself for example as wing beating (Chapman et al. 2018) or antennae flicking (Devine and Atema 1982; Reeder and Ache 1980) imposing additional intermittency on the olfactory stimulus, and thus helping to gain more information about the odour location (Huston et al. 2015).

In terrestrial vertebrates, olfaction depends on the rhythmic inhalation of air into the nasal cavity. These discrete sampling events enable an animal to extract sensory information quickly and reliably, a prerequisite for



exploring and assessing the environment. While humans even in active olfactory tasks such as trail following sniff slowly at frequencies < 1 Hz (Porter et al. 2007), sniffing behaviour in rodents covers a wide frequency range of 2-12 Hz (Welker 1964) strongly depending on both stimulus and contextual features such as odour novelty (Esquivelzeta Rabell et al. 2017; Verhagen et al. 2007) and attentiveness of the animal (Jordan et al. 2018a, b; Kepecs et al. 2006; Wachowiak 2011; Wesson et al. 2008; Youngentob et al. 1987). Importantly, active sampling and changes in sniff rate profoundly impact on odour representation in the brain (Jordan et al. 2018a, b; Jordan, Kollo, et al. 2018; Parabucki et al. 2019; Verhagen et al. 2007; Wachowiak 2011), possibly optimising odour representation for the task at hand. While individual sniffs are often viewed as the key 'unit of information' for mammalian olfaction, there is increasing evidence that a single sniff does not just provide a discrete olfactory snapshot but rather builds a larger picture: Mice can learn to discriminate between light-evoked inputs at the sub-sniff level when the early olfactory system gets stimulated with optogenetics at only 10–20 ms apart (Smear et al. 2011, 2013).

How does odour sampling relate to the bilateral anatomy of the olfactory system? At first, the flow of information is clearly lateralised as both hemispheres do not have any cross-connection until the anterior olfactory nucleus (Bennett 1968; Brunjes et al. 2005). When inhaling air through both nostrils, vertebrates can compare inter-naris odour information (stereo olfaction; Esquivelzeta Rabell et al. 2017; Rajan et al. 2006). In most mammalian species, the nostrils are located relatively close together, which seems at first glance unfavourable in regard to comparing odour information across nostrils (Moulton 1967). However, constant head movements in highly motile species could compensate for the small spacing between nostrils. Rats take independent, bilateral samples of the odour environment when presented with complex odour plumes. This might generate different concentration fluctuation patterns across both nostrils despite their close proximity (Wilson and Sullivan 1999). Experiments in multiple species have shown that the ability to reliably localise odour sources in many cases depends on bilateral odour sampling. Von Bekesy provided strong evidence for directional smelling in humans (Bekesy 1964). Congruently, when occluding one nostril performance to locate the direction of an odour source is drastically reduced (Welge-Lüssen et al. 2014), and even the detection of systematic subtle manipulations in odour concentration is subject to stereo olfaction in humans (Wu et al. 2020). In a functional brain imaging study, unilaterally delivered odours induced nostrilspecific neural activity in the primary olfactory cortex that was predictive of behavioural localisation accuracy (Porter et al. 2005). In line with these human studies, naris occlusion reduced odour trail–tracking ability in rats (Khan et al. 2012) and mice (Jones and Urban 2018) and impaired odour direction sensitivity in moles (Catania 2013). Thus, bilateral odour comparison might contribute information about the odour plume source, reminiscent of sound localisation through the detection of interaural time and level differences (Recanzone and Sutter 2011).

Undeniably, sampling odour information is the precondition for any odour-driven behaviour, profoundly modulating odour representation and perception. There is initial evidence that sampling strategies including those involving both nares are particularly important for extracting information about space. For the remainder of this review, we will discuss some recent developments on how to tackle such 'spatial behaviours'.

Odour-driven spatial behaviours in mammals

Despite the recognised importance of olfactory cues in rodent spatial orientation, how the olfactory environment is sampled and whether spatiotemporal features of odour plumes are used by animals on a behavioural and neural level remain a largely understudied topic. Some evidence exists from visual navigation studies that also included olfactory stimuli (Lavenex and Schenk 1995, 1997, 1998; Maaswinkel and Whishaw 1999). A more recent focus on tracking and source localisation behaviours is starting to shed a light on the mechanisms involved from an olfactory sampling and processing perspective. Animals trained to navigate to an odour source will use a multitude of strategies to solve this one question, adopting different strategies and flexibly switching between them based on task, environment, learning level and other behavioural parameters. New techniques are being harnessed to link the sampling behaviours of the animal, captured using videotracking and respiration measurements, to the olfactory information available in the environment, measured using odour sensors (Findley et al. 2020; Liu et al. 2020). However, it remains unknown what information animals can extract from more complex olfactory stimuli such as odour plumes, and how they use this information to aid navigation in complex environments. This gap in research can partly be attributed to experimental constraints in terms of stimulus control, as well as an incomplete, everevolving understanding of complex, turbulent olfactory environments.

Below, we will summarise such tracking, source localisation and general olfaction-guided navigation experiments and explore what these experiments tell us about the role of odour information in questions about space.



Odour trail tracking

As an example of odour tracking is following a scent trail on the ground (surface-borne cues), formed when odour molecules are deposited on a surface (Fig. 2a). The use of such odour trails by mammals has long been described in field observations. Rodents such as wood mice show a preference to follow trails they had previously laid during exploration (Jamon 1994), and the scent marking of paths, for example with urine, is a common behaviour employed by animals (Arakawa et al. 2008) that has been proposed to allow them to orient themselves within their home range (Benhamou 1989).

In the laboratory, a trail following task would involve moving along the trail and keeping contact with it, until the source is reached. The trail could be drawn on a surface in an open field (Jones and Urban 2018; Porter et al. 2007; Wallace et al. 2002) or on paper spooled through a treadmill (Khan et al. 2012; Mathis et al. 2018). These experiments showed that rats (Khan et al. 2012; Wallace et al. 2002), mice (Jones and Urban 2018) and even humans (Porter et al. 2007) are able to perform this task

and accurately track the odour trail. Moreover, rats can use animal-generated odour trails to reach a rewarded location from different starting points in an open-field arena, in the absence of visual cues (Lavenex and Schenk 1998), or even to solve a water-escape "working memory" task (Means et al. 1992). As the task is primarily about following a trail as an animal moves along it, an animal could solve the task using the concentration gradient formed around the trail. Such a strategy would involve inter-naris comparisons (stereo olfaction) and inter-sniff comparisons, combined with scanning movements across the path, similar to casting movements in insects. This is indeed the case: animals scan their nose across the trail, widening the scan path when the nose diverges from the trail. The tracking animals structure their behaviour to increase sniff rate while scanning, using comparisons between consecutive sniffs to follow the trail and inter-naris comparisons to increase their accuracy (Jones and Urban 2018; Khan et al. 2012; Porter et al. 2007). Tracking performance also improves with training, as human subjects show decreased deviation from the track and increased tracking velocity over multiple days of training (Porter et al. 2007).

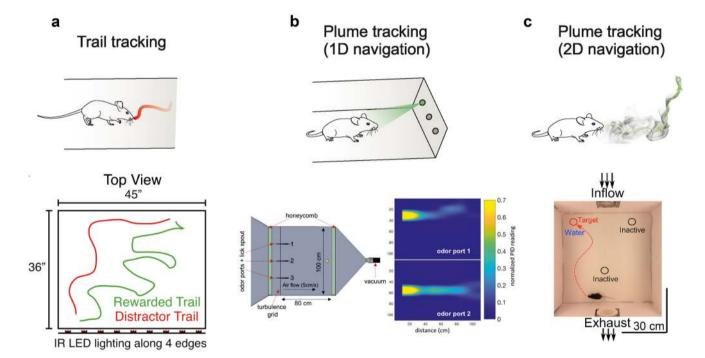


Fig. 2 Illustration of experimental setups to study different aspects of odour-driven behaviour. **a** *Top*: Schematic of odour trail tracking behaviour. *Bottom*: Schematic of an arena to record mouse odour trail tracking behaviour by high-resolution video through a transparent floor. The mouse is placed at one end of the trail and tasked to track it along its length (from Jones and Urban 2018). **b** *Top*: Schematic of one-dimensional plume tracking behaviour. *Bottom left*: Schematic of a behavioural chamber with non-turbulent chaotic airflow characteristics to record one-dimensional odour plume tracking behaviour.

The animal is rewarded after successfully navigating towards the port releasing odour. *Bottom right*: Time averaged and normalised PID recordings of odour from port 1 and 2 across the flow chamber (from Gumaste et al. 2020). c *Top*: Schematic of two-dimensional odour plume tracking behaviour. *Bottom*: Diagram of an arena to study two-dimensional olfactory-guided plume tracking behaviour under turbulent airflow conditions. The animal receives a water reward after successful navigation to the activated odour source (adapted from Gire et al. 2016)

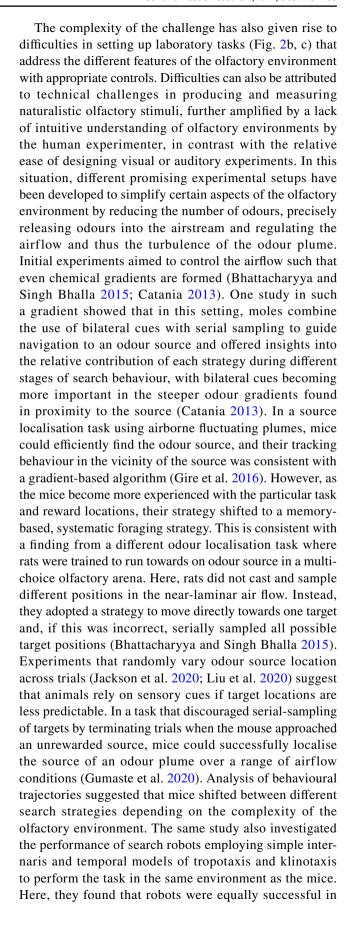


In addition to following a trail to the source, an animal in the wild would also have to determine the direction of the trail, providing an added layer of complexity. The ability to detect the direction of a trail is crucial for animals looking for prey, and also for tracking dogs. Trained tracking dogs employ a 3-stage process to locate the source of an odour track, involving a searching phase, a deciding phase and a tracking phase (Thesen et al. 1993). The decision has been suggested to be based on concentration comparisons between a small number of adjacent (consecutive) footprints (Hepper and Wells 2005; Steen and Wilsson 1990). Interestingly, a recent study in dogs has found that environmental changes such as humidity and air temperature influence the animal's sampling behaviour. The dogs moved more slowly and sampled odours closer to the ground under hot and dry conditions, while lower temperatures and higher humidity allowed for more rapid movement while sampling air-borne odours (Jinn et al. 2020). While behaviour and psychophysics along trail tracking in mammals has thus seen encouraging advances over the last years, dissection of neural representation of odour trails and the neural mechanisms behind trail following are only just about to become the target of investigation.

Trail tracking can be particularly useful for animals to track themselves and other animals, and thus to build more complex representations of space. But, an olfactory trail is only a small subset of the olfactory stimuli an animal is faced with in its natural habitat and might need to locate. Animals, for example, may want to orientate themselves relative to distant odour sources, avoid distant predators (without having to follow their trails) or simply search for stationary, often buried objects such as food (Howard et al. 1968), which have not left a trail. In this latter case, while also 'tracking' an odour stimulus, they would have to track an odour *plume* to its source to locate this type of object.

Odour plume tracking

As discussed in the previous sections, airborne olfactory cues are more complex than surface-borne odour trails on multiple counts: (1) the concentration gradients between the inside and the outside of the plume/trail are steeper in odour trails, (2) the concentration gradient along the length of the trail is uniform, whereas for a plume, it fluctuates dramatically at high frequencies and (3) a trail is fixed in space while an odour plume is dynamic, changing shape and position depending on airflow turbulence. Localising the source of an odour plume is thus a different and possibly more complex challenge for the olfactory system. Tracking such airborne plumes, however, is a frequently observed behaviour in many species, including mammals such as dogs (Jinn et al. 2020; Hepper and Wells 2005; Jacobs 2012); it is less well studied in natural ethological behaviours for rodents (Howard et al. 1968; Jacobs 2012).





locating odour sources in environments with low plume complexity. Their performance, however, dropped relative to experimental mice when the complexity of the olfactory environment was increased. Olfactory search robots have numerous applications in localising odour sources in challenging environments or in automation, and their development is an active field of research (Chen and Huang, 2019).

Overall, there are only a few studies to date to have investigated how mammals use olfaction to locate odour sources, and the overarching theme is that mammals employ a range of strategies to perform this task even with increasing complexity in the environment (Bhattacharyya and Singh Bhalla 2015; Catania 2013; Findley et al. 2020; Gire et al. 2016; Gumaste et al. 2020; Jackson et al. 2020; Liu et al. 2020). In turn, investigations into the neural representations and mechanisms of extracting this spatial information are only beginning, possibly aided by the development of effective virtual reality setups (Baker et al. 2018; Fischler et al. 2019; Mathis et al. 2018; Radvansky and Dombeck 2018).

Interestingly, animal behaviour changes systematically with distance to the source, as measured by speed and orientation towards the source (Liu et al. 2020). Findley et al. trained mice to navigate to an odour source in a known environment with a small number of possible targets (Findley et al 2020). Using machine-learning methods to parse behavioural trajectories suggested that navigation motifs fell into two classes consistent with investigation and approach states. Moreover, while sniffing and head movements were tightly synchronised, stereo olfaction was not required for successful navigation (Findley et al. 2020). Consistent with a sensory-informed straight-to-source run, mice can and often do make a decision early in their run (Findley et al. 2020; Gire et al. 2016; Gumaste et al. 2020).

The fact that animals can make these decisions further away from the source suggests that they have built associations between the olfactory stimulus and the rewarded locations, so olfactory cues are integrated into the cognitive spatial map animals use to navigate. This would also allow for more complex behaviours than source localisation to be informed by olfactory cues, which is very likely in animals relying on olfaction for many of their behaviours.

Olfactory-guided navigation

One key limitation of animal studies is the reliance on appropriate task design for the question asked. This is particularly challenging in complex environments with few predictions of how an animal might behave, as the task employed needs to guide the animal to perform the targeted behaviour, and prevent alternative strategies being exploited, unless they are part of the question. Task design was one challenge

behind studies of plume-tracking navigation, due to animals primarily choosing the fastest strategy to get the rewardwhich in laboratory environments with limited complexity is not necessarily following odour concentration gradients or plumes (Bhattacharyya and Singh Bhalla 2015; Gire et al. 2016). Moreover, the type of strategy and sensory information used by the animal may depend on the type of environment it lives in and in which it performs such searches, as well as environmental conditions at the time of the search (Jinn et al. 2020). With this in mind, one has to consider that experiments performed in a simplified laboratory arena are a great tool to study what an animal can do and chooses to do when faced with a particular task and environment, but also need to be interpreted as simplified versions of a natural environment (Fig. 2c). Great progress has been made in designing tasks closer to the natural ethology: using plumes and turbulent airflow (Findley et al. 2020; Gire et al. 2016; Gumaste et al. 2020; Liu et al., 2020), probing mice with temporally complex stimuli and reproduced odour plumes (Erskine et al. 2019; Fig. 1b), olfactory virtual reality setups (Baker et al. 2018; Fischler et al. 2019; Radvansky and Dombeck 2018), potential for plume-following from a head-mounted odour sensor (Tarig et al. 2019) and wireless devices that could allow for more flexible navigation paradigms. However, we are yet to move beyond the fundamental constraints of using a source localisation task, which is a significant limiting factor in assessing what spatial information animals are able to get from odour plumes.

Experiments in humans could help with this constraint, as one can ask more direct and abstract questions. One such study found that human participants are able to define a location in space and return to that location using odours alone (Jacobs et al. 2015). This result indeed suggests the use of spatial memory to create odour-informed maps of the environment. These maps could be based on the formation of odour "neighbourhoods" anchored to locations in space, demarcated by odour mixing ratios and concentration gradients (Jacobs 2012). In another study, participants were shown to be able to mentally navigate a two-dimensional olfactory space, similar to that described by Jacobs (2012), and this navigation was associated with hexagonal grid-like neural representations in prefrontal and entorhinal cortices (Bao et al. 2019).

Another line of evidence supporting a role of olfactory cues in building a cognitive map of space comes from studies primarily investigating visual navigation, where often underappreciated odour cues such as the scent marks produced by the animal have been suggested to play a role in building spatial representations (Lebedev et al. 2018; Lebedev and Ossadtchi 2018). Consistent with a more central role of the olfactory system in navigation (Jacobs 2012), olfactory bulbectomy in rats severely impairs navigation in rats, even when visual cues are available (van Rijzingen et al. 1995). The importance of odour cues has also been noted in studies on hippocampal representations of space. Place cells established



in blind rats are similar to those in sighted rats (Save et al. 1998), and olfaction is a prime candidate for providing the necessary spatial information from distant cues. The presence of odour cues has been shown to have a profound impact on place field formation and stability (Anderson and Jeffery 2003; Muzzio et al. 2009; Save et al. 2000), and also on the preferred direction of head direction cells (Goodridge et al. 1998). A more recent study showed that rats navigating an environment signposted by olfactory cues, in the absence of visual cues, display stable hippocampal place fields that rotate when the odour locations are rotated and remap when odour locations are shuffled (Zhang and Manahan-Vaughan 2015). Recent developments in odour delivery technology have allowed for the construction of olfactory virtual reality setups where mice on a treadmill can be trained to, for example, run between two odour-defined areas, guided only by experimenter-controlled smooth or noisy odour gradients (Baker et al. 2018; Fischler et al. 2019; Radvansky and Dombeck 2018). This behaviour also engages hippocampal "place cells" similar to those reported for visual virtual environments. Spatially selective neurons have also been reported in the piriform cortex of rats performing an odour-cued spatial navigation task, suggesting this area of the brain to be involved in supporting navigational behaviour by associating spatial and olfactory information (Poo et al. 2020).

Rodents commonly used in laboratory studies are crepuscular or nocturnal animals and as such presumably heavily reliant on non-visual cues for navigation. Despite that, the involvement of olfaction in navigation tasks has often been described as a sidenote to the visually guided navigation intended in the studies. The aim often is to improve future research by highlighting the need of controls for unintended olfactory stimuli in order to stop animals exploiting odours generated by themselves or conspecifics to complete the navigation task (Means et al. 1992). Indeed, one trail-following study described earlier was performed in this context (Wallace et al. 2002). With the navigation field moving towards virtual reality setups that eliminate the relevance of olfactory cues (Harvey et al. 2009), the need arises for research that specifically addresses olfactory navigation. Conventional navigation tasks using olfactory cues will benefit from employing new technologies in arena design (Findley et al. 2020; Jackson et al. 2020; Liu et al. 2020), videotracking (Mathis et al. 2018; Wiltschko et al. 2015), respiration measurements (Reisert et al. 2020) and odour data obtained from head-mounted sensors (Tariq et al. 2019) and two-dimensional plume measurements (Connor et al. 2018; Crimaldi and Koseff 2001). This research would further be enriched by olfactorybased virtual reality systems (Radvansky and Dombeck 2018) that can reproduce the richness of turbulent odour environments and also allow for subtle manipulations of the stimuli. This type of system would be ideal for investigations into olfactory space maps that would parallel the visual navigation field. In fact, as the olfactory bulb projects directly to the hippocampal

formation, olfaction might provide a promising entry point to dissect the mechanism of how sensory information is employed to shape neural representation of space. Before this can be done, however, we need to further advance our understanding of odour plume dynamics in relation to the spatial environment and employ this knowledge in novel behavioural paradigms including the aforementioned virtual reality ones to expand our description of strategies of olfactory-guided navigation. Combining these with detailed stimulus control, measurements of active sampling, and neurophysiological recordings will pave the way for exploring the neural mechanisms underlying odourguided navigation.

Conclusion

The sense of smell provides key information about the environment, especially for crepuscular and nocturnal animals such as mice or rats. Having been understudied for a long time, in recent years, the spatiotemporal aspect of mammalian olfaction has gained significant attention, and considerable progress has been made in understanding the physics of the olfactory scenery, odour-driven behavioural essays, as well as uncovering the first puzzle pieces of underlying neural mechanisms. The need remains for improved and focused behavioural task design, as well as tight control of complex odour stimuli in order to do justice to the richness of spatiotemporal plumes. The compact organisation of the mammalian olfactory system will then allow using spatial information in odours to serve as an entry point to understanding how space is represented in the mammalian brain.

Funding This work was supported by the Francis Crick Institute which receives its core funding from Cancer Research UK (FC001153), the UK Medical Research Council (FC001153), and the Wellcome Trust (FC001153); a Wellcome Trust Investigator (110174/Z/15/Z) grant and the NeuroNex program "From Odor to Action" to A.T.S., a BIF doctoral fellowship to A.C.M., and a DFG postdoctoral fellowship to T.A.

Compliance with ethical standards

Conflict of interest The authors declare that there is no conflict of interest

Open Access This article is licensed under a Creative Commons Attribution 4.0 International License, which permits use, sharing, adaptation, distribution and reproduction in any medium or format, as long as you give appropriate credit to the original author(s) and the source, provide a link to the Creative Commons licence, and indicate if changes were made. The images or other third party material in this article are included in the article's Creative Commons licence, unless indicated otherwise in a credit line to the material. If material is not included in the article's Creative Commons licence and your intended use is not permitted by statutory regulation or exceeds the permitted use, you will need to obtain permission directly from the copyright holder. To view a copy of this licence, visit http://creativecommons.org/licenses/by/4.0/.



References

- Adrian ED (1942) Olfactory reactions in the brain of the hedgehog. J Physiol 100(4):459–473. https://doi.org/10.1113/jphysiol.1942. sp003955
- Adrian ED (1950) The electrical activity of the mammalian olfactory bulb. Electroencephalogr Clin Neurophysiol 2(1–4):377–388
- Anderson MI, Jeffery KJ (2003) Heterogeneous modulation of place cell firing by changes in context. J Neurosci 23(26):8827–8835. https://doi.org/10.1523/jneurosci.23-26-08827.2003
- Arakawa H, Arakawa K, Blanchard DC, Blanchard RJ (2008) A new test paradigm for social recognition evidenced by urinary scent marking behavior in C57BL/6J mice. Behav Brain Res 190(1):97–104. https://doi.org/10.1016/j.bbr.2008.02.009
- Arn H, Städler E, Rauscher S (1975) The electroantennographic detector - a selective and sensitive tool in the gas chromatographic analysis of insect pheromones. Zeitschrift Fur Naturforschung -Section C J Biosci 30(11–12):722–725. https://doi.org/10.1515/ znc-1975-11-1204
- Atema J (1985) Chemoreception in the sea: adaptations of chemoreceptors and behaviour to aquatic stimulus conditions. SBEM Biology 39:387-423. http://europepmc.org/abstract/MED/3914723
- Baker KL, Dickinson M, Findley TM, Gire DH, Louis M, Suver MP, Verhagen JV, Nagel KI, Smear MC (2018) Algorithms for olfactory search across species. J Neurosci 38(44):9383–9389. https://doi. org/10.1523/JNEUROSCI.1668-18.2018
- Bao X, Gjorgieva E, Shanahan LK, Howard JD, Kahnt T, Gottfried JA (2019) Grid-like neural representations support olfactory navigation of a two-dimensional odor space. Neuron 102(5):1066-1075.e5. https://doi.org/10.1016/j. neuron.2019.03.034
- von Bekesy G (1964) Olfactory analogue to directional hearing. J Appl Physiol 19(3):369–373
- Benhamou S (1989) An olfactory orientation model for mammals' movements in their home ranges. J Theor Biol 139(3):379–388. https://doi.org/10.1016/S0022-5193(89)80216-4
- Bennett MH (1968) The role of the anterior limb of the anterior commissure in olfaction. Physiol Behav 3(4):507–515. https://doi.org/10.1016/0031-9384(68)90003-6
- Bhattacharyya U, Singh Bhalla U (2015) Robust and rapid air borne odor tracking without casting. E Neuro. https://doi.org/10.1523/ENEURO.0102-15.2015
- Boie SD, Connor EG, McHugh M, Nagel KI, Ermentrout GB, Crimaldi JP, Victor JD (2018) Information-theoretic analysis of realistic odor plumes: what cues are useful for determining location? PLoS Comput Biol 14(7):1–19. https://doi.org/10.1371/ journal.pcbi.1006275
- Brunjes PC, Illig KR, Meyer EA (2005) A field guide to the anterior olfactory nucleus (cortex). Brain Res Rev 50(2):305–335. https://doi.org/10.1016/j.brainresrev.2005.08.005
- Cang J, Isaacson JS (2003) In vivo whole-cell recording of odorevoked synaptic transmission in the rat olfactory bulb. J Neurosci 23(10):4108-4116. http://www.ncbi.nlm.nih.gov/pubmed/12764098
- Cardé RT, Willis MA (2008) Navigational strategies used by insects to find distant, wind-borne sources of odor. J Chem Ecol 34(7):854–866. https://doi.org/10.1007/s10886-008-9484-5
- Catania KC (2013) Stereo and serial sniffing guide navigation to an odour source in a mammal. J Nat Commun 4(1):1441.
- Celani A, Villermaux E, Vergassola M (2014) Odor landscapes in turbulent environments. Phys Rev X 4(4):041015. https://doi.org/10.1103/PhysRevX.4.041015
- Chapman PD, Burkland R, Bradley SP, Houot B, Bullman V, Dacks AM, Daly KC (2018) Flight motor networks modulate primary olfactory processing in the moth Manduca sexta. Proc Natl

- Acad Sci USA 115(21):5588–5593. https://doi.org/10.1073/pnas.1722379115
- Chen XX, Huang J (2019) Odor source localization algorithms on mobile robots: a review and future outlook. Robot Auton Syst 112:123–136. https://doi.org/10.1016/j.robot.2018.11.014
- Connor EG, McHugh MK, Crimaldi JP (2018) Quantification of airborne odor plumes using planar laser-induced fluorescence. Exp Fluids 59(9):137. https://doi.org/10.1007/s00348-018-2591-3Query
- Crimaldi JP, Koseff JR (2001) High-resolution measurements of the spatial and temporal scalar structure of a turbulent plume. Exp Fluids 31(1):90–102. https://doi.org/10.1007/s003480000263
- Cury KM, Uchida N (2010) Robust odor coding via inhalation-coupled transient activity in the mammalian olfactory bulb. Neuron 68(3):570–585. https://doi.org/10.1016/j.neuron.2010.09.040
- Devine DV, Atema J (1982) Function of chemoreceptor organs in spatial orientation of the lobster, Homarus americanus: differences and overlap. Biol Bull 163(February):144–153. https://doi.org/10.2307/1541504
- Erskine A, Ackels T, Dasgupta D, Fukunaga I, Schaefer A (2019) Mammalian olfaction is a high temporal bandwidth sense. BioRxiv. https://doi.org/10.1101/570689
- Esquivelzeta Rabell J, Mutlu K, Noutel J, Martin Del Olmo P, Haesler S (2017) Spontaneous rapid odor source localization behavior requires interhemispheric communication. Curr Biol: CB 27(10):1542-1548.e4. https://doi.org/10.1016/j.cub.2017.04.027
- Findley TM, Wyrick DG, Cramer JL, Brown M, Attey R, Yeh D, Monasevitch E, Nouboussi N, Cullen I, Songco J, King JF, Ahmadian Y, Smear MC (2020) Sniff-synchronized, gradientguided olfactory search by freely moving mice. BioRxiv 1–38.
- Fischler W, Joshi N, Devi-Chou V, Kitch L, Schnitzer M, Abbott L, Axel R (2019) Olfactory landmarks and path integration converge to form a cognitive spatial map. BioRxiv. https://doi.org/10.1101/752360
- Gire DH, Kapoor V, Arrighi-allisan A, Seminara A, Murthy VN, Gire DH, Kapoor V, Arrighi-allisan A, Seminara A, Murthy VN (2016) Article mice develop efficient strategies for foraging and navigation using complex natural stimuli Curr Biol 1–13 https://doi.org/10.1016/j.cub.2016.03.040
- Goodridge JP, Dudchenko PA, Worboys KA, Golob EJ, Taube JS (1998) Cue control and head direction cells. Behav Neurosci 112(4):749–761. https://doi.org/10.1037/0735-7044.112.4.749
- Gumaste A, Coronas-Samano G, Hengenius J, Axman R, Connor EG, Baker KL, Ermentrout B, Crimaldi JP, Verhagen JV (2020) A comparison between mouse, in silico, and robot odor plume navigation reveals advantages of mouse odor tracking. E Neuro 7(1). https://doi.org/10.1523/ENEURO.0212-19.2019
- Harvey CD, Collman F, Dombeck DA, Tank DW (2009) Intracellular dynamics of hippocampal place cells during virtual navigation. Nature 461(7266):941–946. https://doi.org/10.1038/nature08499
- Hepper PG, Wells DL (2005) How many footsteps do dogs need to determine the direction of an odour trail? Chem Senses 30(4):291–298. https://doi.org/10.1093/chemse/bji023
- Hopfield JJ (1991) Olfactory computation and object perception. PNAS 88(15):6462–6466. http://www.pubmedcentral.nih.gov/articlerender. fcgi?artid=52105tool=pmcentrezrendertype=abstract
- Howard WE, Marsh RE, Cole RE (1968) Food detection by deer mice using olfactory rather than visual cues. Anim Behav 16(1):13–17. https://doi.org/10.1016/0003-3472(68)90100-0
- Huston SJ, Stopfer M, Aldworth ZN, Huston SJ, Stopfer M, Cassenaer S, Aldworth ZN Laurent G (2015) Neural encoding of odors during active sampling and in turbulent plumes article neural encoding of odors during active sampling and in turbulent plumes Neuron 1–16. https://doi.org/10.1016/j.neuron.2015.09.007
- Jackson BJ, Fatima GL, Oh S, Gire DH (2020) Many paths to the same goal: balancing exploration and exploitation during probabilistic



- route planning. E Neuro 7(3):1–11. https://doi.org/10.1523/ENEURO.0536-19.2020
- Jacobs LF (2012) From chemotaxis to the cognitive map: the function of olfaction. Proceedings of the National Academy of Sciences 109(Supplement_1), 10693–10700. https://doi.org/10.1073/ pnas.1201880109
- Jacobs LF, Arter J, Cook A, Sulloway FJ (2015) Olfactory orientation and navigation in humans. PLoS ONE 10(6):1–13. https://doi. org/10.1371/journal.pone.0129387
- Jamon M (1994) An analysis of trail-following behaviour of wood mice, Apodemus sylvaticus. In Animal Behaviour 47:1127-1134
- Jinn J, Connor E, Jacobs LF (2020) How ambient environment influences olfactory orientation in search and rescue dogs. Chem Senses.
- Jones PW, Urban NN (2018) Mice follow odor trails using stereo olfactory cues and rapid sniff to sniff comparisons BioRxiv 293746 https://doi.org/10.1101/293746
- Jordan R, Fukunaga I, Kollo M, Schaefer AT (2018) Active sampling state dynamically enhances olfactory bulb odor representation. Neuron 98(6):1214–1228. https://doi.org/10.1016/j. neuron.2018.05.016
- Jordan R, Kollo M, Schaefer AT (2018) Sniffing fast: paradoxical effects on odor concentration discrimination at the levels of olfactory bulb output and behavior. Eneuro, 5(5), ENEURO.0148–18.2018. https:// doi.org/10.1523/ENEURO.0148-18.2018
- Justus KA, Murlis J, Jones C, Cardé RT (2002) Measurement of odorplume structure in a wind tunnel using a photoionization detector and a tracer gas. Environ Fluid Mech 2:115–142. https://doi. org/10.1023/A:1016227601019
- Keller TA, Weissburg MJ (2004) Effects of odor flux and pulse rate on chemosensory tracking in turbulent odor plumes by the blue crab. Callinectes sapidus Biol Bull 207(1):44–55. https://doi.org/10.2307/1543627
- Kennedy JS, Marsh D (1974) Pheromone-regulated anemotaxis in flying moths. Science 184(4140):999–1001. https://doi.org/10.1126/science.184.4140.999
- Kepecs A, Uchida N, Mainen ZF (2006) The sniff as a unit of olfactory processing. Chem Senses 31(2):167–179. https://doi.org/10.1093/chemse/bjj016
- Khan AG, Sarangi M, Bhalla US (2012) Rats track odour trails accurately using a multi-layered strategy with near-optimal sampling. Nat Commun 3:703. https://doi.org/10.1038/ncomms1712
- Koehl MAR (2001) Lobster sniffing: antennule design and hydrodynamic filtering of information in an odor plume. Sci 294(5548):1948–1951. https://doi.org/10.1126/science.1063724
- Lavenex P, Schenk F (1995) Influence of local environmental olfactory cues on place learning in rats. Physiol Behav 58(6):1059–1066. https://doi.org/10.1016/0031-9384(95)02002-0
- Lavenex P, Schenk F (1997) Olfactory cues potentiate learning of distant visuospatial information. Neurobiol Learn Mem 68(2):140–153. https://doi.org/10.1006/nlme.1997.3791
- Lavenex P, Schenk F (1998) Olfactory traces and spatial learning in rats. Anim Behav 56(5):1129–1136. https://doi.org/10.1006/anbe.1998.0873
- Lebedev MA, Ossadtchi A (2018) Commentary: spatial olfactory learning contributes to place field formation in the hippocampus. Front Syst Neurosci 12(April):1–5. https://doi.org/10.1093/cercor/bht239
- Lebedev MA, Pimashkin A, Ossadtchi A, Clark BJ (2018) Navigation patterns and scent marking: underappreciated contributors to hippocampal and entorhinal spatial representations? Front Behav Neurosci 12(June):1–8. https://doi.org/10.3389/fnbeh.2018.00098
- Liu A, Papale AE, Hengenius J, Patel K, Ermentrout B, Urban NN (2020) Mouse navigation strategies for odor source localization. Front Neurosci 14(March):1–16. https://doi.org/10.3389/fnins.2020.00218

- Maaswinkel H, Whishaw IQ (1999) Homing with locale, taxon, and dead reckoning strategies by foraging rats: sensory hierarchy in spatial navigation. Behav Brain Res 99(2):143–152. https://doi.org/10.1016/S0166-4328(98)00100-4
- Macrides F, Chorover SL (1972) Olfactory bulb units: activity correlated with inhalation cycles and odor quality. Sci 175(August):84–87. https://doi.org/10.1126/science.175.4017.84
- Mafra-Neto A, Cardé RT (1994) Fine-scale structure of pheromone plumes modulates upwind orientation of flying moths. Nature 369(6476):142–144. https://doi.org/10.1038/369142a0
- Margrie TW, Schaefer AT (2003) Theta oscillation coupled spike latencies yield computational vigour in a mammalian sensory system. J Physiol 546(2):363–374. https://doi.org/10.1113/jphysiol.2002.031245
- Mathis A, Mamidanna P, Cury KM, Abe T, Murthy VN, Mathis MW, Bethge M (2018) DeepLabCut: markerless pose estimation of user-defined body parts with deep learning. Nat Neurosci 21(9):1281–1289. https://doi.org/10.1038/s41593-018-0209-y
- Means LW, Alexander SR, O'Neal MF (1992) Those cheating rats: male and female rats use odor trails in a water-escape "working memory" task. Behav Neural Biol 58(2):144–151. https://doi.org/10.1016/0163-1047(92)90387-J
- Moore PA, Atema J (1991) Spatial information in the three-dimensional fine structure of an aquatic odor plume. Biol Bull 181(3):408–418. https://doi.org/10.2307/1542361
- Moore P, Crimaldi J (2004) Odor landscapes and animal behavior: tracking odor plumes in different physical worlds. J Mar Syst 49(1–4):55–64. https://doi.org/10.1016/j.jmarsys.2003.05.005
- Mori K, Nagao H, Yoshihara Y (1999) The olfactory bulb: coding and processing of odor molecule information. Scie 286(5440):711– 715. https://doi.org/10.1126/science.286.5440.711
- Moulton DG (1967) Olfaction in mammals. Am Zool 7(3)421–429. https://doi.org/10.1093/icb/7.3.421
- Murlis J (1997) Odor plumes and the signal they provide. In M. A. Carde RT (Ed.), Insect Pheromone Research: New Directions (pp. 221–231). Chapman Hall New York
- Murlis J, Elkington JS, Carde RT (1992) Odor plumes and how insects use them. Annu Rev Entomol 37(1):505–532. https://doi.org/10.1146/annurev.ento.37.1.505
- Murlis J, Jones C (1981) Fine-scale structure of odour plumes in relation to insect orientation to distant pheromone and other attractant sources. Physiol Entomol 6(1):71–86. https://doi.org/10.1111/j.1365-3032.1981.tb00262.x
- Murlis J, Willis MA, Cardé RT (2000) Spatial and temporal structures of pheromone plumes in fields and forests. Physiol Entomol 25(3):211–222. https://doi.org/10.1046/j.1365-3032.2000.00176.x
- Muzzio IA, Levita L, Kulkarni J, Monaco J, Kentros C, Stead M, Abbott LF, Kandel ER (2009) Attention enhances the retrieval and stability of visuospatial and olfactory representations in the dorsal hippocampus. PLos Biol 7(6). https://doi.org/10.1371/ journal.pbio.1000140
- Mylne KR, Mason PJ (1991) Concentration fluctuation measurements in a dispersing plume at a range of up to 1000 m. QJR Meteorol Soc 117(497):177–206. https://doi.org/10.1002/qj.49711749709
- Panzeri S, Harvey CD, Piasini E, Latham PE, Fellin T (2017) Cracking the neural code for sensory perception by combining statistics, intervention and behavior. Neuron 93(3):1–30. https://doi.org/10.1111/gcb.13051
- Parabucki A, Bizer A, Morris G, Munoz AE, Bala ADS, Smear M, Shusterman R (2019) Odor concentration change coding in the olfactory bulb. ENeuro, ENEURO.0396–18.2019. https://doi. org/10.1523/ENEURO.0396-18.2019
- Poo C, Agarwal G, Bonacchi N, Mainen Z (2020) Spatial maps in olfactory cortex during olfactory navigation 2011(2865):1–9. https://doi.org/10.1101/2020.02.18.935494



- Porter J, Anand T, Johnson B, Khan RM, Sobel N (2005) Brain mechanisms for extracting spatial information from smell. Neuron 47(4):581–592. https://doi.org/10.1016/j.neuron.2005.06.028
- Porter J, Craven B, Khan RM, Chang SJ, Kang I, Judkewitz B, Volpe J, Settles G, Sobel N (2007) Mechanisms of scent-tracking in humans. Nat Neurosci 10(1):27–29. https://doi.org/10.1038/nn1819
- Radvansky BA, Dombeck DA (2018) An olfactory virtual reality system for mice. Nat Commun 9(1):839. https://doi.org/10.1038/s41467-018-03262-4
- Raiser G, Galizia CG, Szyszka P (2017) A high-bandwidth dualchannel olfactory stimulator for studying temporal sensitivity of olfactory processing. Chem Senses 42(2):141–151. https://doi. org/10.1093/chemse/bjw114
- Rajan R, Clement J, Bhalla U (2006) Rats smell in stereo. Science 311(5761):666–670. https://doi.org/10.1126/science.1122096
- Recanzone GH, Sutter ML (2011) The biological basis of audition. Wiley Interdisciplinary Reviews: Cogn Sci 2(4):408–418. https://doi.org/10.1002/wcs.118
- Reeder PB, Ache BW (1980) Chemotaxis in the Florida spiny lobster. Panulirus argus Animal Behaviour 28(3):831–839. https://doi.org/10.1016/S0003-3472(80)80143-6
- Reisert J, Golden GJ, Dibattista M, Gelperin A (2020) Dynamics of odor sampling strategies in mice. PLoS ONE 15(8):e0237756. https://doi.org/10.1371/journal.pone.0237756
- Riffell JA, Sanders E, Hinterwirth AJ, Abrell L, Shlizerman E, Medina B, Kutz JN (2014) Flower discrimination by pollinators in a dynamic chemical environment. Science 344(6191):1515–1518. https://doi.org/10.1126/science.1251041
- Save E, Cressant A, Thinus-Blanc C, Poucet B (1998) Spatial firing of hippocampal place cells in blind rats. J Neurosci 18(5):1818– 1826. https://doi.org/10.1523/jneurosci.18-05-01818.1998
- Save E, Nerad L, Poucet B (2000) Contribution of multiple sensory information to place field stability in hippocampal place cells. Hippocampus 10(1):64–76. https://doi.org/10.1002/(SICI)1098-1063(2000)10:1<64::AID-HIPO7>3.0.CO;2-Y
- Schmitt BC, Ache BW (1979) Olfaction: responses of a decapod Crustacean are enhanced by flicking. Science 205(4402):204–206. https://doi.org/10.1126/science.205.4402.204
- Schmuker M, Bahr V, Huerta R (2016) Exploiting plume structure to decode gas source distance using metal-oxide gas sensors. Sensors and Actuators B: Chemical 235:636–646. https://doi.org/10.1016/j.snb.2016.05.098
- Schneider D (1957) Electrophysiological investigation on the antennal receptors of the silk moth during chemical and mechanical stimulation. Experientia 13(2):89–91. https://doi.org/10.1007/BF02160110
- Shraiman BI, Siggia ED (2000) Scalar turbulence. Nature 405:639. https://doi.org/10.1038/35015000
- Shusterman R, Smear MC, Koulakov AA, Rinberg D (2011) Precise olfactory responses tile the sniff cycle. Nat Neurosci 14(8):1039–1044. https://doi.org/10.1038/nn.2877
- Smear M, Resulaj A, Zhang J, Bozza T, Rinberg D (2013) Multiple perceptible signals from a single olfactory glomerulus. Nat Neurosci 2013(11):1687–1691. https://doi.org/10.1038/nn.3519
- Smear M, Shusterman R, O'Connor R, Bozza T, Rinberg D (2011) Perception of sniff phase in mouse olfaction. Nature 479(7373):397–400. https://doi.org/10.1038/nature10521
- Smith CUM (2008) General features of sensory systems. In Biology of Sensory Systems (pp. 31–39). John Wiley Sons, Ltd. https://doi.org/10.1002/9780470694374.ch3
- Steen JB, Wilsson E (1990) How do dogs determine the direction of tracks? Acta Physiol Scand 139(4):531–534. https://doi.org/10.1111/j.1748-1716.1990.tb08956.x

- Tariq M, Lewis S, Lowell A, Perkel D, Gire D (2019) Using low-cost alcohol sensors to monitor real-time olfactory information during odor-guided navigation BioRxiv 665703 https://doi.org/10.1101/665703
- Thesen A, Steen JB, Døving KB (1993) Behaviour of dogs during olfactory tracking. J Exp Biol 180:247–251
- van Rijzingen IMS, Gispen WH, Spruijt BM (1995) Olfactory bulbectomy temporarily impairs Morris maze performance: An ACTH(4–9) analog accellerates return of function. Physiol Behav 58(1):147–152. https://doi.org/10.1016/0031-9384(95)00032-E
- Verhagen JV, Wesson DW, Netoff TI, White JA, Wachowiak M (2007) Sniffing controls an adaptive filter of sensory input to the olfactory bulb. Nat Neurosci 10(5):631–639. https://doi.org/10.1038/nn1892
- Vickers NJ (2000) Mechanisms of animal navigation in odor plumes. Biol Bull 198(2):203–212. https://doi.org/10.2307/1542524
- Vickers NJ, Christensen TA, Baker TC, Hildebrand JG (2001) Odourplume dynamics influence the brain's olfactory code. Nature 410(March):466–470. https://doi.org/10.1038/35068559
- Victor JD, Boie SD, Connor EG, Crimaldi JP, Ermentrout GB, Nagel KI (2019) Olfactory navigation and the receptor nonlinearity. J Neurosci 39(19):3713–3727. https://doi.org/10.1523/JNEUR OSCI.2512-18.2019
- Wachowiak M (2011) All in a sniff: olfaction as a model for active sensing. Neuron. https://doi.org/10.1016/j.neuron.2011.08.030
- Wallace DG, Gorny B, Whishaw IQ (2002) Rats can track odors, other rats, and themselves: Implications for the study of spatial behavior. Behav Brain Res 131(1–2):185–192. https://doi.org/10.1016/S0166-4328(01)00384-9
- Weissburg MJ, Dusenbery DB, Ishida H, Janata J, Keller T, Roberts PJW, Webster DR (2002) A multidisciplinary study of spatial and temporal scales containing information in turbulent chemical plume tracking. Environ Fluid Mech 2(1–2):65–94. https://doi.org/10.1023/a:1016223500111
- Welge-Lüssen A, Looser GL, Westermann B, Hummel T (2014) Olfactory source localization in the open field using one or both nostrils. Rhinol 52(1):41–47. https://doi.org/10.4193/Rhino13.108
- Welker WI (1964) Analysis of Sniffing of the Albino Rat 1. Behaviour 22(3)223–244. https://doi.org/10.1163/156853964x00030
- Wesson DW, Donahou TN, Johnson MO, Wachowiak M (2008) Sniffing behavior of mice during performance in odor-guided tasks. Chem Senses 33(7):581–596. https://doi.org/10.1093/ chemse/bjn029
- Wilson DA, Sullivan RM (1999) Respiratory airflow pattern at the rat 's snout and an hypothesis regarding its role in olfaction. Physiol Behav 66(1):41–44. https://doi.org/10.1016/S0031-9384(98)00269-8
- Wiltschko AB, Johnson MJ, Iurilli G, Peterson RE, Katon JM, Pashkovski SL, Abraira VE, Adams RP, Datta SR (2015) Mapping sub-second structure in mouse behavior. Neuron 88(6):1121–1135. https://doi.org/10.1016/j.neuron.2015.11.031
- Wu Y, Chen K, Ye Y, Zhang T, Zhou W (2020) Humans navigate with stereo olfaction. Proc Natl Acad Sci USA 117(27):16065–16071. https://doi.org/10.1073/pnas.2004642117
- Youngentob SL, Mozell MM, Sheehe PR, Hornung DE (1987) A quantitative analysis of sniffing strategies in rats performing odor detection tasks. Physiol Behav 41(1):59–69. https://doi.org/10.1016/0031-9384(87)90131-4
- Zhang S, Manahan-Vaughan D (2015) Spatial olfactory learning contributes to place field formation in the hippocampus. Cereb Cortex 25(2):423–432. https://doi.org/10.1093/cercor/bht239

Publisher's Note Springer Nature remains neutral with regard to jurisdictional claims in published maps and institutional affiliations.

