Istraživanja i projektovanja za privredu

ISSN 1451-4117 DOI:10.5937/jaes0-41001 www.engineeringscience.rs



Journal of Applied Engineering Science Vol. 21, No. 2, 2023 Original Scientific Paper Paper number: 21(2023)2, 1098, 571-576

THE EFFECT OF PITCH ANGLE VARIATION ON PERFORMANCE OF HYBRID DARRIEUS-SAVONIUS DUAL SHAFT VERTICAL WIND TURBINE

Erwin Erwin¹*, Slamet Wiyono¹, Kurnia Nugraha¹, Rafiansyah Putra², Bembi Triputranto¹

¹ Renewable Energy Design Laboratory, Universitas Sultan Ageng Tirtayasa, Indonesia ² Mechanical engineering, Universitas Batam, Indonesia

* erwin @untirta.ac.id

All Vertical turbines use a fixed pitch angle; the determination of the pitch angle is very influential on the characteristics of a vertical wind turbine. In the initial stages of planning a Savonius Darrieus vertical turbine, an experiment was carried out to determine the best pitch angle, and the best pitch angle was 7 degrees. In its development, many designs have changed from the initial design, so it is necessary to carry out field experiments to get the best pitch angle. The purpose of this study is to recommend the best pitch angle for hybrid Savonius Darrieus dual shaft vertical wind turbines. That suit each wind characteristic with the variable performance tip speed ratio (TSR) also (λ), coefficient of performance (Cp), mechanical power and mechanical energy. Data is collected for 8 hours in real-time, using proximity sensors, anemometers, and an Arduino Mega to record and store data on a computer. The data collection interval at every 10 seconds. The data obtained is the RPM of the rotor and the RPM of the anemometer. The results of this study are the recommended pitch angle according to the wind speed, pitch angle of 5 degrees for 1 m/s wind speed, pitch angle of 8 degrees for 2 m/s a, and pitch angle of 8 degrees for 3 m/s wind speed.

Keywords: pitch angle, dual shaft vertical wind turbine, performance

1 INTRODUCTION

Vertical turbines typically use a fixed pitch angle, so research is needed to determine the best pitch angle for the wind velocity range planned for the wind turbine.

In the initial stages of designing a hybrid Savonius-Darrieus dual shaft vertical turbine, the best pitch angle was identified for the wind speed range of 1 m/s to 7 m/s (1). However, with the development of designs on wind turbine prototypes, it is necessary to re-investigate the determination of the best pitch angle for existing wind turbine prototypes. According to Mohammed MH the maximum pitch angle is three peaks in one cycle (2).

Based on wind speed data in various regions, Indonesia's wind energy speed range between 2.5 - 5.5 m/s at an altitude of 24 meters above ground level. With this speed, Indonesian wind energy resources are included in the low to medium class wind speed category. Overall, Indonesia's wind energy potential is estimated at 9,290 MW (3). Winds in the Indonesian region in general to the north of the equator blow from the Northwest to the Northeast. While in the south the equator blows from the Southwest to the Northwest. Except in southern Sumatra and Java, the wind blows from the east to the southeast.

Horizontal turbine with pitch angle at 15-degree angle shows the best performance (4). In Axial Six Blades Wind Turbine with wind speeds ranging from 2 to 5.6 m/s, the best pitch is at an angle of 80 degrees (5). Investigation of the turbine Savonius on pitch angles and the number of blades also affects the power produced, the number of blades 16 with an angle of 5 degrees is best to increase 4.5% from the reference conditions at wind velocity of 2.32 m/s (6). Numerical studies have also been carried out in investigating the effect of pitch angles on horizontal turbines (7). Steering fins have been investigated in previous studies and found significant performance improvements (8).

The novelty of this research is an investigation carried out on a Darrieus Savonius hybrid turbine with a Darrieus pitch angle that varies at low wind speeds of 1-2 m/s in order to obtain the optimum power that can be obtained.

2 RESEARCH METHODOLOGY

The pitch angle variations 4 to 9 degree were chosen based on Mohamed, MH (2) research, from this study some angles produce the best torque and power coefficient (Cp) for the S-1046 air foil profile at different TSRs, shown by Figure 6. Repetition occurs for the best angles that produce the highest torque and Cp, which ranges from angles 3400 (-200) to 200, 1000 to 1350, and 2250 to 2600. In this study, the angle range of 3400 (-200) to 200 was chosen as the investigation angle because it is possible to design and manufacture at 00 and represent the plus (+) angle and minus angle (-) of the hybrid Savonius Darrieus dual shaft vertical turbine. S-1046 air foil also recommended by Wily Tjui (9).

They were then based on previous research (1, 10) in the design phase of this vertical hybrid wind turbine, which researched pitch 0-120. At wind speeds of 2 to 7 m / s, an angle of 60 to 70 is the best. So in this study, the pitch angle variations are chosen 40 to 90 and are expected to get a pitch angle following the characteristics of the wind to improve the efficiency of the wind turbine.

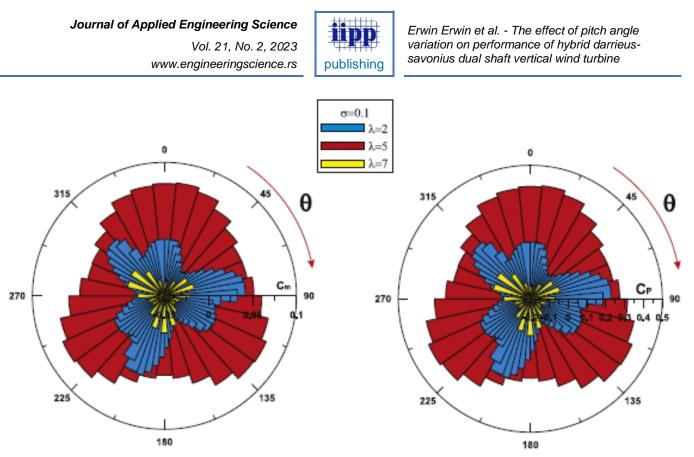


Figure 1. Pitch angle for Profile Air foil S-1046 with different TSR (2)

Figure 1. show a different pitch angle makes different TSR for air foil that used in this experiment. Experiments carried out at the pitch angle according to figure 1, on ours prototype hybrid Savonius Darrieus dual shaft vertical wind turbine for 8 hours running, then wind data processing following the IEC standard (11) to present TSR and CP data.

3 DATA AND ANALYSIS

From the experimental data obtained, the following results are achieved.

Pitch 4°							
Wind Speed (m/s)	Range time	TSR	CP	Power (watt)	Energy (Wh)	Wind Power (watt)	Wind Energy (Wh)
1	70	0.058	0.013	0.053	0.062	3.191	3.723
2	379.5	0.551	0.113	1.258	7.956	11.063	69.975
3	8.333	0.652	0.117	2.411	0.335	20.403	2.834
Pitch 5°							
Wind Speed (m/s)	Range time	TSR	CP	Power (watt)	Energy (Wh)	Wind Power (watt)	Wind Energy (Wh)
1	80.000	0.143	0.072	0.298	0.398	3.322	4.429
2	349.167	0.761	0.291	3.464	20.158	11.813	68.742
3	23.667	0.883	0.253	5.526	2.180	22.617	8.921
Pitch 6°							
Wind Speed (m/s)	Range time	TSR	CP	Power (watt)	Energy (Wh)	Wind Power (watt)	Wind Energy (Wh)
1	99.667	0.061	0.009	0.035	0.059	3.775	6.271
2	324.667	0.380	0.072	0.917	4.960	11.267	60.969
3	18.00	0.596	0.110	2.322	0.697	21.263	6.379

Table 1.	data	for	pitch's	4º to	9 °
	uala	101	pitons	4 10	3

Journal of Applied Engineering Science

Vol. 21, No. 2, 2023 www.engineeringscience.rs



Erwin Erwin et al. - The effect of pitch angle variation on performance of hybrid darrieussavonius dual shaft vertical wind turbine

Pitch 7°							
Wind Speed (m/s)	Range time	TSR	СР	Power (watt)	Energy (Wh)	Wind Power (watt)	Wind Energy (Wh)
1	69.000	0.203	0.069	0.291	0.335	4.098	4.712
2	370.333	0.532	0.159	1.980	12.219	11.182	69.020
3	20.167	0.861	0.297	7.371	2.478	24.570	8.258
Pitch 8°							
Wind Speed (m/s)	Range time	TSR	СР	Power (watt)	Energy (Wh)	Wind Power (watt)	Wind Energy (Wh)
1	90.500	0.044	0.048	0.184	0.227	3.330	5.022
2	325.833	0.739	0.335	4.682	25.428	13.133	71.322
3	40.500	0.839	0.317	7.504	5.065	24.728	16.691
Pitch 9°							
Wind Speed (m/s)	Range time	TSR	СР	Power (watt)	Energy (Wh)	Wind Power (watt)	Wind Energy (Wh)
1	90.500	0.044	0.033	0.125	0.203	3.608	5.833
2	325.833	0.739	0.079	0.907	5.297	10.585	61.837
3	40.500	0.839	0.040	0.806	0.103	21.976	2.808

Calculation data is processed into a graph to determine the pitch angle that can be recommended by the author for each wind characteristic.

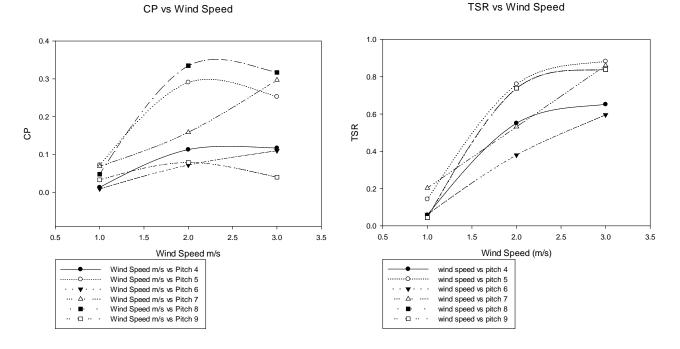



Figure 2. (CP vs Wind Speed) and (TSR and wind speed)

Journal of Applied Engineering Science



Erwin Erwin et al. - The effect of pitch angle variation on performance of hybrid darrieussavonius dual shaft vertical wind turbine

Power vs Wind Speed



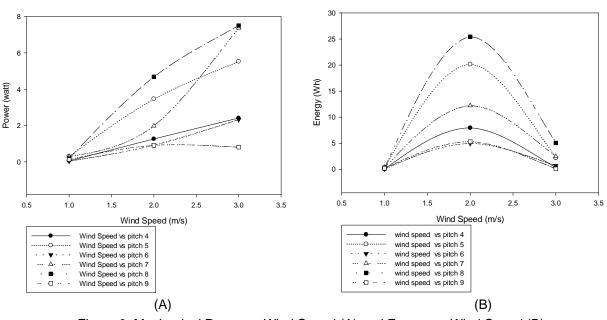
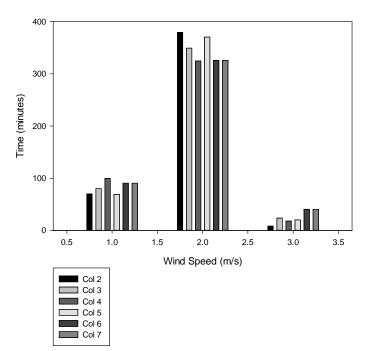
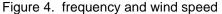


Figure 3. Mechanical Power vs Wind Speed (A) and Energy vs Wind Speed (B)

Frequency and wind speed





PERFORMANCE ANALYSIS BASED ON VARIATIONS IN PITCH ANGLES 4

This section will discuss the overall performance of the turbine-based on variations in pitch angles regarding the performance variables considered in the previous chapter.

Based on Figure 1, the graph TSR (Tips Speed Ratio) and wind speed, the best TSR results obtained at wind speed 1 m/s is a pitch angle of 7° with TSR = 0.203, at wind speed 2 m/s is a pitch angle of 5° with TSR = 0.739, and at wind speed, 3 m/s is a pitch angle of 5° with TSR = 0.839.

The efficiency of Sultan Wind Turbine v.4.5 based on Figure 1, which is a Cp graph and wind speed obtained the best Cp results at a wind speed of 1 m / s, there was a small difference between pitch angle of 5° with Cp = 0.072 and a pitch angle of 70 with Cp = 0.069, at speed wind 2 m / s is a pitch angle of 8° with Cp = 0.335. At wind speed, 3 m / s is a pitch angle of 8° with Cp = 0.317.

Turbine mechanical power based on Figure 3.A is a graph of mechanical power and wind speed obtained the best mechanical power results at wind speed 1 m / s. A pitch angle of 5°, It can produce power = 0.298 Watt, at wind Vol. 21, No. 2, 2023 www.engineeringscience.rs



Erwin Erwin et al. - The effect of pitch angle variation on performance of hybrid darrieussavonius dual shaft vertical wind turbine

speed 2 m / s is a pitch angle of 8° with power = 4.682 Watt, and at wind speeds of 3 m / s is a pitch angle of 8° with power = 7.504 Watt.

Mechanical turbine energy based on Figure 3.B is a graph of mechanical energy and wind speed obtained the best mechanical energy results at wind speed 1 m / s. A pitch angle of 5° with energy = 0.398 Wh, at wind speed 2 m / s is a pitch angle of 8° with energy = 25.4428 Wh, and at wind speeds of 3 m / s is an 8° pitch angle with energy = 5,065 Wh.

In addition to the variables mentioned, another thing that needs to be analyzed in the performance of wind turbines is the potential of wind energy. Based on Figure 4.16, the wind with the highest frequency of time is a wind with a speed of 2 m / s. Also based on Figure 4.15 is the most significant wind energy potential, the most significant mechanical energy produced by this vertical hybrid wind turbine is at a wind speed of 2 m / s. Therefore, turbines must be able to optimize the potential of wind energy at these wind speeds.

From the performance analysis, as described, it can also be seen the shortcomings of this wind turbine. The disadvantages are as follows.

- 1) The power produced is small; the most significant power generated by the turbine is only 7.504 Watt.
- 2) At each speed has the highest efficiency with different pitch angles. Therefore, it is necessary to do further research on angle regulators based on the ongoing wind speed.

The following are the core results of the research that the author conducted based on data obtained during the study and following the purpose of the study which is to determine the best pitch angle on the performance of the turbine, which corresponds to each wind characteristic, shown in the table below this.

Wind Speed (m/s)	Pitch	TSR	CP	Power (watt)	Energy (Wh)	
1	5	0.143	0.072	0.298	0.398	
2	8	0.739	0.335	4.682	25.428	
3	8	0.839	0.317	7.504	5.065	

Table 2. Pitch angle	recommendation
----------------------	----------------

5 CONCLUSIONS

It is concluded that the recommended pitch angle matches for each wind characteristic, i.e., at 1 m / s velocity is a 5° pitch angle, a velocity of 2 m / s is the pitch angle of 8° . The speed of 3m / s is the pitch angle of 8° , and based on most frequent of wind speed, it chooses pitch angle of 8° of fin for low-speed wind. further testing of the parameters of the higher wind speed is required at least up to 7 m / s.

6 ACKNOWLEDGEMENTS

Authors wishing to acknowledge assistance or encouragement from colleagues, and exceptional work by technical staff from Universitas Sultan Ageng Tirtayasa.

7 REFERENCE

- [1] Erwin, Wiyono S, Listijorini E, Lusiani R, Soemardi TP. Development of the Third Darrieus Blade of Sultan Wind Turbine for Low Wind Speed. Applied Mechanics and Materials. 2015;758:13-9.
- [2] Mohamed MH. Performance investigation of H-rotor Darrieus turbine with new airfoil shapes. Energy. 2012 2012/11/01/;47(1):522-30.
- [3] Martosaputro S, Murti N. Blowing the Wind Energy in Indonesia. Energy Procedia. 2014 2014/01/01/;47:273-82.
- [4] Alam MK. Effect of blade pitch angle on the performance of a wind turbine. Engineering e-Transaction (1823-6379). 2012;7:135-8.
- [5] Abdulkareem M, Hussain AA, Salman R. Study the Effect of Blade Angles on the Performance of Axial Six Blades Wind Turbine. International Journal of Engineering and Technology. 2019;7:945-9.
- [6] Chaichana T, Thongdee S. Effect of blade number and angle on the characteristics of the savonius type wind turbine. Journal of Physics: Conference Series. 2019 2019/11;1380:012110.
- [7] A.R S, Pandey MC, Sunil N, N.S S, Mugundhan V, Velamati RK. Numerical study of effect of pitch angle on performance characteristics of a HAWT. Engineering Science and Technology, an International Journal. 2016 2016/03/01/;19(1):632-41.
- [8] Erwin Erwin TPS, Adi Surjosatyo, Sakti Nurfuadi, Slamet Wiyono. Performance investigation of dual shaft hybrid vertical turbines using directional fins. Eastern-European Journal of Enterprise Technology. [Scientific Journal]. 2019;5(8):6.

Journal of Applied Engineering Science

Vol. 21, No. 2, 2023 www.engineeringscience.rs



Erwin Erwin et al. - The effect of pitch angle variation on performance of hybrid darrieussavonius dual shaft vertical wind turbine

- [9] Tjiu W, Marnoto T, Sohif M, Ruslan MH, Sopian K. Darrieus vertical axis wind turbine for power generation I: Assessment of Darrieus VAWT configurations. Renewable Energy. 2015;75:50–67.
- [10] Erwin E, Soemardi TP, Surjosatyo A, Nugroho YS, Nugraha K, Andayani RD, et al. Analysis of near wake recovery scale model vawt hybrid wind turbin in wind tunnel. IOP Conference Series: Materials Science and Engineering. 2019 2019/05/03;508:012068.
- [11] IEC. Wind turbines Part 12-1: Power performance measurements of electricity producing wind turbines International Electrotechnical Commission 2020.

Paper submitted: 05.11.2022.

Paper accepted: 16.01.2023.

This is an open access article distributed under the CC BY 4.0 terms and conditions