

Open access • Journal Article • DOI:10.1088/2041-8205/783/2/L37

# The Puzzling Mutual Orbit of the Binary Trojan Asteroid (624) Hektor

# — Source link 🛽

Franck Marchis, Josef Durech, Julie Castillo-Rogez, Frédéric Vachier ...+8 more authors

Institutions: Search for extraterrestrial intelligence, Charles University in Prague, California Institute of Technology, University of California, Berkeley ...+1 more institutions

Published on: 10 Mar 2014 - The Astrophysical Journal (IOP Publishing)

Topics: Trojan, Asteroid, Planet and Solar System

# Related papers:

- · Chaotic capture of Jupiter's Trojan asteroids in the early Solar System.
- A low density of 0.8 g cm(-3) for the Trojan binary asteroid 617 Patroclus.
- · Wise/neowise observations of the jovian trojan population: taxonomy
- WISE/NEOWISE Observations of the Jovian Trojans: Preliminary Results
- · Capture of trojans by jumping jupiter





# THE PUZZLING MUTUAL ORBIT OF THE BINARY TROJAN ASTEROID (624) HEKTOR

F Marchis, J Durech, J Castillo-Rogez, F Vachier, M Cuk, J Berthier, Michael H. Wong, P Kalas, G Duchene, Marcos A. van Dam, et al.

# ▶ To cite this version:

F Marchis, J Durech, J Castillo-Rogez, F Vachier, M Cuk, et al.. THE PUZZLING MUTUAL ORBIT OF THE BINARY TROJAN ASTEROID (624) HEKTOR. The Astrophysical journal letters, Bristol: IOP Publishing, 2014, http://iopscience.iop.org/2041-8205/783/2/L37/pdf/2041-8205\_783\_2\_L37.pdf. 10.1088/2041-8205/783/2/L37. hal-01182919

# HAL Id: hal-01182919 https://hal.archives-ouvertes.fr/hal-01182919

Submitted on 5 Aug 2015

**HAL** is a multi-disciplinary open access archive for the deposit and dissemination of scientific research documents, whether they are published or not. The documents may come from teaching and research institutions in France or abroad, or from public or private research centers. L'archive ouverte pluridisciplinaire **HAL**, est destinée au dépôt et à la diffusion de documents scientifiques de niveau recherche, publiés ou non, émanant des établissements d'enseignement et de recherche français ou étrangers, des laboratoires publics ou privés.

# THE PUZZLING MUTUAL ORBIT OF THE BINARY TROJAN ASTEROID (624) HEKTOR

F. MARCHIS<sup>1,2</sup>, J. DURECH<sup>3</sup>, J. CASTILLO-ROGEZ<sup>4</sup>, F. VACHIER<sup>2</sup>, M. CUK<sup>1</sup>, J. BERTHIER<sup>2</sup>, M. H. WONG<sup>5</sup>,

P. Kalas<sup>5</sup>, G. Duchene<sup>5,6</sup>, M. A. van Dam<sup>7</sup>, H. Hamanowa<sup>8</sup>, and M. Viikinkoski<sup>9</sup>

Carl Sagan Center at the SETI Institute, Mountain View, CA 94043, USA; fmarchis@seti.org <sup>2</sup> IMCCE-Obs de Paris, F-75014 Paris, France

<sup>3</sup> Astronomical Institute, Faculty of Mathematics and Physics, Charles University, Prague, Czech Republic

<sup>4</sup> Jet Propulsion Laboratory, California Institute of Technology, Pasadena, CA 91109, USA

<sup>5</sup> Department of Astronomy, University of California at Berkeley, Berkeley, CA 94720, USA

<sup>6</sup> Institut de Planétologie et d'Astrophysique de Grenoble, F-38041 Grenoble, France

<sup>7</sup> Flat Wavefronts, Christchurch 8140, New Zealand

<sup>8</sup> Hamanowa Observatory, Motomiya, Fukushima 969-1204, Japan

<sup>9</sup> Tampere University of Technology, FI-33101 Tampere, Finland

Received 2013 December 31; accepted 2014 February 5; published 2014 February 27

### ABSTRACT

Asteroids with satellites are natural laboratories to constrain the formation and evolution of our solar system. The binary Trojan asteroid (624) Hektor is the only known Trojan asteroid to possess a small satellite. Based on W. M. Keck adaptive optics observations, we found a unique and stable orbital solution, which is uncommon in comparison to the orbits of other large multiple asteroid systems studied so far. From lightcurve observations recorded since 1957, we showed that because the large Req = 125 km primary may be made of two joint lobes, the moon could be ejecta of the low-velocity encounter, which formed the system. The inferred density of Hektor's system is comparable to the L5 Trojan doublet (617) Patroclus but due to their difference in physical properties and in reflectance spectra, both captured Trojan asteroids could have a different composition and origin.

*Key words:* instrumentation: adaptive optics – minor planets, asteroids: general – minor planets, asteroids: individual (624 Hektor) – planets and satellites: detection – planets and satellites: dynamical evolution and stability

Online-only material: color figures

#### 1. INTRODUCTION

As of today,  $\sim 200$  asteroids are known to possess one or several satellites across all populations of small solar system bodies (Richardson & Walsh 2006), from the near-Earth asteroids (NEAs; Pravec et al. 2006), to the asteroid main belt (Marchis et al. 2008) and beyond (Noll et al. 2008). Their existence and the study of their mutual orbits led to significant constraints on the formation of our solar system through the determination of the mass, densities, mass ratio, and long-term evolution of the system. In the Jupiter Trojan population, (617) Patroclus is the only doublet asteroid system, made of two comparable-sized components, that has been imaged and studied so far (Marchis et al. 2006b). We report in this work on the shape and interior of the L4 multiple Trojan (624) Hektor and on the analysis of the orbit of its moon based on our adaptive optics (AO) observations and additional data sets. We discuss the internal structure of the primary in comparison with the primary of another binary Trojan asteroid, (617) Patroclus.

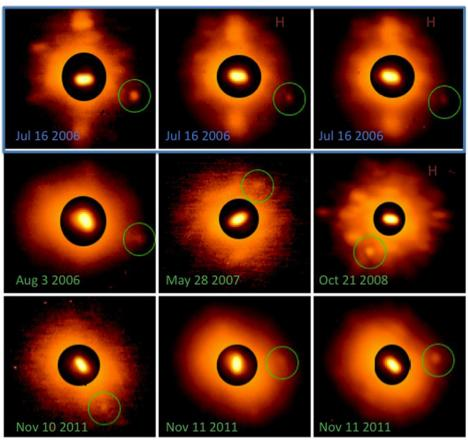
#### 2. DATA ANALYSIS

#### 2.1. Mutual Orbit

Using the potential of the W. M. Keck Laser Guide Star (LGS) system (Bouchez et al. 2004) and its AO system (Wizinowich et al. 2000), we conducted a search survey (Marchis et al. 2006a) and found one satellite (Marchis et al. 2006c) around the Jupiter Trojan asteroid (624) Hektor on 2006 July 16 by directly imaging the asteroid in the near-infrared wavelength range. The epoch of observations and the relative positions and brightness of the satellite are listed in Table 1. The first detection was made using the  $K_p$  ( $\lambda_c = 2.2 \ \mu$ m) filter, with the satellite then located

at 0.362 arcsec from the primary with a difference in brightness of 4.2 mag. It was also marginally visible on frames recorded using the *H* broadband filter ( $\lambda_c = 1.6 \ \mu$ m). We made follow-up observations on 16 occasions since that date using LGS or the natural guide star (NGS) system at W. M. Keck Observatory and also using the Very Large Telescope, both equipped with AO. Due to the faintness of the moon and its proximity to the primary, only 12 W. M. Keck observations recorded from 2006 July to 2011 November (Figure 1) revealed its presence. The primary is elongated and resolved in the elongated direction with an angular diameter of  $\sim 0.110$  arcsec. Assuming the same surface composition (hence a similar albedo in the near-infrared) we estimate the moon to have a diameter of  $12 \pm 3$  km. This discovery is the first evidence of the existence of satellites around Jupiter Trojan asteroids. The presence of one small moon around the large Trojan asteroid (911) Agamemnon (Timerson et al. 2013) has been suggested by a secondary occultation event.

To derive the mutual orbit of the system, we used Genoide-ANIS, a genetic-based algorithm specifically designed for the analysis of binary asteroid systems (Vachier et al. 2012), which fits the orbital parameters of the orbit, the orientation and size of the primary, and the degree two gravity harmonics ( $J_2 = -C_{20}$ ). This algorithm was successfully applied on well-constrained binary systems such as 22 Kalliope (Vachier et al. 2012) and 87 Sylvia (Marchis et al. 2013). Table 1 summarizes the parameters extracted from this algorithm. The solution is accurate with a fitness function fp of 10 mas, i.e., of the same order as the astrometric accuracy on the satellite's positions (~15 mas). Precession effects due to the elongated shape of the primary ( $J_2 = 0.15$ ) are clearly detected. The orbit of the secondary (Table 2) is different from those derived in the case of other large (D > 100 km) binary asteroid systems (Marchis et al. 2008)



**Figure 1.** Nine adaptive optics  $K_p$ - and H-band observations of the (624) Hektor binary system taken with the W. M. Keck Telescope in LGS (blue labels) and in NGS (green labels). The location of the moon is indicated with a green circle of 0.2 arcsec diameter. The moon is barely visible on some NGS data due to the poor AO correction at the epoch of the observations. The center of the image shows the high level of intensity of the image, hence the primary. Hektor's primary is elongated, resolved in one direction, and displays a bilobed shape in some of the best images.

(A color version of this figure is available in the online journal.)

Table 1
List of Astrometric Positions

Julian Date	ISO Date	X <sub>obs</sub> (arcsec)	Y <sub>obs</sub> (arcsec)	$X_{calc}$ (arcsec)	$Y_{calc}$ (arcsec)	X <sub>omc</sub> (arcsec)	Y <sub>omc</sub> (arcsec)
2453933.079	2006-07-16T13:53:29.996	-0.3412	-0.1216	-0.3559	-0.118	0.0148	-0.0036
2453933.084	2006-07-16T14:00:34.997	-0.3347	-0.1125	-0.3546	-0.1185	0.0199	0.0061
2453933.087	2006-07-16T14:05:45.000	-0.3452	-0.1065	-0.3535	-0.1189	0.0083	0.0124
2453950.970	2006-08-03T11:16:22.995	-0.3354	-0.0817	-0.3369	-0.1067	0.0014	0.025
2453951.016	2006-08-03T12:22:58.002	-0.3267	-0.1093	-0.3196	-0.1117	-0.0071	0.0024
2453951.048	2006-08-03T13:08:23.999	-0.3147	-0.1098	-0.3068	-0.1147	-0.0079	0.005
2454249.084	2007-05-28T14:01:20.997	-0.1362	0.1973	-0.1247	0.2271	-0.0115	-0.0298
2454249.090	2007-05-28T14:08:59.003	-0.1470	0.2037	-0.1257	0.2283	-0.0213	-0.0246
2454760.953	2008-10-21T10:52:33.024	0.1304	-0.1756	0.1217	-0.1810	0.0087	0.0053
2454760.957	2008-10-21T10:57:46.656	0.1217	-0.1822	0.1246	-0.1795	-0.0028	-0.0027
2455876.130	2011-11-10T15:07:36.001	-0.1491	-0.2584	-0.1438	-0.2257	-0.0053	-0.0327
2455877.149	2011-11-11T15:34:20.303	-0.2808	0.0422	-0.2767	0.0580	-0.0041	-0.0158
2455879.156	2011-11-13T15:44:26.537	-0.1864	-0.2361	-0.1700	-0.2187	-0.0164	-0.0173

**Notes.**  $X/Y_{obs}$  are the astrometric positions relative to the primary in arcsec measured on the image in the east-west/north-south direction with a Moffat–Gauss fit.  $X/Y_{calc}$  are the predicted positions from the Genoide-ANIS dynamical model.  $X/Y_{omc}$  are the difference. The average  $X_{omc}$  is 1.8 mas. The average  $Y_{omc}$  is -5.4 mas. The fitness value of the best solution is  $f_p = 9.96$  mas.

with unique features such as a significant eccentricity ( $e \sim 0.3$ ) and an inclination of  $\sim 50^{\circ}$  with respect to the equator of the primary.

### 2.2. Shape of the Primary

To derive the shape models of Hektor together with the rotation period and the spin pole position, we used 75 lightcurves

observed from published observations taken from 1957 to 1991 (Dunlap & Gehrels 1969; Hartmann & Cruikshank 1978; Detal et al. 1994; Hainaut-Rouelle et al. 1995), and recent lightcurves collected by our group from 2006 to 2011. We also included sparse-in-time photometry obtained by the US Naval Observatory and Catalina Sky Survey. (624) Hektor's primary elongation has been known since the 1980s because of its large brightness variations (Dunlap & Gehrels 1969), which suggest a

Component	Parameter	Value	$1\sigma$ Error
Primary	Mass (10 <sup>18</sup> kg)	7.9	1.4
·	Equivalent diameter primary (km)	250	26
	Bulk density (g cm $^{-3}$ )	1.0	0.3
	Dynamical $J_2$	0.15	0.04
Bilobed	Equivalent diameter A (km)	220	22
model	Equivalent diameter $B$ (km)	183	18
	Rotation period (hr)	6.92050885	0.000002
	Pole solution in ecliptic ECJ2000 (deg)	$\lambda = 332$	10
		$\beta = -32$	10
	Theoretical $J_2$	0.10	
Moon	Mass	Negligible	Set to 0
	Estimated diameter (km)	12	3
	Semi-major axis (km)	623.5	10
	Period (days)	2.9651	0.0003
	Eccentricity	0.31	0.03
	Inclination in EQJ2000 (deg)	166.2	3.2
	Inclination w.r.t. to the primary (deg)	50.1	1.1
	Longitude of the ascending node in EQJ2000 (deg)	170.7	6.1
	Argument of periapsis in EQJ2000 (deg)	113.4	1.4
	Pericenter date (days)	2453928.287	0.071
	Pole orientation in ecliptic ECJ2000 (deg)	$\lambda = 282.8$	4.1
		$\beta = -80.0$	3.3

 Table 2

 Characteristics of the (624) Hektor Multiple System

**Notes.** The  $J_2$  dynamical, and mass and orbital parameters were derived using Genoide-ANIS. We display the characteristics of the bilobed model, which this study found to provide the best match to the data set.

bilobed nature (Hartmann & Cruikshank 1978). From this data set, we were able to reconstruct a convex shape model with two possible pole positions. The solutions are consistent with the results of Kaasalainen (2002), who used only 19 lightcurves form 1957–1991. However, since only one pole position is consistent with the AO data, we are now able to remove the ambiguity and select the single consistent solution. In addition to the convex model, we also made a bilobed and a close-binary model of Hektor. All three models shown in Figures 2(A)–(C) have very similar fitting quality for the photometric data.

In principle, AO data can be used together with lightcurves to reconstruct a more detailed non-convex model of an asteroid. However, in the case of Hektor, the bulk of the AO images were not of sufficient resolution to reveal any details of the shape. They served mostly to discriminate the pole solution and to scale the model. However, some of the best images in Figure 1 recorded with the Keck AO system suggest a dual structure for the primary, supporting the bilobed shape model.

Because (624) Hektor is farther from the Sun and the Earth than main belt asteroids (MBAs), the solar phase angle cannot reach large values and shadowing effects are not important even for a highly non-convex body. Using the *Hubble Space Telescope*/Fine Guider Sensor (*HST*/FGS) *S*-curves available in the *HST* archive as an additional source of information, we found out that the binary model gave the worse fit, so it was rejected, while both convex and bilobed models exhibited similar fits. Additionally, an occultation by Hektor of a 10 mag star visible from Japan recorded in 2008 January 24, suggested that Hektor could be a binary. Because the observation of the double chord was made visually through a 20 cm telescope during twilight, we do not consider this result to be sufficiently reliable to make this claim.

The ecliptic coordinates of the spin axis are  $(332^\circ, -27^\circ)$  and  $(332^\circ, -32^\circ)$  for the convex and bilobed models, respectively. Because the  $1\sigma$  uncertainty on the pole position is about  $5^\circ$ ,

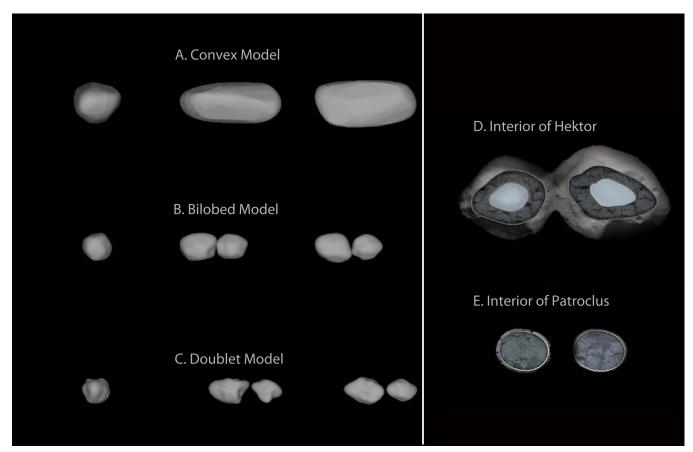
the poles are virtually the same. The rotation period for both shape models is  $P = 6.920509 \pm 0.000002$  hr. The equivalent diameter, or the diameter of a sphere with the same volume than the asteroid, is in the same range (within the errors):  $270 \pm 22$  km for the convex model and  $256 \pm 12$  km for the bilobed model very close to the Genoide-ANIS solution ( $224 \pm 34$  km). We adopted an equivalent diameter of  $250 \pm 26$  km for Hektor's primary.

We calculated the theoretical  $J_2$  of those models assuming a homogeneous distribution of material in the interior which is ~0.08 and ~0.10 for the convex and bilobed shape models. Since the polar flattening is not well constrained,  $J_2$  is not well determined. Genoide-ANIS gives a dynamical  $J_2$  that is marginally larger ( $J_2 \sim 0.15$ ). This measurement is compatible with Hektor's primary being made of two joint components which could be inhomogeneous, and possibly differentiated.

#### 2.3. Long-term Dynamics of Hektor's Satellite

The orbits of satellites around asteroids are perturbed by a number of effects, including the non-spherical shapes of the two bodies, solar gravity, solar radiation pressure and its derivatives, gravity of any additional satellites, and (during close encounters) the gravity of other planets and asteroids (Ćuk & Nesvorný 2010, and references therein). In general, perturbations from the components' shapes are dominant for close satellites (e.g., NEA and MBA binaries, regular satellites of the giant planets) while solar perturbations tend to become more important for distant satellites (e.g., Earth's Moon, irregular satellites of the giant planets, wide trans-Neptunian object (TNO) binaries). Radiation forces typically affect only small binaries (with primaries smaller than a few km across), while close encounters affect only binaries).

If a lone satellite's observed orbit is clear of the primary's Roche limit (typically at 2–3 primary radii) and stays well



**Figure 2.** ((A)–(C)) Three three-dimensional shape models (polar view on the left, equator views in the middle and on the right) of Hektor's primary derived from 75 lightcurves collected since 1957. The convex, bilobed, and one binary (or doublet) shapes have equal fitting quality. We rejected the binary shape since it fits the *HST*/FGS data poorly. ((D)–(E)) Shape model of L4 Hektor's primary based on this work and L5 doublet (617) Patroclus–Menoetius based on previous works. The interiors of both binary Trojan systems are based on thermal evolution and compaction modeling. Hektor presents a stronger gradient in density due to the effect of internal pressure, which led to a core of compacted icy-rock material (porosity <15%), whereas the outer layer remains porous (porosity  $\sim$ 50%–60%). Due to smaller internal pressures, the material forming Patroclus' component remained mostly uncompacted, making this binary asteroid a truly primitive Trojan.

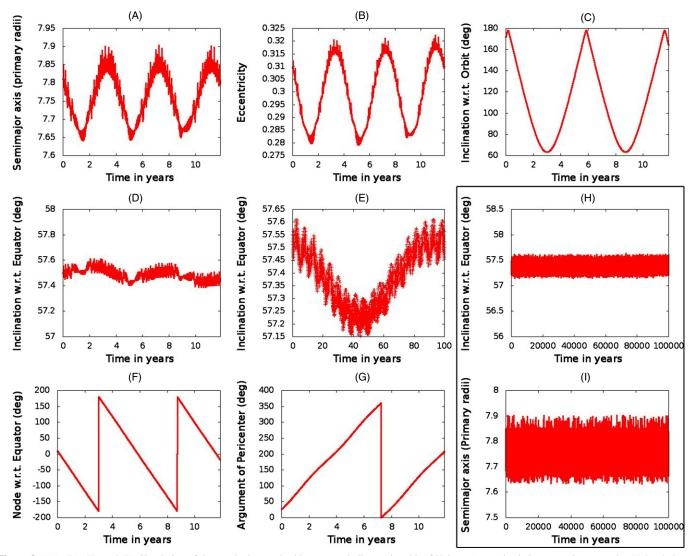
within the primary's Hill radius (typically at hundreds of primary radii for main belt asteroids), it is generally stable in the short term (Nicholson et al. 2008). In the long term, any of the abovementioned perturbations could evolve the initial orbit into one that may hit the primary or escape the system, so a more in-depth analysis is needed to determine a satellite's long-term orbital stability.

We modeled the long-term evolution of the Hektor binary using a symplectic integrator which treats the rotating Hektor as an oblate body and includes solar perturbations (for details, see Ćuk & Gladman 2009). We find that the orbit of Hektor's satellite is likely to be stable in the long term, based both on analytical and numerical considerations. The orbital period is an order of magnitude longer than the spin period of Hektor, with the period ratio of 10.28. Also, the nominal orbit avoids powerful resonances with the rotation of the primary at 10 and 21/2 times the primary spin period (Petit 1997). These resonances put serious constraints on both the present orbit of the satellite, and any past orbital evolution. However, if the orbit is significantly less eccentric than the nominal solution (e = 0.3), the robustness of these constraints is weakened.

Large inclination and eccentricity may appear unstable, but this is not the case as orbital perturbations are dominated by Hektor's effective oblateness (resulting from fast rotation of a triaxial body). Unlike solar (Kozai; Nicholson et al. 2008) perturbations, the quadrupole component of planetary oblateness does not allow the exchange of angular momentum between eccentricity and inclination, allowing for orbits at all inclinations to have relatively unchanging elements (Murray & Dermott 1999). As the precession of the mutual orbit plane is primarily around Hektor's equator, the mutual orbit cycles between prograde and retrograde relative to the heliocentric motion, while maintaining constant inclination with respect to the equator (Figure 3(F)).

Since the precession periods of the mutual orbit are of the same order as the heliocentric mean motion, there are some small-amplitude cycles in the orbital elements that are associated with semi-secular arguments (Figures 3(A)-(G)). Considering that its orbit is not well known, it is possible that it may be in an actual semi-secular resonance (for example, if the nodal precession period is equal to one half of Jupiter's year). However, the phase space taken by such resonances is small and, in all likelihood, no such resonances are present. The longer-term behavior of the orbit is stable and unchanging (Figures 3(H)-(I)).

On longer timescales, non-conservative forces need to be taken into account. These include tides and the BYORP (Binary Yarkovsky–O'Keefe–Radzievski–Paddack) radiation effect (Ćuk & Burn 2005). Not only would the BYORP effect be weaker for Hektor than among small NEA binaries, but the large eccentricity of the mutual orbit all but guarantees that the secondary is in chaotic rotation (Ćuk & Nesvorný 2010), which would suppress BYORP. Using classical tidal expressions (Murray & Dermott 1999) with tidal quality factor Q = 100,



**Figure 3.** ((A)–(D), (F), and (J)) Simulation of the nominal mutual orbit over one heliocentric orbit of Hektor. A symplectic integrator incorporating Hektor's  $J_2$  and solar perturbations (Ćuk & Gladman 2009) was used for all integrations shown here. (E) Inclination relative to Hektor's equator over 100 yr, with the oscillation arising from proximity between the nodal precession period and half of Hektor's heliocentric period. ((H) and (I)) Evolution of the mutual orbit over 100,000 yr. (A color version of this figure is available in the online journal.)

Love number  $k_2 = 0.0001$ , and R = 129 km for Hektor and R = 7.5 km for the satellite (with the same density), the timescale for the tidal evolution should be about 30 Gyr or longer than the age of the solar system. As the satellite's collisional lifetime is shorter, Hektor may be a relatively unperturbed system that has not evolved significantly through tides, with the large eccentricity and inclination of the satellite being primordial.

# 3. INTERPRETATION OF (624) HEKTOR'S DENSITY

We found an average bulk density of Hektor's system ( $\rho = 1.0 \pm 0.3 \text{ g cm}^{-3}$ ) that is very close to the one of (617) Patroclus–Menoetius, a doublet binary Trojan asteroid system in Jupiter's L5 cloud (Marchis et al. 2006b) made of two components of 106 and 98 km in diameter (Mueller et al. 2010). Both systems have the same low albedo in visible ( $p_v = 0.047 \pm 0.003$  based on *IRAS* catalog; Tedesco et al. 2002), but possibly a different surface composition. Indeed, visible–near-infrared spectroscopic analysis (Emery et al. 2011) showed that Hektor is redder (D-type in Tholen & Barucci 1989 classification) than Patroclus (P-type). However, mid-IR emissivity spectra of these Trojan asteroids (Emery et al. 2006; Mueller et al. 2010) display similar features similar to C-type asteroids (Marchis et al. 2012). Variations in the interior structure and composition could explain these differences and similarities in the spectral and physical properties. To infer constraints on the target's grain density one needs to account for porosity. Indeed, objects of this size are expected to preserve up to 50%–60% porosity following accretion. Thermal evolution drives further compaction, which we model following the approach developed in Castillo-Rogez & Schmidt (2010).

Temperatures achieved in (617) Patroclus and (624) Hektor remain too small to incur significant compaction—they remain below 120 K in both cases. This implies that Patroclus' interior should be a porous mixture of ice and rock with a grain density of about 1.6  $\pm$  0.4 g cm<sup>-3</sup>, assuming an average porosity of 50%. As (624) Hektor is bigger than (617) Patroclus, its deep interior could undergo some compaction so that the final internal structure is stratified in a low-porosity core (<15%) and a porous icy shell that is 70–80 km thick (Figures 2(D) and (E)). This leads to a grain density of 2.0  $\pm$  0.3 g cm<sup>-3</sup> for each component of the bilobed primary. We can rule out higher densities as they imply extreme assumptions on the amount of residual porosity in these objects. Hence, the two asteroids are characterized by grain densities in the same ballpark, yet there is a 25% difference between the central density values inferred for each object.

#### 4. CONCLUSION

By studying the long-term stability of the system orbit, we found that the system has not evolved significantly through tides. This suggests that the large eccentricity and inclination are primordial and a remnant signature of the formation of this system. Interestingly, because the orbit is close to 1:10 and 2:21 orbit/spin resonances, a small change in the semi-major axis would have ejected the moon or crashed it on the primary. It is therefore very likely that the moon's orbit has not varied since its formation. Also, because of the large inclination, the moon most probably did not accrete from a swarm of fragments after a catastrophic disruption, a scenario generally proposed for the formation of multiple asteroid systems (Michel et al. 2001; Durda et al. 2004). Instead, we speculate that the moon could be an ejecta produced by the low-velocity encounter that formed the bilobed primary. After the encounter of the two components, the primary spun up faster, reaching a point of instability which led to the mass shedding (Descamps & Marchis 2008). More extensive simulations are required to better understand the formation and evolution of this binary Trojan asteroid.

(624) Hektor's grain density is in the same ballpark as those measured for Kuiper belt objects, such as Triton  $(2.061 \text{ g cm}^{-3})$ and Pluto  $(2.03 \pm 0.06 \text{ g cm}^{-3})$ . On the other hand, a grain density of 1.6–1.7 g cm<sup>-3</sup> is typical for objects found in giant planet systems (e.g., uncompressed densities for Ganymede, Callisto, and Titan; average density of Uranus' satellites). Interestingly, Jupiter's moon Amalthea shows similar physical properties (size and density) to Patroclus (Anderson et al. 2005), yet the large error bar on the grain density inferred for the latter body precludes any robust conclusion. It is important to note that (617) Patroclus and (624) Hektor exhibit different spectral properties in the visible/near-infrared that were already interpreted as evidence for an origin of these objects in different reservoirs (Emery et al. 2011). (624) Hektor's red spectrum was associated with Centaurs while (617) Patroclus' less red spectrum was associated with a formation at 5 AU. (617) Patroclus would contain a large fraction of water ice, possibly clathrate hydrates, and a few native organics. Our results further point to a different composition and origin for these trapped binary Trojan asteroids. However, refined shape and mass determinations are necessary in order to derive grain densities with accuracies sufficient to establish genetic links between these objects and other small body populations. Significant compositional similarities between the Trojans and giant planet moons would also place constraints on the amount of processing that took place within circumplanetary disks (Mosqueira & Estrada 2003). If the populations of asteroids orbiting in the Jupiter Trojan swarms are indeed sub-products of the migration of the giant planets (Morbidelli et al. 2005), their study will help us understand the dynamically disruptive past of our solar system (Nesvorný et al. 2013). Our results reinforce the idea

that the 5–15 AU region could have been an important source of primitive material to the inner solar system.

Multiple Trojan asteroid systems, like (624) Hektor, and those not yet discovered, located at the crossroad between inner and outer small solar system body frontiers contain clues to understand the complex history of our solar system.

F.M. acknowledges the support of NASA grant NNX11AD62G. These data were obtained with the W. M. Keck Observatory, which is operated by the California Institute of Technology, the University of California, Berkeley, and the National Aeronautics and Space Administration. The work of J.D. was supported by grant P209/10/0537 of the Czech Science Foundation. We would like to thank A. W. Harris for his constructive and useful comments, which significantly improved this manuscript. We thank Hélène Marchis for drawing Figures 3(D) and (E). M. Cuk's work was supported by NASA OPR grant NNX11AM48G.

### REFERENCES

- Anderson, J. D., Johnson, T. V., Schubert, G., et al. 2005, Sci, 308, 1291
- Bouchez, A. H., Le Mignant, D., van Dam, M. A., et al. 2004, in Advancements in Adaptive Optics, ed. C. D. Bonaccini, B. L. Ellerbroek, & R. Ragazzoni (Munich, Germany: SPIE), 321
- Castillo-Rogez, J. C., & Schmidt, B. E. 2010, GeoRL, 37, L10202
- Ćuk, M., & Burns, J. A. 2005, Icar, 176, 418
- Ćuk, M., & Gladman, B. J. 2009, Icar, 199, 237
- Ćuk, M., & Nesvorný, D. 2010, Icar, 207, 732
- Descamps, P., & Marchis, F. 2008, Icar, 193, 74
- Detal, A., Hainaut, O., Pospieszalska-Surdej, A., et al. 1994, A&A, 281, 269
- Dunlap, J. L., & Gehrels, T. 1969, AJ, 74, 796
- Durda, D., Bottke, W. F., Enke, B. L., et al. 2004, Icar, 170, 243
- Emery, J. P., Burr, D. M., & Cruikshank, D. P. 2011, AJ, 141, 25
- Emery, J. P., Cruikshank, D., & Vancleve, J. 2006, Icar, 182, 496
- Hainaut-Rouelle, M.-C., Hainaut, O. R., & Detal, A. 1995, A&AS, 112, 125
- Hartmann, W. K., & Cruikshank, D. P. 1978, Icar, 36, 353
- Kaasalainen, M. 2002, Icar, 159, 369
- Marchis, F., Berthier, J., Vachier, F., et al. 2013, BAAS, 45, 112.07
- Marchis, F., Berthier, J., Wong, M. H., et al. 2006a, BAAS, 38, 615
- Marchis, F., Descamps, P., Berthier, J., et al. 2008, Icar, 195, 97
- Marchis, F., Enriquez, J. E., Emery, J. P., et al. 2012, Icar, 221, 1130
- Marchis, F., Hestroffer, D., Descamps, P., et al. 2006b, Natur, 439, 565
- Marchis, F., Wong, M. H., Berthier, J., et al. 2006c, IAUC, 8732, 1
- Michel, P., Benz, W., Tanga, P., & Richardson, D. C. 2001, Sci, 294, 1696
- Morbidelli, A., Levison, H. F., Tsiganis, K., & Gomes, R. 2005, Natur, 435, 462
- Mosqueira, I., & Estrada, P. R. 2003, Icar, 163, 198
- Mueller, M., Marchis, F., Emery, J. P., et al. 2010, Icar, 205, 505
- Murray, C. D., & Dermott, S. F. 1999, Solar System Dynamics (Cambridge: Cambridge Univ. Press)
- Nesvorný, D., Vokrouhlický, D., & Morbidelli, A. 2013, ApJ, 768, 45
- Nicholson, P. D., Cuk, M., Sheppard, S. S., et al. 2008, in The Solar System Beyond Neptune, ed. M. A. Barucci, H. Boehnhardt, D. P. Cruikshank, A. Morbidelli, & R. Dotson (Tucson, AZ: Univ. Arizona Press), 411
- Noll, K. S., Grundy, W. M., Chiang, E. I., et al. 2008, in The Solar System Beyond Neptune, ed. M. A. Barucci, H. Boehnhardt, D. P. Cruikshank, A. Morbidelli, & R. Dotson (Tucson, AZ: Univ. Arizona Press), 345
- Petit, J. 1997, Icar, 130, 177
- Pravec, P., Scheirich, P., Ku, P., et al. 2006, Icar, 181, 63
- Richardson, D. C., & Walsh, K. J. 2006, AREPS, 34, 47
- Tedesco, E. F., Noah, P. V., Noah, M., & Price, S. D. 2002, AJ, 123, 1056
- Tholen, D. J., & Barucci, M. A. 1989, in Proceedings of the Conference, Asteroids II, ed. R. P. Binzel, T. Gehrels, & M. S. Matthews (Tucson, AZ: Univ. Arizona Press), 298
- Timerson, B., Brooks, J., Conard, S., et al. 2013, P&SS, 87, 78
- Vachier, F., Berthier, J., & Marchis, F. 2012, A&A, 543, A68
- Wizinowich, P. L., Acton, D. S., Lai, O., et al. 2000, in Adaptive Optical Systems Technology, ed. P. L. Wizinowich (Munich, Germany: SPIE), 2