

MDPI

Article

The Stability Analysis of a Vibrating Auto-Parametric Dynamical System Near Resonance

Tarek S. Amer 1,* D, Roman Starosta 2 D, Ashraf Almahalawy 3 and Abdelkarim S. Elameer 3

- Mathematics Department, Faculty of Science, Tanta University, Tanta 31527, Egypt
- Institute of Applied Mechanics, Poznan University of Technology, 60-965 Poznan, Poland; roman.starosta@put.poznan.pl
- Department of Physics and Engineering Mathematics, Faculty of Engineering, Tanta University, Tanta 31734, Egypt; a.almahalawy@f-eng.tanta.edu.eg (A.A.); abdelkarimsaied@f-eng.tanta.edu.eg (A.S.E.)
- Correspondence: tarek.saleh@science.tanta.edu.eg

Abstract: This paper examines a new vibrating dynamical motion of a novel auto-parametric system with three degrees of freedom. It consists of a damped Duffing oscillator as a primary system attached to a damped spring pendulum as a secondary system. Lagrange's equations are utilized to acquire the equations of motion according to the number of the system's generalized coordinates. The perturbation technique of multiple scales is applied to provide the solutions to these equations up to a higher order of approximations, with the aim of obtaining more accurate novel results. The categorizations of resonance cases are presented, in which the case of primary external resonance is examined to demonstrate the conditions of solvability of the steady-state solutions and the equations of modulation. The time histories of the achieved solutions, the resonance curves in terms of the modified amplitudes and phases, and the regions of stability are outlined for various parameters of the considered system. The non-linear stability, in view of both the attained stable fixed points and the criterion of Routh–Hurwitz, is investigated. The results of this paper will be of interest for specialized research that deals with the vibration of swaying buildings and the reduction in the vibration of rotor dynamics, as well as studies in the fields of mechanics and space engineering.

Keywords: non-linear dynamics; auto-parametric systems; perturbation techniques; fixed points; stability non-linear analysis



Citation: Amer, T.S.; Starosta, R.; Almahalawy, A.; Elameer, A.S. The Stability Analysis of a Vibrating Auto-Parametric Dynamical System Near Resonance. *Appl. Sci.* **2022**, *12*, 1737. https://doi.org/10.3390/ app12031737

Academic Editor: Kaifa Wang

Received: 19 January 2022 Accepted: 4 February 2022 Published: 8 February 2022

Publisher's Note: MDPI stays neutral with regard to jurisdictional claims in published maps and institutional affiliations.



Copyright: © 2022 by the authors. Licensee MDPI, Basel, Switzerland. This article is an open access article distributed under the terms and conditions of the Creative Commons Attribution (CC BY) license (https://creativecommons.org/licenses/by/4.0/).

1. Introduction

The dynamical motion of a pendulum in generality or the motion of any system containing a pendulum is considered as one of the oldest scientific subjects in non-linear dynamics. The planar motion of a simple pendulum has been investigated in several research works that reveal its complicated behavior, e.g., [1–5]. The periodic motion of a simple pendulum with a pivot point that moved on a vertical ellipse was investigated in [1], in which some special cases were examined to show the different motions of this point. On the other hand, the chaotic motion of a parametrically excited pendulum as a mathematical model has been investigated numerically, experimentally, and analytically in [2–4], respectively. The harmonic motion of the non-linear vibrations of an excited auto-parametric system was studied in [5]. The harmonic balance method (HBM) [6] was used to evaluate the response of this system in which its performance was studied.

The periodic solutions of the equations of motion (EOM) of a greatly damped pendulum were investigated in [7] under some certain constraints, in which the behavior of the pendulum led to chaos through a symmetrical pitchfork bifurcation. A global analytical inspection of the pendulum is presented in [8–10], where the pendulum was subjected to various applied external forces and moments. The dynamics of two planar flexible pendulums attached to an excited horizontal platform were studied in [11]. The authors asserted that the pendulum exhibited rotational and oscillatory motion simultaneously,

Appl. Sci. 2022, 12, 1737 2 of 35

in which the stability of the motion existed for the fixed in-phase and anti-phase states simultaneously.

The HBM was used in [12] to obtain the analytic results of an auto-parametric system connected to a non-linear elastic pendulum close to one of the arising parametric resonances. The authors verified the attained results by the comparison with the numerical results. On the other hand, the perturbation technique of multiple scales (PTMS) [6] has been used in several scientific works, such as [13-21], to obtain the approximate solutions of the controlling EOM of the corresponding dynamical systems. In refs. [13–15], the authors investigated the motion of an elastic pendulum under the influence of excitation force and moment, when its supported point moved in circular, Lissajous, and elliptic paths, respectively. The possible fixed points and the corresponding steady-state solutions of the stable points are gained. Some practical examples are presented in [15] to reveal the possible movements of the pendulum's pivot point. The rigid body (RB) motion as a pendulum was investigated in [16] with a fixed pivot point, while its generalizations were examined in [17,18] for the motion of a damped spring RB with linear and non-linear stiffness, respectively, and when the movement of the supported pendulum's point was constrained to elliptic trajectories. The obtained solutions were sketched with the possible resonances curves for different parameters of the investigated system. Another generalization is found in [19], where the path of the suspension point had the form of a Lissajous curve. The analytical results were compared with the numerical results, revealing a high consistency between them and showing the accuracy of the analytical technique.

Recently, the motion of a three degrees of freedom (DOF) double pendulum was examined in [20] under the existence of a harmonic excitation force and two moments. The first pendulum was considered to be rigid, in which its first point was constrained to move only in an elliptical path, while its second end was connected with a damped spring pendulum. The attained solutions were plotted and verified with the numerical solutions. On the other hand, the resonance curves corresponding to the stability and instability areas of a two DOF system were investigated in [21]. It was considered that the motion was constrained to a plane under the influence of two harmonic forces at the free end of a damped elastic pendulum and one harmonic moment that acted at the suspension point.

The motion of a spring-damper pendulum in the presence of a resistance force besides torque at an immovable suspension point and the force at the free end of the pendulum with harmonic magnitude were investigated in [22]. The effectiveness of the fluid flow properties, the buoyancy and drag forces, and an excitation force on the 2DOF spring-damper were examined in [23]. All resonance cases were characterized, in which the solutions at the steady state were verified in view of the conditions of solvability. The dynamical motion of a tuned absorber was studied in [24], in which the PTMS was applied to obtain the approximate solutions up to the third order for the case of a movable pivot point on an ellipse with a stationary angular velocity. The modulation equations were derived and reduced to two algebraic equations in order to investigate the stability of the fixed points according to selected data of the considered system.

Several studies [25–31] have investigated the Duffing pendulum systems about the primary and secondary resonances using analytical approaches or numerical analysis. The responses of an auto-parametric system containing a spring, mass, and damper was studied in [25] using the HBM. The approximate results of another auto-parametric system consisting of a damped pendulum connected to a non-linear vibrating oscillator near the region of principal resonance were investigated in [26]. In ref. [27], the author examined the oscillations of a parametrically self-excited 2DOF dynamical system consisting of coupled oscillators identified by self-excitation, with the non-linearity of a Duffing type. The vibrational analysis of a mechanical system similar to an auto-parametric system subjected to an external harmonic excitation was investigated in [28]. The authors reported that a semi-active magnetic damper and a non-linear spring acted on the system to improve its dynamics and control movements. The analytic solutions of this system were obtained in [29] using the HBM, and they were verified according to comparison with the numerical

Appl. Sci. **2022**, 12, 1737 3 of 35

results. The discussion of the vibration mitigation and energy harvesting of the same system is found in [30], in which the concept of energy harvesting is closer to the vibration absorber concept. In ref. [31], the dynamics of a pendulum suspended on a forced Duffing oscillator were investigated using numerical analysis. The bifurcation analysis of the pendulum was also performed.

This paper focuses on the motion of a novel three DOF auto-parametric dynamical system consisting of a damped spring pendulum as the secondary system suspended with a forced non-linear Duffing damping oscillator as the primary system. The governing EOM are derived using the second kind of Lagrange's equations according to the generalized coordinates of the considered system. The PTMS is used to solve the EOM analytically up to the third order of approximation and to obtain more accurate results. All cases of resonance are categorized, in which the case of primary external resonance is examined to obtain the conditions of solvability besides the modulation equations. The time histories of the modified amplitudes, the modified phases, the achieved results, resonance curves, and the path's projections on selected space planes are graphed to describe the impact of the system's parameters on the motion. The stability and instability regions in view of the investigated resonance case are presented using the Routh–Hurwitz criterion [32]. The results of this work are generalized as the previous results in [5,31] for the case of the motion of a rigid pendulum without any effectiveness of force and moment. These results have a significant impact in special dampers mounted in buildings, applied in the opposite directions of river vortices or earthquakes, and in the applications of pendulums that are mounted on bridge towers.

2. Formulation of the Dynamical System

Let us consider the dynamical vibrations of an auto-parametric system consisting of an excited Duffing oscillator with normal length ℓ_0 , static elongation Y_s , stiffness k_1 , and mass M that is periodically forced to move vertically as a primary system. The secondary system is a damped spring pendulum with normal length ℓ_1 , static elongation X_s , stiffness k_2 , and mass m. This spring is connected to the Duffing oscillator at a point O. Let Y(t) denote the elongation of the Duffing oscillator and ϕ represent the rotation angle of the spring that lies between the downward vertical Y_1 -axis and the direction of the spring's elongation X(t) (see Figure 1).

Moreover, we consider that the motion is influenced by external linear excitation forces, $F_1(t) = F_1 \cos(\Omega_1 t)$ and $F_3(t) = F_3 \cos(\Omega_3 t)$, and an excitation moment $M_{\phi}(t) = F_2 \cos(\Omega_2 t)$ that are acting on the masses M, m and at the point O, respectively. Here, Ω_1 , Ω_2 , and Ω_3 are the frequencies of $F_1(t)$, $M_{\phi}(t)$, and $F_3(t)$, respectively. The investigated auto-parametric system is damped by viscous forces and moments $C_1\dot{Y}$, $C_2\dot{\phi}$, and $C_3\dot{X}$, in which C_1 , C_2 , and C_3 are the respective coefficients of the viscous damping.

Based on the above description, we can write the potential energy V and kinetic energy T as follows:

$$V = \frac{1}{2}k_{1}Y^{2} + \frac{1}{2}k_{2}X^{2} - Mg(l_{0} + Y) - mg(l_{0} + Y) - mg(l_{1} + X)\cos\phi,$$

$$T = \frac{1}{2}(M + m)\dot{Y}^{2} + \frac{1}{2}m(l_{1} + X)2\dot{\phi}^{2} + \frac{1}{2}m\dot{X}^{2}$$

$$-m(l_{1} + X)\dot{Y}\dot{\phi}\sin\phi + m\dot{X}\dot{Y}\cos\phi,$$
(1)

where *g* is the acceleration of Earth's gravitational force and the dots are time derivatives. The governing EOM can be derived using the following Lagrange's Equations:

$$\frac{d}{dt} \left(\frac{\partial L}{\partial \dot{Y}} \right) - \left(\frac{\partial L}{\partial Y} \right) = Q_{Y},
\frac{d}{dt} \left(\frac{\partial L}{\partial \dot{\phi}} \right) - \left(\frac{\partial L}{\partial \phi} \right) = Q_{\phi},
\frac{d}{dt} \left(\frac{\partial L}{\partial \dot{X}} \right) - \left(\frac{\partial L}{\partial X} \right) = Q_{X}.$$
(2)

Appl. Sci. **2022**, 12, 1737 4 of 35

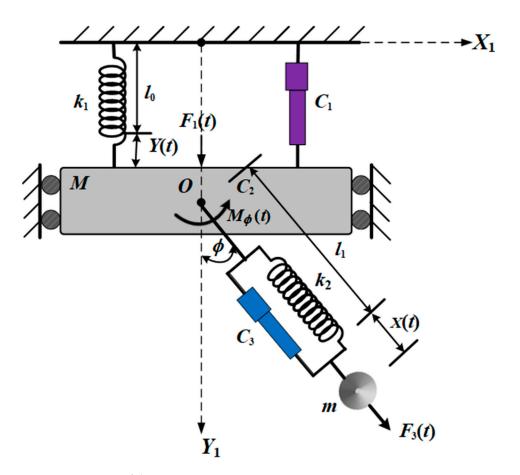


Figure 1. Description of the system.

Here, L = T - V is the Lagrange's function, (Y, ϕ, X) and $(Y, \dot{\phi}, \dot{X})$ are the system's generalized coordinates and their corresponding velocities, respectively, and (Q_Y, Q_{ϕ}, Q_X) are the generalized forces which are formed as follows:

$$Q_{Y} = F_{1} \cos(\Omega_{1}t) - C_{1}\dot{Y},$$

$$Q_{\phi} = F_{2} \cos(\Omega_{2}t) - C_{2}\dot{\phi},$$

$$Q_{X} = F_{3} \cos(\Omega_{3}t) - C_{3}\dot{X}.$$
(3)

Consider the following definitions of the dimensionless parameters:

$$\overline{\omega}_{1}^{2} = \frac{k_{1}}{m+M}, \quad \overline{\omega}_{2}^{2} = \frac{g}{l_{1}}, \quad \overline{\omega}_{3}^{2} = \frac{k_{2}}{m}, \quad \omega_{1}^{2} = \frac{\overline{\omega}_{1}^{2}}{\overline{\omega}_{2}^{2}},
\omega_{2}^{2} = \frac{\overline{\omega}_{3}^{2}}{\overline{\omega}_{2}^{2}}, \quad c_{1} = \frac{C_{1}}{(m+M)\overline{\omega}_{2}}, \quad c_{2} = \frac{C_{2}}{ml_{1}^{2}\overline{\omega}_{2}}, \quad c_{3} = \frac{C_{3}}{m\overline{\omega}_{2}},
f_{1} = \frac{F_{1}}{(m+M)l_{1}\overline{\omega}_{2}^{2}}, \quad f_{2} = \frac{F_{2}}{ml_{1}^{2}\overline{\omega}_{2}^{2}}, \quad f_{3} = \frac{F_{3}}{ml_{1}\overline{\omega}_{2}^{2}},
p_{1} = \frac{\Omega_{1}}{\overline{\omega}_{2}}, \quad p_{2} = \frac{\Omega_{2}}{\overline{\omega}_{2}}, \quad p_{3} = \frac{\Omega_{3}}{\overline{\omega}_{2}}, \quad \beta = \frac{m}{m+M},
\tau = \omega_{2}t, \quad x = \frac{X-X_{s}}{l_{1}}, \quad y = \frac{Y-Y_{s}}{l_{1}}, \quad Y_{s} = \frac{(m+M)g}{k_{1}}, \quad X_{s} = \frac{mg}{k_{2}}, \quad l_{0} = \ell_{0} + Y_{s},
l_{1} = \ell_{1} + X_{s}.$$
(4)

The substitution of Equations (1), (3) and (4) into the system of Equation (2) produces the following dimensionless form of the EOM:

$$\ddot{y}(\tau) + \omega_1^2 y - 2\beta \dot{x}(\tau)\dot{\phi}(\tau)\sin\phi - \beta(1+x)\dot{\phi}^2(\tau)\cos\phi + \beta \ddot{x}(\tau)\cos\phi - \beta(1+x)\ddot{\phi}(\tau)\sin\phi + c_1\dot{y}(\tau) - 2 = f_1\cos(\Omega_1\tau),$$
(5)

Appl. Sci. 2022, 12, 1737 5 of 35

$$(1+x)^{2}\ddot{\phi}(\tau) - (1+x)\ddot{y}(\tau)\sin\phi + 2\dot{x}(\tau)\dot{\phi}(\tau) +2x\dot{x}(\tau)\dot{\phi}(\tau) + (1+x)\sin\phi + c_{2}\dot{\phi}(\tau) = f_{2}\cos(\Omega_{2}\tau),$$
(6)

$$\ddot{x}(\tau) + \omega_2^2 x + (1+x)\dot{\phi}^2(\tau) + \ddot{y}(\tau)\cos\phi - \cos\phi + c_3\dot{x}(\tau) + 1 = f_3\cos(\Omega_3\tau).$$
 (7)

The inspection of the system of Equations (5)–(7) shows that the governing EOM consists of three non-linear ordinary differential equations (ODE) in terms of y, ϕ , and x.

3. The Perturbation Technique

The main objective of the present section is to obtain the approximate analytic solutions of the EOM (5)–(7) using the PTMS to address the cases of resonance, obtain the conditions of solvability, and achieve the equations of the modulations. Therefore, we can approximate the functions $\sin \phi$ and $\cos \phi$ in Equations (5)–(7) using a Taylor series according to their first terms, for which these approximations are valid in a small neighborhood of the position of static equilibrium [33]. Then, Equations (5)–(7) become:

$$\ddot{y}(\tau) + \omega_1^2 y - 2\beta \dot{x}(\tau) \dot{\phi}(\tau) (\phi - \frac{\phi^3}{6}) - \beta (1+x) \dot{\phi}^2(\tau) (1 - \frac{\phi^2}{2}) + \beta \ddot{x}(\tau) (1 - \frac{\phi^2}{2}) - \beta (1+x) \ddot{\phi}(\tau) (\phi - \frac{\phi^3}{6}) + c_1 \dot{y}(\tau) - 2 = f_1 \cos(\Omega_1 \tau),$$
(8)

$$(1+x)^{2}\ddot{\phi}(\tau) - (1+x)\ddot{y}(\tau)(\phi - \frac{\phi^{3}}{6}) + 2\dot{x}(\tau)\dot{\phi}(\tau) + 2x\dot{x}(\tau)\dot{\phi}(\tau) + (1+x)(\phi - \frac{\phi^{3}}{6}) + c_{2}\dot{\phi}(\tau) = f_{2}\cos(\Omega_{2}\tau),$$
(9)

$$\ddot{x}(\tau) + \omega_2^2 x + (1+x)\dot{\phi}^2(\tau) + (1-\frac{\phi^2}{2})\ddot{y}(\tau) + \frac{\phi^2}{2} + c_3 \dot{x}(\tau) = f_3 \cos(\Omega_3 \tau).$$
 (10)

Based on the motion in a small neighborhood of the static equilibrium position, we consider a small parameter $0 < \varepsilon << 1$, in which the parameters y, ϕ , and x can be rewritten in terms of new variables, ξ , φ , and χ , respectively, according to the following forms:

$$y(\tau) = \varepsilon \xi(\tau; \varepsilon), \qquad \phi(\tau) = \varepsilon \varphi(\tau; \varepsilon), \qquad x(\tau) = \varepsilon \chi(\tau; \varepsilon).$$
 (11)

According to PTMS, we can seek the approximate solutions of the variables ξ , φ , and χ in the following forms [34]:

$$\xi = \sum_{k=0}^{2} \varepsilon^{k} \xi_{k+1}(\tau_{0}, \tau_{1}, \tau_{2}) + O(\varepsilon^{3}),$$

$$\varphi = \sum_{k=0}^{2} \varepsilon^{k} \varphi_{k+1}(\tau_{0}, \tau_{1}, \tau_{2}) + O(\varepsilon^{3}),$$

$$\chi = \sum_{k=0}^{2} \varepsilon^{k} \chi_{k+1}(\tau_{0}, \tau_{1}, \tau_{2}) + O(\varepsilon^{3}),$$
(12)

where $\tau_n = \varepsilon^n \tau$ (n = 0, 1, 2) are various time scales, in which τ_0 and τ_1, τ_2 are defined as fast and slow time scales, respectively. Therefore, the time derivatives regarding τ can be transformed according to the time scales τ_n as the following chain rule:

$$\frac{d}{d\tau} = \frac{\partial}{\partial \tau_0} + \varepsilon \frac{\partial}{\partial \tau_1} + \varepsilon^2 \frac{\partial}{\partial \tau_2} + O(\varepsilon^3),
\frac{d^2}{d\tau^2} = \frac{\partial^2}{\partial \tau_0^2} + 2\varepsilon \frac{\partial^2}{\partial \tau_0 \partial \tau_1} + \varepsilon^2 (\frac{\partial^2}{\partial \tau_1^2} + 2\frac{\partial^2}{\partial \tau_0 \partial \tau_2}) + O(\varepsilon^3),$$
(13)

where terms of $O(\varepsilon^3)$ and higher are neglected due to their minuteness.

As before, we consider the minuteness of the amplitudes of external forces and moments f_i (i = 1, 2, 3), as well as the coefficients of damping c_i . Therefore, we can write:

$$f_j = \varepsilon^3 \widetilde{f_j}, \quad c_j = \varepsilon^2 \widetilde{c_j} \qquad (j = 1, 2, 3).$$
 (14)

Appl. Sci. **2022**, 12, 1737 6 of 35

Furthermore, we consider the following:

$$\beta = \varepsilon \widetilde{\beta},\tag{15}$$

where the amounts \widetilde{f}_i , \widetilde{c}_i , \widetilde{a} , \widetilde{b} , and $\widetilde{\beta}$ are of order unity.

Substituting the new variables into Equations of system (11), the assumed solutions (12), the transformations (13), and the use of the parameters of Equations (14) and (15) into the EOM (8)–(10) and equating the coefficients of like powers of ε in each side obtains the following groups of partial differential equations (PDEs):

Equations of order ε :

$$\frac{\partial^2 \xi_1}{\partial \tau_0^2} + \omega_1^2 \xi_1 = 0,\tag{16}$$

$$\frac{\partial^2 \varphi_1}{\partial \tau_0^2} + \varphi_1 = 0,\tag{17}$$

$$\frac{\partial^2 \chi_1}{\partial \tau_0^2} + \omega_2^2 \chi_1 + \frac{\partial^2 \xi_1}{\partial \tau_0^2} = 0. \tag{18}$$

Equations of order ε^2 :

$$\frac{\partial^2 \xi_2}{\partial \tau_0^2} + \omega_1^2 \xi_2 = -2 \frac{\partial^2 \xi_1}{\partial \tau_0 \tau_1} - \widetilde{\beta} \frac{\partial^2 \chi_1}{\partial \tau_0^2},\tag{19}$$

$$\frac{\partial^2 \phi_2}{\partial \tau_0^2} + \phi_2 = -2 \frac{\partial^2 \phi_1}{\partial \tau_0 \partial \tau_1} - 2\chi_1 \frac{\partial^2 \phi_1}{\partial \tau_0^2} + \phi_1 \frac{\partial^2 \xi_1}{\partial \tau_0^2} - 2 \frac{\partial \phi_1}{\partial \tau_0} \frac{\partial \chi_1}{\partial \tau_0} - \phi_1 \chi_1, \tag{20}$$

$$\frac{\partial^2 \chi_2}{\partial \tau_0^2} + \omega_2^2 \chi_2 + \frac{\partial^2 \xi_2}{\partial \tau_0^2} = -2 \frac{\partial^2 \chi_1}{\partial \tau_0 \partial \tau_1} - \frac{3}{2} \phi_1^2 - 2 \frac{\partial^2 \xi_1}{\partial \tau_0 \partial \tau_1}. \tag{21}$$

Equations of order ε^3 :

$$\frac{\partial^{2} \xi_{3}}{\partial \tau_{0}^{2}} + \omega_{1}^{2} \xi_{3} = -\frac{\partial^{2} \xi_{1}}{\partial \tau_{0}^{2}} - 2 \frac{\partial^{2} \xi_{1}}{\partial \tau_{0} \partial \tau_{2}} - 2 \frac{\partial^{2} \xi_{2}}{\partial \tau_{0} \partial \tau_{1}} + \widetilde{\beta} (\frac{\partial \phi_{1}}{\partial \tau_{0}})^{2} - 2 \widetilde{\beta} \frac{\partial^{2} \chi_{1}}{\partial \tau_{0} \partial \tau_{1}}
- \widetilde{\beta} \frac{\partial^{2} \chi_{2}}{\partial \tau_{0}^{2}} + \widetilde{\beta} \phi_{1} \frac{\partial^{2} \phi_{1}}{\partial \tau_{0}^{2}} - \widetilde{c}_{1} \frac{\partial \xi_{1}}{\partial \tau_{0}} + \widetilde{f}_{1} \cos(p_{1} \tau_{0}),$$
(22)

$$\frac{\partial^{2}\phi_{3}}{\partial \tau_{0}^{2}} + \phi_{3} = -\frac{\partial^{2}\phi_{1}}{\partial \tau_{1}^{2}} - 2\frac{\partial^{2}\phi_{1}}{\partial \tau_{0}\partial \tau_{2}} - 2\frac{\partial^{2}\phi_{2}}{\partial \tau_{0}\partial \tau_{1}} - 4\chi_{1}\frac{\partial^{2}\phi_{1}}{\partial \tau_{0}\partial \tau_{1}} - 2\chi_{1}\frac{\partial^{2}\phi_{2}}{\partial \tau_{0}^{2}} - 2\chi_{2}\frac{\partial^{2}\phi_{1}}{\partial \tau_{0}^{2}} \\
-\chi_{1}^{2}\frac{\partial^{2}\phi_{1}}{\partial \tau_{0}^{2}} + 2\phi_{1}\frac{\partial^{2}\xi_{1}}{\partial \tau_{0}\partial \tau_{1}} + \phi_{2}\frac{\partial^{2}\xi_{1}}{\partial \tau_{0}^{2}} + \phi_{1}\frac{\partial^{2}\xi_{2}}{\partial \tau_{0}^{2}} - 2\frac{\partial\phi_{1}}{\partial \tau_{1}}\frac{\partial\chi_{1}}{\partial \tau_{0}} - 2\frac{\partial\phi_{1}}{\partial \tau_{0}}\frac{\partial\chi_{1}}{\partial \tau_{1}} \\
-2\frac{\partial\phi_{2}}{\partial \tau_{1}}\frac{\partial\chi_{1}}{\partial \tau_{0}} - 2\frac{\partial\phi_{1}}{\partial \tau_{0}}\frac{\partial\chi_{2}}{\partial \tau_{0}} - 2\chi_{1}\frac{\partial\phi_{1}}{\partial \tau_{0}}\frac{\partial\chi_{1}}{\partial \tau_{0}} - \chi_{1}\phi_{2} - \chi_{2}\phi_{2} + \frac{\phi_{1}^{3}}{6} - \tilde{c}_{2}\frac{\partial\phi_{1}}{\partial \tau_{0}} \\
+\tilde{f}_{2}\cos(p_{2}\tau_{0}), \tag{23}$$

$$\frac{\partial^{2} \chi_{3}}{\partial \tau_{0}^{2}} + \omega_{2}^{2} \chi_{3} + \frac{\partial^{2} \xi_{3}}{\partial \tau_{0}^{2}} = -\frac{\partial^{2} \chi_{1}}{\partial \tau_{1}^{2}} - 2 \frac{\partial^{2} \chi_{1}}{\partial \tau_{0} \partial \tau_{2}} - 2 \frac{\partial^{2} \chi_{2}}{\partial \tau_{0} \partial \tau_{1}} - 2 \frac{\partial \phi_{1}}{\partial \tau_{0}} \frac{\partial \phi_{2}}{\partial \tau_{0}} - \chi_{1} (\frac{\partial \phi_{1}}{\partial \tau_{0}})^{2}
- \frac{\partial^{2} \xi_{1}}{\partial \tau_{1}^{2}} - 2 \frac{\partial^{2} \xi_{1}}{\partial \tau_{0} \partial \tau_{2}} - 2 \frac{\partial^{2} \xi_{2}}{\partial \tau_{0} \partial \tau_{1}} + \frac{3}{2} \phi_{1}^{2} \frac{\partial^{2} \xi_{1}}{\partial \tau_{0}^{2}} - \phi_{1} \phi_{2} - \widetilde{c}_{3} \frac{\partial \chi_{1}}{\partial \tau_{0}} + \widetilde{f}_{3} \cos(p_{3} \tau_{0}).$$
(24)

The above nine PDE (16)–(24) can be solved sequentially one by one. Consequently, the general solutions of Equations (16) and (17) are:

$$\xi_1 = \mathbf{A}_1 e^{i\omega_1 \tau_0} + \overline{\mathbf{A}}_1 e^{-i\omega_1 \tau_0},\tag{25}$$

$$\phi_1 = A_2 e^{i \tau_0} + \overline{A}_2 e^{-i \tau_0}. \tag{26}$$

Appl. Sci. **2022**, 12, 1737 7 of 35

The substitution of Equation (25) into Equation (18) yields a nonhomogeneous equation, and its solution can be written in the form:

$$\chi_1 = A_3 e^{i\omega_2 \tau_0} + \overline{A}_3 e^{-i\omega_2 \tau_0} + \frac{\omega_1^2}{\omega_1^2 - \omega_2^2} (A_1 e^{i\omega_1 \tau_0} + \overline{A}_1 e^{-i\omega_1 \tau_0}), \tag{27}$$

where A_j (j = 1, 2, 3) represent unknown complex functions of the slow time scales τ_1, τ_2 , while \overline{A}_j are the complex conjugates of these functions.

The substitution of the first-order solutions of Equations (25)–(27) into Equations (19)–(21) yields secular terms. The elimination of these terms demands that:

$$2i\omega_1 \frac{\partial A_1}{\partial \tau_1} - \frac{\widetilde{\beta}\omega_1^4}{(\omega_1^2 - \omega_2^2)} A_1 = 0, \tag{28}$$

$$\frac{\partial A_2}{\partial \tau_1} = 0. {29}$$

According to these conditions, the second-order solutions have the following forms:

$$\xi_2 = \frac{\widetilde{\beta}\omega_2^2}{(\omega_1^2 - \omega_2^2)} A_3 e^{i\omega_2 \tau_0} + CC., \tag{30}$$

$$\begin{split} \phi_2 &= -\frac{\omega_1 A_2}{(\omega_1^2 - \omega_2^2)} \left\{ \frac{[(1 + 2\omega_1) - (\omega_1^2 - \omega_2^2)]}{(\omega_1 + 2)} A_1 e^{i(1 + \omega_1)\tau_0} + \frac{[(1 - 2\omega_1) - (\omega_1^2 - \omega_2^2)]}{(\omega_1 - 2)} \right. \\ &\times \overline{A}_1 e^{i(1 - \omega_1)\tau_0} \right\} - \frac{A_2}{\omega_2} \left[\frac{(1 + 2\omega_2)}{(\omega_2 + 2)} A_3 e^{i(1 + \omega_2)\tau_0} + \frac{(1 - 2\omega_2)}{(\omega_2 - 2)} \overline{A}_3 e^{i(1 - \omega_2)\tau_0} \right] + CC. \end{split}$$
(31)

Here, CC. represents the complex conjugates of the preceding terms.

After grasping the above procedure, we can obtain another condition for eliminating the secular terms by substituting the solutions from Equations (25)–(27), (30) and (31) into Equation (21), in the following form:

$$2i\omega_2 \frac{\partial A_3}{\partial \tau_1} - \frac{\tilde{\beta} \,\omega_2^4}{\omega_1^2 - \omega_2^2} A_3 = 0. \tag{32}$$

Therefore, the solution χ_2 has the form:

$$\chi_2 = -\frac{3A_2\overline{A}_2}{\omega_2^2} - \frac{3A_2^2}{2(\omega_2^4 - 4)}e^{2i\,\tau_0} + \frac{\widetilde{\beta}\,\omega_1^4\omega_2^2}{(\omega_1^2 - \omega_2^2)^3}A_1e^{i\omega_1\tau_0} + CC.$$
(33)

Making use of the previous solutions to Equations (25)–(27), (30), (31) and (33) and the third-order approximate Equations (22)–(24), secular terms are produced. The eliminating conditions of these terms required that:

$$2i\omega_1 \frac{\partial A_1}{\partial \tau_2} + i\omega_1 \tilde{c}_1 A_1 - \frac{\tilde{\beta}^2 \omega_1^6 A_1}{4(\omega_1^2 - \omega_2^2)^3} \left[-\omega_1^2 (4\omega_1^2 + 11) + \omega_2^2 (7 - 4\omega_2^2) + 8\omega_1^2 \omega_2^2 \right] = 0, \quad (34)$$

$$\begin{aligned} &2i\frac{\partial A_{2}}{\partial \tau_{2}} + i\,\widetilde{c}_{2}A_{2} - \frac{6\omega_{1}^{4}(\omega_{2}^{2} - 2\omega_{1}^{2} + 1)}{(\omega_{1}^{2} - 4)(\omega_{1}^{2} - \omega_{2}^{2})^{2}}A_{1}A_{2}\overline{A}_{1} - \frac{A_{2}\overline{A}_{2}}{2\omega_{2}^{2}(\omega_{2}^{2} - 4)}(\omega_{2}^{4} - 25\omega_{2}^{2} + 24) \\ &- \frac{A_{2}A_{3}\overline{A}_{3}}{(\omega_{2}^{2} - 4)(\omega_{2}^{2} - \omega_{1}^{2})}\{6\omega_{1}^{2}(\omega_{2}^{2} - 1) + \omega_{2}^{2}[6(1 - \omega_{2}^{2}) + \widetilde{\beta}\omega_{2}(2\omega_{2}^{2} + 3\omega_{2} - 2)]\} = 0, \end{aligned} \tag{35}$$

$$2i\omega_2 \frac{\partial A_3}{\partial \tau_2} + i \widetilde{c}_3 \omega_2 A_3 + \frac{\widetilde{\beta}^2 \omega_2^6 A_3}{2(\omega_1^2 - \omega_2^2)^2} (1 - 2\omega_1^2) - \frac{3 + 2\omega_2(\omega_2 + 2)}{\omega_2(\omega_2 + 2)} A_2 A_3 \overline{A}_2 = 0.$$
 (36)

Based on the previous conditions of Equations (34)–(36), the approximate third-order solutions turn into:

Appl. Sci. 2022, 12, 1737 8 of 35

$$\xi_{3} = \frac{\tilde{f}_{1}e^{ip_{1}\tau_{0}}}{2(\omega_{1}^{2} - p_{1}^{2})} - \frac{[2\tilde{\beta}A_{2}^{2}(\omega_{2}^{2} - 4) + 6\tilde{\beta}A_{2}^{2}]}{(\omega_{1}^{2} - 4)(\omega_{2}^{2} - 4)}e^{2i\tau_{0}} \\
- \left[\frac{1}{(\omega_{1}^{2} - \omega_{2}^{2})^{2}} + \frac{\omega_{2}^{2}}{(\omega_{1}^{2} - \omega_{2}^{2})^{3}}\right]\tilde{\beta}^{2}\omega_{2}^{4}A_{3}e^{i\omega_{2}\tau_{0}} + CC,$$
(37)

$$\phi_{3} = \frac{\tilde{f}_{2}e^{ip_{2}\tau_{0}}}{2(1-p_{2}^{2})} + \overline{A}_{3}A_{2}\left[\frac{d_{1}}{d_{2}}\overline{A}_{1}e^{i(1-\omega_{1}-\omega_{2})\tau_{0}} + \frac{d_{3}}{d_{4}}A_{1}e^{i(1+\omega_{1}-\omega_{2})\tau_{0}}\right] + A_{2}\left\{\frac{d_{5}}{d_{6}}A_{1}^{2}e^{i(1+2\omega_{1})\tau_{0}} + A_{3}\left[\frac{d_{7}}{d_{8}}\overline{A}_{1}e^{i(1-\omega_{1}+\omega_{2})\tau_{0}} + \frac{d_{9}}{d_{10}}A_{1}e^{i(1+\omega_{1}+\omega_{2})\tau_{0}}\right]\right\} + CC,$$
(38)

$$\chi_{3} = \frac{\tilde{f}_{1}p_{1}^{2}e^{ip_{1}\tau_{0}}}{2(\omega_{1}^{2}-p_{1}^{2})(\omega_{2}^{2}-p_{1}^{2})} + \frac{\tilde{f}_{3}e^{ip_{3}\tau_{0}}}{2(\omega_{2}^{2}-p_{3}^{2})} + \frac{d_{11}}{d_{12}}A_{1}A_{2}\overline{A}_{2}e^{i\omega_{1}\tau_{0}}
+ A_{2}^{2}[\frac{d_{13}}{d_{14}}\overline{A}_{1}e^{i(2-\omega_{1})\tau_{0}} + \frac{d_{15}}{d_{16}}A_{1}e^{i(2+\omega_{1})\tau_{0}} + \frac{d_{17}}{d_{18}}\overline{A}_{3}e^{i(2-\omega_{2})\tau_{0}}
+ \frac{d_{19}}{d_{20}}A_{3}e^{i(2+\omega_{2})\tau_{0}} - \frac{8\tilde{\beta}(\omega_{2}^{2}-1)}{(\omega_{1}^{2}-4)(\omega_{2}^{2}-4)}e^{2i\tau_{0}}] + CC.,$$
(39)

where d_s (s = 1, 2, 3, ..., 20) are functions of ω_1 and ω_2 (see Appendix A).

According to the removal conditions of secular terms, Equations (34)–(36), and the following initial conditions, we can estimate the functions A_j (j = 1, 2, 3):

$$y(0) = B_{01}, \quad \dot{y}(0) = B_{02}, \quad \phi(0) = B_{03}, \\ \dot{\phi}(0) = B_{04}, \quad x(0) = B_{05}, \quad \dot{x}(0) = B_{06},$$
 (40)

where $B_{0k}(k = 1, 2, ..., 6)$ are known values.

Now, we will investigate the arising cases of resonance according to the previous approximate solutions. These cases can be categorized into primary (main) external resonance, which takes place at $p_1 = \omega_1$, $p_2 = 1$, $p_3 = \omega_2$, and internal resonance, which occurs at $\omega_1 = \omega_2$, $\omega_1 = -\omega_2$, $\omega_1 = -2$, $\omega_2 = -2$.

In this situation, we investigate the three primary external resonances, $p_1 \approx \omega_1$, $p_2 \approx 1$, and $p_3 \approx \omega_2$, simultaneously. These resonances depict the closeness of p_1 , p_2 and p_3 to ω_1 , 1 and ω_2 , respectively. Therefore, detuning parameters σ_j (j=1,2,3) can be introduced according to:

$$p_1 = \omega_1 + \sigma_1, \quad p_2 = 1 + \sigma_2, \quad p_3 = \omega_2 + \sigma_3.$$
 (41)

Since the detuning parameters are known as the distances from the oscillations to the strict resonance [35,36], we can use the small parameter ε to express these parameters as follows:

$$\sigma_i = \varepsilon \widetilde{\sigma}_i \qquad (j = 1, 2, 3).$$
 (42)

Substituting parameters (41) and (42) into Equations (8)–(10) and removing the produced secular terms obtains the following conditions of solvability:

$$2i\omega_{1}\frac{\partial A_{1}}{\partial \tau_{2}} + i\omega_{1}\widetilde{c}_{1}A_{1} - \frac{\widetilde{\beta}^{2}\omega_{1}^{6}A_{1}}{4(\omega_{1}^{2}-\omega_{2}^{2})^{3}}[-\omega_{1}^{2}(4\omega_{1}^{2}+11) + \omega_{2}^{2}(7-4\omega_{2}^{2}) + 8\omega_{1}^{2}\omega_{2}^{2}] - \frac{\widetilde{f}_{1}}{2}e^{i\widetilde{\sigma}_{1}\tau_{1}} = 0,$$

$$2i\frac{\partial A_{2}}{\partial \tau_{2}} + i\widetilde{c}_{2}A_{2} - \frac{6\omega_{1}^{4}(\omega_{2}^{2}-2\omega_{1}^{2}+1)}{(\omega_{1}^{2}-4)(\omega_{1}^{2}-\omega_{2}^{2})^{2}}A_{1}A_{2}\overline{A}_{1} - \frac{A_{2}A_{3}\overline{A}_{3}}{(\omega_{2}^{2}-4)(\omega_{2}^{2}-\omega_{1}^{2})}$$

$$\times \{6\omega_{1}^{2}(\omega_{2}^{2}-1) + \omega_{2}^{2}[6(1-\omega_{2}^{2}) + \widetilde{\beta}\omega_{2}(2\omega_{2}^{2}+3\omega_{2}-2)]\} - \frac{2\overline{A}_{2}}{2\omega_{2}^{2}(\omega_{2}^{2}-4)}$$

$$\times (\omega_{2}^{4}-25\omega_{2}^{2}+24) - \frac{\widetilde{f}_{2}}{2}e^{i\widetilde{\sigma}_{2}\tau_{1}} = 0,$$

$$2i\omega_{2}\frac{\partial_{3}}{\partial \tau_{2}} + i\widetilde{c}_{3}\omega_{2}A_{3} - \frac{(2\omega_{1}^{2}-1)}{2(\omega_{1}^{2}-\omega_{2}^{2})^{2}}A_{3}\widetilde{\beta}^{2}\omega_{2}^{6} - \frac{[3+2\omega_{2}(\omega_{2}+2)]}{\omega_{2}(\omega_{2}+2)}$$

$$\times A_{2}A_{3}\overline{A}_{2} - \frac{\widetilde{f}_{3}}{2}e^{i\widetilde{\sigma}_{3}\tau_{1}} = 0.$$

$$(43)$$

Appl. Sci. 2022, 12, 1737 9 of 35

It is obvious that these conditions constitute a system of three non-linear PDEs in terms of the functions A_j (j = 1, 2, 3), in which $A_j = A_j(\tau_1, \tau_2)$. Therefore, we can write them in polar forms as follows:

$$A_{j} = \frac{\widetilde{h}_{j}(\tau_{1}, \tau_{2})}{2} e^{i \psi_{j}(\tau_{1}, \tau_{2})}, \qquad h_{j} = \varepsilon \widetilde{h}_{j} \qquad (j = 1, 2, 3).$$
(44)

Here, \widetilde{h}_j and ψ_j are real functions of the amplitudes and phases, respectively, for the functions ξ , φ and χ , while h_j are the amplitudes of y, φ , and x, as presented in the assumptions of Equations (11) and (12).

Making use of the following modified phases:

$$\theta_j(\tau_1, \tau_2) = \tau_j \widetilde{\sigma}_j - \psi_j(\tau_1, \tau_2) \tag{45}$$

and the time derivative operators (13), we can transform the PDE system (43) into another ODE system. The separation of the real and imaginary parts of the resulting system yields the following six ODEs from the first order that describe the modulation equations in terms of modified phases θ_i and amplitudes h_i in the following forms:

$$\begin{split} h_1 \frac{d\theta_1}{d\tau} &= h_1 \sigma_1 + \frac{\beta^2 \omega_1^5 h_1}{4(\omega_1^2 - \omega_2^2)^3} \left[-\omega_1^2 \left(4\omega_1^2 + 11 \right) + \omega_2^2 \left(7 - 4\omega_2^2 \right) + 8\omega_1^2 \omega_2^2 \right] + \frac{f_1}{2\omega_1} \cos \theta_1, \\ \frac{dh_1}{d\tau} &= -\frac{1}{2} h_1 c_1 + \frac{f_1}{2\omega_1} \sin \theta_1, \\ h_2 \frac{d\theta_2}{d\tau} &= h_2 \sigma_2 - \frac{6\omega_1^2 h_1^2 h_2}{8(\omega_1^2 - 4)(\omega_1^2 - \omega_2^2)^2} \left(\omega_2^2 - 2\omega_1^2 + 1 \right) + \frac{h_2^3}{16\omega_2^2 (\omega_2^2 - 4)} \\ &\qquad \times \left(\omega_2^4 - 25\omega_2^2 + 24 \right) - \frac{3h_3^3 h_2}{4(\omega_2^2 - 4)} \left(\omega_2^2 - 1 \right) + \frac{f_2}{2} \cos \theta_2, \end{split} \tag{46} \\ \frac{dh_2}{d\tau} &= -\frac{1}{2} h_2 c_2 + \frac{f_2}{2} \sin \theta_2, \\ h_3 \frac{d\theta_3}{d\tau} &= h_3 \sigma_3 + \frac{\beta^2 \omega_2^5 h_3}{4(\omega_1^2 - \omega_2^2)^3} \left(\omega_2^2 - 3\omega_1^2 \right) + \frac{h_2^2 h_3}{8\omega_2^2 (\omega_2 + 2)} \left[3 + 2\omega_2 (\omega_2 + 2) \right] + \frac{f_3}{2\omega_2} \cos \theta_3, \\ \frac{dh_3}{d\tau} &= -\frac{1}{2} h_3 c_3 + \frac{f_3}{2\omega_2} \sin \theta_3. \end{split}$$

According to the conditions (40), we can solve the above modulation in Equation (46). The time histories of the amplitudes h_j (j = 1, 2, 3) and the modified phases θ_j are portrayed in Figures 2–4, according to the uses of the following data:

These figures were calculated for different values of $\overline{\omega}_1 = (3.02, 3.43, 4.08)$, $\overline{\omega}_2 = (4.43, 5.72, 6.68)$, and $\overline{\omega}_3 = (7.07, 7.75, 8.37)$ as in the parts [(a), (b)], [(c), (d)], and [(e), (f)], respectively. The oscillations of the waves describing h_1 and h_3 decrease with increasing time, behaving in a decay manner as seen in Figures 2 and 4, while the variation of the amplitude h_2 behaves in the form of steady-state motion as shown in Figure 3. On the other hand, the variation of the modified phases θ_j increases with time to a specified value, then it tends to exhibit a stationary behavior, as portrayed in Figures 2–4. The conclusion that can be made here is that the modified amplitudes and phases behave in a stable manner.

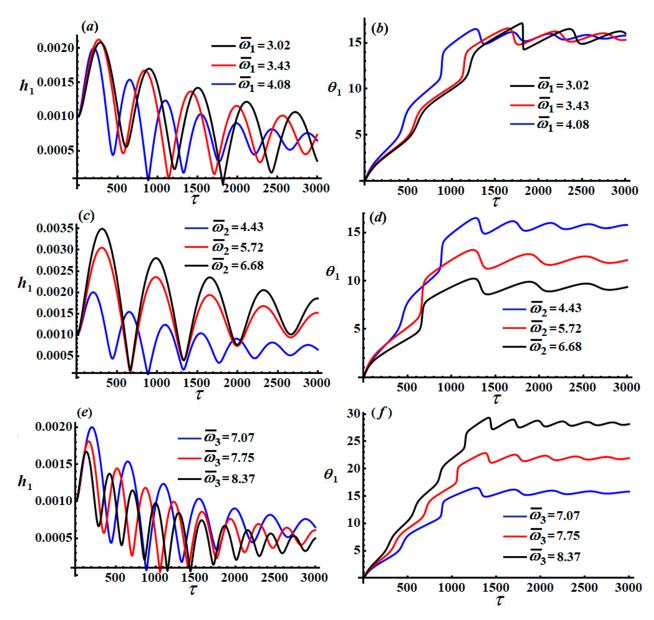


Figure 2. The amplitude's modulation h_1 and modified phase θ_1 : (**a**,**b**) at $\overline{\omega}_1 = (3.02, 3.43, 4.08)$, (**c**,**d**) at $\overline{\omega}_2 = (4.43, 5.72, 6.68)$, (**e**,**f**) at $\overline{\omega}_3 = (7.07, 7.75, 8.37)$.

Figures 5–7 illustrate the time histories of the attained approximate analytic solutions of Y, X, and ϕ till the third order of approximation. These figures were drawn when the previously used data with various values of $\overline{\omega}_j (j=1,2,3)$ were used. According to the plotted curves in these figures, we can conclude that these curves have periodic or quasi-periodic forms of wave packets, in which their amplitudes increase (see Figures 5 and 7) and decrease, as shown in Figure 6, with the passage of time until the waves behave in the form of stationary waves at the end of the examined period of time.

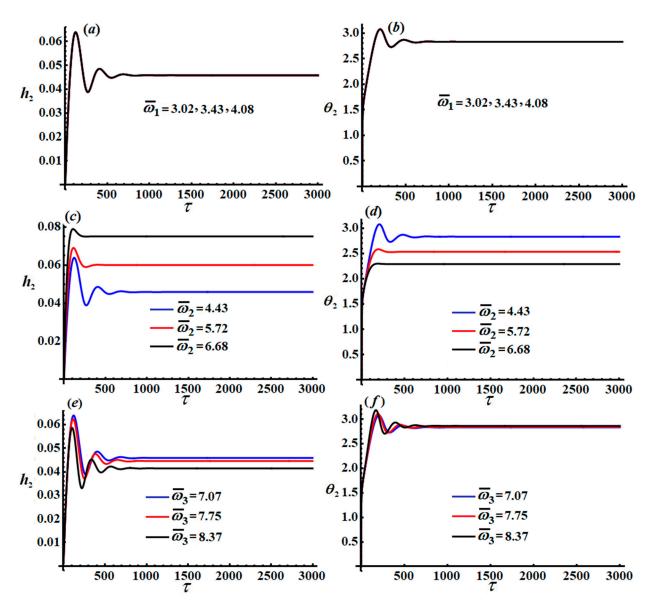


Figure 3. The variation of h_2 and θ_2 with τ : (**a**,**b**) at $\overline{\omega}_1 = (3.02, 3.43, 4.08)$, (**c**,**d**) at $\overline{\omega}_2 = (4.43, 5.72, 6.68)$, (**e**,**f**) at $\overline{\omega}_3 = (7.07, 7.75, 8.37)$.

To follow up on the vibrations of the examined system to investigate whether it is stable and to understand the specific transference of motion, the system of Equation (46) permits us to focus on this knowledge. The plotted trajectories of the modified amplitudes and phases are regarded as the best way to depict the system's behavior.

The track projections on specific space planes are plotted in Figures 8–10, when $\overline{\omega}_1=4.08$, $\overline{\omega}_2=5.72$, and $\overline{\omega}_3=8.37$, respectively. The curves of these figures have spiral forms toward one point, in which the green, black, and red solid points in these figures refer to a stable state. After the transient state, we find that all pathways tend to have steady-state behavior.

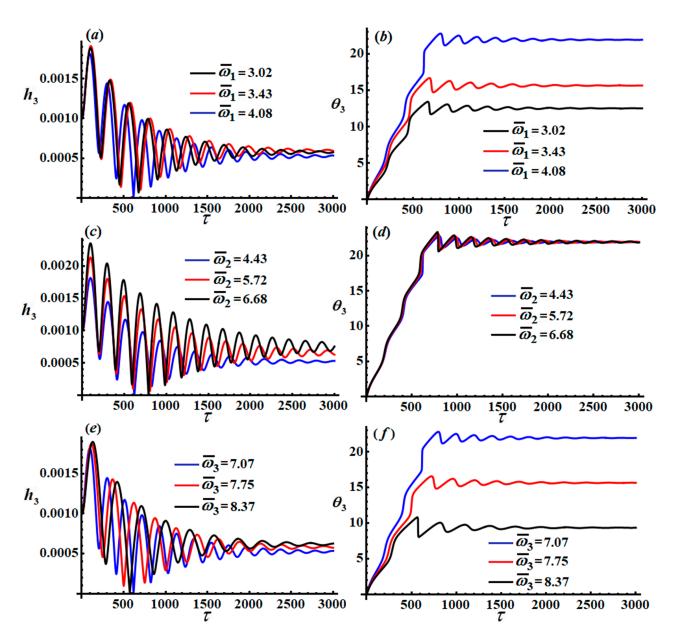


Figure 4. The time histories of the amplitude h_3 and the phase θ_3 : (**a**,**b**) at $\overline{\omega}_1 = (3.02, 3.43, 4.08)$, (**c**,**d**) at $\overline{\omega}_2 = (4.43, 5.72, 6.68)$, (**e**,**f**) at $\overline{\omega}_3 = (7.07, 7.75, 8.37)$.

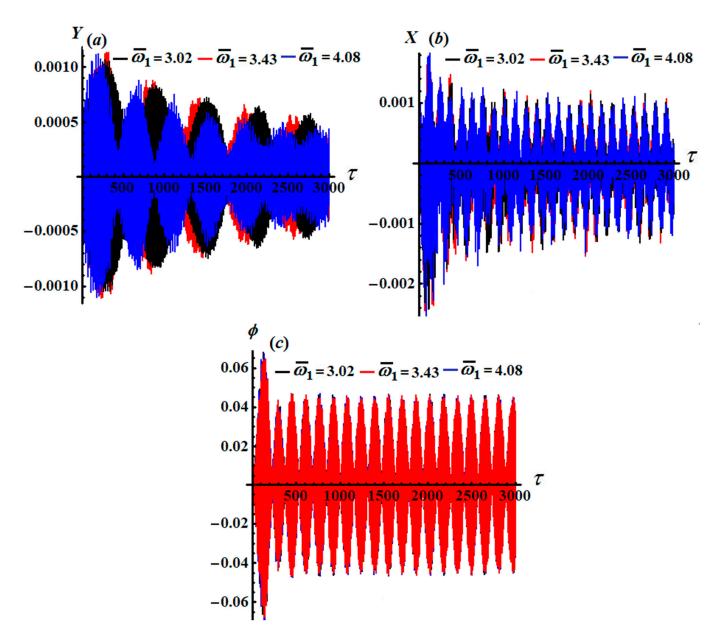


Figure 5. The change of the attained *Y*, *X*, and ϕ with time τ : (a–c) when $\overline{\omega}_1 = (3.02, 3.43, 4.08)$.

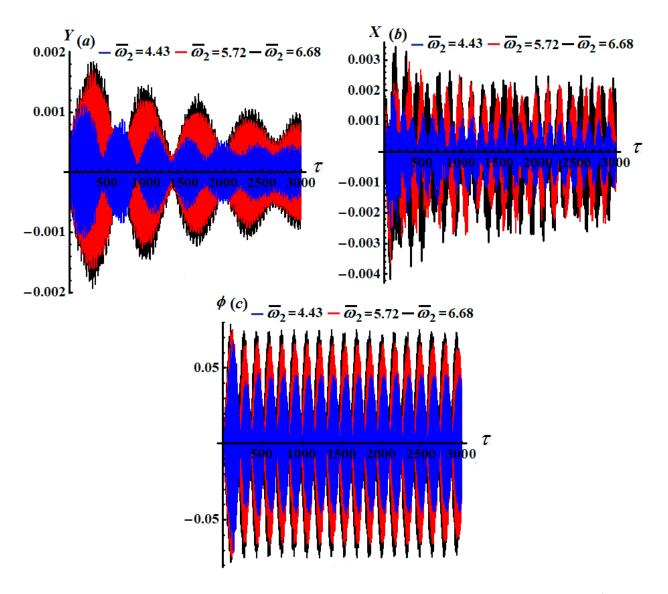


Figure 6. The time histories of the approximate solutions Y, X, and ϕ : (a–c) when $\overline{\omega}_2 = (4.43, 5.72, 6.68)$.

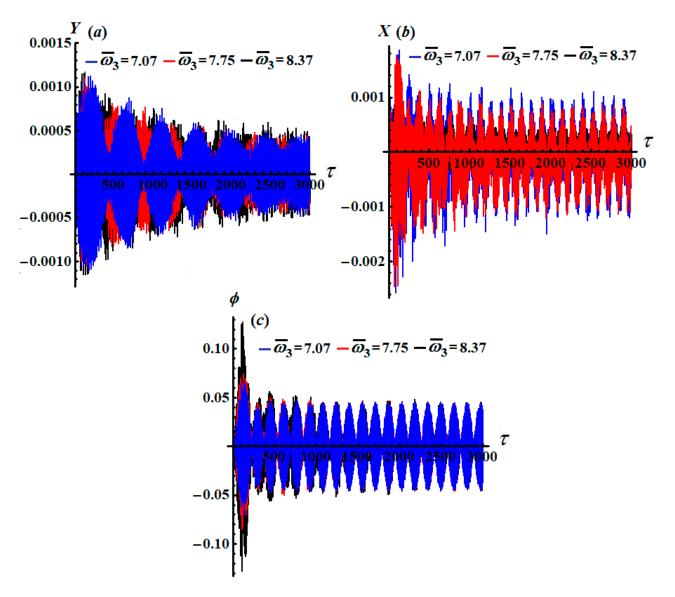


Figure 7. The variation of *Y*, *X*, and ϕ versus τ : (a–c) when $\overline{\omega}_3 = (7.07, 7.75, 8.37)$.

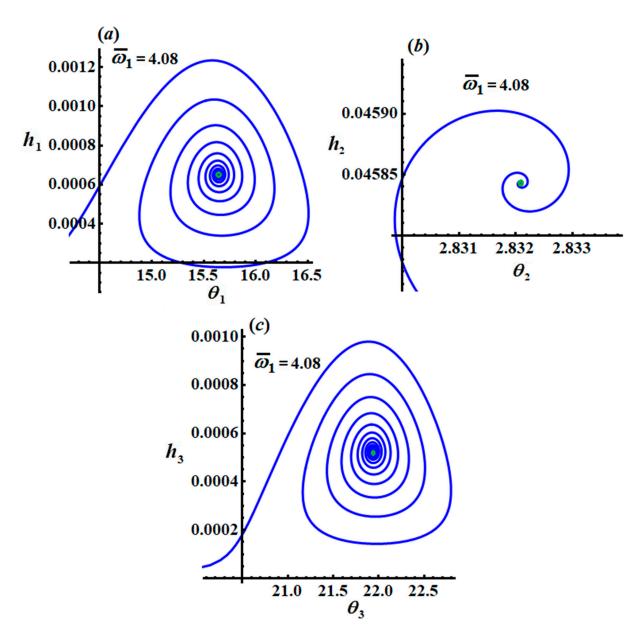


Figure 8. The amplitude modulation of h_1 , h_2 , h_3 as a function of θ_1 , θ_2 , θ_3 : (a–c) at $\overline{\omega}_1 = 4.08$.

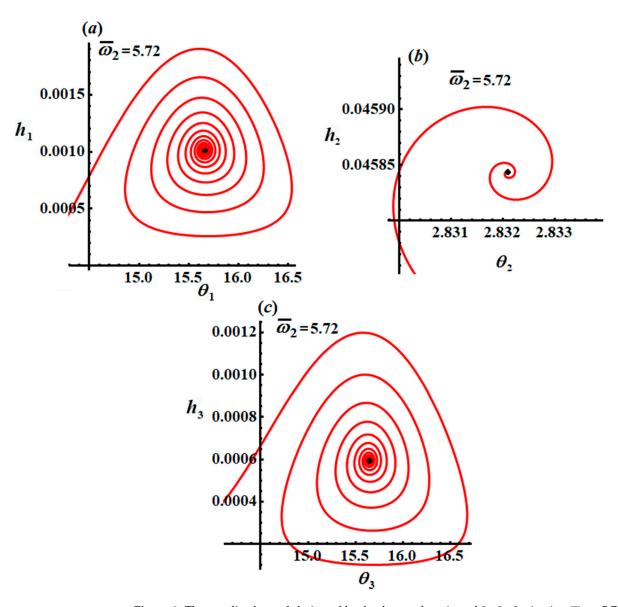


Figure 9. The amplitude modulation of h_1 , h_2 , h_3 as a function of θ_1 , θ_2 , θ_3 : (a–c) at $\overline{\omega}_2 = 5.72$.

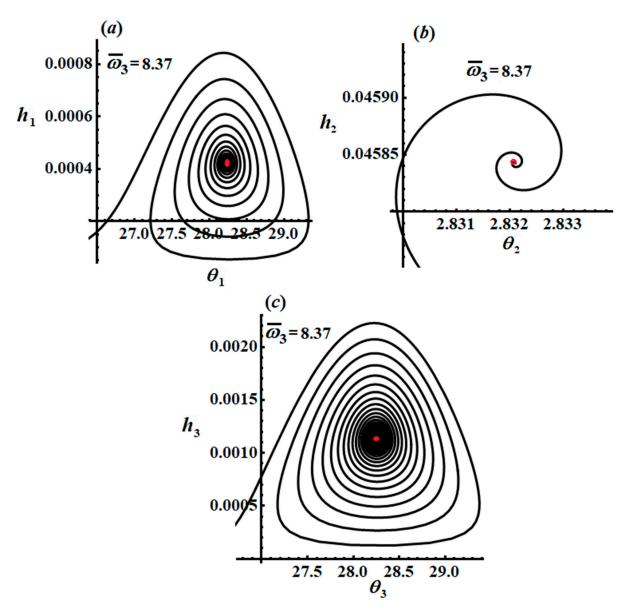


Figure 10. The amplitude modulation of h_1 , h_2 , h_3 as a function of θ_1 , θ_2 , θ_3 : (a–c) at $\overline{\omega}_3 = 8.37$.

4. Solutions in the Steady State

The main objective of this section is to examine the oscillations of the considered system in the steady state. It is known that this case is generated when the transient processes disappear due to the presence of damping [37,38]. Then, we consider the zero value of the left hand side of Equation (46), i.e., $\frac{d\theta_j}{dt}=0$, $\frac{dh_j}{dt}=0$ (j=1,2,3). Therefore, we can easily obtain the following system of six algebraic equations:

$$\begin{split} h_1\sigma_1 + \frac{\beta^2\omega_1^5h_1}{4(\omega_1^2 - \omega_2^2)^3} \left[-\omega_1^2 \left(4\omega_1^2 + 11 \right) + \omega_2^2 \left(7 - 4\omega_2^2 \right) + 8\omega_1^2\omega_2^2 \right] + \frac{f_1}{2\omega_1}\cos\theta_1 &= 0, \\ -\frac{1}{2}h_1c_1 + \frac{f_1}{2\omega_1}\sin\theta_1 &= 0, \\ h_2\sigma_2 - \frac{6\omega_1^2h_1^2h_2}{8(\omega_1^2 - 4)(\omega_1^2 - \omega_2^2)^2} \left(\omega_2^2 - 2\omega_1^2 + 1 \right) + \frac{h_2^3}{16\omega_2^2(\omega_2^2 - 4)} \left(\omega_2^4 - 25\omega_2^2 + 24 \right) \\ -\frac{6h_3^3h_2}{8(\omega_2^2 - 4)} \left(\omega_2^2 - 1 \right) + \frac{f_2}{2}\cos\theta_2 &= 0, \\ -\frac{1}{2}h_2c_2 + \frac{f_2}{2}\sin\theta_2 &= 0, \\ h_3\sigma_3 + \frac{\beta^2\omega_2^5h_3}{4(\omega_1^2 - \omega_2^2)^3} \left(\omega_2^2 - 3\omega_1^2 \right) + \frac{h_2^2h_3}{8\omega_2^2(\omega_2 + 2)} \left[3 + 2\omega_2(\omega_2 + 2) \right] + \frac{f_3}{2\omega_2}\cos\theta_3 &= 0, \\ -\frac{1}{2}h_3c_3 + \frac{f_3}{2\omega_2}\sin\theta_3 &= 0. \end{split}$$

A closer look into this system shows that if we remove the phases θ_j (j = 1, 2, 3), the following non-linear algebraic equations of amplitudes and frequencies are obtained:

$$f_{1}^{2} = 4\omega_{1}^{2} \{ [h_{1}\sigma_{1} + \frac{\beta^{2}\omega_{1}^{5}h_{1}}{4(\omega_{1}^{2} - \omega_{2}^{2})^{3}} \left(-\omega_{1}^{2} (4\omega_{1}^{2} + 11) + \omega_{2}^{2} (7 - 4\omega_{2}^{2}) + 8\omega_{1}^{2}\omega_{2}^{2} \right)]^{2} + \frac{1}{4}h_{1}^{2}c_{1}^{2} \},$$

$$f_{2}^{2} = 4 \{ [h_{2}\sigma_{2} - \frac{6\omega_{1}^{2}h_{1}^{2}h_{2}}{8(\omega_{1}^{2} - 4)(\omega_{1}^{2} - \omega_{2}^{2})^{2}} \left(\omega_{2}^{2} - 2\omega_{1}^{2} + 1 \right) + \frac{h_{2}^{3}}{16\omega_{2}^{2}(\omega_{2}^{2} - 4)} \left(\omega_{2}^{4} - 25\omega_{2}^{2} + 24 \right) - \frac{6h_{3}^{2}h_{2}}{8(\omega_{2}^{2} - 4)} \left(\omega_{2}^{2} - 1 \right)]^{2} + \frac{1}{4}h_{2}^{2}c_{2}^{2} \},$$

$$f_{3}^{2} = 4\omega_{2}^{2} \{ [h_{3}\sigma_{3} + \frac{\beta^{2}\omega_{2}^{5}h_{3}}{4(\omega_{1}^{2} - \omega_{2}^{2})^{3}} \left(\omega_{2}^{2} - 3\omega_{1}^{2} \right) + \frac{h_{2}^{2}h_{3}}{8\omega_{2}^{2}(\omega_{2} + 2)} \times (3 + 2\omega_{2}(\omega_{2} + 2))]^{2} + \frac{1}{4}h_{3}^{2}c_{3}^{2} \}.$$

$$(48)$$

For further investigation of the stability, we will examine the behavior of the dynamical system in a region close to the fixed points. To complete this task, we will consider the following forms of amplitudes and phases:

$$h_1 = h_{10} + h_{11}, \quad h_2 = h_{20} + h_{21}, \quad h_3 = h_{30} + h_{31}, \theta_1 = \theta_{10} + \theta_{11}, \quad \theta_2 = \theta_{20} + \theta_{21}, \quad \theta_3 = \theta_{30} + \theta_{31},$$
 (49)

where h_{10} , h_{20} , h_{30} , θ_{10} , θ_{20} , and θ_{30} are the solutions in the steady state, while h_{11} , h_{21} , h_{31} , θ_{11} , θ_{21} , and θ_{31} are the corresponding perturbations, which are assumed to be very small. The substitution of Equation (49) into Equation (46) yields the following equations:

$$h_{10} \frac{d\theta_{11}}{d\tau} = h_{11}\sigma_{1} - \frac{f_{1}}{2\omega_{1}}\theta_{11}\sin\theta_{10} + G_{1},$$

$$\frac{dh_{11}}{d\tau} = -\frac{1}{2}h_{11}c_{1} + \frac{f_{1}}{2\omega_{1}}\theta_{11}\cos\theta_{10},$$

$$h_{20} \frac{d\theta_{21}}{d\tau} = h_{21}\sigma_{2} - \frac{f_{2}}{2}\theta_{21}\sin\theta_{20} + G_{2},$$

$$\frac{dh_{21}}{d\tau} = -\frac{1}{2}h_{21}c_{2} + \frac{f_{2}}{2}\theta_{21}\cos\theta_{20},$$

$$h_{30} \frac{d\theta_{31}}{d\tau} = h_{31}\sigma_{3} - \frac{f_{3}}{2\omega_{2}}\theta_{31}\sin\theta_{30} + G_{3},$$

$$\frac{dh_{31}}{d\tau} = -\frac{1}{2}h_{31}c_{3} + \frac{f_{3}}{2\omega_{2}}\theta_{31}\cos\theta_{30},$$
(50)

where:

$$\begin{split} G_1 &= \frac{\beta^2 \omega_1^5 h_{11}}{4(\omega_1^2 - \omega_2^2)^3} \left[-\omega_1^2 \left(4\omega_1^2 + 11 \right) + \omega_2^2 \left(7 - 4\omega_2^2 \right) + 8\omega_1^2 \omega_2^2 \right], \\ G_2 &= -\frac{6(\omega_2^2 - 1)}{8(\omega_2^2 - 4)} \left(2h_{20}h_{30}h_{31} + h_{30}^2 h_{21} \right) \frac{3h_{20}^2 h_{21}}{16\omega_2^2 (\omega_2^2 - 4)} \left(\omega_2^4 - 25\omega_2^2 + 24 \right) \\ &- \frac{6\omega_1^2 \left(\omega_2^2 - 2\omega_1^2 + 1 \right)}{8(\omega_1^2 - 4) \left(\omega_1^2 - \omega_2^2 \right)^2} \left(2h_{20}h_{10}h_{11} + h_{10}^2 h_{21} \right), \\ G_3 &= \frac{\left[3 + 2\omega_2 (\omega_2 + 2) \right]}{8\omega_2^2 (\omega_2 + 2)} \left(2h_{30}h_{20}h_{21} + h_{20}^2 h_{31} \right) \\ &+ \frac{\beta^2 \omega_2^5 h_{31}}{4\left(\omega_1^2 - \omega_2^2 \right)^3} \left(\omega_2^2 - 3\omega_1^2 \right). \end{split}$$

Appl. Sci. **2022**, 12, 1737 20 of 35

Based on the minuteness of the perturbation functions h_{11} , h_{21} , h_{31} , θ_{11} , θ_{21} , and θ_{31} , we can express each solution in the form of a linear combination of $S_k e^{\lambda \tau}$ (k = 1, 2, ..., 6), where S_k and λ are constants and the eigenvalue of the unknown perturbation, respectively.

If the solutions in the steady state (fixed points) h_{10} , h_{20} , h_{30} , θ_{10} , θ_{20} , and θ_{31} are stable asymptotically, then the real parts of the roots of the following characteristic equation must be negative:

$$\lambda^6 + \Gamma_1 \lambda^5 + \Gamma_2 \lambda^4 + \Gamma_3 \lambda^3 + \Gamma_4 \lambda^2 + \Gamma_5 \lambda + \Gamma_6 = 0, \tag{51}$$

where Γ_k are functions depending on the parameters h_{10} , h_{20} , h_{30} , θ_{10} , θ_{20} , θ_{30} , f_1 , f_2 , and f_3 (see Appendix B).

Referring to the above, the substantial conditions for the stability of the solutions in the steady state can be written according to the criterion of Routh–Hurwitz [32] in the following forms:

$$\begin{split} &\Gamma_{1}>0,\ \Gamma_{1}\Gamma_{2}-\Gamma_{3}>0,\\ &\Gamma_{3}(\Gamma_{1}\Gamma_{2}-\Gamma_{3})+\Gamma_{1}(\Gamma_{5}-\Gamma_{1}\Gamma_{4})>0,\\ &\Gamma_{1}\left(\Gamma_{2}\Gamma_{3}\Gamma_{4}-\Gamma_{2}^{2}\Gamma_{5}+2\Gamma_{4}\Gamma_{5}-\Gamma_{3}\Gamma_{6}\right)+\Gamma_{3}(\Gamma_{2}\Gamma_{5}-\Gamma_{3}\Gamma_{4})+\Gamma_{1}^{2}\left(\Gamma_{2}\Gamma_{6}-\Gamma_{4}^{2}\right)-\Gamma_{5}^{2}>0,\\ &-\Gamma_{5}\left(\Gamma_{4}\left(-\Gamma_{1}\Gamma_{2}\Gamma_{3}+\Gamma_{3}^{2}+\Gamma_{1}^{2}\Gamma_{4}\right)+\Gamma_{1}\left(\Gamma_{2}^{2}-2\Gamma_{4}\right)\Gamma_{5}-\Gamma_{2}\Gamma_{3}\Gamma_{5}+\Gamma_{5}^{2}\right)\\ &+\left(\Gamma_{3}^{3}-\Gamma_{1}\Gamma_{3}\left(\Gamma_{2}\Gamma_{3}+3\Gamma_{5}\right)+\Gamma_{1}^{2}\left(\Gamma_{3}\Gamma_{4}+2\Gamma_{2}\Gamma_{5}\right)\right)\Gamma_{6}-\Gamma_{1}^{3}\Gamma_{6}^{2}>0,\\ &\Gamma_{6}\left(-\Gamma_{5}\left(\Gamma_{4}\left(-\Gamma_{1}\Gamma_{2}\Gamma_{3}+\Gamma_{3}^{2}+\Gamma_{1}^{2}\Gamma_{4}\right)+\Gamma_{1}\left(\Gamma_{2}^{2}-2\Gamma_{4}\right)\Gamma_{5}-\Gamma_{2}\Gamma_{3}\Gamma_{5}+\Gamma_{5}^{2}\right)\\ &+\left(\Gamma_{3}^{3}-\Gamma_{1}\Gamma_{3}\left(\Gamma_{2}\Gamma_{3}+3\Gamma_{5}\right)+\Gamma_{1}^{2}\left(\Gamma_{3}\Gamma_{4}+2\Gamma_{2}\Gamma_{5}\right)\right)\Gamma_{6}-\Gamma_{1}^{3}\Gamma_{6}^{2}\right)>0. \end{split}$$

5. Non-Linear Analysis of Stability

The main aim of this section is to investigate the stability analysis of the considered system using the non-linear stability approach of Routh–Hurwitz. The examined system is exposed to various forces and moments, such as the excited harmonic forces F_1 , F_3 and the moment M_{ϕ} . It is found that the natural frequencies $\overline{\omega_j}$ (j=1,2,3), damping coefficients c_j , and the parameters of detuning perform a crucial destabilizing role in the criteria's stability. To plot the stability diagrams of the system of Equation (46), the previous values of the different parameters are used. The modified amplitudes h_j (j=1,2,3) are shown with the detuning parameter σ_1 in Figures 11–14 for different values of $\overline{\omega_j}$ when $\sigma_2=\sigma_3=0$. The outlined curves of these figures contain the possible fixed points. Resonance curves are plotted in Figures 11–14 according to the previous data of parameters.

Each of the resonance curves has different stable and unstable regions with the various values of the natural frequencies $\overline{\omega}_1$ and $\overline{\omega}_2$ (see Figures 11–14). More precisely, the inspection of parts of Figure 11 shows that the instability and stability ranges are $-0.1 < \sigma_1 < 0.009$ and $0.009 \le \sigma_1 < 0.1$, respectively, as indicated in Figure 11 in blue. On the other hand, when $\overline{\omega}_1 = 3.43$, the red curves represent the instability and stability ranges of $-0.1 < \sigma_1 < 0.012$ and $0.012 \le \sigma_1 < 0.1$, respectively, while the black curves represent the areas of instability and stability when $\overline{\omega}_1 = 3.02$, which are $-0.1 < \sigma_1 < 0.014$ and $0.014 \le \sigma_1 < 0.1$, respectively. The included curves of each part have different fixed points associated with the different values of $\overline{\omega}_1$, as indicated in Figure 11. Moreover, the instability regions decrease with an increase in the value of $\overline{\omega}_1$, due to the impact of the natural frequency $\overline{\omega}_1$.

Figure 12 illustrates the different ranges of stability criterion, where the instability and stability areas, indicated in blue, are determined according to the ranges $-0.1 < \sigma_1 < 0.009$ and $0.009 \le \sigma_1 < 0.1$, respectively. At $\overline{\omega}_2 = 5.72$, the red curves show the instability and stability areas with ranges $-0.1 < \sigma_1 < 0.021$ and $0.021 \le \sigma_1 < 0.1$, respectively, while the black curves show the instability and stability areas at $\overline{\omega}_2 = 6.68$, which are $-0.1 < \sigma_1 < 0.033$ and $0.033 \le \sigma_1 < 0.1$, respectively.

Appl. Sci. 2022, 12, 1737 21 of 35

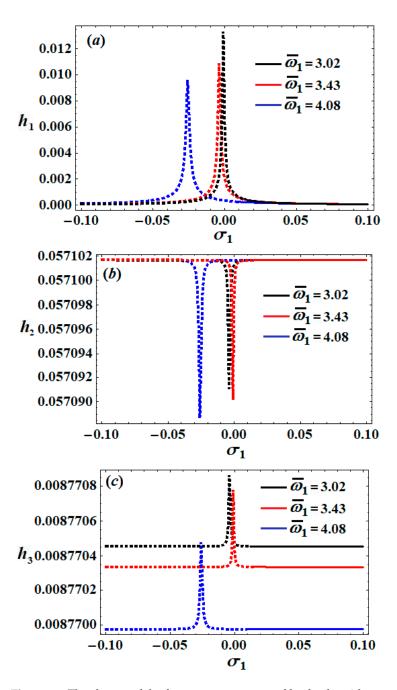


Figure 11. The change of the frequency responses of h_1 , h_2 , h_3 with σ_1 at $\sigma_2 = 0$, $\sigma_3 = 0$: (a–c) when $\overline{\omega}_1 = (3.02, 3.43, 4.08)$.

According to the calculations of the graphed curves in Figures 13 and 14, we can state that three different peak fixed points are produced when $\overline{\omega}_2$ has different values for the resonance curves of h_2 and h_3 , which are varied with σ_1 . The instability and the stability areas become $-0.1 < \sigma_1 < 0.009$ and $0.009 \le \sigma_1 < 0.1$, respectively, denoted in blue (see Figures 13 and 14), while at $\overline{\omega}_2 = 5.72$, the red curves indicate the instability and stability areas $-0.1 < \sigma_1 < 0.021$ and $0.021 \le \sigma_1 < 0.1$, respectively. On the other hand, the black curves represent the areas of instability and stability when $\overline{\omega}_2 = 6.68$, which are $-0.1 < \sigma_1 < 0.033$ and $0.033 \le \sigma_1 < 0.1$, respectively.

Appl. Sci. 2022, 12, 1737 22 of 35

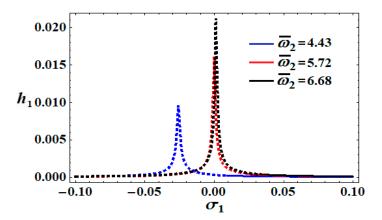


Figure 12. The variation of the frequency response h_1 with σ_1 at $\sigma_2=0$, $\sigma_3=0$ when $\overline{\omega}_2=(4.43,5.72,6.68)$.

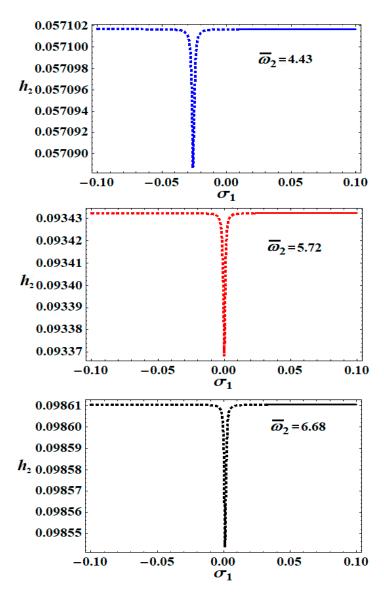


Figure 13. The variation of the frequency response h_2 with σ_1 at $\sigma_2 = 0$, $\sigma_3 = 0$ when $\overline{\omega}_2 = (4.43, 5.72, 6.68)$.

Appl. Sci. 2022, 12, 1737 23 of 35

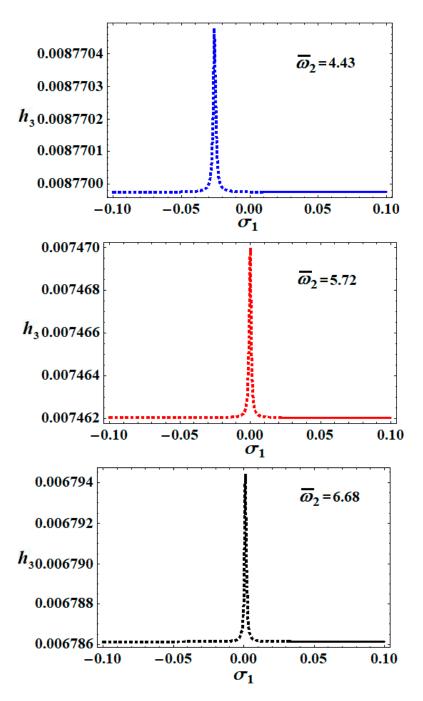


Figure 14. The variation of the frequency responses h_3 with σ_1 at $\sigma_2 = 0$, $\sigma_3 = 0$ when $\overline{\omega}_2 = (4.43, 5.72, 6.68)$.

To clarify the properties of the non-linear amplitudes of the system of Equations (46) and to examine their stabilities, we consider the following transformations [39]:

$$A_{j} = [U_{j}(\tau_{1}, \tau_{2}) + iV_{j}(\tau_{1}, \tau_{2})] e^{i\widetilde{\sigma}_{j}\tau_{1}}; \quad (j = 1, 2, 3)$$
(53)

where:

$$U_j = \varepsilon u_j, \quad V_j = \varepsilon v_j.$$

Appl. Sci. 2022, 12, 1737 24 of 35

Substituting the operators (13) and the previous transformation (53) into the system of the ODE (46), we can equate the real parts and the imaginary parts with zero to obtain of the following system:

$$\frac{du_{1}}{d\tau} = v_{1} \left\{ \sigma_{1} + G_{4} \left[-\omega_{1}^{2} \left(4\omega_{1}^{2} + 11 \right) + \omega_{2}^{2} \left(7 - 4\omega_{2}^{2} \right) + 8\omega_{1}^{2} \omega_{2}^{2} \right] \right\} - \frac{c_{1}}{2} u_{1},
\frac{dv_{1}}{d\tau} = u_{1} \left\{ \sigma_{1} + G_{4} \left[-\omega_{1}^{2} \left(4\omega_{1}^{2} + 11 \right) + \omega_{2}^{2} \left(7 - 4\omega_{2}^{2} \right) + 8\omega_{1}^{2} \omega_{2}^{2} \right] \right\} + \frac{c_{1}}{2} v_{1} - \frac{f_{1}}{4\omega_{1}},
\frac{du_{2}}{d\tau} = v_{2} \left[\sigma_{2} - G_{5} \left(u_{1}^{2} + v_{1}^{2} \right) + G_{6} \left(u_{2}^{2} + v_{2}^{2} \right) + G_{7} \left(u_{3}^{2} + v_{3}^{2} \right) \right] - \frac{c_{2}}{2} u_{2},
\frac{dv_{2}}{d\tau} = u_{2} \left[\sigma_{2} + G_{5} \left(u_{1}^{2} + v_{1}^{2} \right) - G_{6} \left(u_{2}^{2} + v_{2}^{2} \right) - G_{7} \left(u_{3}^{2} + v_{3}^{2} \right) \right] - \frac{c_{2}}{2} v_{2} - \frac{f_{2}}{4},
\frac{du_{3}}{d\tau} = v_{3} \left[\sigma_{3} + G_{8} + G_{9} \left(u_{2}^{2} + v_{2}^{2} \right) \right] - \frac{c_{3}}{2} u_{3},
\frac{dv_{3}}{d\tau} = u_{3} \left[\sigma_{3} - G_{8} - G_{9} \left(u_{2}^{2} + v_{2}^{2} \right) \right] - \frac{c_{3}}{2} v_{3} - \frac{f_{3}}{4\omega_{2}},$$
(54)

where:

$$\begin{split} G_4 &= \frac{\beta^2 \omega_1^5}{4(\omega_1^2 - \omega_2^2)^3}, \quad G_5 &= \frac{3\omega_1^4(\omega_2^2 - 2\omega_1^2 + 1)^2}{(\omega_1^2 - 4)(\omega_1^2 - \omega_2^2)^2}, \quad G_6 &= \frac{(\omega_2^4 - 25\omega_2^2 + 24)}{4\omega_2^2(\omega_2^2 - 4)}, \\ G_7 &= \frac{3(\omega_2^2 - 1)}{8(\omega_2^2 - 4)}, \quad G_8 &= \frac{\beta^2 \omega_2^5}{4(\omega_1^2 - \omega_2^2)^3}, \quad G_9 &= \frac{[3 + 2\omega_2(\omega_2 + 2)]}{8\omega_2^2(\omega_2 + 2)}. \end{split}$$

The modified amplitudes can be subsequently rationalized through the time in various parametric regions; the properties of the amplitudes are presented in phase plane curves shown in Figures 15–20, taking into account the data from previously used parameters.

Parts of Figures 15–20 explore the changing of the new justified phases u_j and v_j (j=1,2,3), as stated in the system of Equation (54), via τ as shown in parts (a) and (b). The projections of the modulation equation trajectories on the phase planes u_jv_j are graphed in part (c) of these figures. The indicated curves of Figures 15–20 are calculated when $\overline{w}_1=(3.02,3.43,4.08)$ and $\overline{w}_2=(4.43,5.72,6.68)$, respectively, besides the values of the detuning parameters $\sigma_1=0.01$, $\sigma_2=0.02$, and $\sigma_3=0.03$.

The inspection of parts of Figures 15 and 18 shows the time histories of u_1 , v_1 and the projections of the modulation equation trajectory on the phase plane u_1v_1 . It is clear that u_1 , v_1 and u_1v_1 increase gradually when time increases, and they behave in the form of a straight line due to the system of Equation (54). Conversely, the decay behavior of the waves describing the variation of u_2 , v_2 , u_3 , and v_3 is shown in Figures 16a,b, 17a,b, 19a,b, and 20a,b, for different values of \overline{w}_1 and \overline{w}_2 . Spiral curves are plotted in the planes u_2v_2 and u_3v_3 in Figure 16c. Figure 16c in line with the equations of the system of Equation (54).

Appl. Sci. 2022, 12, 1737 25 of 35

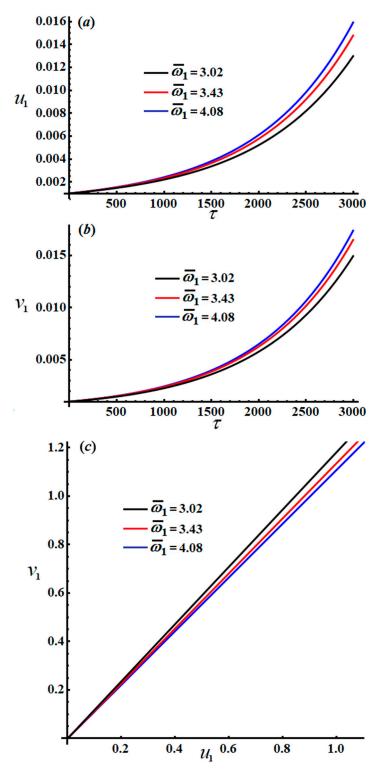


Figure 15. The modified amplitudes via τ and the projections of the modulation equation tracks on the phase plane u_1v_1 : (a–c) when $\overline{\omega}_1=(3.02,3.43,4.08)$.

Appl. Sci. 2022, 12, 1737 26 of 35

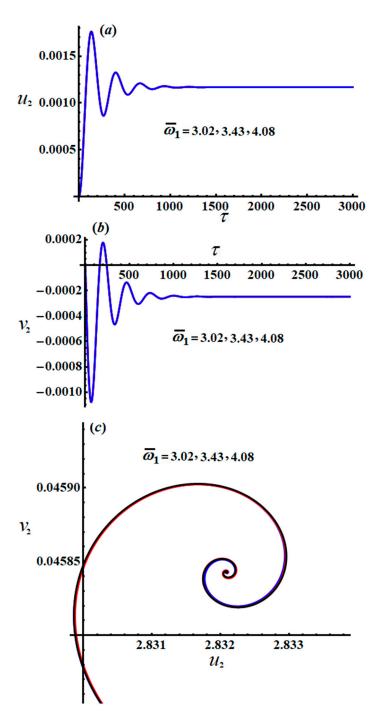


Figure 16. The modified amplitudes via τ and the projections of the modulation equation tracks on the phase plane u_2v_2 : (a–c) when $\overline{\omega}_1=(3.02,3.43,4.08)$.

Appl. Sci. 2022, 12, 1737 27 of 35

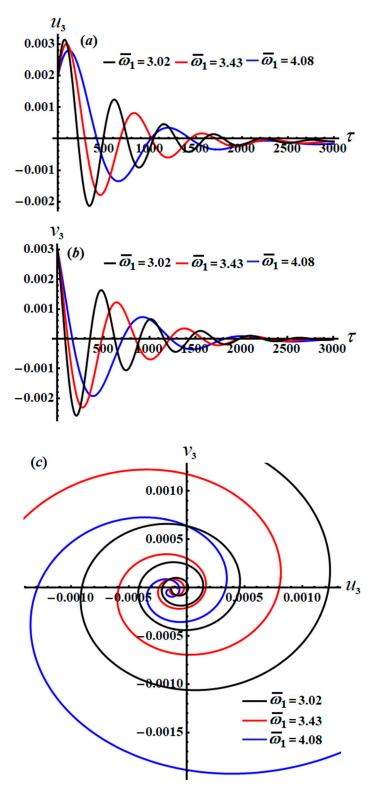


Figure 17. The modified amplitudes via τ and the projections of the modulation equation tracks on the phase plane u_3v_3 : (a–c) when $\overline{\omega}_1=(3.02,3.43,4.08)$.

Appl. Sci. 2022, 12, 1737 28 of 35

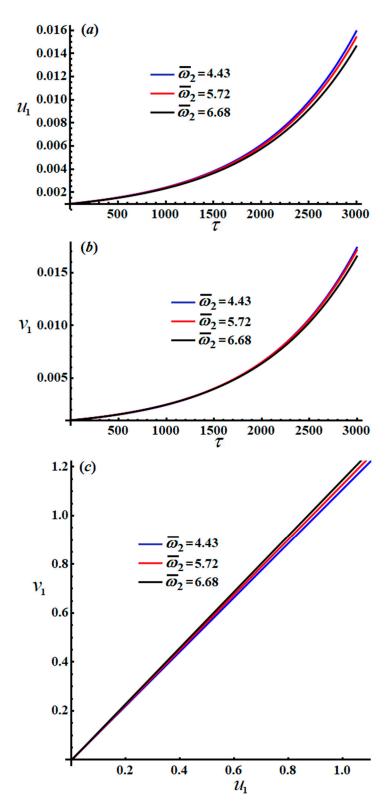


Figure 18. The modified amplitudes via τ and the projections of the modulation equation tracks on the phase plane u_1v_1 : (a–c) when $\overline{w}_2=(4.43,5.72,6.68)$.

Appl. Sci. 2022, 12, 1737 29 of 35

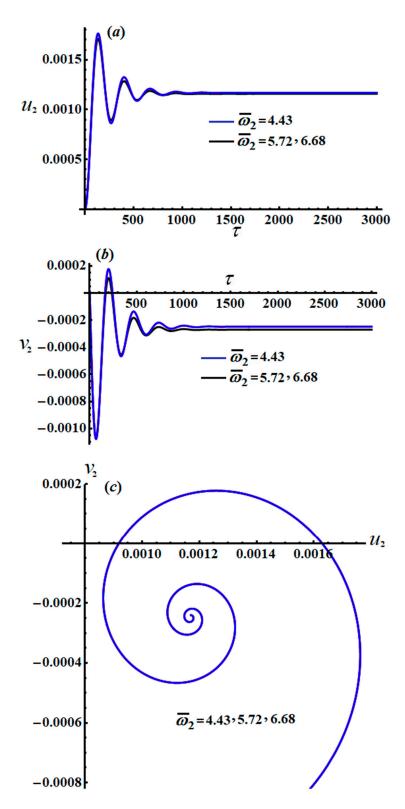


Figure 19. The modified amplitudes via τ and the projections of the modulation equation tracks on the phase plane u_2v_2 : (**a**–**c**) when $\overline{\omega}_2=(4.43,5.72,6.68)$.

Appl. Sci. 2022, 12, 1737 30 of 35

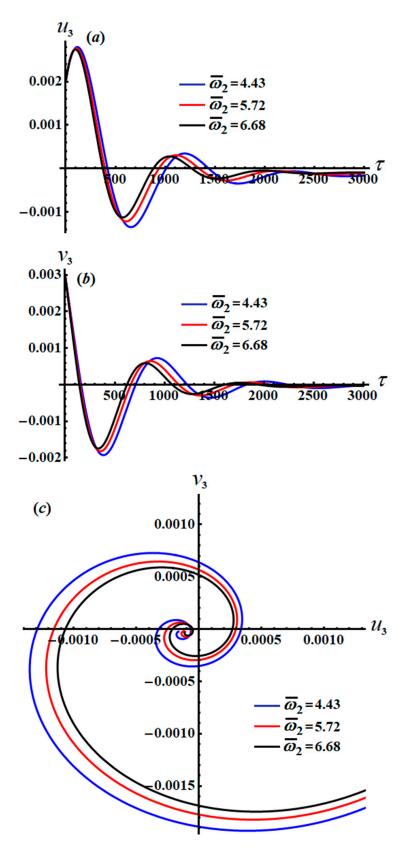


Figure 20. The modified amplitudes via τ and the projections of the modulation equation tracks on the phase plane u_3v_3 : (a–c) when $\overline{\omega}_2=(4.43,5.72,6.68)$.

Appl. Sci. 2022, 12, 1737 31 of 35

6. Conclusions

This work focused on the dynamical motion of a novel three DOF auto-parametric system consisting of the main motion of a non-linear Duffing oscillator and the secondary motion of a spring pendulum. The governing EOM of the system were obtained using Lagrange's equations and solved using PTMS up to the third approximation. The solvability conditions and the equations of the modulations were obtained in view of the examined primary external resonance case. The curves of time histories and resonance were drawn, taking into consideration the selected values of some data. The non-linear analysis of the solutions in the steady state was presented and interpreted. The stability and instability areas were plotted to clarify their corresponding regions. The properties of the non-linear amplitudes of the modulation system and their stabilities were clarified and examined. The achieved results of this work can be applied to deal with the vibration of swaying buildings and to reduce the vibration of rotor dynamics, as well as in the fields of mechanics and space engineering. These outcomes generalized those of previous works in [5,31] for the absence of an applied force and moment in the unstarched arm of a pendulum.

Author Contributions: Conceptualization, T.S.A. and R.S.; formal analysis, T.S.A., A.A. and A.S.E.; funding acquisition, R.S.; investigation, T.S.A., A.A. and A.S.E.; methodology, T.S.A. and R.S.; project administration, R.S.; resources, T.S.A.; software, T.S.A. and A.S.E.; supervision, T.S.A. and A.A.; validation, T.S.A. and R.S.; Writing—original draft, A.S.E.; Writing—review and editing, T.S.A., R.S. and A.A. All authors have read and agreed to the published version of the manuscript.

Funding: This work was supported by the Ministry of Science and Higher Education in Poland, 0612/SBAD/3576.

Institutional Review Board Statement: Not applicable.

Informed Consent Statement: Not applicable.

Data Availability Statement: Data sharing does not apply to this article as no datasets were generated or analyzed during the current study.

Conflicts of Interest: The authors declare that they have no conflict of interest.

Appendix A

```
\begin{split} &d_1 = \omega_1 \{ 2\omega_1^4(\omega_2 - 2)\omega_2 + 2\omega_1^3(\omega_2 - 1)^2(\omega_2 + 1) + \omega_2(\omega_2 - 2)(2\omega_2 - 1) \\ &\times (\omega_2^2 + 1) + \omega_1^2 [-5 + \omega_2(24 + \omega_2(-21 - 2(\omega_2 - 4)\omega_2))] - 2\omega_1(\omega_2 - 1) \\ &\times [1 + \omega_2(-7 + \omega_2(6 + (\omega_2 - 3)\omega_2))] \}, \\ &d_2 = (\omega_1 - 2)^2 [1 - (1 - \omega_1 - \omega_2)^2] \omega_2(\omega_1^2 - \omega_2^2), \\ &d_3 = \omega_1 \{ 2\omega_1^4(\omega_2 - 2)\omega_2 - 2\omega_1^3(\omega_2 - 1)^2(\omega_2 + 1) + \omega_2(\omega_2 - 2)(2\omega_2 - 1) \\ &\times (\omega_2^2 + 1) + 2\omega_1(\omega_2 - 1)[1 + \omega_2(-7 + \omega_2(6 + (\omega_2 - 3)\omega_2))] \}, \\ &d_4 = (\omega_1 + 2)(\omega_2 - 2)\omega_2(\omega_1^2 - \omega_2^2)[1 - (1 + \omega_1 - \omega_2)^2]^2, \\ &d_5 = \omega_1^3 [-1 - 6\omega_1 - 10\omega_1^2 + 4\omega_1^4 - (1 + 6\omega_1 - 4\omega_1^2)\omega_2^2], \\ &d_6 = (\omega_1 + 2)(1 + 2\omega_1)^2(\omega_1^2 - \omega_2^2)^2[1 - (1 + 2\omega_1)^2], \\ &d_7 = \omega_1 \{ -2\omega_1^5(\omega_2 - 1)(\omega_2 + 1)^2 + 2\omega_1^6\omega_2(\omega_1 + 2) + \omega_2^3(\omega_2^2 + 1)[1 + \omega_2(2 + \widetilde{\beta}\omega_2)] - \omega_1^4 \{ 5 + \omega_2[24 + \omega_2(21 + 4\omega_2(\omega_2 + 3))] \} + 2\omega_1^3(\omega_2 + 1)\{1 + \omega_2[7 + \omega_2(5 + \omega_2 + 2\omega_2))] \} \\ &-2\omega_2^4\omega_1[1 + \omega_2[8 + \omega_2(13 + \omega_2(9 + \widetilde{\beta}(\omega_2 + 2) + \omega_2(\omega_2 + 4)))]] \}, \end{split}
```

Appl. Sci. **2022**, 12, 1737 32 of 35

$$\begin{split} &d_8 = (\omega_1 - 2)(\omega_2 + 2)\omega_2 \big(\omega_1^2 - \omega_2^2\big)^2 [1 - (1 - \omega_1 + \omega_2)^2)], \\ &d_9 = \omega_1 \{2\omega_1^5(\omega_2 - 1)(\omega_2 + 1)^2 + 2\omega_1^6\omega_2(\omega_1 + 2) + \omega_2^3(\omega_2^2 + 1)(1 + \omega_2(2 + \widetilde{\beta}\omega_2)) \\ &- \omega_1^4 [5 + \omega_2(24 + \omega_2(21 + 4\omega_2(\omega_2 + 3)))] - 2\omega_1^3(\omega_2 + 1)[1 + \omega_2(7 + \omega_2) \\ &\times (5 + \omega_2(3 + 2\omega_2)))] + \omega_1^2\omega_2 [-2 + \omega_2^2 [20 + \omega_2(16 + \omega_2(-\widetilde{\beta}(\omega_2 + 2) + 2(3 + \omega_2)))]] \\ &+ 2\omega_2^2\omega_1 [1 + \omega_2(8 + \omega_2(13 + \omega_2(9 + \widetilde{\beta}(\omega_2 + 2) + \omega_2(\omega_2 + 4))))]], \\ &d_{10} = (\omega_2 + 2)\omega_2 \big(\omega_2^2 - \omega_1^2\big)^2 [1 - (1 + \omega_1 + \omega_2)^2], \\ &d_{11} = \omega_1 \big[-3 - 4\omega_1 + \omega_1^2 + 4\omega_1^3 + \omega_1^4 - (1 + \omega_1)(3 + \omega_1)\omega_2^2\big], \\ &d_{12} = (\omega_1 + 2)\big(\omega_2^2 - \omega_1^2\big)^2, \\ &d_{13} = \omega_1 \Big\{-1 + \frac{1}{2}\omega_1 [4 - \omega_1(4 + (2 + \omega_1)\omega_1)] + \frac{1}{2}[-2 + (2 + \omega_1)\omega_1]\omega_2^2\Big\}, \\ &d_{14} = (\omega_1 - 2)\big(\omega_1^2 - \omega_2^2\big) [\omega_2^2 - (2 - \omega_1)^2], \\ &d_{15} = \omega_1 \Big\{-1 + \frac{\omega_1}{2}[-4 + \omega_1(-4 + (2 - \omega_1)\omega_1)] + \frac{1}{2}[-2 + (\omega_1 - 2)\omega_1]\omega_2^2\Big\}, \\ &d_{16} = (\omega_1 + 2)\big(\omega_1^2 - \omega_2^2\big) [\omega_2^2 - (2 + \omega_1)^2], \\ &d_{17} = [-1 + (2 - 3\omega_2)\omega_2], \\ &d_{18} = \omega_2(\omega_2 - 2)[\omega_2^2 - (2 - \omega_2)^2], \\ &d_{19} = 1 + (2 + 3\omega_2)\omega_2, \\ &d_{20} = \omega_2(\omega_2 + 2)[\omega_2^2 - (2 + \omega_2)^2]. \end{split}$$

Appendix B

$$\begin{split} &\Gamma_1 = \frac{1}{2} \big[c_1 + c_2 + c_3 + \frac{f_1 \sin\theta_{10}}{h_{10}\omega_1} + \frac{f_2 \sin\theta_{20}}{h_{20}} + \frac{f_3 \sin\theta_{30}}{h_{30}\omega_2} \big], \\ &\Gamma_2 = \frac{1}{h_{10}h_{20}h_{30}\omega_1\omega_2} \big\{ f_1 \big[\frac{1}{4} \sin\theta_{10} \sin\theta_{30}h_{20}f_3 + h_{30} \big(\frac{1}{4} \sin\theta_{10} \sin\theta_{20}f_2 + h_{20} \big(\frac{1}{4} \sin\theta_{10}c_1 \\ &+ \frac{1}{4} \sin\theta_{10}c_2 + \frac{1}{4} \sin\theta_{10}c_3 - \frac{1}{2} \cos\theta_{10}\nu_1 - \frac{1}{2} \cos\theta_{10}\sigma_1 \big) \big) \omega_2 \big] \\ &+ h_{30} \left(\frac{1}{4} \sin\theta_{20}c_1 + \frac{1}{4} \sin\theta_{20}c_2 + \frac{1}{4} \sin\theta_{20}c_3 + \frac{1}{2} \cos\theta_{20}\nu_2 h_{30}^2 - \frac{1}{2} \cos\theta_{20}\nu_3 h_{20}^2 \\ &- \frac{1}{2} \cos\theta_{20}\nu_4 h_{10}^2 - \frac{1}{2} \cos\theta_{20}\sigma_2 \big) \omega_2 \big) \\ &+ h_{20} \left(f_3 \left(\frac{1}{4} \sin\theta_{30}c_3 - \frac{1}{2} \cos\theta_{30} \left(\nu_5 h_{20}^2 + \nu_6 + \sigma_3 \right) \right) \\ &+ c_1 \left(\frac{1}{4} \sin\theta_{30}f_3 + \frac{1}{4} (c_2 + c_3)h_{30}\omega_2 + \frac{1}{4}c_2 (\sin\theta_{30}f_3 + c_3h_{30}\omega_2) \right) \big] \big\}, \end{split}$$

$$\begin{split} &\Gamma_{3} = \frac{1}{8h_{10}h_{20}h_{30}\omega_{1}\omega_{2}} \big\{ f_{1} \big(f_{2} \big(\sin\theta_{10} \sin\theta_{20} \sin\theta_{30} f_{3} + h_{30} \big(\sin\theta_{10} \sin\theta_{20} c_{1} + h_{30} \big(\sin\theta_{10} \sin\theta_{20} c_{2} + h_{30} \big(\sin\theta_{10} \sin\theta_{20} c_{3} - 2\cos\theta_{10} \sin\theta_{20} v_{1} + 2\cos\theta_{10} \sin\theta_{20} h_{30}^{2} v_{2} - 2\cos\theta_{20} \sin\theta_{10} h_{20}^{2} v_{3} \\ &- 2\cos\theta_{20} \sin\theta_{10} h_{10}^{2} v_{4} - 2\cos\theta_{10} \sin\theta_{20} \sigma_{1} - 2\cos\theta_{20} \sin\theta_{10} \sigma_{2} \big) \, \omega_{2} \big) + h_{20} \big(\sin\theta_{10} \sin\theta_{30} c_{3} f_{3} \\ &- 2\cos\theta_{10} \sin\theta_{30} f_{3} v_{1} - 2\cos\theta_{30} \sin\theta_{10} f_{3} h_{20}^{2} v_{5} - 2\cos\theta_{30} \sin\theta_{10} f_{3} v_{6} - 2\cos\theta_{10} \sin\theta_{30} f_{3} \sigma_{1} \\ &- 2\cos\theta_{30} \sin\theta_{10} f_{3} \sigma_{3} - 2\cos\theta_{10} c_{3} h_{30} \sigma_{1} \omega_{2} - 2\cos\theta_{10} c_{3} h_{30} v_{1} \omega_{2} + c_{3} \sin\theta_{10} \big(\sin\theta_{30} f_{3} + (c_{2} + c_{3}) h_{30} \omega_{2} \big) + c_{2} \big(\sin\theta_{10} \sin\theta_{30} f_{3} + h_{30} \big(c_{3} \sin\theta_{10} - 2\cos\theta_{10} \big(v_{1} + \sigma_{1} \big) \big) \omega_{2} \big) \big) \\ &+ h_{10} \omega_{1} \big(c_{2} \big(f_{3} h_{20} \big(\sin\theta_{30} c_{3} - 2\cos\theta_{30} \big(h_{20}^{2} v_{5} + v_{6} + \sigma_{3} \big) \big) + \sin\theta_{20} f_{2} \big(\sin\theta_{30} f_{3} + c_{3} h_{30} \omega_{2} \big) \big) \\ &+ f_{2} \big(f_{3} \big(2\cos\theta_{20} \sin\theta_{30} h_{30}^{2} v_{2} - 2\cos\theta_{20} \sin\theta_{30} h_{10}^{2} v_{4} + h_{20}^{2} \big(-2\cos\theta_{20} \sin\theta_{30} v_{3} - 2\cos\theta_{30} \big) \\ &\times \sin\theta_{20} v_{5} \big) - 2\cos\theta_{30} \sin\theta_{20} v_{6} - 2\cos\theta_{20} \sin\theta_{30} \sigma_{2} - 2\cos\theta_{30} \sin\theta_{20} \sigma_{3} \big) + c_{3} \big[\sin\theta_{20} \big(h_{30}^{2} v_{2} - h_{20}^{2} v_{3} - h_{10}^{2} v_{4} - \sigma_{2} \big) \omega_{2} \big] \big) + c_{1} \big(f_{2} \big(\sin\theta_{20} \sin\theta_{30} f_{3} + h_{30} \big) \\ &\times \big(\sin\theta_{20} c_{2} + \sin\theta_{20} c_{3} + 2\cos\theta_{20} \big(h_{30}^{2} v_{2} - h_{20}^{2} v_{3} - h_{10}^{2} v_{4} - \sigma_{2} \big) \omega_{2} \big] \big) + h_{20} \big(f_{3} \big(\sin\theta_{30} c_{3} + h_{30} \big) \\ &\times \big(\sin\theta_{20} c_{2} + \sin\theta_{20} c_{3} + 2\cos\theta_{20} \big(h_{30}^{2} v_{2} - h_{20}^{2} v_{3} - h_{10}^{2} v_{4} - \sigma_{2} \big) \omega_{2} \big) \big) + h_{20} \big(f_{3} \big(\sin\theta_{30} c_{3} + 2\cos\theta_{30} \big) + 2c_{2} \big(\sin\theta_{30} f_{3} + c_{3} h_{30} \omega_{2} \big) \big) \big) \big\},$$

$$\begin{split} &\Gamma_4 = \frac{1}{h_{10}h_{20}h_{30}\omega_1\omega_2} \big\{ \frac{1}{16}\sin\theta_{10}\sin\theta_{20}\sin\theta_{30}c_3f_1f_2f_3 - \frac{1}{8}[\nu_1f_1f_3\cos\theta_{10}\sin\theta_{30}\\ &\times (f_2\sin\theta_{20} - c_3h_{20}) + f_1f_2f_3\cos\theta_{20}\sin\theta_{10}\sin\theta_{30} \left(h_{30}^2\nu_2 - h_{20}^2\nu_3\right) - f_1f_2f_3\sin\theta_{10}\\ &\times \left(\cos\theta_{20}\sin\theta_{30}h_{10}^2\nu_4 + \cos\theta_{30}\sin\theta_{20}h_{20}^2\nu_5\right) + f_1f_3\cos\theta_{30} \left(\cos\theta_{10}h_{20}^3\nu_1\nu_5 - \sin\theta_{10}\right)\\ &\times \sin\theta_{20}f_2\nu_6\right) + f_1f_3\cos\theta_{10} \left(h_{20}\cos\theta_{30} \left(\nu_1\nu_6 + \nu_5h_{20}^2\sigma_1 + \nu_6\sigma_1\right) - \sigma_1\sin\theta_{30} \left(f_2\sin\theta_{20} + c_3h_{20}\right)\right) \\ &+ c_3h_{20}\right) - f_1f_2f_3\sin\theta_{10} \left(\cos\theta_{20}\sin\theta_{30}\sigma_2 + \cos\theta_{30}\sin\theta_{20}\sigma_3\right) \big] + \frac{1}{4}f_1f_3h_{20}\nu_1\sigma_3\\ &\times \cos\theta_{10}\cos\theta_{30} \left(1 + \sigma_1\right)\big] + \frac{1}{8}f_2f_3h_{10}\omega_1c_3\cos\theta_{20}\sin\theta_{30} \left[2h_{30}^2\nu_2 - h_{20}^2 \left(\nu_3 + h_{10}^2\nu_4\right)\right] \end{split}$$

Appl. Sci. **2022**, 12, 1737 33 of 35

```
+\frac{3}{4}\cos\theta_{20}\cos\theta_{30}f_{2}f_{3}h_{10}h_{20}^{2}\nu_{2}\nu_{5}\omega_{1}+\frac{1}{4}f_{2}f_{3}h_{10}\omega_{1}\cos\theta_{20}\cos\theta_{30}\left[h_{20}^{2}\left(h_{10}^{2}\nu_{4}\nu_{5}\right)h_{20}^{2}\left(h_{20}^{2}\nu_{5}\right)h_{20}^{2}h_{20}^{2}\right]
                 +h_{20}^2\nu_3\nu_5+\nu_3\nu_6 -h_{30}^2\nu_2\nu_6+h_{10}^2\nu_4\nu_6 -\frac{1}{8}\cos\theta_{20}\sin\theta_{30}c_3f_2f_3h_{10}\sigma_2\omega_1
                +\frac{1}{4}f_2f_3h_{10}\omega_1\cos\theta_{20}\cos\theta_{30}\left[h_{20}^2(\sigma_2\nu_5+\nu_3\sigma_3)+\nu_6\sigma_2+\sigma_3(h_{10}\nu_4-\sigma_2-h_{30}^2\nu_2)\right]
               -\frac{1}{8}c_3f_1f_2h_{30}\omega_2(\nu_1\cos\theta_{10}\sin\theta_{20}+h_{30}^2\nu_2\cos\theta_{20}\sin\theta_{10})-\frac{1}{8}f_1f_2\omega_2\cos\theta_{20}[c_3\sin\theta_{10}\times(h_{10}^2h_{30}\nu_4+h_{20}^2h_{30}\nu_3)+2\nu_1h_{30}\cos\theta_{10}(h_{30}^2\nu_2-h_{20}^2\nu_3-h_{10}^2\nu_4)]-\frac{1}{8}\cos\theta_{10}\sin\theta_{20}
                \times c_3 f_1 f_2 h_{30} \sigma_1 \omega_2 - \frac{1}{4} f_1 f_2 \omega_2 \cos \theta_{10} \cos \theta_{20} \left[ h_{30} \sigma_1 \left( h_{30}^2 v_2 + h_{20}^2 v_3 + h_{10}^2 v_4 \right) + h_{30} v_1 \sigma_2 \right]
              +\frac{1}{32}c_3f_1\cos\theta_{20}\left[\sigma_2\omega_2f_2h_{30}\sin\theta_{10}+4f_3h_{10}\omega_1\left(2h_{30}^2\nu_2-h_{20}^2\nu_3-h_{10}^2h_{20}^2\nu_4\right)\sin\theta_{30}\right]
    +\frac{1}{16}f_2\left[2h_{10}\omega_1f_3\left(2h_{20}^2\nu_2\nu_5\cos\theta_{20}\cos\theta_{30}-c_3\sigma_2\cos\theta_{20}\sin\theta_{30}\right)-\sin2\theta_{10}c_3f_1h_{30}\nu_1\omega_2\right]
    +\frac{1}{4}f_2f_3h_{10}\omega_1\cos\theta_{20}\cos\theta_{30}\left[h_{20}^4\nu_5\left(\nu_3+h_{10}^2\nu_4\right)+\nu_6\left(h_{20}^2\nu_3-h_{30}^2\nu_2+h_{10}^2\nu_4\right)\right]
    +\frac{1}{4}f_2f_3h_{10}\omega_1\cos\theta_{20}\cos\theta_{30}\left[h_{20}^2(\sigma_2\nu_5+\nu_3\sigma_3)+\sigma_2(\nu_6-\sigma_3)+\sigma_3(h_{10}\nu_4-h_{30}^2\nu_2)\right]
    +\frac{1}{8}f_1f_2h_{30}^3\omega_2v_2\cos\theta_{20}(c_3\sin\theta_{10}-2v_1\cos\theta_{10})-\frac{1}{8}f_1f_2h_{30}\omega_2[c_3\cos\theta_{20}\sin\theta_{10}]
     \times (h_{20}^2 v_3 - h_{10}^2 v_4 - \sigma_2) - \cos \theta_{10} \sin \theta_{20} c_3 \sigma_1 + \cos \theta_{20} h_{20}^2 v_1 v_3 + \frac{1}{4} f_1 f_2 \omega_2 h_{30} \cos \theta_{10}
     \times \cos \theta_{20} \left[ h_{10}^2 v_4 (v_1 + \sigma_1) + \sigma_1 \left( h_{30}^2 v_2 + h_{20}^2 v_3 \right) + \sigma_2 (v_1 + \sigma_1) \right] + c_2 (\sin \theta_{10} f_2 f_3 h_{10})
    \times \left(\frac{1}{16}\sin\theta_{30}c_3 - \frac{1}{8}\omega_1f_1\cos\theta_{30}(h_{20}^2\nu_5 + \nu_6 + \sigma_3)\right) \left(f_2\left(\frac{1}{8}\cos\theta_{10}\sin\theta_{20}\sin\theta_{30}f_3\right)\right)
     +h_{30}\left(\frac{1}{16}\sin^2\theta_{10}c_3+\sin 2\theta_{10}\left[-\frac{1}{16}(\nu_1+\sigma_1)\right]\right)\omega_2\right)+h_{30}\left(f_3\left[-\frac{1}{8}(\cos\theta_{10}\sin\theta_{30}\nu_1)\right]
     +\cos\theta_{30}\sin\theta_{10}h_{20}^2\nu_5]+c_3\left(\frac{1}{16}\sin\theta_{10}\sin\theta_{30}f_3+\cos\theta_{10}h_{30}\left[-\frac{1}{8}(\nu_1+\sigma_1)\right]\omega_2\right)\right))
    +c_1\left(\sin\theta_{10}f_1\left(f_2\left(\frac{1}{16}\sin\theta_{10}\sin\theta_{30}f_3+h_{30}\left[\frac{1}{16}(\sin\theta_{10}c_2+\sin\theta_{10}c_3)\right]-\frac{1}{8}\cos\theta_{20}(h_{20}^2\nu_3)\right)\right)
     +h_{10}^2\nu_4+\sigma_2-h_{30}^2\nu_2)\omega_2-\frac{1}{8}h_{20}\left(f_3\left(\frac{1}{16}\sin\theta_{30}c_3\cos\theta_{30}\left(h_{20}^2\nu_5+\nu_6+\sigma_3\right)\right)+\frac{1}{16}c_2\right)
     \times (\sin \theta_{30} f_3 + c_3 h_{30} \omega_2))) + h_{10} \omega_1 (c_2 (f_3 h_{30} (\frac{1}{16} \sin \theta_{30} c_3 - \frac{1}{8} \cos \theta_{30} (h_{20}^2 \nu_5 + \nu_6 + \sigma_3)))))
   +\frac{1}{16}\sin\theta_{10}f_2(\sin\theta_{30}f_3+h_{30}\omega_2c_3))+f_2\Big(f_3\Big(\frac{1}{8}(\cos\theta_{20}\sin\theta_{30}h_{30}^2\nu_2-\cos\theta_{20}\sin\theta_{30}h_{10}^2\nu_4+\frac{1}{16}\sin\theta_{10}f_2(\sin\theta_{30}f_3+h_{30}\omega_2c_3))+f_2\Big(f_3\Big(\frac{1}{8}(\cos\theta_{20}\sin\theta_{30}h_{30}^2\nu_2-\cos\theta_{20}\sin\theta_{30}h_{30}^2\nu_2-\cos\theta_{20}\sin\theta_{30}h_{30}^2\nu_2+\cos\theta_{20}\sin\theta_{30}h_{30}^2\nu_2+\cos\theta_{20}\sin\theta_{30}h_{30}^2\nu_2+\cos\theta_{20}\sin\theta_{30}h_{30}^2\nu_2+\cos\theta_{20}\sin\theta_{30}h_{30}^2\nu_2+\cos\theta_{20}\sin\theta_{30}h_{30}^2\nu_2+\cos\theta_{20}\sin\theta_{30}h_{30}^2\nu_2+\cos\theta_{20}\sin\theta_{30}h_{30}^2\nu_2+\cos\theta_{20}\sin\theta_{30}h_{30}^2\nu_2+\cos\theta_{20}\sin\theta_{30}h_{30}^2\nu_2+\cos\theta_{20}\sin\theta_{30}h_{30}^2\nu_2+\cos\theta_{20}\sin\theta_{30}h_{30}^2\nu_2+\cos\theta_{20}\sin\theta_{30}h_{30}^2\nu_2+\cos\theta_{20}\sin\theta_{30}h_{30}^2\nu_2+\cos\theta_{20}\sin\theta_{30}h_{30}^2\nu_2+\cos\theta_{20}\sin\theta_{30}h_{30}^2\nu_2+\cos\theta_{20}\sin\theta_{30}h_{30}^2\nu_2+\cos\theta_{20}\sin\theta_{30}h_{30}^2\nu_2+\cos\theta_{20}\sin\theta_{30}h_{30}^2\nu_2+\cos\theta_{20}\sin\theta_{30}h_{30}^2\nu_2+\cos\theta_{20}\sin\theta_{30}h_{30}^2\nu_2+\cos\theta_{20}\sin\theta_{30}h_{30}^2\nu_2+\cos\theta_{20}\sin\theta_{30}h_{30}^2\nu_2+\cos\theta_{20}\sin\theta_{30}h_{30}^2\nu_2+\cos\theta_{30}h_{30}^2\nu_2+\cos\theta_{30}h_{30}^2\nu_2+\cos\theta_{30}h_{30}^2\nu_2+\cos\theta_{30}h_{30}^2\nu_2+\cos\theta_{30}h_{30}^2\nu_2+\cos\theta_{30}h_{30}^2\nu_2+\cos\theta_{30}h_{30}^2\nu_2+\cos\theta_{30}h_{30}^2\nu_2+\cos\theta_{30}h_{30}^2\nu_2+\cos\theta_{30}h_{30}^2\nu_2+\cos\theta_{30}h_{30}^2\nu_2+\cos\theta_{30}h_{30}^2\nu_2+\cos\theta_{30}h_{30}^2\nu_2+\cos\theta_{30}h_{30}^2\nu_2+\cos\theta_{30}h_{30}^2\nu_2+\cos\theta_{30}h_{30}^2\nu_2+\cos\theta_{30}h_{30}^2\nu_2+\cos\theta_{30}h_{30}^2\nu_2+\cos\theta_{30}h_{30}^2\nu_2+\cos\theta_{30}h_{30}^2\nu_2+\cos\theta_{30}h_{30}^2\nu_2+\cos\theta_{30}h_{30}^2\nu_2+\cos\theta_{30}h_{30}^2\nu_2+\cos\theta_{30}h_{30}^2\nu_2+\cos\theta_{30}h_{30}^2\nu_2+\cos\theta_{30}h_{30}^2\nu_2+\cos\theta_{30}h_{30}^2\nu_2+\cos\theta_{30}h_{30}^2\nu_2+\cos\theta_{30}h_{30}^2\nu_2+\cos\theta_{30}h_{30}^2\nu_2+\cos\theta_{30}h_{30}^2\nu_2+\cos\theta_{30}h_{30}^2\nu_2+\cos\theta_{30}h_{30}^2\nu_2+\cos\theta_{30}h_{30}^2\nu_2+\cos\theta_{30}h_{30}^2\nu_2+\cos\theta_{30}h_{30}^2\nu_2+\cos\theta_{30}h_{30}^2\nu_2+\cos\theta_{30}h_{30}^2\nu_2+\cos\theta_{30}h_{30}^2\nu_2+\cos\theta_{30}h_{30}^2\nu_2+\cos\theta_{30}h_{30}^2\nu_2+\cos\theta_{30}h_{30}^2\nu_2+\cos\theta_{30}h_{30}^2\nu_2+\cos\theta_{30}h_{30}^2\nu_2+\cos\theta_{30}h_{30}^2\nu_2+\cos\theta_{30}h_{30}^2\nu_2+\cos\theta_{30}h_{30}^2\nu_2+\cos\theta_{30}h_{30}^2\nu_2+\cos\theta_{30}h_{30}^2\nu_2+\cos\theta_{30}h_{30}^2\nu_2+\cos\theta_{30}h_{30}^2\nu_2+\cos\theta_{30}h_{30}^2\nu_2+\cos\theta_{30}h_{30}^2\nu_2+\cos\theta_{30}h_{30}^2\nu_2+\cos\theta_{30}h_{30}^2\nu_2+\cos\theta_{30}h_{30}^2\nu_2+\cos\theta_{30}h_{30}^2\nu_2+\cos\theta_{30}h_{30}^2\nu_2+\cos\theta_{30}h_{30}^2\nu_2+\cos\theta_{30}h_{30}^2\nu_2+\cos\theta_{30}h_{30}^2\nu_2+\cos\theta_{30}h_{30}^2\nu_2+\cos\theta_{30}h_{3
    -h_{20}^{2}(\cos\theta_{20}\sin\theta_{30}\nu_{3}+\cos\theta_{30}\sin\theta_{10}\nu_{5})-\cos\theta_{30}\sin\theta_{10}\nu_{6}-\cos\theta_{20}\sin\theta_{30}\sigma_{2}-\cos\theta_{30}\sin\theta_{10}\nu_{6}
    \times \sin \theta_{10} \sigma_3)) + c_3 \left( \frac{1}{16} \sin \theta_{10} \sin \theta_{30} f_3 + \cos \theta_{20} h_{30} \left( \frac{1}{8} \left( h_{30}^2 \nu_2 - h_{20}^2 \nu_3 - h_{10}^2 \nu_4 - \sigma_2 \right) \omega_2 \right) \right)))) \right),
\Gamma_5 = \frac{1}{h_{10}h_{20}h_{30}\omega_1\omega_1} \left\{ f_1 \left( f_2 \left( f_3 \left( \frac{1}{8} [\cos\theta_{20} \left( \cos\theta_{10} \sin\theta_{30} h_{10}^2 v_1 v_4 + \cos\theta_{30} \sin\theta_{10} h_{20}^4 v_3 v_5 \right) \right) \right) \right\} \right\} 
             +\cos\theta_{10}(\cos\theta_{30}\sin\theta_{20}v_1v_6+h_{10}^2\sigma_1v_4\cos\theta_{20}\sin\theta_{30})+v_6\cos\theta_{30}(h_{10}^2v_4\cos\theta_{20}\sin\theta_{10})
              +\sigma_1\cos\theta_{10}\sin\theta_{20})+\cos\theta_{10}\cos\theta_{20}\sin\theta_{30}v_1\sigma_2+\cos\theta_{20}\cos\theta_{30}\sin\theta_{10}\sigma_2v_6
             +\cos\theta_{10}(\sigma_{1}\sigma_{2}\cos\theta_{20}\sin\theta_{30}+v_{1}\sigma_{3}\cos\theta_{30}\sin\theta_{20})+\sigma_{3}\cos\theta_{30}(h_{10}^{2}v_{4}\cos\theta_{20}\sin\theta_{10})
              +\sigma_1 \cos \theta_{30} \sin \theta_{20}) + \sigma_2 \sigma_3 \cos \theta_{20} \cos \theta_{30} \sin \theta_{10}] + \cos \theta_{20} h_{30}^2 v_2 \left(-\frac{1}{8}v_1 \cos \theta_{10}\right)
              \times \sin \theta_{30} + \frac{15}{40} \cos \theta_{30} \sin \theta_{10} h_{20}^2 v_5 - \frac{1}{8} [\cos \theta_{30} (\sin \theta_{10} v_6 - \sigma_3 \sin \theta_{10}) - \sigma_1 \cos \theta_{10} \sin \theta_{30}]
           +h_{20}^{2}(\cos\theta_{20}\cos\theta_{30}\sin\theta_{10}h_{10}^{2}v_{4}v_{5}+\cos\theta_{10}v_{1}(\cos\theta_{20}\sin\theta_{30}v_{3}+\cos\theta_{30}\sin\theta_{20}v_{5})
           +v_3\cos\theta_{20}(v_6\cos\theta_{30}\sin\theta_{10}+\sigma_1\cos\theta_{10}\sin\theta_{30})+\cos\theta_{10}\cos\theta_{30}\sin\theta_{20}v_5\sigma_1
           +\cos\theta_{20}\cos\theta_{30}(v_5\sigma_2\sin\theta_{10}+v_3\sigma_3\sin\theta_{10})))]+c_3\Big(\sin\theta_{30}f_3\Big|\frac{1}{16}(-\cos\theta_{10}\sin\theta_{20}v_1)\Big)
           +\cos\theta_{20}\sin\theta_{10}(h_{30}^2v_2-h_{20}^2v_3-h_{10}^2v_4-\sigma_2)-\cos\dot{\theta}_{10}\sin\theta_{20}\sigma_1+\cos\theta_{10}\cos\theta_{20}h_{30}
            \times \left(\frac{1}{8}\left[h_{10}v_1v_4 - h_{30}^2v_2(v_1+\sigma_1) + h_{20}^2v_3(v_1+\sigma_1) + h_{10}^2v_4\sigma_1 + v_1\sigma_2 + \sigma_1\sigma_2\right)\omega_2\right)\right)
          +c_{2}(f_{3}(\cos\theta_{10}\cos\theta_{30}h_{20}(h_{20}^{2}v_{5}(v_{1}+\sigma_{1})+(v_{1}+\sigma_{1})(v_{6}+\sigma_{3})))]+f_{2}\sin\theta_{20}
          \times \left| \frac{1}{16} \left( -\cos \theta_{10} (v_1 \sin \theta_{30} + \sigma_1 \sin \theta_{30}) - \sin \theta_{10} h_{20}^2 v_5 (\cos \theta_{30} + v_6 \cos \theta_{30}) \right. \right.
          -\cos\theta_{30}\sin\theta_{10}\sigma_{3}))-c_{3}(\cos\theta_{10}\sin\theta_{30}f_{3}\theta_{20}(v_{1}+\sigma_{1})]+\sin\theta_{20}f_{2}
           \times \left(\frac{1}{32}\sin\theta_{10}\sin\theta_{30}f_3 - \frac{1}{16}\cos\theta_{10}h_{30}(v_1 + \sigma_1)\omega_2\right)\right)) + c_1(c_2(\sin\theta_{20}f_2f_3h_{10}))
         \times \frac{1}{32} (\sin \theta_{30} c_3 - 2 \cos \theta_{30} (h_{20}^2 v_5 + v_5 + \sigma_3)) \omega_1 + \sin \theta_{10} f_1 (\frac{1}{32} f_3 h_{20} (\sin \theta_{30} c_3)) \omega_1 + \sin \theta_{10} f_1 (\frac{1}{32} f_3 h_{20} (\sin \theta_{30} c_3)) \omega_1 + \sin \theta_{10} f_1 (\frac{1}{32} f_3 h_{20} (\sin \theta_{30} c_3)) \omega_1 + \sin \theta_{10} f_1 (\frac{1}{32} f_3 h_{20} (\sin \theta_{30} c_3)) \omega_1 + \sin \theta_{10} f_1 (\frac{1}{32} f_3 h_{20} (\sin \theta_{30} c_3)) \omega_1 + \sin \theta_{10} f_1 (\frac{1}{32} f_3 h_{20} (\sin \theta_{30} c_3)) \omega_1 + \sin \theta_{10} f_1 (\frac{1}{32} f_3 h_{20} (\sin \theta_{30} c_3)) \omega_1 + \sin \theta_{10} f_1 (\frac{1}{32} f_3 h_{20} (\sin \theta_{30} c_3)) \omega_1 + \sin \theta_{10} f_1 (\frac{1}{32} f_3 h_{20} (\sin \theta_{30} c_3)) \omega_1 + \sin \theta_{10} f_1 (\frac{1}{32} f_3 h_{20} (\sin \theta_{30} c_3)) \omega_1 + \sin \theta_{10} f_1 (\frac{1}{32} f_3 h_{20} (\sin \theta_{30} c_3)) \omega_1 + \sin \theta_{10} f_1 (\frac{1}{32} f_3 h_{20} (\sin \theta_{30} c_3)) \omega_1 + \sin \theta_{10} f_1 (\frac{1}{32} f_3 h_{20} (\sin \theta_{30} c_3)) \omega_1 + \sin \theta_{10} f_1 (\frac{1}{32} f_3 h_{20} (\sin \theta_{30} c_3)) \omega_1 + \sin \theta_{10} f_1 (\frac{1}{32} f_3 h_{20} (\sin \theta_{30} c_3)) \omega_1 + \sin \theta_{10} f_1 (\frac{1}{32} f_3 h_{20} (\sin \theta_{30} c_3)) \omega_1 + \sin \theta_{10} f_1 (\frac{1}{32} f_3 h_{20} (\sin \theta_{30} c_3)) \omega_1 + \sin \theta_{10} f_1 (\frac{1}{32} f_3 h_{20} (\sin \theta_{30} c_3)) \omega_1 + \sin \theta_{10} f_1 (\frac{1}{32} f_3 h_{20} (\sin \theta_{30} c_3)) \omega_1 + \sin \theta_{10} f_1 (\frac{1}{32} f_3 h_{20} (\sin \theta_{30} c_3)) \omega_1 + \sin \theta_{10} f_1 (\frac{1}{32} f_3 h_{20} (\sin \theta_{30} c_3)) \omega_1 + \sin \theta_{10} f_1 (\frac{1}{32} f_3 h_{20} (\sin \theta_{30} c_3)) \omega_1 + \sin \theta_{10} f_1 (\frac{1}{32} f_3 h_{20} (\sin \theta_{30} c_3)) \omega_1 + \sin \theta_{10} f_1 (\frac{1}{32} f_3 h_{20} (\sin \theta_{30} c_3)) \omega_1 + \sin \theta_{10} (\cos \theta_{10} c_3) \omega_1 + \cos \theta_{10} (\cos \theta_{10} c_3) \omega_2 + \cos \theta_{10} (\cos \theta_{10} c_3) \omega_1 + \cos \theta_{10} (\cos \theta_{10} c_3) \omega_1 
           -2\cos\theta_{30}\left(h_{20}^2v+v_6+\sigma_3\right)\right)+\frac{1}{32}\sin\theta_{20}f_2(\sin\theta_{30}f_3+c_3h_{30}\omega_2)\right))
        +f_2(f_3(\sin\theta_{10}f_1[\frac{1}{16}(\cos\theta_{20}\sin\theta_{30}(h_{30}^2v_2-h_{10}^2v_4)-h_{20}^2(v_3\cos\theta_{20}\sin\theta_{30}))
          +v_5\cos\theta_{30}\sin\theta_{20})-\cos\theta_{30}\sin\theta_{20}v_6-\cos\theta_{20}\sin\theta_{30}\sigma_2]-\frac{1}{16}\sigma_3h_{10}\cos\theta_{30}
          \times \sin \theta_{20} \cos \theta_{20} \left| \frac{1}{8} (h_{10}^2 v_4 v_6 + v_6 \sigma_2 - h_{30}^2 v_2 (v_1 + \sigma_1) - h_{10}^2 v_4 \sigma_3 + \sigma_2 \sigma_3 \right|
```

Appl. Sci. 2022, 12, 1737 34 of 35

$$\begin{split} & + h_{20}^2 \left(h_{30}^2 v_2 v_5 + h_{10}^2 v_4 v_5 + v_3 v_6 + \sigma_2 v_5 + v_3 \sigma_3 \right)]) \omega_1) + \frac{1}{16} c_3 \left(f_3 h_{10} \omega_1 \cos \theta_{20} \sin \theta_{30} \right. \\ & \times \left(h_{30}^2 v_2 - h_{20}^2 v_3 - h_{10}^2 v_4 - \sigma_2 \right) + \left(\frac{1}{32} \sin \theta_{10} f_1 \left(\frac{1}{32} \sin \theta_{20} \sin \theta_{30} f_3 + \cos \theta_{20} h_{30} \right. \\ & \times \left[\frac{1}{16} \left(h_{30}^2 v_2 - h_{20}^2 v_3 - h_{10}^2 v_4 - \sigma_2 \right) \right] \omega_2 \right)))) \}, \end{split}$$

$$\begin{split} \Gamma_6 &= \frac{1}{h_{10}h_{20}h_{30}\omega_1\omega_2} f_1 f_2 f_3 \{c_2 \sin\theta_{10} \sin\theta_{20} (0.01652c_3 \sin\theta_{30} - 0.03152 \cos\theta_{30} (\nu_5 h_{20}^2 + \nu_6 \\ &+ \sigma_3)) + \cos\theta_{20} \left(\sin\theta_{30} c_3 \left[0.03125 \left(\nu_2 h_{30}^2 - \nu_3 h_{20}^2 - \nu_4 h_{10}^2 - \sigma_2 \right) \right] + 0.0625 \cos\theta_{30} \right. \\ &\times \left(0.0625 \nu_3 \nu_5 h_{20}^2 \sigma_2 - \nu_2 h_{30}^2 (\nu_6 + \sigma_3) + \nu_4 h_{10}^2 \sigma_3 + \sigma_2 \sigma_3 + 0.0625 h_{20}^2 \nu_2 \nu_5 h_{30}^2 + \nu_4 \nu_5 h_{10}^2 \right. \\ &+ \nu_3 \nu_6 + \nu_5 \sigma_2 + \nu_3 \sigma_3)))) + \cos\theta_{30} \left(\sin\theta_{20} c_2 \left(\sin\theta_{30} c_3 \left[-0.03125 (\nu_1 + \sigma_1) \right] \right. \\ &+ \cos\theta_{30} \left(\nu_5 h_{20}^2 \left[0.0625 (\nu_1 + \sigma_1) \right] + 0.0625 (\nu_1 + \sigma_1) (\nu_6 + \sigma_3) \right) \right) + \cos\theta_{20} \left(\sin\theta_{30} c_3 \right. \\ &\times \left(0.0625 \nu_1 \nu_4 h_{10}^2 - 0.0625 \left(\nu_2 h_{30}^2 (\nu_1 + \sigma_1) + \nu_4 h_{10}^2 \sigma_1 + \nu_1 \sigma_2 + \sigma_1 \sigma_2 \right) \right)) \right) \}. \end{split}$$

References

- 1. El-Barki, F.A.; Ismail, A.I.; Shaker, M.O.; Amer, T.S. On the motion of the pendulum on an ellipse. ZAMM 1999, 79, 65–72. [CrossRef]
- 2. Leven, R.W.; Koch, B.P. Chaotic behavior of a parametrically excited damped pendulum. Phys. Lett. A 1981, 86, 71–74. [CrossRef]
- 3. Leven, R.W.; Pompe, B.; Wilke, C.; Koch, B.P. Experiments on periodic and chaotic motions of a parametrically forced pendulum. *Phys. D Nonlinear Phenom.* **1985**, *16*, 371–384. [CrossRef]
- 4. Amer, T.S.; Bek, M.A. Chaotic responses of a harmonically excited spring pendulum moving in circular path. *Nonlinear Anal. Real World Appl.* **2009**, *10*, 3196–3202. [CrossRef]
- 5. Hatwal, H.; Mallik, A.; Ghosh, A. Non-linear vibrations of a harmonically excited autoparametric system. *J. Sound Vib.* **1982**, *81*, 153–164. [CrossRef]
- 6. Nayfeh, A.H. *Perturbations Methods*; WILEY-VCH Verlag GmbH and Co. KGaA: Weinheim, Germany, 2004. Available online: https://onlinelibrary.wiley.com/doi/book/10.1002/9783527617609 (accessed on 19 December 2021).
- 7. Miles, J. Resonance and symmetry breaking for the pendulum. Phys. D Nonlinear Phenom. 1988, 16, 252–268. [CrossRef]
- 8. Bryant, P.J.; Miles, J.W. On a periodically forced, weakly damped pendulum. Part 1: Applied torque. *J. Austral. Math. Soc. Ser. B* 1990, 32, 1–22. [CrossRef]
- 9. Bryant, P.J.; Miles, J.W. On a periodically forced, weakly damped pendulum. Part 2: Horizontal forcing. *J. Austral. Math. Soc. Ser. B* **1990**, 32, 23–41. [CrossRef]
- 10. Bryant, P.J.; Miles, J.W. On a periodically forced, weakly damped pendulum. Part 3: Vertical forcing. *J. Austral. Math. Soc. Ser. B* **1990**, 32, 42–60. [CrossRef]
- 11. Kapitaniak, M.; Perlikowski, P.; Kapitaniak, T. Synchronous motion of two vertically excited planar elastic pendula. *Commun. Nonlinear Sci. Numer. Simulat.* **2013**, *18*, 2088–2096. [CrossRef]
- 12. Warminski, J.; Kecik, K. Autoparametric vibrations of a nonlinear system with pendulum. *Math. Problems Eng.* **2006**, 2006, 19. [CrossRef]
- 13. Starosta, R.; Kamińska, G.S.; Awrejcewicz, J. Parametric and external resonances in kinematically and externally excited nonlinear spring pendulum. *Int. J. Bifurc. Chaos* **2011**, *21*, 3013–3021. [CrossRef]
- 14. Starosta, R.; Kamińska, G.S.; Awrejcewicz, J. Asymptotic analysis of kinematically excited dynamical systems near resonances. *Nonlinear Dyn.* **2012**, *68*, 459–469. [CrossRef]
- 15. Amer, T.S.; Bek, M.A.; Hamada, I. On the motion of harmonically excited spring pendulum in elliptic path near resonances. *Adv. Math. Phys.* **2016**, 2016, 15. [CrossRef]
- 16. Awrejcewicz, J.; Starosta, R.; Kamińska, G.S. Asymptotic analysis of resonances in nonlinear vibrations of the 3-DOF pendulum. *Differ. Equ. Dyn. Syst.* **2013**, 21, 123–140. [CrossRef]
- 17. Amer, T.S.; Bek, M.A.; Abouhmr, M.K. On the vibrational analysis for the motion of a harmonically damped rigid body pendulum. *Nonlinear Dyn.* **2018**, *91*, 2485–2502. [CrossRef]
- 18. Amer, T.S.; Bek, M.A.; Abohamer, M.K. On the motion of a harmonically excited damped spring pendulum in an elliptic path. *Mech. Res. Commun.* **2019**, *95*, 23–34. [CrossRef]
- 19. El-Sabaa, F.M.; Amer, T.S.; Gad, H.M.; Bek, M.A. On the motion of a damped rigid body near resonances under the influence of harmonically external force and moments. *Results Phys.* **2020**, *19*, 103352. [CrossRef]
- 20. Bek, M.A.; Amer, T.S.; Almahalawy, A.; Elameer, A.S. The asymptotic analysis for the motion of 3DOF dynamical system close to resonances. *Alex. Eng. J.* **2021**, *60*, 3539–3551. [CrossRef]
- 21. Amer, T.S.; Bek, M.A.; Hassan, S.S. The dynamical analysis for the motion of a harmonically two degrees of freedom damped spring pendulum in an elliptic trajectory. *Alex. Eng. J.* **2022**, *2*, 1715–1733. [CrossRef]
- 22. Kamińska, G.S.; Awrejcewicz, J.; Kamiński, H. Resonance study of spring pendulum based on asymptotic solutions with polynomial approximation in quadratic means. *Meccanica* **2020**, *56*, 753–767.

Appl. Sci. **2022**, 12, 1737 35 of 35

23. Bek, M.A.; Amer, T.S.; Sirwah, M.A.; Awrejcewicz, J.; Arab, A.A. The vibrational motion of a spring pendulum in a fluid flow. *Results Phys.* **2020**, *19*, 103465. [CrossRef]

- 24. Amer, W.S.; Bek, M.A.; Abohamer, M.K. On the motion of a pendulum attached with tuned absorber near resonances. *Results Phys.* **2018**, *11*, 291–301. [CrossRef]
- 25. Song, Y.; Sato, H.; Iwata, Y.; Komatsuzaki, T. The response of a dynamic vibration absorber system with a parametrically excited pendulum. *J. Sound Vib.* **2003**, *259*, 747–759. [CrossRef]
- 26. Warminski, J.; Kecik, K. Instabilities in the main parametric resonance area of a mechanical system with a pendulum. *J. Sound Vib.* **2009**, 322, 612–628. [CrossRef]
- 27. Warminski, J. Regular and chaotic vibrations of a parametrically and self-excited system under internal resonance condition. *Meccanica* **2005**, 40, 181–202. [CrossRef]
- 28. Kecik, K.; Warminski, J. Dynamics of an autoparametric pendulum-like system with a nonlinear semiactive suspension. *Math. Probl. Eng.* **2011**, 2011, 15. [CrossRef]
- 29. Kecik, K.; Mitura, A.; Warmiński, J. Efficiency analysis of an autoparametric pendulum vibration absorber. *Eksploat. I Niezawodn.-Maint. Reliab.* **2013**, *15*, 221–224.
- Kecik, K.; Mitura, A. Energy recovery from a pendulum tuned mass damper with two independent harvesting sources. *Int. J. Mech. Sci.* 2020, 174, 105568. [CrossRef]
- 31. Brzeski, P.; Perlikowski, P.; Yanchuk, S.; Kapitaniak, T. The dynamics of the pendulum suspended on the forced Duffing oscillator. *J. Sound Vib.* **2012**, *331*, 5347–5357. [CrossRef]
- 32. Gantmacher, F.R. Applications of the Theory of Matrices; John Wiley & Sons: New York, NY, USA, 2005.
- 33. Amer, T.S.; Bek, M.A.; Hassan, S.S.; Elbendary, S. The stability analysis for the motion of a nonlinear damped vibrating dynamical system with three-degrees-of-freedom. *Results Phys.* **2021**, *28*, 104561. [CrossRef]
- 34. Abady, I.M.; Amer, T.S.; Gad, H.M.; Bek, M.A. The asymptotic analysis and stability of 3DOF non-linear damped rigid body pendulum near resonance. *Ain Shams Eng. J.* **2022**, *13*, 101554. [CrossRef]
- 35. Abohamer, M.K.; Awrejcewicz, J.; Starosta, R.; Amer, T.S.; Bek, M.A. Influence of the motion of a spring pendulum on energy-harvesting devices. *Appl. Sci.* **2021**, *11*, 8658. [CrossRef]
- 36. Amer, W.S.; Amer, T.S.; Hassan, S.S. Modeling and stability analysis for the vibrating motion of three degrees-of-freedom dynamical system near resonance. *Appl. Sci.* **2021**, *11*, 11943. [CrossRef]
- 37. Amer, W.S.; Amer, T.S.; Starosta, R.; Bek, A.M. Resonance in the cart-pendulum system-an asymptotic approach. *Appl. Sci.* **2021**, 11, 11567. [CrossRef]
- 38. Amer, T.S.; Starosta, R.; Elameer, A.S.; Bek, M.A. Analyzing the stability for the motion of an unstretched double pendulum near resonance. *Appl. Sci.* **2021**, *11*, 9520. [CrossRef]
- 39. Abdelhfeez, S.A.; Amer, T.S.; Elbaz, R.F.; Bek, M.A. Studying the influence of external torques on the dynamical motion and the stability of a 3DOF dynamic system. *Alex. Eng. J.* **2022**, *61*, 6695–6724. [CrossRef]