Treatment of Hepatitis C Virus Infection Among People Who Are Actively Injecting Drugs: A Systematic Review and Meta-analysis

Esther J. Aspinall,^{1,2,a} Stephen Corson,² Joseph S. Doyle,^{3,4,5} Jason Grebely,⁶ Sharon J. Hutchinson,^{1,2,b} Gregory J. Dore,⁶ David J. Goldberg,¹ and Margaret E. Hellard^{3,4,5}

¹Health Protection Scotland, National Services Scotland, and ²Department of Mathematics and Statistics, Strathclyde University, Glasgow, Scotland; ³Centre for Population Health, Burnet Institute, ⁴Infectious Diseases Unit, Alfred Hospital, and ⁵School of Public Health and Preventive Medicine, Monash University, Melbourne, Australia; and ⁶The Kirby Institute, University of New South Wales, Sydney, Australia

Background. Although guidelines recommend that people who inject drugs (PWID) should not be excluded from hepatitis C (HCV) treatment, some services remain reluctant to treat PWID. The aim of this review was to investigate sustained virologic response (SVR), adherence, discontinuation, and HCV reinfection among PWID.

Methods. A search of Medline, Embase, and Cochrane databases (between 2002 and January 2012) was conducted for primary articles/conference abstracts examining HCV treatment outcomes in PWID. Meta-analysis was used to obtain pooled estimates of SVR, adherence, discontinuation, and HCV reinfection.

Results. Ten primary articles and 1 conference abstract met the inclusion criteria. Across 6 studies (comprising 314 drug users, of whom 141 [45%] were PWID), pooled SVR was 56% (95% confidence interval [CI], 50%–61%) for all genotypes, 37% (95% CI, 26%–48%) for genotypes 1/4, and 67% (95% CI, 56%–78%) for genotypes 2/3. Pooled 80/80/80 adherence was 82% (95% CI, 74%–89%) across 2 studies, and pooled treatment discontinuation was 22% (95% CI, 16%–27%) across 4 studies. Across 5 studies (comprising 131 drug users) examining reinfection, pooled risk was 2.4 (95% CI, .9–6.1) per 100 person-years.

Conclusions. HCV treatment outcomes are acceptable in PWID, supporting treatment guidelines. The pooled estimate of HCV reinfection risk was low, but there was considerable uncertainty around this estimate. Further studies on the risk of reinfection are needed to assess the long-term effectiveness of HCV treatment in PWID.

Keywords. hepatitis C; treatment; people who inject drugs.

Injection drug use is the main mode of hepatitis C virus (HCV) transmission in developed countries, accounting for the majority of new and existing infections [1, 2]. Efforts to tackle HCV infection in people who inject drugs (PWID) are needed to reduce HCV-related morbidity and mortality and prevent onward transmission of HCV [3, 4]. Treatment with pegylated interferon (peg-IFN) and ribavirin (RBV) leads to a sustained virologic response (SVR) in 46%–52% of patients with genotype 1

Clinical Infectious Diseases 2013;57(S2):S80-9

(GT1) infection, and 76%–80% of those with genotype 2 or 3 (GT2/GT3) infection, although these outcomes have been reported in large clinical trials that excluded patients with a recent history of using drugs [5,6].

Evidence for treatment outcomes among PWID is currently limited. In a systematic review by Hellard et al, most studies either used receipt of opiate substitution therapy (OST) as a proxy for active drug use, or stipulated a minimum period of abstinence prior to treatment, thus excluding active drug users altogether [7]. Another review reported a pooled SVR of 39% (95% confidence interval [CI], 30%–49%) across 3 studies of active drug users, but 2 of these studies were of patients who reported any type of drug use, rather than specifically injection drug use [8].

Current guidelines recommend that active injection drug use should not exclude patients from HCV

^aPresent affiliation: Glasgow Caledonian University, Scotland.

^bPresent affiliation: Health Protection Scotland, Glasgow

Correspondence: Esther Aspinall, MBChB, Health Protection Scotland, 5 Cadogan St, Glasgow G2 6QE, Scotland, UK (esther.aspinall@nhs.net).

[©] The Author 2013. Published by Oxford University Press on behalf of the Infectious Diseases Society of America. All rights reserved. For Permissions, please e-mail: journals.permissions@oup.com. DOI: 10.1093/cid/cit306

treatment [9]. However, many services remain reluctant to treat PWID, citing concerns over adherence, increased susceptibility to side effects, and the risk of reinfection through continuing to inject [10]. We carried out a systematic review and meta-analysis of HCV treatment outcomes (including SVR, adherence, discontinuation, and reinfection) among people who are actively injecting drugs.

METHODS

Study Identification

A search of Medline, Embase, and Cochrane electronic databases was carried out for English-language articles or conference abstracts published between January 2002 and January 2012, using the search terms in Supplementary Appendix 1. The reference lists of selected studies were examined for relevant articles, and efforts were made to find unpublished or ongoing research presented at international conferences. The review protocol was prospectively registered with PROSPERO (number 2011: CRD42012001923).

Criteria for Study Selection

The study inclusion criteria are shown in Table 1, and the screening process for study selection is shown in Figure 1.

Quality Assessment

Articles meeting the inclusion criteria were assessed for quality by 2 independent reviewers (EJA, JSD) using the Newcastle-Ottawa Scale (NOS) [11]. Studies were assigned a score ranging from 1 (poor quality) to 9 (high quality). Study duplications were dealt with by selecting the article that provided the most comprehensive account of the study population.

Data Extraction

Data were extracted by 3 of the authors (EJA, JSD, SC) in duplicate to a standardized spreadsheet, and any differences were resolved by consensus. The following data were extracted:

Primary Study Outcomes

SVR was defined as the proportion of individuals by intention to treat who had undetectable HCV RNA at least 24 weeks after completion of HCV treatment. Reinfection was defined as an HCV RNA-positive test following SVR.

Secondary Study Outcomes

Treatment discontinuation was defined as the proportion of individuals by intention to treat who did not complete a full course of treatment (including nonresponse, minor/serious side effects, or loss to follow-up); 80/80/80 adherence was defined as the proportion of individuals by intention to treat who received 80% of the peg-IFN cumulative dose with 80% of the RBV cumulative dose for 80% of the time.

Table 1. Inclusion Criteria^a

Population:

 Includes individuals who were actively injecting drugs (defined as having injected drugs in the 12 months prior to study entry, or description of the study population as "active" or "current" injection drug users),

AND

1b. The proportion of the study population that was actively injecting (if $<\!100\%$) was reported.

Intervention:

2. Includes combination treatment with pegylated interferon and ribavirin for HCV infection. No stipulated period of abstinence from drugs prior to treatment for chronic hepatitis C.

Comparison:

3. No comparator group, or the same intervention in former or non-PWID.

Outcome:

 Data on at least 1 of treatment adherence, treatment discontinuation, or SVR (calculated using intention to treat^b), or reinfection rate following SVR.

Study design:

5. All study designs.

Abbreviations: HCV, hepatitis C virus; PWID, people who inject drugs; SVR, sustained virologic rate.

^a Due to the small number of studies examining reinfection, the inclusion criteria for this outcome were broadened in criterion 1 to cover "current or former drug users" and in criterion 2, to cover "any treatment for chronic HCV."

^b To maintain consistency with previous trials of HCV treatment [5, 6], the intention-to-treat population was defined as the number of individuals who received at least 1 dose of pegylated interferon or ribavirin.

Study Characteristics

The following data were extracted:

For studies examining SVR: study location, design, method of recruitment, patient characteristics (including the proportion who had injected drugs in the previous 12 months), HCV genotype, mode of treatment delivery, and type of treatment. Genotype was categorized as either GT1/GT4 or GT2/GT3 (due to the available data in the primary studies).

For studies examining reinfection: study location, design, recruitment, treatment/risk reduction interventions, patient characteristics (including the proportion of the study cohort who had injected illicit drugs post-SVR), and length of follow-up.

Data Synthesis

All statistical analyses were undertaken using Stata software, version 11.0 (StataCorp, College Station, Texas).

Deriving Pooled Estimates of SVR, Treatment Discontinuation, and Adherence

SVR, adherence, and discontinuation and their exact 95% confidence intervals (CIs) were calculated assuming a binomial distribution. Pooled estimates were derived using random- or fixed-effects methods, according to whether significant heterogeneity (defined

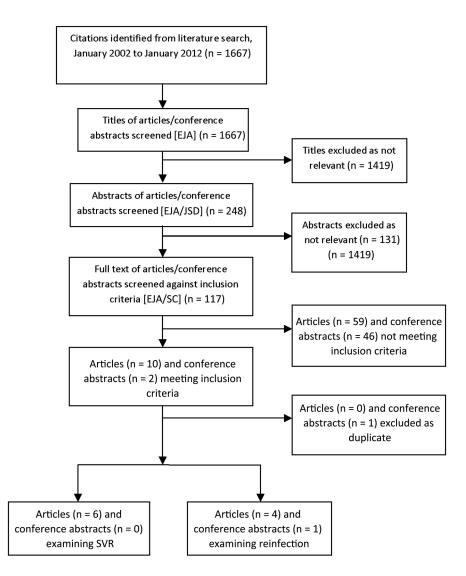


Figure 1. Flow diagram of study selection for systematic review of hepatitis C virus treatment outcomes in people who inject drugs. Abbreviation: SVR, sustained virologic response.

as $I^2 > 30\%$) was or was not present, respectively. Sensitivity analysis was used to assess the impact of study quality (restricting to studies with an NOS score ≥ 6) on the pooled estimate of SVR.

Subgroup meta-analyses (which were determined a priori) were used to obtain pooled estimates of SVR by injecting behavior (all study participants vs participants who reported active injecting) and HCV genotype (GT1/GT4 vs GT2/GT3). Meta-regression was not attempted, due to the small number of primary studies included in the review.

Deriving Pooled Estimates of Reinfection

HCV reinfection rates were calculated as the number of reinfection events per 100 person-years (PY) of follow-up. Exact 95% CIs were calculated assuming a Poisson distribution. Meta-analysis was undertaken using log-transformed incidence rates and corresponding log standard errors in a random-effects model. Subgroup meta-analysis was used to calculate a pooled reinfection rate in individuals who injected drugs post-SVR.

Outcome Level Assessments

The existence of publication bias in the outcomes of SVR or reinfection was assessed using funnel plots. The quality of evidence for each outcome of interest was also assessed by 2 authors (EJA, SC) using GRADE (Grading of Recommendations Assessment, Development, and Evaluation) methodology [12], which rates evidence as high, moderate, low, or very low quality, depending on 4 criteria: study design, study quality, consistency (similarity of estimates of effect across studies), and directness (extent to which the study population, intervention, and outcome measures are similar to those of interest).

RESULTS

The results of the literature search are shown in Figure 1.

Studies Reporting on SVR, Adherence, and Discontinuation

Six studies reported on SVR [13–18], of which 4 [14–16, 18] reported on treatment discontinuation and 2 reported on 80/80/80 adherence [13, 16] (Table 2). All 6 were cohort studies: 2 were retrospective [13, 14] and 3 prospective [15–17], and 1 study provided insufficient information to reach a decision [18]. Study size ranged from 21 to 87 study participants. There were 4 higher-quality studies (NOS score \geq 6) [13–16].

Study Population

One study recruited individuals from drug services who were all actively injecting drugs [18]. Three studies recruited individuals attending various drug services, of whom a proportion was actively injecting drugs [13, 15, 16]. The 2 remaining studies were comparative studies: 1 compared individuals who were on OST and/or actively injecting with former PWID not on OST [14], and the other compared individuals who were actively injecting drugs with non-PWID [17]. Comparator groups were not included in the meta-analyses.

The study population represented by the 6 included studies therefore comprised of ever–illicit drug users currently attending services for drug users, and/or individuals actively injecting drugs. This total study population is hereafter referred to as people who use drugs (PWUD). Within the total study population of PWUD, a proportion of individuals was actively injecting drugs, which was defined as self-reported injection drug use in the last 6 months by 2 studies [15, 16], and in the last 12 months by 1 study [14]. The remaining studies did not define active injecting but described their study participants as active injection drug users [17, 18], or current injection drug users [13]. The subgroup of individuals who were actively injecting is hereafter referred to as people who inject drugs (PWID).

Mode of Treatment Delivery

Three studies provided community-based treatment [13, 15, 18], 2 studies provided hospital-based treatment [16, 17], and 1 study initially provided hospital-based treatment but extended into the community as the service developed [14]. Additional support was reported by 2 studies: 1 provided directly observed peg-IFN, and staff at methadone clinics offered support and monitored side effects [15], and 1 encouraged drug workers to attend HCV appointments and provide general support [14].

Data Synthesis

The 6 studies included 314 PWUD treated for chronic HCV, of whom approximately 141 (45%) were PWID. There was no evidence of bias based on a funnel plot examining the SVR outcome (Supplementary Appendix 2). Across 6 studies, pooled SVR in In subgroups examining SVR by genotype, SVR was 37% (95% CI, 26%–48%) among PWUD with GT1/GT4, and 67% (95% CI, 56%–78%) among PWUD with GT2/GT3. Among PWID, SVR was 61% (95% CI, 51%–72%) for all genotypes.

The pooled estimate of 80/80/80 treatment adherence was 82% (95% CI, 74%–89%) across 2 studies, and the pooled estimate of treatment discontinuation was 22% (95% CI, 16%–27%) across 4 studies.

Studies Examining HCV Reinfection

Four articles [19–22] and 1 conference abstract [23] reported on reinfection post-SVR (Table 4). All 5 studies were prospective cohorts, with a total study population of 131 (range, 9–42). Three studies recruited drug users who were in receipt of services for drug users at the time they commenced HCV treatment [19, 20, 23]. Two studies recruited current as well as former drug users who were not necessarily in receipt of drug services [21, 22]. One study reported the proportion of PWID (54%) in the study population prior to HCV treatment [19]. The total study population is therefore comprised of current and former PWUD, with an unknown proportion of PWID at treatment commencement. All 5 studies reported the proportion of their study population who injected drugs post-SVR, which ranged from 21% to 50%.

HCV Treatment and Risk Reduction Interventions

One study treated patients with peg-IFN or IFN plus RBV [19], 2 studies used IFN with or without RBV [20, 21], and 2 studies did not state which HCV treatment was used [22, 23]. Three studies provided advice or counseling on reducing the risk of reinfection following treatment [19, 20, 22].

Study Follow-up

Study follow-up visits occurred every 6 months in 1 study [22], and every year in 3 studies [19, 20, 23]. One study [21] did not state the frequency of follow-up. Average follow-up ranged from 2.0 years to 4.7 years.

Confirmation of Reinfection

Reinfection was defined as a new HCV infection confirmed by sequencing analysis by 1 study [23], and as a positive HCV RNA test during the period of follow-up post-SVR by the remaining 4 studies [19–22]. In all 5 studies, individuals with a positive HCV RNA within 6 months of treatment completion were considered to be cases of relapse (rather than reinfection), and were excluded from the study.

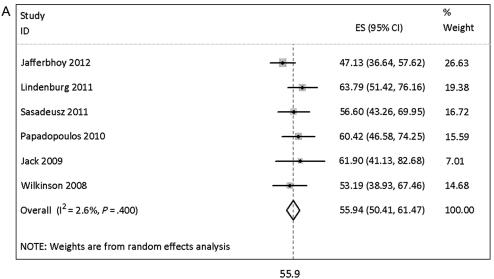
Data Synthesis

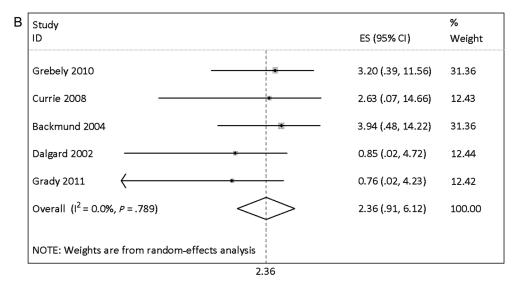
There was no evidence of bias based on a funnel plot examining the outcome of HCV reinfection (Supplementary Appendix 3). S84 • CID 2013:57 (Suppl 2) • Aspinall et al

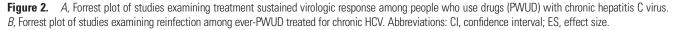
	Patient Characteristics							Intervention	Outcome				
First Author, Year, Location	Study Design and Recruitment	No.	Mean Age	Male	OST	GT1/4	Definition of Active Injecting (% of Cohort)	Treatment Setting, Type of Treatment, Mode of Delivery	80/80/80 Adherence (%)	Discontinued (%)	SVR by GT Among PWUD	SVR by GT Among PWID	
Jafferbhoy 2012, UK [14]	Retrospective cohort. Drug users referred to HCV services.	87	36.8 у	73%	NA	36%	Injecting drug use in 12 mo prior to starting treatment (33%)	Hospital- and community-based, nurse-led model. Treatment with peg- IFN alfa-2a/2b + RBV.	NA	19 (22%)	All: 47% GT1/4: 35% GT2/3: 54%		
Lindenburg 2011, Netherlands [15]	Prospective cohort. Drug users visiting drug services and primary care were offered testing and referral to in-house treatment.	58	47.7 y	77%	84%	28%	Injection drug use in 6 mo prior to starting treatment (19%)	Community-based service with visiting specialists. Treatment with peg- IFN alfa-2a/2b (directly observed) + RBV.	NA	10 (17%)	All: 64% GT1/4: 38% GT2/3: 76%		
Sasadeusz 2011, Australia [16]	Prospective cohort. Recruitment of those on OST users who were at tertiary hospitals.	53	37.9 у	79%	100%	42%	Injection drug use in 6 mo prior to starting treatment (36%)	Hospital-based. Treatment with peg- IFN alfa-2a + RBV.	45 (85%)	16 (30%)	All: 57% GT1/4: 36% GT2/3: 71%	GT1/4: 43% GT2/3: 75%	
Papadopoulos 2010, Greece [17]	Prospective cohort. Patients who reported injection drug use attending a tertiary hospital.	48	37.7 у	87%	NA	40%	Active injection drug use (100%)	Hospital-based. Treatment with peg- IFN alfa-2a/2b + RBV.	NA	NA	All: 60%	GT1/2/3: 60%	
Jack 2009, UK [18]	Prospective cohort. Inner- city GPs offering OST. Drug users attending drug services or primary care are referred to HCV nurse.	21	NA	NA	NA	33%	Active injection drug use (100%)	Community-based. Treatment in primary care by nurse under supervision of infectious disease specialist. Treatment with peg-IFN alfa-2a/ 2b + RBV.	NA	4 (19%)	All: 62 %	GT1/4: 43% GT2/3: 71%	
Wilkinson 2008, UK [13]	Retrospective cohort. Drug users attending a specialist addiction unit were offered in-house HCV testing and treatment.	47	43.4 y	NA	NA	~45%	Current injection of heroin or crack (29%)	Community- based. Treatment delivered by hepatologist and nurse at outreach clinics in NSP services or primary care. Treatment with peg-IFN alfa- 2a + RBV.	36 (77%)	NA	All: 53% GT1/4: 45% GT2/3: 56%		

Table 2. Characteristics and Outcomes of Studies Examining Pegylated Interferon and Ribavirin Treatment for Chronic Hepatitis C Virus Among People Who Use Drugs

Abbreviations: GP, general practice; GT, genotype; HCV, hepatitis C virus; NA, not available; NSP, Needle and Syringe Programme; OST, opioid substitution therapy; peg-IFN, pegylated interferon; PWID, people who inject drugs; PWUD, people who use drugs; RBV, ribavirin; SVR, sustained virologic response.







The pooled estimate of reinfection was 2.4 (95% CI, .9-6.1) per 100 PY. Among individuals who reported injection drug use post-SVR, the risk of HCV reinfection was 6.4 (95% CI, 2.5-16.7) per 100 PY.

GRADE Assessment

The quality of evidence for the SVR and treatment discontinuation outcomes was assessed as low (evidence derived from observational studies). The quality of evidence for the adherence outcome was assessed as very low (observational studies, sparse data). The quality of evidence for the reinfection outcome was also assessed as very low (observational studies, and concern about directness due to study population including former PWID). (Supplementary Appendix 4).

DISCUSSION

We found that among a population of PWUD, nearly half of whom reported actively injecting, pooled SVRs were 37% in GT1/4, and 67% in GT2/3 after peg-IFN/RBV treatment for chronic HCV. Further, our results demonstrate high adherence, low discontinuation of therapy, and a low rate of reinfection among PWUDs. Whereas previous reviews of treatment in PWID have focused on treatment outcomes among individuals maintained on OST, or who reported a defined period of abstinence from drugs [7, 8], we have limited our review to studies where all or a known proportion of the study participants reported actively injecting drugs. However, a limitation of our review is that we restricted to studies of peg-IFN/RBV

Table 3. Meta-analysis of Studies Examining Sustained Virologic Response Among People Who Use Drugs

Inclusion Criteria	Subgroup	No. of Studies	Pooled Estimate of SVR (95% CI) ^a	Heterogeneity (I ²)	Heterogeneity PValue
All studies		6	55.9% (50.4–61.3)	3%	.40
Sensitivity analysis	Higher-quality studies (≥6 by NOS)	4	54.5% (48.3–60.6)	29%	.24
Meta-analysis subgroups					
	All studies (PWUD)				
	Genotype 1/4	4	36.9% (25.6–48.2)	0%	.99
	Genotype 2/3	4	67.1% (55.9–78.3)	46%	.14
	PWID				
	All genotypes	3	61.4% (51.2–71.5)	0%	.98
	Genotype 1/4	2	42.9% (17.5–68.2)	0%	1.00
	Genotype 2/3	2	73.1% (55.2–91.0)	0%	.84

Abbreviations: CI, confidence interval; NOS, Newcastle-Ottawa Scale; PWID, people who inject drugs; PWUD, people who use drugs; SVR, sustained virologic response.

^a Random-effects method used if $I^2 \ge 30\%$.

treatment, and therefore our results have less direct relevance to the use of newer treatments such as protease inhibitors.

Our pooled SVRs are slightly lower than those quoted by the major clinical trials of peg-IFN/RBV treatment (46%–52% in GT1 and 76%–80% in GT2/GT3) [5, 6], but are similar to the results of 2 "real-life" studies undertaken outside of clinical trials (39%–46% in GT1 and 70%–84% in GT2/GT3) [24, 25]. This suggests that SVRs may indeed be slightly lower among PWUD but that the difference in real-life settings is likely to be small. Our findings therefore support current guidelines [9] that decisions about treatment should be made independently of an individual's injection drug use status.

Although we graded the quality of evidence for the SVR outcome as low, this was mainly due to the observational design of the studies, and randomized trials would not be possible for ethical reasons. Two studies in our review used nonrandomized comparator groups comprising never or former PWID, but these groups were too small to be used in a metaanalysis. However, our subgroup meta-analysis comparing PWUD and PWID found a similar pooled SVR in both groups, suggesting that among a population of patients accessing services for drug use, those who report active injecting have the same chance of SVR as those who do not report injecting, all other factors being equal. Unfortunately, we were unable to investigate other factors that may have affected treatment outcomes, due to the small number of studies and a lack of comparable data across studies. However, it has previously been suggested that lower social functioning, current opiate pharmacotherapy [26], and a history of untreated depression [27] are associated with a lower chance of SVR. An assessment of a patient's social circumstances and the availability of support (in addition to injecting behavior) should therefore be an important aspect of any decision about starting HCV treatment.

Although most of the studies in our review were specifically designed to increase the uptake of HCV treatment in PWID, the individuals who commenced treatment are likely to be a highly selected population. In one study, <50% of patients with chronic HCV were judged to be eligible for treatment [15], and in another, only 20% of individuals with chronic HCV actually attended for assessment [13]. The results of our review therefore relate to a specific population of PWID who are eligible and motivated enough to attend for treatment.

Our pooled estimate of treatment adherence was relatively high (82%), and treatment discontinuation was relatively low (22%) in PWUD, although these estimates were derived from a very small number of studies. Our estimate of treatment discontinuation is similar to the 15%–25% quoted by studies treating non-PWID outside of clinical trial settings [24, 25]. However, our estimate of treatment adherence is somewhat higher than previous reports [28], although this may in part be explained by the varying definitions of adherence across studies, with some calculating on-treatment adherence (ie, taking into consideration the number of missed doses while on therapy), and others calculating cumulative adherence (ie, including individuals who have discontinued therapy early) [29]. A greater standardization of definitions used to calculate adherence is needed to allow more meaningful comparisons between studies in the future [29].

The pooled risk of HCV reinfection was low (2.4 per 100 PY), suggesting only a small impact of reinfection on the longer-term effectiveness of treatment in PWUD. However, the total number of PY of observation across the 5 studies was very low, creating considerable uncertainty around this estimate. There was also

Study Characteristics (Conference Abstract)					Patient Characteristics and Study Outcomes							
First Author, Year of Publication	Location and Study Design	Recruitment and Exclusion Criteria	Treatment and Risk Reduction Interventions	SVR ^b	Age at Recruitment, y	% Male	PWID Post-SVR	Lost to Follow- up	Reinfection (Confirmed) ^b	Length of Follow-up (Follow-up in PWID Post-SVR)	Reinfection [Reinfection if PWID Post-SVR] ^a	
Grebely, 2010 [19]	Vancouver, Canada Prospective cohort	Illicit drug users attending 2 community clinics offering addiction services. HCV treatment from visiting ID specialists. 54% injected drugs in the 6 mo prior to HCV therapy.	RBV + peg-IFN alfa- 2a/2b or IFN alfa- 2b. Counseling on risk of reinfection	35	Mean, 44	86%	16 (46%)	11%	2 (0)	62.5 PY (37.7 PY)	3.2 (.4–11.6) [5.3 (.6–19.2)]	
Currie, 2008 [22]	San Francisco, USA Prospective cohort	Injection drug users who were part of a larger longitudinal study that recruited by advertising at hospital entrances, ID departments, liver and methadone clinics.	Antiviral treatment. HCV and drug counseling	9	Mean, 46	89%	2 (22%)	NA	1 (0)	38.0 PY (3.5 PY)	2.6 (.1–14.7) [28.6 (.7–159.2)]	
Backmund, 2004 [20]	Munich, Germany Prospective cohort	Opiate-dependent injection drug users receiving inpatient drug detoxification treatment were recruited to a study of HCV treatment.	IFN alfa-2a ± RBV. Counseling on risk of reinfection	18	Median, 32	61%	9 (50%)	NA	2 (1)	50.8 PY (23.8 PY)	3.9 (.48–14.2) [8.4 (1.0–30.4)]	
Dalgard, 2002 [21]	Oslo, Norway Prospective multicenter cohort	Individuals infected by injection drug use were recruited to a trial of HCV treatment. Patients had to state that they had been abstinent for 6 mo prior to HCV treatment.	IFN alfa ± RBV	27	Median, 30	67%	9 (33%)	NA	1 (1)	118.0 PY (40.0 PY)	0.9 (0–4.7) [2.5 (0–13.9)]	
Grady, 2011 [23] ^a	The Netherlands Prospective cohort	Illicit drug users who received HCV treatment through the Amsterdam cohort study of drug users.	HCV treatment delivered in multidisciplinary setting	42	NA	NA	9 (21%)	NA	1 (1)	131.6 PY (32.3 PY)	0.8 (0–4.2) [3.1 (.1–17.3)]	

Table 4. Characteristics and Outcomes of Studies Examining Hepatitis C Virus Reinfection After Sustained Virologic Response in Ever-People Who Use Drugs

Abbreviations: HCV, hepatitis C virus; ID, infectious disease; IFN, interferon; NA, not available; PY, person-years; PWID, people who inject drugs; RBV, ribavirin; SVR, sustained virologic response.

^a Reinfection rate per 100 PY (95% confidence interval).

^b No. of individuals in cohort who achieved SVR after treatment for HCV.

^c No. confirmed by genotyping or sequencing analysis.

uncertainty around the extent of loss to follow-up, which was only quoted by one of the studies in the review [19]. Further, the inclusion of former PWUD in the study population (for whom the risk of relapse to injection drug use may be lower) and the incorporation of harm reduction programs into some of the studies may have reduced the observed risk of HCV reinfection.

In assessing reinfection risk, consideration should also be given to how cases of HCV reinfection are distinguished from cases of HCV relapse. All of the reinfection studies in our review excluded individuals who received a positive HCV test within 6 months of their end of treatment date, even though some of these individuals may have experienced early reinfection with HCV, rather than early relapse. Conversely, participants who became HCV positive following SVR were assigned as cases of reinfection rather than late relapse, with only 1 study confirming reinfection using HCV sequencing [21]. Although late relapse is rare in patients treated with peg-IFN and RBV, it is considerably more common (4.7% after 5 years in one study [30]) in patients treated with interferon monotherapy, which was used in at least 2 of the studies included in our review [20, 21]. HCV sequencing (or at least genotyping) should ideally be performed in individuals with recurrence of virus, to distinguish between HCV reinfection and relapse. Our pooled estimate of reinfection risk should therefore be interpreted with caution.

We have demonstrated that acceptable treatment outcomes can be achieved in patients who report actively injecting drugs and who are eligible and committed to starting HCV treatment. Because of the small number of studies available, we were not able to investigate other factors, such as the mode of treatment delivery and the availability of treatment support, that are likely to affect treatment outcomes. There was considerable uncertainty around the risk of HCV reinfection following treatment. Further studies on the risk of reinfection are needed to assess the longer-term effectiveness of HCV treatment in PWID.

Supplementary Data

Supplementary materials are available at *Clinical Infectious Diseases* online (http://cid.oxfordjournals.org/). Supplementary materials consist of data provided by the author that are published to benefit the reader. The posted materials are not copyedited. The contents of all supplementary data are the sole responsibility of the authors. Questions or messages regarding errors should be addressed to the author.

Notes

Financial support. J. S. D. is supported by a National Health and Medical Research Council (NHMRC) postgraduate scholarship, J. G. is supported by an NHMRC Early Career Development Fellowship, and M. E. H. is supported by an NHMRC Senior Research Fellowship.

Supplement sponsorship. This article was published as part of a supplement entitled "Prevention and Management of Hepatitis C Virus Among People Who Inject Drugs: Moving the Agenda Forward," sponsored by an unrestricted grant from the International Network on Hepatitis in Substance

Users (INHSU), The Kirby Institute (University of New South Wales), Abbvie, Gilead Sciences, Janssen-Cilag, and Merck.

Potential conflicts of interest. J. G. is on an advisory board for Merck Sharp & Dohme. G. J. D. is a consultant/advisor for and has received research grants from Roche, Merck, Janssen, Gilead, and Bristol-Myers Squibb. All other authors report no potential conflicts.

All authors have submitted the ICMJE Form for Disclosure of Potential Conflicts of Interest. Conflicts that the editors consider relevant to the content of the manuscript have been disclosed.

References

- 1. Robotin MC, Copland J, Tallis G, et al. Surveillance for newly acquired hepatitis C in Australia. J Gastroenterol Hepatol **2004**; 19:283–8.
- Armstrong GL, Wasley A, Simard EP, McQuillan GM, Kuhnert WL, Alter MJ. The prevalence of hepatitis C virus infection in the United States, 1999 through 2002. Ann Intern Med 2006; 144:705–14.
- 3. Grebely J, Dore GJ. What is killing people with hepatitis C virus infection? Semin Liver Dis **2011**; 31:331–9.
- 4. Martin N, Vickerman P, Foster G, Hutchinson S, Goldberg D, Hickman M. Can antiviral therapy for hepatitis C reduce the prevalence of HCV among injecting drug user populations? A modelling analysis of its prevention utility. J Hepatol 2011; 54:1137–44.
- Hadziyannis S, Sette H, Morgan T, et al. Peginterferon-alpha2a and ribavirin combination therapy in chronic hepatitis C: a randomized study of treatment duration and ribavirin dose. Ann Intern Med 2004; 140:346–55.
- Fried MW, Shiffman ML, Reddy KR, et al. Peginterferon alfa-2a plus ribavirin for chronic hepatitis C virus infection. N Engl J Med 2002; 347:975–82.
- Hellard M, Sacks-Davis R, Gold J. Hepatitis C treatment for injection drug users: a review of the available evidence. Clin Infect Dis 2009; 49:561–73.
- Zanini B, Covolo L, Donato F, Lanzini A. Effectiveness and tolerability of combination treatment of chronic hepatitis C in illicit drug users: meta-analysis of prospective studies. Clin Ther 2010; 32:2139–59.
- National Institutes of Health. National Institutes of Health conference statement: management of hepatitis C: June 10–12, 2002. Hepatology 2002; 36:S3–20.
- Edlin B, Kresina T, Raymond D, et al. Overcoming barriers to prevention, care and treatment of hepatitis C in illicit drug users. Clin Infect Dis 2005; 40:S276–85.
- 11. Wells G, Shea B, O'Connell D, Peterson J, Welch V, Losos M. The Newcastle-Ottawa Scale (NOS) for assessing the quality of nonrandomised studies in meta-analyses. Ontario, Canada: Ottawa Hospital Research Institute. Available at: http://www.ohri.ca/programs/clinical_epidemio logy/oxford.asp. Accessed 1 February 2012.
- GRADE Working Group. Grading quality of evidence and strength of recommendations. BMJ 2004; 328:1–8.
- Wilkinson M, Crawford V, Tippet A, et al. Community-based treatment for chronic hepatitis C in drug users: high rates of compliance with therapy despite ongoing drug use. Aliment Pharmacol Ther 2008; 29: 29–37.
- Jafferbhoy H, Miller M, Dunbar J, Tait J, McLeod S, Dillon J. Intravenous drug use: not a barrier to achieving a sustained virological response in HCV infection. J Viral Hepatitis 2012; 19:112–9.
- Lindenburg C, Lambers F, Urbanus A, et al. Hepatitis C testing and treatment among active drug users in Amsterdam: results from the DUTCH-C project. Eur J Gastroenterol Hepatol 2011; 23:23–32.
- Sasadeusz J, Dore G, Kronborg I, Barton D, Yoshihara M, Weltman M. Clinical experience with the treatment of hepatitis C infection in patients on opioid pharmacotherapy. Addiction 2011; 106:977–84.
- Papadopoulolos V, Gogou A, Mylopoulou T, Mimidis K. Should active injecting drug users receive treatment for chronic hepatitis C? Arq Gastroenterol 2010; 47:238–41.
- 18. Jack K, Willott S, Manners J, Varnam M, Thomson J. Clinical trial: a primary-care-based model for the delivery of anti-viral treatment to

injecting drug users infected with hepatitis C. Alimenta Pharmacol Ther **2009**; 29:38–45.

- Grebely J, Knight E, Ngai T, et al. Reinfection with hepatitis C virus following sustained virological response in injection drug users. J Gastroen Hepatol 2010; 25:1281–4.
- Backmund M, Meyer K, Edlin B. Infrequent reinfection after successful treatment for hepatitis C virus infection in injection drug users. Clin Infect Dis 2004; 39:1540–3.
- Dalgard O, Bjoro K, Hellum K, Myrvang B, Skaug K, Gutigard B. Treatment of chronic hepatitis C in injecting drug users: 5 years' follow-up. Eur Addict Res 2002; 8:45–9.
- 22. Currie S, Ryan J, Tracy D, et al. A prospective study to examine persistent HCV reinfection in injection drug users who have previously cleared the virus. Drug Alcohol Depend **2008**; 93:148–54.
- 23. Grady B. Low rate of reinfection with hepatitis C virus following sustained virological response among active drug users in Amsterdam. In: 62nd Annual Meeting of the American Association for the Study of Liver Diseases, San Francisco, CA, 4–8 November 2011. Abstract 996.
- 24. Borroni G, Andreoletti M, Casiraghi M, et al. Effectiveness of pegylated interferon/ribavirin combination in 'real world' patients with chronic hepatitis C virus infection. Aliment Pharmacol Ther **2008**; 27:790–7.

- 25. Innes H, Hutchinson S, Allen S, et al. Ranking predictors of a sustained viral response for patients with chronic hepatitis C treated with pegylated interferon and ribavirin in Scotland. Eur J Gastroen Hepatol 2012; 24:646–55.
- Dore GJ, Hellard M, Matthews GV, et al. Effective treatment of injecting drug users with recently acquired hepatitis C virus infection. Gastroenterology 2010; 138:123–35.. e1–2.
- 27. Alvarez-Uria G, Day J, Nasir A, Russell S, Villar F. Factors associated with treatment failure of patients with psychiatric disease and injecting drug users in the treatment of genotype 2 or 3 hepatitis chronic infection. Liver Int 2009; 29:1051–5.
- McHutchison J, Manns M, Patel K, et al. Adherence to combination therapy enhances sustained response in genotype-1–infected patients with chronic hepatitis C. Gastroenterology 2002; 123:1061–9.
- 29. Weiss J, Brau N, Stivala A, Swan T, Fishbein D. Review article: adherence to medication for chronic hepatitis C—building on the model of human immunodeficiency virus antiretroviral adherence research. Aliment Pharm Therap 2009; 30:14–27.
- 30. Veldt B, Saracco G, Boyer N, et al. Long-term clinical outcome of chronic hepatitis C patients with sustained virological response to interferon monotherapy. Gut **2004**; 53:1504–8.