# Tribo-informatics approaches in tribology research: A review

Nian YIN<sup>1,2</sup>, Zhiguo XING<sup>3</sup>, Ke HE<sup>1,2</sup>, Zhinan ZHANG<sup>1,2,\*</sup>

<sup>1</sup> State Key Laboratory of Mechanical System and Vibration, Shanghai Jiao Tong University, Shanghai 200240, China

<sup>2</sup> School of Mechanical Engineering, Shanghai Jiao Tong University, Shanghai 200240, China

<sup>3</sup> National Key Laboratory for Remanufacturing, Army Academy of Armored Forces, Beijing 100072, China

Received: 22 October 2021 / Revised: 10 December 2021 / Accepted: 08 January 2022

© The author(s) 2022.

**Abstract:** Tribology research mainly focuses on the friction, wear, and lubrication between interacting surfaces. With the continuous increase in the industrialization of human society, tribology research objects have become increasingly extensive. Tribology research methods have also gone through the stages of empirical science based on phenomena, theoretical science based on models, and computational science based on simulations. Tribology research has a strong engineering background. Owing to the intense coupling characteristics of tribology, tribological information includes subject information related to mathematics, physics, chemistry, materials, machinery, etc. Constantly emerging data and models are the basis for the development of tribology. The development of information technology has provided new and more efficient methods for generating, collecting, processing, and analyzing tribological data. As a result, the concept of "tribo-informatics (triboinformatics)" has been introduced. In this paper, guided by the framework of tribo-informatics, the application of tribo-informatics methods in tribology is reviewed. This article aims to provide helpful guidance for efficient and scientific tribology research using tribo-informatics approaches.

Keywords: tribo-informatics; data-driven; artificial intelligence; information technology; machine learning

# 1 Introduction

With the development of engineering technology, the structures of various industrial products and exceptional equipments are becoming increasingly complex, and the working conditions are becoming more severe. At the same time, the requirements for operational reliability and stability are increasing. A tribological system generally comprises the tribopairs, lubricating medium, and working environment (as shown in Fig. 1). Tribological systems exhibit subject coupling, time dependence, and system dependence, which have led to a wide range of data sources and numerous theoretical models in tribological research. Tribology researchers have often analyzed various simulations [1], experiments, and engineering data to explain tribological phenomena or develop theoretical or predictive models. In general, data and models are the basis for the study of tribology, and accelerating the transmission of information between them is the key to improving the efficiency of tribology research.

Information technology is a method of generating, collecting, processing, and analyzing information. With the development of information technology, information processing methods are no longer limited to traditional regression, fitting, and induction methods. The development of machine learning and artificial intelligence technologies has dramatically improved the efficiency of information processing methods, and the scope of application has continued to expand. Therefore, the possibility of integrating informatics and other disciplines, such as health information technology [2], supply chain information technology [3], and educational information

<sup>\*</sup> Corresponding author: Zhinan ZHANG, E-mail: zhinanz@sjtu.edu.cn

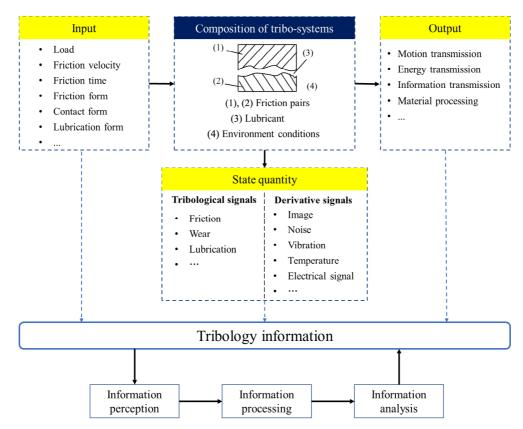


Fig. 1 Components of tribo-systems.

technology [4], has been accelerated. Tribo-informatics was also developed in this context, and it has improved the tribology research efficiency and process by establishing tribology standards, building tribology databases, and using information technology to collect, classify, store, retrieve, analyze, and disseminate tribology information [5].

At present, tribo-informatics methods have numerous functions, such as regression and clustering [6]. The purposes of the application of tribo-informatics mainly include condition monitoring, behavior prediction, and optimization of tribological systems [7–9]. In a sense, the ultimate goal of informatics methods is to obtain the relationship between data. When the goal is to obtain the relationship between the tribological quantity and time quantity, system behavior prediction is employed; when the goal is to obtain the relationship between the tribological quantity and state quantity, system state monitoring is used; and when the goal is to obtain the relationship between the system input and output, system optimization is employed. The tribological model aims to solve the problem of the attribution of different types of data to facilitate more accurate data analysis using informatics methods. From this perspective, the model can guide the processing of data, and the data can enrich the meaning of the model. Therefore, the collaborative driving of the data and model is an indispensable research method in tribo-informatics. This article reviews the application of informatics methods in tribological research in detail based on the three aspects mentioned above.

# 2 Meaning of tribo-informatics methods

The functions of a tribological system may include transmitting information, movement, or energy or generating material deformation to achieve processing purposes. The output of a tribological system is the function that it aims to achieve. The state of a tribological system includes tribological and derivative signals. It should be noted that these signals may also be the target outputs of the tribological system. For example, in the bearing tribological system of a satellite momentum wheel, the output is the moment of momentum, the inputs can be the material of the friction pairs, lubrication methods, surface treatment, etc., and the state quantities are the friction, vibration, wear rate, friction heat, and other parameters.

The tribo-informatics approach is a collection of all of the methods used to process tribological information. It includes not only traditional information processing methods such as the Gaussian regression method, linear regression method, and least squares method, but also advanced machine learning methods. Artificial intelligence methods are the products of machine learning development. The primary purpose of tribo-informatics methods is to obtain the relationship between various quantities in a tribological system.

1) When the relationship between an observable state quantity and unobservable state quantity is obtained, state monitoring of the tribological system is realized.

2) When the relationship between the input quantity or current state quantity and a future state quantity is obtained, prediction of the tribological behavior can be realized.

3) When the relationship between the input and target output is obtained, the tribological system can be optimized to obtain a better output.

Tribology information processing needs to be based on the basic models and principles of tribology to realize the deep integration of informatics and tribology. For example, the peak value of the sound signal can be selected as a characteristic parameter to study its relationship with friction; or gray-scale image information can be processed to study the relationship between image information and the wear rate. In the framework of tribo-informatics, it should be aimed to ensure that the selection of each characteristic parameter has a physical meaning, which is referred to as "model-driven data processing". Inevitably, in some cases, it is difficult to determine the most suitable characteristic parameters using the basic models or principles of tribology. In this case, it is necessary to evaluate the relationships between multiple characteristic parameters of two physical variables. Correlations can then be used to obtain the optimal characteristic parameters. More importantly, the determination of optimal characteristic parameters can be used to develop new tribological physical

models or principles, referred to as "data-driven model optimization".

The application purposes of specific tribological informatics technology can be divided into regression, classification, clustering, and dimensionality reduction (as shown in Fig. 2). The quantitative tribological relationship can be determined using regression methods, the tribological behavior characteristics can be determined using classification methods, new tribology laws can be discovered using clustering methods, and tribological research efficiency can be improved using dimensionality reduction methods. Among these methods, artificial neural network (ANN), support vector machine (SVM), *k*-nearest neighbor (KNN), and random forest (RF) methods are the most commonly used.

# 2.1 ANNs in tribology research

ANNs, which consist of a large number of node connections (as shown in Fig. 3), are a research topic of considerable interest in artificial intelligence. Each node represents an incentive function, and each connection between two nodes has a corresponding weight [10]. ANNs have a high degree of nonlinearity and have played enormous roles in regression, classification, clustering, etc. There are three main types of units in ANN methods: input, hidden, and output units. The input unit accepts signals and data from the outside world. The output unit realizes the output of the processing results of the system. The hidden unit is located between the input and output units and cannot be observed.

In tribological research, system input information (such as the friction speed and load) is typically used as the input unit. System output information (such as the friction, wear, and lubrication) is used as the output unit. In addition, some easy-to-observe state quantities (such as acoustic signals, electrical signals, and vibration signals) can also be used as input units to obtain difficult-to-observe state quantities (such as the coefficient of friction (COF) and wear rate).

#### 2.2 SVM in tribology research

SVM is a generalized linear classifier that performs binary data classification based on supervised learning [11]. Its purpose is to find the farthest hyperplane

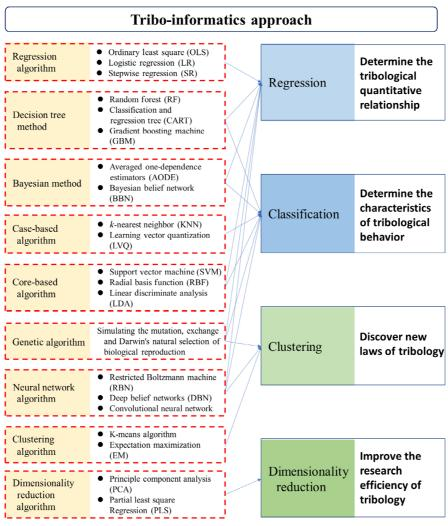


Fig. 2 Classification and function of tribo-informatics methods.

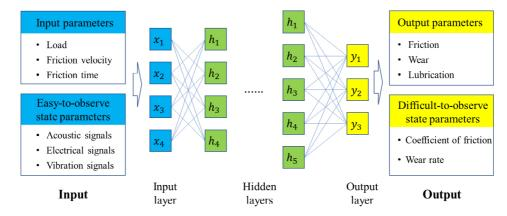


Fig. 3 Application of ANN methods in tribology research.

from various sample points, i.e., the hyperplane with the most significant separation (as shown in Fig. 4). When encountering situations that are not entirely linearly separable, slack variables need to be introduced. In a situation that is not linearly separable, the sample can also be mapped to a high-dimensional space to enable linear separation. SVM has strict mathematical support and strong interpretability, and thus it is

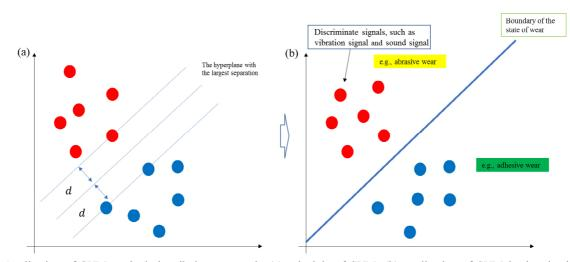


Fig. 4 Application of SVM methods in tribology research: (a) principle of SVM; (b) application of SVM in the classification of tribological behavior characteristics.

usually applied to behavior classification in tribological research.

#### 2.3 KNN in tribology research

KNN is one of the simplest and most commonly used classification algorithms [12]. It uses the categories of the k nearest samples to determine the appropriate category for a data point. The k value in the KNN is very important for the classification. As the k value increases from small to large, the error rate initially decreases and then increases. Therefore, when determining a batch of samples, there is a critical optimal k value (as shown in Fig. 5). In tribological research, KNN is often used to predict the COF and wear rate [13].

#### 2.4 RF in tribology research

The RF method is a classifier containing multiple decision-makers, which is mainly used to solve classification and regression problems. It can achieve high prediction accuracy with a small amount of calculations, and it is not sensitive to the missing parts of the data (as shown in Fig. 6). First, random sampling with replacement is performed on the original training set to form *K* training sets. Subsequently, *m* features are randomly selected for each training set to form *K* classification models; finally, the best classification is determined through a majority vote. In this way, the RF can generally increase the number of decision trees and overcome the shortcomings of a single decision tree, which is prone to overfitting.

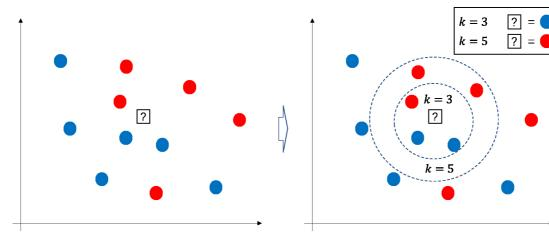


Fig. 5 Simplified schematic of the KNN method.

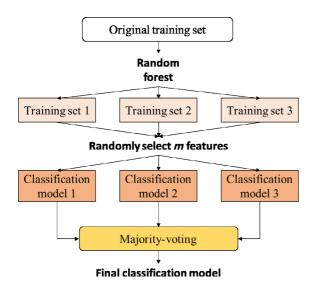


Fig. 6 Simplified schematic of the RF method.

Applying RF to tribological research can easily predict tool wear [14, 15], COFs, and wear rates [13, 16].

# **3** Application of the tribo-informatics approach in tribology

For the purposes of tribological research, the applications of tribo-informatics can be divided into three main categories: tribological status monitoring, tribological behavior prediction, and tribological system optimization. In this section, the specific operation procedures for each application purpose are discussed in detail. In addition, the application of tribo-informatics approaches is described in the form of a framework. It should be noted that triboinformatics approaches are not a simple application of informatics methods to tribological problems. Rather, they are essentially methods driven by data and model collaboration. The tribological physical model can assist informatics methods in completing more accurate and reliable calculations.

# 3.1 Condition monitoring of tribological systems

State monitoring of a tribological system mainly refers to the use of by-product information of the tribological system to monitor the friction state (as shown in Fig. 7). Condition monitoring of a tribological system plays an essential role in the real-time diagnosis of faults and maintenance of the system. For example, the working state of a bearing can be evaluated based on the state of the friction force and the friction torque of the bearing using RF, gradient boosting classifier (GBC), and extra tree classifier (ETC) methods [17, 18]. Easy-to-observe system state variables, such as images, sound pressure, temperature, lubricating oil quality, and vibration, are often used to monitor tribological variables that are not easy to measure, such as wear, friction, and lubrication.

# 3.1.1 Wear status monitoring

Abrasion is the factor that most directly affects the performance of mechanical systems. Changes in the state of abrasion usually lead to abnormalities in sound [19], image, and vibration signals [20]. In addition, analyzing the abrasive particles can also provide status information regarding the wear behavior. Wear state monitoring is mainly divided into the wear monitoring of machining and functional parts.

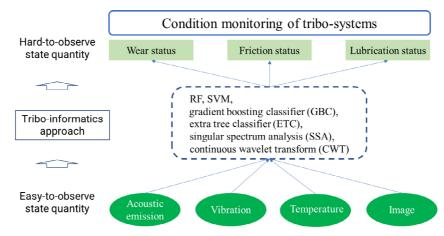


Fig. 7 Application of tribo-informatics approaches in tribological condition monitoring.

# (1) Wear monitoring of machining parts

In wear status monitoring, tool wear monitoring is a widespread application that determines the quality and efficiency of processing. If the tool status can be monitored in real-time, the tool repair and replacement times can be accurately selected. Sound pressure, images, and vibration signals have all been used to monitor tool wear. For instance, the SVM learning model can be used to determine the relationship between the sound domain signal and tool wear phenomena [21]. Expanding the regularized particle filtering technique can reduce errors caused by pure data processing [22], which is referred to as a semiphysical model. Advanced machine learning methods with multi-feature multi-model ensembles and dynamic smoothing schemes can also be used to monitor tool ear [23]. Using pseudo-local singular spectrum analysis (SSA) to process vibration signals is also an excellent way to monitor tool wear [24].

In existing research, the status monitoring of tool wear has mostly been qualitative in nature. Therefore, the use of decision-making algorithms can provide improved efficiency.

(2) Wear monitoring of functional parts

Wear behavior is present in the movable connection parts in a mechanical system, and thus wear status monitoring can provide a reference for the working quality and remaining life of the mechanical system. Chang et al. [25] proposed a method for evaluating the degree of wear combined with image data sets. Acoustic emission is an essential technology for monitoring wear conditions, and it can be used to distinguish wear conditions such as running-in, inadequate lubrication, and particle-contaminated oil [26, 27]. Using continuous wavelet transform (CWT) and SVM as classifiers is also an effective method for monitoring wear status [28]. Moreover, the shape characteristics of wear particles can also reflect the wear state. The radial concave deviation (RCD) method has thus been used to elucidate the relationship between the structure of wear particles and the wear state [29, 30].

# 3.1.2 Friction status monitoring

Friction state monitoring can be divided into the monitoring of friction forms and the monitoring of

friction characteristic quantities (such as the friction force and friction torque). At present, there are more monitoring techniques for friction forms than for friction characteristics [28, 31]. Research on friction state monitoring is scarce, but state monitoring of the frictional force or frictional torque is important for high-precision and high-stability mechanical systems, such as aero-engine shaft-bush adjustment mechanisms and satellite attitude control systems (e.g., momentum wheels). As the requirements for the precision and reliability of industrial products increase, friction state monitoring will play a more significant role.

# 3.1.3 Lubrication status monitoring

Lubrication is an essential factor that affects wear and friction. Therefore, most of the current monitoring of lubrication status is carried out from two perspectives: the friction status [32] and oil status [33]. In general, ANN and linear discriminant analysis (LDA) can be used to classify the lubricants in different states.

# 3.2 Prediction of tribological system behavior

Predicting the behavior of a tribological system is the best fusion of information technology and tribology (as shown in Fig. 8). This prediction is of great significance for predicting the failure and remaining service life of mechanical systems. The applications of predictions of tribological system behavior generally include cutting processing [34], friction stir welding [35], geological tribology [36–38], and basic tribological research. The following sections summarize the three aspects of wear prediction, friction prediction, and lubrication prediction.

# 3.2.1 Wear prediction

In the study of tribo-systems, most researchers have focused on the damage caused by friction to mechanical parts, and most of this damage is caused by wear. Therefore, wear prediction accounts for a considerable proportion of the existing research. Wear prediction mainly includes two categories: quantitative analysis of wear and classification of wear behavior. Quantitative analysis is mainly used to predict the wear rate, wear amount, etc., whereas behavior prediction is mainly used to predict the wear behavior characteristics.

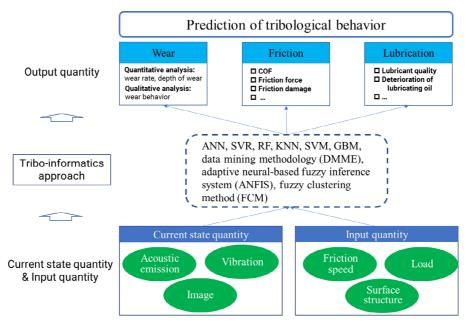


Fig. 8 Application of tribo-informatics approaches for the prediction of tribological behavior.

# (1) Quantitative analysis of wear

The quantitative prediction of tool wear mainly involves first collecting a large amount of data and then determining the relationship between the wear amount and time [39–41]. A variety of information technologies can be used in this process, such as ANNs [42–45], support vector regression (SVR) [46, 47], RF methods [14, 15], and the adapted data mining methodology (DMME) [48, 49]. Generally, the process of applying artificial intelligence and machine learning to wear prediction involves using the neural network method to learn from the data, genetic programming to determine the mathematical expression for the wear amount, and a fuzzy inference system to impose rules with physical meaning [50].

Most quantitative research on wear is based on tool wear [23, 42, 51], and machine learning methods have been used to process large amounts of test data to predict the wear rates [52, 53]. At the same time, some quantitative wear analyses aim to elucidate the impact of different materials on the wear. For example, the influence of composite materials [54, 55], biological friction materials [56], and materials with different surface textures on the amount of wear can be investigated using machine learning methods. Hasan et al. [13, 16] compared five different machine learning algorithms, including KNN, SVM, ANN, RF, and gradient boosting machine (GBM), which is instructive for the application of machine learning methods to tribological problems. They found that GBM was more suitable for predicting tribological behavior, whereas RF was more suitable for predicting wear behavior.

#### (2) Classification of wear behaviors

Wear behavior is a qualitative state that must be distinguished. It is related to many factors, including the material processing parameters, material composition [57], working conditions, lubrication conditions [58, 59], etc. [60]. To predict wear behavior, it is usually necessary to use clustering, decision-making, fuzzy inference, and other processing methods, such as the ANN approach, adaptive neural-based fuzzy inference system (ANFIS) technique, and the fuzzy clustering method (FCM) [61].

Generally, the determination of the wear behavior state requires the involvement of physical rules. Therefore, combining ANN models, belief rule-based (BRB) inference models, and evidential reasoning (ER) rule models can better identify wear problems [62].

# 3.2.2 Friction prediction

In cutting work, information technology can predict the cutting force, which is related to the cutting parameters, tool geometry, and tool wear conditions. Therefore, friction prediction is related to the condition monitoring system. The condition monitoring system inputs parameters to the prediction model, and then establishes the intelligent friction prediction model using deep neural network (DNN) [34] and SVR methods [63]. In addition to tool friction prediction, friction prediction generally includes friction damage [64] and friction prediction during machining [65, 66].

In addition to friction, predicting COFs is of great significance for the operation of tribo-systems, such as the COF of coatings [48, 67, 68], pipe friction coefficients [69–71], and automobile friction coefficients [72]. The COF is a critical indicator in tribology for measuring the advantages and disadvantages of tribological components. The realization of accurate COF predictions can be used not only to evaluate the future functional status of the tribological system but also to guide the selection of pre-preparation processes. The DNN method plays a significant role in predicting COFs [13, 16, 52].

#### 3.2.3 Lubrication prediction

Prediction of the lubrication performance generally involves analyzing the relationship between the surface lubrication performance and surface characteristics (roughness, surface texture, etc.) [73, 74], the evolution of the lubricant performance [75], and life prediction [76]. Prediction of the lubrication performance plays a vital role in the optimization of tribological systems.

# 3.3 Tribological system optimization

The optimization of a tribological system is a method to improve the operational performance of the tribological system based on predicting the tribological behavior (as shown in Fig. 9). This can be deduced from the composition of the tribological system. Optimization of a tribological system can be implemented from three perspectives: optimization of the tribo-pair materials, optimization of the lubricant, and optimization of the working conditions. Artificial intelligence and machine learning methods have played a considerable role in this direction by improving design efficiency and reducing design costs. It should be noted that tribological system optimization is usually a systematic engineering problem, and thus the optimization should be performed comprehensively by considering three aspects: tribo-pairs, lubricants, and working conditions.

# 3.3.1 Optimization of tribo-pairs

The optimization of tribo-pairs can be divided into three research directions: surface texture design, material design, and material selection.

(1) Surface texture optimization

By measuring the friction results under different surface texture modification conditions, artificial intelligence methods can be used to evaluate the impact of the manufacturing process on friction, and the results can be applied to control the friction phenomena by designing surface textures with different parameters [77–79]. When the preparation process or surface texture design is reversed from the expected friction state, the tribological system is optimized [80, 81].

# (2) Surface material optimization

Both the design of the composite material [82–84] and the parameters of the carburizing and nitriding processes [85] can be optimized using the ANN

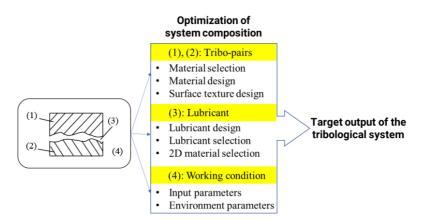


Fig. 9 Optimization of a tribological system.

method. The design of the material comprises only two aspects that can be changed: the composition of the material and the structure of the material (achieved mainly by changing the process parameters) [86].

# (3) Surface material selection

Rather than design new tribo-pair materials, it is more common in engineering to select suitable materials to complete specific tribological tasks. This requires engineers to have the ability to screen specific materials from a large number of candidates, and information technology provides this ability. Luo et al. [87] established a database of industrial tribological coatings, and the performance of these coatings was evaluated through simple tests and then screened according to actual engineering requirements. Decision tree-based models play an essential role in the material screening process, as these models can support the high-throughput screening of materials to be selected [88, 89].

# 3.3.2 Optimization of the lubricant

Lubricants generally have the effect of reducing friction and wear. Designing or selecting a suitable lubricant is crucial for the optimization of the tribological system. The optimization of lubricants is mainly divided into the synthesis of new lubricants [90, 91] and the allocation of lubricant ratios [92, 93]. With the development of two-dimensional (2D) materials, the screening of 2D materials has also become an essential aspect of lubricant material optimization.

# 3.3.3 Design of the working conditions

The input parameters of the tribological system (such as the sliding speed and load) [94, 95] and environmental conditions in the tribological system (such as the temperature and humidity) [96, 97] will

affect the output of the tribological system. To obtain the target output, it is sometimes necessary to design reasonable working conditions to realize the optimization of the tribological system.

# 4 Typical application scenarios of triboinformatics approaches

Tribo-informatics approaches have many application scenarios in the field of tribology. Among these applications, some typical scenarios can be identified. A summary of the successful application of triboinformatics approaches in these typical scenarios can provide a reference for the comprehensive integration of tribology and informatics in the future. Based on an analysis of a large amount of literature, three typical tribological informatics application scenarios can be summarized: the cutting process, friction stir welding, and wear analysis based on ferrographs. Tribo-informatics approaches have played a significant role in these scenarios and have processed more than one type of tribology information. In a sense, triboinformatics approaches have changed the research framework of these scenarios and promoted the iterative upgrading of additional tribological research methods in the future.

# 4.1 Cutting process

Cutting is an important machining process, and it is also a very complex nonlinear process [34]. To ensure a stable and reliable machining quality, it is necessary to monitor and analyze the cutting parameters, cutting force, tool wear, and other parameters (as shown in Fig. 10). The cutting force can reflect the state of the surface processing, and it also affects the tool



Fig. 10 Applications of tribo-informatics approaches in the cutting process.

life, processing roughness, and surface geometry [98]. Tool wear significantly affects the machined surface texture, tool life, and machining costs. Selecting suitable initial settings of the cutting parameters is an important method for optimizing the cutting process. Reasonable settings can effectively improve the tool wear and prepare target surfaces.

# 4.1.1 Cutting force prediction

Precise cutting force prediction can provide an important reference for computer numerical control (CNC) machining [99]. It is difficult to capture the complex and changeable processing conditions using basic theoretical modeling, and thus it is difficult for the accuracy of these approaches to meet the requirements of engineering applications. To solve this problem, Xu et al. [100] proposed a cutting force prediction model called "ForceNet," which combined basic physical properties into a structured neural network. Hao et al. [101] proposed a relatively complete model based on ANN, which used the cutting speed, feed rate, depth of cut, and tool inclination along with outputs of the thrust, radial force, and main cutting force as inputs to predict the cutting force in the cutting process. Jurkovic et al. [102] compared three different machine learning methods (SVR, ANN, and polynomial (quadratic) regression) to predict the cutting force, roughness, and tool life, and the results showed that polynomial (quadratic) regression was superior to SVR and ANN for predicting the cutting force. These studies also show that for prediction of the same tribological quantity, multiple triboinformatics methods can be used. However, the same tribo-informatics approach has different calculation efficiencies and accuracies for the monitoring and prediction of different tribological quantities. For example, ANNs can obtain complex nonlinear relationships but require many parameters. KNN is suitable for the automatic classification of class domains with a relatively large sample size, but it is very computationally intensive. RF can solve some over-fitting problems, but it is not suitable for dealing with noisy sample sets. Therefore, to balance efficiency and accuracy, it is necessary to classify different tribological problems and select appropriate triboinformatics methods.

The monitoring of the cutting force also plays an important role in the prediction and suppression of machining chatter. Peng et al. [103] proposed a new method based on a dynamic cutting force simulation model and SVM, which could predict machining chatter.

# 4.1.2 Tool wear prediction

Tool wear prediction is an important basis for evaluating the cutting tool life and machining quality. Tool wear prediction mainly includes data-driven modeling and physics-based modeling methods [44, 104-107]. Tool wear can be predicted by analyzing various signals such as the cutting force, acoustic emissions, temperature [108], and vibration [109, 110]. Gouarir et al. [42] proposed a tool wear process prediction system that used the cutting force to reflect the tool-side wear status and a convolutional neural network (CNN) to predict tool wear; the method was verified based on milling experiments. Thangarasu et al. [111] used the cutting force and surface roughness as inputs and predicted the flank wear of a cutting tool using the ANN method. Subsequently, EN8 steel was used as the cutting material, and different cutting depths and cutting speeds were set to verify the accuracy of the model. Kong et al. [112] presented a tool wear predictive model based on the integrated radial basis function-based kernel principal component analysis (KPCA\_IRBF) and relevance vector machine (RVM), which could improve the prediction accuracy compared to traditional prediction methods such as partial least squares regression (PLSR), ANN, and SVM.

Image processing of tool wear marks is another important method for tool wear prediction. This method is representative of non-contact measurement methods. Bergs et al. [113] proposed a deep learning method for image processing, in which the wear state of the tool could be quantified through wear images. Generally, the analysis of wear images is only used as a qualitative analysis of wear status, and the quantification of wear images will be affected by many factors, including pixels, lighting conditions, and material composition differences. With the improvement in image noise reduction and feature value selection methods, wear images will play an increasingly important role.

# 4.2 Friction stir welding

Friction is an inevitable product of the cutting process. In contrast, friction is a necessary condition for the process of friction stir welding. Friction stir welding is used for welding between workpieces, and thus the prediction and optimization of the welding quality are the main objectives of the application of tribo-informatics methods (as shown in Fig. 11). Many machine learning methods have been used to predict the welding quality of friction stir welding, including ANN [114], regression models (RSM), SVM [115], and ANFIS [116–118]. In the welding process, the required process parameters may affect the welding quality [119-122], and achieving accurate prediction of the welding quality as a multi-objective welding optimization problem provides the basis for these parameters [97, 123].

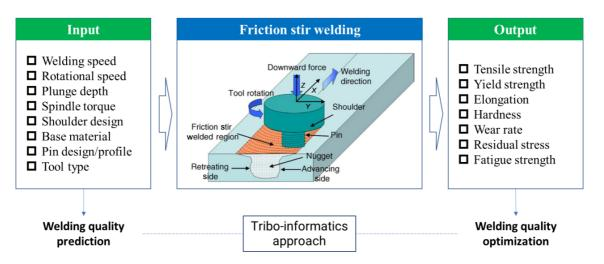
To predict and optimize the welding quality, it is necessary to obtain the relationship between input quantities (such as the welding speed, rotation speed, cutting depth, and tool type), state quantities (such as welding vibration, sounds, and images), and output quantities (such as the tensile strength, yield strength, hardness, and residual stress) [119, 124]. Friction stir welding is a complex tribological process with many input, output, and state quantities. The purpose of the tribo-informatics approach is to obtain the relationship between several tribological system quantities, and thus it is widely used in friction stir welding.

#### 4.2.1 Welding quality prediction

Because welding quality comprises multiple evaluation indicators, welding quality predictions are mostly used to study the relationship between certain input quantities and output quantities. For example, Verma et al. [126] regraded the speed and feed rate as input variables with the ultimate tensile strength as the output variable to predict the welding quality using ANN, M5P tree regression, and RF. RF was found to be a more suitable algorithm for predicting the quality of joint welding. Das et al. [127] used real-time torque signals to monitor the friction stir welding process, and predicted internal defects in the process. SVR, ANN, and general regression methods were used together, and SVR showed better prediction performance than the other two methods. Mishra et al. [128] used the tool rotation speed, axial force, and welding speed as inputs to the ANN method to predict the corrosion resistance of welded parts. When the quality evaluation index of friction stir welding is changed, more algorithm models will be available to predict the welding quality.

#### 4.2.2 Welding quality optimization

Welding quality optimization is a method to enable proper design of input quantities based on the relationship between the input quantity and output quantity to achieve the target welding quality [116]. Tansel et al. [129] developed a genetically optimized neural network system (GONNS) for intelligent



**Fig. 11** Applications of tribo-informatics approaches in friction stir welding [119, 125]. Reproduced with permission from Ref. [119], © The Korean Institute of Metals and Materials 2020; Ref. [125], © Elsevier B.V. 2005.

decision-making, and applied it to estimate the best operating conditions for friction stir welding. Mishra et al. [130] used regression algorithms based on supervised learning, such as RF, decision tree, and gradient regression algorithms, to obtain a set of process parameters that yielded the best welding mechanical performance, which were verified experimentally.

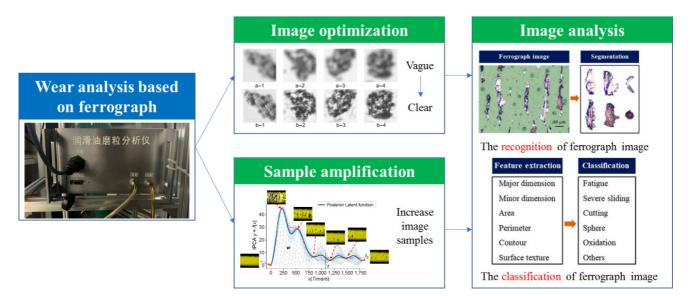
## 4.3 Wear analysis based on ferrographs

Ferro-spectrometry is a new type of wear test method that uses a magnetic force to separate the metal particles in oil and arrange them on a substrate according to the size of the particles. Using this method, researchers can obtain the particle concentration in the oil and the micro-mechanical properties of the wear particles (as shown in Fig. 12). This technology is thus of great significance for wear testing and analysis [131–134].

The application of tribo-informatics approaches can improve the efficiency of particle detection, recognition, and classification in ferro-spectrometry. Peng et al. [135] developed an algorithm model for automatic wear particle detection and classification that improved the analysis efficiency of ferrospectrometry; an ANN was used for particle detection and recognition, and SVM was used for particle classification. Wang et al. [136] developed a CNN method to classify seven types of ferrograph images, and the proposed method could be used to determine the severity of wear with an accuracy of 90%. In the actual use of ferrographs, problems such as unclear ferrograph images and a low data collection frequency of the ferrograph may be encountered, which will affect the accuracy and real-time performance of the wear monitoring. Wu et al. [137] used a CNN with a larger convolution kernel to build a degradation model, which reduced the effect of defocus blur in the ferrograph imaging process. To realize the real-time monitoring of the wear state and amplify the amount of ferrograph image data, Nugraha et al. [138] used a data-driven method based on Gaussian process regression approximation to analyze the data, reasonably increase the sample size, and predict the wear based on the larger sample size.

# 4.4 Other important application scenarios

The friction informatics method also has some important applications in other scenarios, such as the identification of surface friction damage and material processing. Shevchik et al. [139] collected an acoustic data set during the reciprocating motion of bearing metal friction pairs, and used RF methods to predict three friction states: the running-in, steady state, and wear stages. Xiao and Zhu [140] used the ANN method to optimize the friction material formula, and processed a non-asbestos organic friction material containing 16



**Fig. 12** Applications of tribo-informatics approaches in wear analysis [135, 137, 138]. Reproduced with permission from Ref. [135], © Elsevier Ltd. 2020; Ref. [137], © Elsevier B.V. 2018; Ref. [138], © Elsevier Ltd. 2021.

ingredients. Zhang et al. [141] used machine learning algorithms to predict the band gap of a given 2D material rapidly and accurately, which promoted the application of these materials in the field of semiconductor devices.

In other words, tribo-informatics approaches can be used in many aspects of tribology, such as manufacturing, lubricants, material processing, surface engineering, and drive technology [142]. However, it should be noted that the application of triboinformatics approaches in these tribological fields is not very systematic. For a certain tribological problem, it is necessary to establish a complete informatics solution from all aspects of condition monitoring, behavior prediction, and system optimization.

# 5 Outlook and conclusions

# 5.1 Limitations and outlook

# 5.1.1 Current application limitations

Informatics methods can easily calculate the relationships between tribological quantities and realize the purposes of tribological state monitoring, behavior prediction, and system optimization. To date, informatics methods have been applied to tribological problems in different fields, such as industrial tribology, lubrication, bio-tribology, friction processing, and geo-tribology. These methods use acoustic, image, vibration, thermal, electrical, and other signals generated by friction to analyze various problems in tribology. These methods can predict the life of the tribological system, monitor the health of the tribological system at any time, and discover new relationships between the physical quantities in tribology. However, tribo-informatics is a complete research direction, not the application of informatics methods to a certain tribological problem. At present, these informatics methods have some limitations in solving practical problems.

1) The tribological system model is rarely considered in the application of informatics methods. This is also why it is currently difficult to integrate informatics and tribology deeply. Tribology is a systematic, multidisciplinary coupling that is time-dependent, and the relationship between two particular physical quantities cannot reveal the operating law of the entire system. For this reason, the concept and architecture of tribo-informatics have been proposed [5], and the application of tribo-informatics methods in practical problems should also consider the input, output, and state quantities of the tribological system. In addition, the operating rules of the tribological system should be more comprehensively studied.

2) It is difficult to determine the most suitable informatics method for a specific tribological problem. At present, the general process of most triboinformatics research is to use a selected informatics method for monitoring or prediction, and the obtained results are compared and verified with tribology experiments. The applicability of different triboinformatics methods to different tribological problems is an important research direction that can help to balance the efficiency and accuracy of friction informatics methods.

# 5.1.2 Future directions

With the continuous development of information technology, the meaning of tribo-informatics will continue to be enriched in the future. However, tribo-informatics approaches, including regression, classification, clustering, dimensionality reduction, and other methods, still face application challenges.

1) Tribo-informatics framework. Presently, there is no clear framework for the comprehensive integration of tribology and informatics. Therefore, the current application of tribo-informatics approaches in tribological research is relatively random. For example, with respect to tribo-system condition monitoring, there is more research on wear condition monitoring than friction condition monitoring. To enrich the methods of tribo-informatics and expand applications in tribological research, it is necessary to establish a complete concept and framework of tribo-informatics. Then, a comprehensive fusion study should be carried out based on this framework. In the future, a complete tribo-informatics approach should be able to link the input, state, and output of a tribology system based on the tribology information model to obtain more accurate monitoring, prediction, and optimization results.

2) Standardized tribological tests. The triboinformatics approach requires a large amount of input data, but non-standard tribological tests will produce a large amount of wasted data and information. Therefore, standards for tribological testing need to be established, which will allow various tribological test data to be reused. For example, if a researcher designs a standardized pin-to-disc test and uses tribo-informatics approaches to study the relationship between wear scar shape and friction, these tribological test data should not be wasted. Ideally, they could be combined with other standardized pin-to-disc tests to study the relationships of vibration, acoustics, and other information with the friction state. This will allow the significance of the triboinformatics framework to be revealed, and the circulation, reusability, and dissemination of tribological data will be greatly enhanced, thereby improving the efficiency of tribological research.

3) Advanced tribological data collection technology. Sufficient tribological data are the basis of triboinformatics. Advanced data perception technology is an important method for obtaining tribological data. Electrical signals are one of the easiest signals to measure and analyze. Therefore, it is reasonable to suggest that self-powered sensors based on triboelectric nano-generators (TENGs) [143–145] and intelligent sensing coatings for active tribology [146] will play an important role in data acquisition. After the factors that affect triboelectric signals (such as temperature, humidity, vibration frequency, and material properties) are decoupled, self-powered sensors can provide a very convenient means for tribological data collection.

#### 5.2 Conclusions

This article systematically summarizes the application of information technology, including traditional methods, machine learning methods, and artificial intelligence methods, in the field of tribology. These tribo-informatics methods can be divided into four types based on the application purpose: regression, classification, clustering, and dimensionality reduction.

First, four standard tribology information methods (ANN, SVM, KNN, and RF) are introduced, and their roles in tribological research are discussed. Then, informatics is introduced, mainly focused on the generation, collection, processing, and analysis of information. Tribology is primarily concerned with condition monitoring, behavior prediction, and system optimization. The two approaches have been crossintegrated in many aspects, resulting in the emerging discipline of "tribo-informatics." This introduction provides an understanding of the applications of tribological informatics in various fields of tribology. Finally, three typical scenarios of tribo-informatics applications are introduced in detail, and the future development of the tribo-informatics approach is discussed. With the development of tribo-informatics approaches and the improvement of the framework of tribo-informatics, the research efficiency of tribology can be greatly improved.

# Acknowledgements

This study is financially supported by the National Natural Science Foundation of China (Grant Nos. 51875343 and 12072091), the Key Fund Project of Equipment Pre Research (Grant No. 61409230607) and State Key Laboratory of Mechanical System and Vibration Project (Grant No. MSVZD202108).

**Open Access** This article is licensed under a Creative Commons Attribution 4.0 International License, which permits use, sharing, adaptation, distribution and reproduction in any medium or format, as long as you give appropriate credit to the original author(s) and the source, provide a link to the Creative Commons licence, and indicate if changes were made.

The images or other third party material in this article are included in the article's Creative Commons licence, unless indicated otherwise in a credit line to the material. If material is not included in the article's Creative Commons licence and your intended use is not permitted by statutory regulation or exceeds the permitted use, you will need to obtain permission directly from the copyright holder.

To view a copy of this licence, visit http://creativecommons.org/licenses/by/4.0/.

# References

 Doshi M, Ning X. A data-driven framework for buckling analysis of near-spherical composite shells under external pressure. *J Appl Mech* 88(8): 081007 (2021)

- [2] Buntin M B, Burke M F, Hoaglin M C, Blumenthal D. The benefits of health information technology: A review of the recent literature shows predominantly positive results. *Health Aff (Millwood)* **30**(3): 464–471 (2011)
- [3] Prajogo D, Olhager J. Supply chain integration and performance: The effects of long-term relationships, information technology and sharing, and logistics integration. *Int J Prod Econ* 135(1): 514–522 (2012)
- [4] Davies R S, Dean D L, Ball N. Flipping the classroom and instructional technology integration in a college-level information systems spreadsheet course. *Educ Technol Res Dev* 61(4): 563–580 (2013)
- [5] Zhang Z N, Yin N, Chen S, Liu C L. Tribo-informatics: Concept, architecture, and case study. *Friction* 9(3): 642–655 (2021)
- [6] Ji Y Y, Bao J S, Yin Y, Ma C. Applications of artificial intelligence in tribology. *Recent Pat Mech Eng* 9(3): 193–205 (2016)
- [7] Kügler P, Marian M, Schleich B, Tremmel S, Wartzack S. TribAIn—towards an explicit specification of shared tribological understanding. *Appl Sci* 10(13): 4421 (2020)
- [8] Rosenkranz A, Marian M, Profito F J, Aragon N, Shah R. The use of artificial intelligence in tribology—A perspective. *Lubricants* 9(1): 2 (2020)
- [9] Argatov I. Artificial neural networks (ANNs) as a novel modeling technique in tribology. *Front Mech Eng* 5: 30 (2019)
- [10] Abiodun O I, Jantan A, Omolara A E, Dada K V, Mohamed N A, Arshad H. State-of-the-art in artificial neural network applications: A survey. *Heliyon* 4(11): e00938 (2018)
- [11] Schölkopf B. Support vector machines: A practical consequence of learning theory. *IEEE Intelligent Systems and Their Applications* 13(4): 18–21 (1998)
- [12] Zhang Z H. Introduction to machine learning: k-nearest neighbors. Ann Transl Med 4(11): 218 (2016)
- [13] Hasan M S, Kordijazi A, Rohatgi P K, Nosonovsky M. Triboinformatic modeling of dry friction and wear of aluminum base alloys using machine learning algorithms. *Tribol Int* 161: 107065 (2021)
- [14] Wu D Z, Jennings C, Terpenny J, Gao R X, Kumara S. A comparative study on machine learning algorithms for smart manufacturing: Tool wear prediction using random forests. *J Manuf Sci Eng* **139**(7): 071018 (2017)
- [15] Wu D Z, Jennings C, Terpenny J, Kumara S, Gao R X. Cloud-based parallel machine learning for tool wear prediction. *J Manuf Sci Eng* 140(4): 041005 (2018)
- [16] Hasan M S, Kordijazi A, Rohatgi P K, Nosonovsky M. Triboinformatics approach for friction and wear prediction

of Al–graphite composites using machine learning methods. *J Tribol* **144**(1): 011701 (2022)

- [17] Patil S, Phalle V. Fault detection of anti-friction bearing using ensemble machine learning methods. *Int J Eng* **31**(11): 1972–1981 (2018)
- [18] Balavignesh V N. Comparison of conventional method of fault determination with data-driven approach for ball bearings in a wind turbine gearbox. *Int J Perform Eng* 14(3): 397–412 (2018)
- [19] Pandiyan V, Prost J, Vorlaufer G, Varga M, Wasmer K. Identification of abnormal tribological regimes using a microphone and semi-supervised machine-learning algorithm. *Friction* **10**: 583–596 (2022)
- [20] Leandro Cabral M A, Matamoros E P, Ferreira Costa J A, Vieira Pinto A P, Silva de Souza A, Freire A D, Filgueira Bezerra C E, Santos Cabral E L D, Silva Castro W R, Pires de Souza R, et al. Automated classification of tribological faults of alternative systems with the use of unsupervised artificial neural networks. *J Comput Theor Nanosci* 16(7): 2644–2659 (2019)
- [21] Kothuru A, Nooka S P, Liu R. Application of audible sound signals for tool wear monitoring using machine learning techniques in end milling. *Int J Adv Manuf Technol* 95(9–12): 3797–3808 (2018)
- [22] Hanachi H, Yu W N, Kim I Y, Liu J, Mechefske C K. Hybrid data-driven physics-based model fusion framework for tool wear prediction. *Int J Adv Manuf Technol* **101**(9–12): 2861–2872 (2019)
- [23] Shen Y, Yang F, Habibullah M S, Ahmed J, Das A K, Zhou Y, Ho C L. Predicting tool wear size across multi-cutting conditions using advanced machine learning techniques. *J Intell Manuf* 32(6): 1753–1766 (2021)
- [24] Kilundu B, Dehombreux P, Chiementin X. Tool wear monitoring by machine learning techniques and singular spectrum analysis. *Mech Syst Signal Process* 25(1): 400–415 (2011)
- [25] Chang H C, Borghesani P, Peng Z X. Automated assessment of gear wear mechanism and severity using mould images and convolutional neural networks. *Tribol Int* 147: 106280 (2020)
- [26] König F, Marheineke J, Jacobs G, Sous C, Zuo M J, Tian Z G. Data-driven wear monitoring for sliding bearings using acoustic emission signals and long short-term memory neural networks. *Wear* 476: 203616 (2021)
- [27] König F, Sous C, Chaib A O, Jacobs G. Machine learning based anomaly detection and classification of acoustic emission events for wear monitoring in sliding bearing systems. *Tribol Int* 155: 106811 (2021)

- [28] Mokhtari N, Pelham J G, Nowoisky S, Bote-Garcia J L, Gühmann C. Friction and wear monitoring methods for journal bearings of geared turbofans based on acoustic emission signals and machine learning. *Lubricants* 8(3): 29 (2020)
- [29] Yuan W, Chin K S, Hua M, Dong G N, Wang C H. Shape classification of wear particles by image boundary analysis using machine learning algorithms. *Mech Syst Signal Process* 72–73: 346–358 (2016)
- [30] Yan X P, Zhao C H, Lu Z Y, Zhou X C, Xiao H L. A study of information technology used in oil monitoring. *Tribol Int* 38(10): 879–886 (2005)
- [31] Towsyfyan H, Gu F S, Ball A D, Liang B. Tribological behaviour diagnostic and fault detection of mechanical seals based on acoustic emission measurements. *Friction* 7(6): 572–586 (2019)
- [32] Moder J, Bergmann P, Grün F. Lubrication regime classification of hydrodynamic journal bearings by machine learning using torque data. *Lubricants* **6**(4): 108 (2018)
- [33] Chimeno-Trinchet C, Murru C, Díaz-García M E, Fernández-González A, Badía-Laíño R. Artificial Intelligence and Fourier-transform infrared spectroscopy for evaluating water-mediated degradation of lubricant oils. *Talanta* 219: 121312 (2020)
- [34] Peng B X, Bergs T, Schraknepper D, Klocke F, Döbbeler B. A hybrid approach using machine learning to predict the cutting forces under consideration of the tool wear. *Procedia CIRP* 82: 302–307 (2019)
- [35] Bock F E, Blaga L A, Klusemann B. Mechanical performance prediction for friction riveting joints of dissimilar materials via machine learning. *Proceedia Manuf* 47: 615–622 (2020)
- [36] Zhang H, Nguyen H, Bui X N, Pradhan B, Asteris P G, Costache R, Aryal J. A generalized artificial intelligence model for estimating the friction angle of clays in evaluating slope stability using a deep neural network and Harris Hawks optimization algorithm. *Eng Comput*: 1–14 (2021) DOI: 10.1007/s00366-020-01272-9
- [37] Tariq Z, Elkatatny S, Mahmoud M, Ali A Z, Abdulraheem A. A new approach to predict failure parameters of carbonate rocks using artificial intelligence tools. In: Proceedings of the SPE Kingdom of Saudi Arabia Annual Technical Symposium and Exhibition, Dammam, Saudi Arabia, 2017: SPE-187974-MS.
- [38] Luo Z Y, Bui X N, Nguyen H, Moayedi H. A novel artificial intelligence technique for analyzing slope stability using PSO-CA model. *Eng Comput* 37(1): 533–544 (2021)
- [39] Zeng Y C, Song D L, Zhang W H, Zhou B, Xie M Y, Tang X. A new physics-based data-driven guideline for wear

modelling and prediction of train wheels. *Wear* **456–457**: 203355 (2020)

- [40] Thankachan T, Soorya Prakash K, Kavimani V, Silambarasan S R. Machine learning and statistical approach to predict and analyze wear rates in copper surface composites. *Met Mater Int* 27(2): 220–234 (2021)
- [41] Bustillo A, Pimenov D Y, Matuszewski M, Mikolajczyk T. Using artificial intelligence models for the prediction of surface wear based on surface isotropy levels. *Robotics Comput Integr Manuf* 53: 215–227 (2018)
- [42] Gouarir A, Martínez-Arellano G, Terrazas G, Benardos P, Ratchev S. In-process tool wear prediction system based on machine learning techniques and force analysis. *Procedia CIRP* 77: 501–504 (2018)
- [43] Thankachan T, Soorya Prakash K, Kamarthin M. Optimizing the tribological behavior of hybrid copper surface composites using statistical and machine learning techniques. *J Tribol* 140(3): 031610 (2018)
- [44] Wang J J, Li Y L, Zhao R, Gao R X. Physics guided neural network for machining tool wear prediction. *J Manuf Syst* 57: 298–310 (2020)
- [45] Shankar S, Mohanraj T, Rajasekar R. Prediction of cutting tool wear during milling process using artificial intelligence techniques. *Int J Comput Integr Manuf* 32(2): 174–182 (2019)
- [46] Karandikar J. Machine learning classification for tool life modeling using production shop-floor tool wear data. *Procedia Manuf* 34: 446–454 (2019)
- [47] Altay O, Gurgenc T, Ulas M, Özel C. Prediction of wear loss quantities of ferro-alloy coating using different machine learning algorithms. *Friction* 8(1): 107–114 (2020)
- [48] Bitrus S, Velkavrh I, Rigger E. Applying an adapted data mining methodology (DMME) to a tribological optimisation problem. *Data Sci – Anal Appl*: 38–43 (2021)
- [49] Farias A, Almeida S L R, Delijaicov S, Seriacopi V, Bordinassi E C. Simple machine learning allied with data-driven methods for monitoring tool wear in machining processes. *Int J Adv Manuf Technol* **109**(9–12): 2491–2501 (2020)
- [50] Kolodziejczyk T, Toscano R, Fouvry S, Morales-Espejel G. Artificial intelligence as efficient technique for ball bearing fretting wear damage prediction. *Wear* 268(1–2): 309–315 (2010)
- [51] Bellotti M, Wu M, Qian J, Reynaerts D. Tool wear and material removal predictions in micro-EDM drilling: Advantages of data-driven approaches. *Appl Sci* 10(18): 6357 (2020)
- [52] Kronberger G, Kommenda M, Lughofer E, Saminger-Platz S, Promberger A, Nickel F, Winkler S, Affenzeller M. Using

robust generalized fuzzy modeling and enhanced symbolic regression to model tribological systems. *Appl Soft Comput* **69**: 610–624 (2018)

- [53] Tran A, Furlan J M, Pagalthivarthi K V, Visintainer R J, Wildey T, Wang Y. WearGP: A computationally efficient machine learning framework for local erosive wear predictions via nodal Gaussian processes. *Wear* 422–423: 9–26 (2019)
- [54] Hayajneh M, Hassan A M, Alrashdan A, Mayyas A T. Prediction of tribological behavior of aluminum-copper based composite using artificial neural network. J Alloys Compd 470(1-2): 584–588 (2009)
- [55] Aydin F. The investigation of the effect of particle size on wear performance of AA7075/Al<sub>2</sub>O<sub>3</sub> composites using statistical analysis and different machine learning methods. *Adv Powder Technol* **32**(2): 445–463 (2021)
- [56] Borjali A, Monson K, Raeymaekers B. Predicting the polyethylene wear rate in pin-on-disc experiments in the context of prosthetic hip implants: Deriving a data-driven model using machine learning methods. *Tribol Int* 133: 101–110 (2019)
- [57] Kordijazi A, Kumar Behera S, Suri S, Wang Z Y, Povolo M, Salowitz N, Rohatgi P. Data-driven modeling of wetting angle and corrosion resistance of hypereutectic cast aluminumsilicon alloys based on physical and chemical properties of surface. *Surf Interfaces* 20: 100549 (2020)
- [58] Gao X L, Dai K, Wang Z, Wang T T, He J B. Establishing quantitative structure tribo-ability relationship model using Bayesian regularization neural network. *Friction* 4(2): 105–115 (2016)
- [59] Egala R, Jagadeesh G V, Setti S G. Experimental investigation and prediction of tribological behavior of unidirectional short castor oil fiber reinforced epoxy composites. *Friction* 9(2): 250–272 (2021)
- [60] Perčić M, Zelenika S, Mezić I. Artificial intelligence-based predictive model of nanoscale friction using experimental data. *Friction* 9(6): 1726–1748 (2021)
- [61] Alambeigi F, Khadem S M, Khorsand H, Mirza Seied Hasan E. A comparison of performance of artificial intelligence methods in prediction of dry sliding wear behavior. *Int J Adv Manuf Technol* 84(9–12): 1981–1994 (2016)
- [62] Xu X J, Zhao Z Z, Xu X B, Yang J B, Chang L L, Yan X P, Wang G D. Machine learning-based wear fault diagnosis for marine diesel engine by fusing multiple data-driven models. *Knowl Based Syst* 190: 105324 (2020)
- [63] Cheng M H, Jiao L, Shi X C, Wang X B, Yan P, Li Y P. An intelligent prediction model of the tool wear based on machine learning in turning high strength steel. *Proc Inst Mech Eng B J Eng Manuf* 234(13): 1580–1597 (2020)

- [64] Gouda K, Rycerz P, Kadiric A, Morales-Espejel G E. Assessing the effectiveness of data-driven time-domain condition indicators in predicting the progression of surface distress under rolling contact. *Proc Inst Mech Eng Part J J Eng Tribol* 233(10): 1523–1540 (2019)
- [65] Moayedi H, Hayati S. Artificial intelligence design charts for predicting friction capacity of driven pile in clay. *Neural Comput Appl* 31(11): 7429–7445 (2019)
- [66] Tatipala S, Wall J, Johansson C M, Sigvant M. Data-driven modelling in the era of Industry 4.0: A case study of friction modelling in sheet metal forming simulations. *J Phys: Conf Ser* 1063: 012135 (2018)
- [67] Xie H B, Wang Z J, Qin N, Du W H, Qian L M. Prediction of friction coefficients during scratch based on an integrated finite element and artificial neural network method. *J Tribol* 142(2): 021703 (2020)
- [68] Boidi G, da Silva M R, Profito F J, Machado I F. Using machine learning radial basis function (RBF) method for predicting lubricated friction on textured and porous surfaces. *Surf Topogr: Metrol Prop* 8(4): 044002 (2020)
- [69] Parveen N, Zaidi S, Danish M. Artificial intelligence (AI)-based friction factor models for large piping networks. *Chem Eng Commun* 207(2): 213–230 (2020)
- [70] Najafzadeh M, Shiri J, Sadeghi G, Ghaemi A. Prediction of the friction factor in pipes using model tree. *ISH J Hydraul Eng* 24(1): 9–15 (2018)
- [71] Niazkar M. Revisiting the estimation of colebrook friction factor: A comparison between artificial intelligence models and C–W based explicit equations. *KSCE J Civ Eng* 23(10): 4311–4326 (2019)
- [72] Šabanovič E, Žuraulis V, Prentkovskis O, Skrickij V. Identification of road-surface type using deep neural networks for friction coefficient estimation. *Sensors* 20(3): 612 (2020)
- [73] Gropper D, Wang L, Harvey T J. Hydrodynamic lubrication of textured surfaces: A review of modeling techniques and key findings. *Tribol Int* 94: 509–529 (2016)
- [74] Kurdi A, Alhazmi N, Alhazmi H, Tabbakh T. Practice of simulation and life cycle assessment in tribology—A review. *Materials* 13(16): 3489 (2020)
- [75] Zhang Y, Xu X J. Machine learning decomposition onset temperature of lubricant additives. J Mater Eng Perform 29(10): 6605–6616 (2020)
- [76] Desai P S, Granja V, Higgs C F III. Lifetime prediction using a tribology-aware, deep learning-based digital twin of ball bearing-like tribosystems in oil and gas. *Processes* 9(6): 922 (2021)
- [77] Zambrano V, Brase M, Hernández-Gascón B, Wangenheim M, Gracia L A, Viejo I, Izquierdo S, Valdés J R. A digital

twin for friction prediction in dynamic rubber applications with surface textures. *Lubricants* **9**(5): 57 (2021)

- [78] Díaz Lantada A, Franco-Martínez F, Hengsbach S, Rupp F, Thelen R, Bade K. Artificial intelligence aided design of microtextured surfaces: Application to controlling wettability. *Nanomaterials* 10(11): 2287 (2020)
- [79] Kordijazi A, Behera S, Patel D, Rohatgi P, Nosonovsky M. Predictive analysis of wettability of Al–Si based multiphase alloys and aluminum matrix composites by machine learning and physical modeling. *Langmuir* 37(12): 3766–3777 (2021)
- [80] Grützmacher P G, Profito F J, Rosenkranz A. Multi-scale surface texturing in tribology—Current knowledge and future perspectives. *Lubricants* 7(11): 95 (2019)
- [81] Cavaleri L, Asteris P G, Psyllaki P P, Douvika M G, Skentou A D, Vaxevanidis N M. Prediction of surface treatment effects on the tribological performance of tool steels using artificial neural networks. *Appl Sci* 9(14): 2788 (2019)
- [82] Shabani M O, Mazahery A. Artificial intelligence in numerical modeling of nano sized ceramic particulates reinforced metal matrix composites. *Appl Math Model* 36(11): 5455–5465 (2012)
- [83] Banerjee T, Dey S, Sekhar A P, Datta S, Das D. Design of alumina reinforced aluminium alloy composites with improved tribo-mechanical properties: A machine learning approach. *Trans Indian Inst Met* 73(12): 3059–3069 (2020)
- [84] Vinoth A, Datta S. Design of the ultrahigh molecular weight polyethylene composites with multiple nanoparticles: An artificial intelligence approach. J Compos Mater 54(2): 179–192 (2020)
- [85] Sathish T. BONN technique: Tribological properties predictor for plasma nitrided 316L stainless steel. *Mater Today Proc* 5(6): 14545–14552 (2018)
- [86] Kordijazi A, Roshan H M, Dhingra A, Povolo M, Rohatgi P K, Nosonovsky M. Machine-learning methods to predict the wetting properties of iron-based composites. *Surf Innov* 9(2–3): 111–119 (2021)
- [87] Luo D B, Fridrici V, Kapsa P. A systematic approach for the selection of tribological coatings. *Wear* 271(9–10): 2132–2143 (2011)
- [88] Bucholz E W, Kong C S, Marchman K R, Sawyer W G, Phillpot S R, Sinnott S B, Rajan K. Data-driven model for estimation of friction coefficient via informatics methods. *Tribol Lett* 47(2): 211–221 (2012)
- [89] Tysoe W T, Spencer N D. Designing lubricants by artificial intelligence. *Tribol Lubr Technol* 76(6): 78 (2020)
- [90] Bhaumik S, Pathak S D, Dey S, Datta S. Artificial intelligence based design of multiple friction modifiers dispersed castor

oil and evaluating its tribological properties. *Tribol Int* **140**: 105813 (2019)

- [91] Jia D, Duan H, Zhan S, Jin Y, Cheng B, Li J. Design and development of lubricating material database and research on performance prediction method of machine learning. *Sci Reports* 9: 20277 (2019)
- [92] Bhaumik S, Kamaraj M. Artificial neural network and multicriterion decision making approach of designing a blend of biodegradable lubricants and investigating its tribological properties. *Proc Inst Mech Eng Part J J Eng Tribol* 235(8): 1575–1589 (2021)
- [93] Humelnicu, Ciortan, Amortila. Artificial neural networkbased analysis of the tribological behavior of vegetable oil-diesel fuel mixtures. *Lubricants* 7(4): 32 (2019)
- [94] Ramkumar T, Selvakumar M. Artificial intelligence in predicting the optimized wear behaviour parameters of sintered titanium grade 5 reinforced with nano B<sub>4</sub>C particles. In: *Artificial Intelligence in Mechanical and Industrial Engineering*. Boca Raton (USA): CRC Press, 2021.
- [95] Babin A. Data-driven system identification and optimal control of an active rotor-bearing system. *IOP Conf Ser: Mater Sci Eng* **1047**(1): 012053 (2021)
- [96] Wierzcholski K, Łupicka O. Network analysis for artificial intelligent micro-bearing systems. *Journal of KONES* 16(3): 489–495 (2009)
- [97] Li J Y, Yao X X, Zhang Z. Physical model based on datadriven analysis of chemical composition effects of friction stir welding. *J Mater Eng Perform* 29(10): 6591–6604 (2020)
- [98] Zhang Y, Xu X J. Machine learning cutting force, surface roughness, and tool life in high speed turning processes. *Manuf Lett* 29: 84–89 (2021)
- [99] Wan M, Wen D Y, Ma Y C, Zhang W H. On material separation and cutting force prediction in micro milling through involving the effect of dead metal zone. *Int J Mach Tools Manuf* 146: 103452 (2019)
- [100] Xu K, Li Y G, Zhang J C, Chen G X. ForceNet: An offline cutting force prediction model based on neuro-physical learning approach. J Manuf Syst 61: 1–15 (2021)
- [101] Hao W S, Zhu X S, Li X F, Turyagyenda G. Prediction of cutting force for self-propelled rotary tool using artificial neural networks. *J Mater Process Technol* 180(1–3): 23–29 (2006)
- [102] Jurkovic Z, Cukor G, Brezocnik M, Brajkovic T. A comparison of machine learning methods for cutting parameters prediction in high speed turning process. *J Intell Manuf* 29(8): 1683–1693 (2018)
- [103] Peng C, Wang L, Liao T W. A new method for the prediction of chatter stability lobes based on dynamic

cutting force simulation model and support vector machine. *J Sound Vib* **354**: 118–131 (2015)

- [104] Kong D D, Chen Y J, Li N. Gaussian process regression for tool wear prediction. *Mech Syst Signal Process* 104: 556–574 (2018)
- [105] Wang J J, Wang P, Gao R X. Enhanced particle filter for tool wear prediction. J Manuf Syst 36: 35–45 (2015)
- [106] Wang J J, Yan J X, Li C, Gao R X, Zhao R. Deep heterogeneous GRU model for predictive analytics in smart manufacturing: Application to tool wear prediction. *Comput Ind* 111: 1–14 (2019)
- [107] Caggiano A. Tool wear prediction in Ti–6Al–4V machining through multiple sensor monitoring and PCA features pattern recognition. *Sensors* 18(3): 823 (2018)
- [108] He Z P, Shi T L, Xuan J P, Li T X. Research on tool wear prediction based on temperature signals and deep learning. *Wear* 478–479: 203902 (2021)
- [109] Li Z X, Liu R, Wu D Z. Data-driven smart manufacturing: Tool wear monitoring with audio signals and machine learning. J Manuf Process 48: 66–76 (2019)
- [110] D'Addona D M, Ullah A M M S, Matarazzo D. Tool-wear prediction and pattern-recognition using artificial neural network and DNA-based computing. *J Intell Manuf* 28(6): 1285–1301 (2017)
- [111] Thangarasu S K, Shankar S, Mohanraj T, Devendran K. Tool wear prediction in hard turning of EN8 steel using cutting force and surface roughness with artificial neural network. *Proc Inst Mech Eng C J Mech Eng Sci* 234(1): 329–342 (2020)
- [112] Kong D D, Chen Y J, Li N, Duan C Q, Lu L X, Chen D X. Relevance vector machine for tool wear prediction. *Mech Syst Signal Process* 127: 573–594 (2019)
- [113] Bergs T, Holst C, Gupta P, Augspurger T. Digital image processing with deep learning for automated cutting tool wear detection. *Proceedia Manuf* 48: 947–958 (2020)
- [114] Atwya M, Panoutsos G. Transient thermography for flaw detection in friction stir welding: A machine learning approach. *IEEE Trans Ind Inform* 16(7): 4423–4435 (2020)
- [115] Verma S, Gupta M, Misra J P. Performance evaluation of friction stir welding using machine learning approaches. *MethodsX* 5: 1048–1058 (2018)
- [116] Nasir T, Asmael M, Zeeshan Q, Solyali D. Applications of machine learning to friction stir welding process optimization. *Jurnal Kejuruteraan* 32(2): 171–186 (2020)
- [117] Thapliyal S, Mishra A. Machine learning classificationbased approach for mechanical properties of friction stir welding of copper. *Manuf Lett* 29: 52–55 (2021)

- [118] Sudhagar S, Sakthivel M, Ganeshkumar P. Monitoring of friction stir welding based on vision system coupled with machine learning algorithm. *Measurement* 144: 135–143 (2019)
- [119] Eren B, Guvenc M A, Mistikoglu S. Artificial intelligence applications for friction stir welding: A review. *Met Mater Int* 27(2): 193–219 (2021)
- [120] Gupta S K, Pandey K N, Kumar R. Artificial intelligencebased modelling and multi-objective optimization of friction stir welding of dissimilar AA5083-O and AA6063-T6 aluminium alloys. *Proc Inst Mech Eng Part L J Mater Des Appl* 232(4): 333–342 (2018)
- [121] Du Y, Mukherjee T, DebRoy T. Conditions for void formation in friction stir welding from machine learning. *npj Comput Mater* 5: 68 (2019)
- [122] Das B, Pal S, Bag S. Design and development of force and torque measurement setup for real time monitoring of friction stir welding process. *Measurement* 103: 186–198 (2017)
- [123] Du Y, Mukherjee T, Mitra P, DebRoy T. Machine learning based hierarchy of causative variables for tool failure in friction stir welding. *Acta Mater* **192**: 67–77 (2020)
- [124] Vendan S A, Kamal R, Karan A, Gao L, Niu X D, Garg A. Supervised machine learning in friction stir welding (FSW).
  In: Welding and Cutting Case Studies with Supervised Machine Learning. Singapore: Springer, 2020: 119–185.
- [125] Mishra R S, Ma Z Y. Friction stir welding and processing. Mater Sci Eng R Rep 50(1–2): 1–78 (2005)
- [126] Verma S, Misra J P, Popli D. Modeling of friction stir welding of aviation grade aluminium alloy using machine learning approaches. *Int J Model Simul* 42(1): 1–8 (2022)
- [127] Das B, Pal S, Bag S. Torque based defect detection and weld quality modelling in friction stir welding process. *J Manuf Process* 27: 8–17 (2017)
- [128] Mishra A, Tiwari A, Dubey N K. Machine learning approach to determine corrosion potential of friction stir welded joints. *Journal of Image Processing & Pattern Recognition Progress* 7(1): 5–17 (2020)
- [129] Tansel I N, Demetgul M, Okuyucu H, Yapici A. Optimizations of friction stir welding of aluminum alloy by using genetically optimized neural network. *Int J Adv Manuf Technol* 48(1–4): 95–101 (2010)
- [130] Mishra A, Sefene E M, Tsegaw A A. Process parameter optimization of friction stir welding on 6061AA using supervised machine learning regression-based algorithms. arXiv preprint, 2021, https://doi.org/10.48550/arXiv.2109.00570.
- [131] Wang J Q, Bi J, Wang L J, Wang X L. A non-reference

evaluation method for edge detection of wear particles in ferrograph images. *Mech Syst Signal Process* **100**: 863–876 (2018)

- [132] Wang S, Wu T H, Wang K P. Automated 3D ferrograph image analysis for similar particle identification with the knowledge-embedded double-CNN model. *Wear* 476: 203696 (2021)
- [133] Wang S, Wu T H, Wang K P, Sarkodie-Gyan T. Ferrograph analysis with improved particle segmentation and classification methods. *J Comput Inf Sci Eng* 20(2): 021001 (2020)
- [134] Wang J Q, Liu X L, Wu M, Wang L J, Wang X L. Towards the intelligent analysis of ferrograph images. *Adv Mech Mach Sci*: 3825–3834 (2019)
- [135] Peng Y P, Cai J H, Wu T H, Cao G Z, Kwok N, Peng Z X. WP-DRnet: A novel wear particle detection and recognition network for automatic ferrograph image analysis. *Tribol Int* 151: 106379 (2020)
- [136] Wang J Q, Liu X L, Wu M, Wang X L. Direct detection of wear conditions by classification of ferrograph images. *J Braz Soc Mech Sci Eng* 42(4): 1–10 (2020)
- [137] Wu H K, Kwok N M, Liu S L, Li R W, Wu T H, Peng Z X. Restoration of defocused ferrograph images using a large kernel convolutional neural network. *Wear* 426–427: 1740–1747 (2019)
- [138] Nugraha R D, Chen S, Yin N, Wu T H, Zhang Z N. Running-in real-time wear generation under vary

working condition based on Gaussian process regression approximation. *Measurement* **181**: 109599 (2021)

- [139] Shevchik S A, Saeidi F, Meylan B, Wasmer K. Prediction of failure in lubricated surfaces using acoustic time–frequency features and random forest algorithm. *IEEE Trans Ind Inform* 13(4): 1541–1553 (2017)
- [140] Xiao G P, Zhu Z K. Friction materials development by using DOE/RSM and artificial neural network. *Tribol Int* 43(1–2): 218–227 (2010)
- [141] Zhang Y, Xu W J, Liu G J, Zhang Z Y, Zhu J L, Li M. Bandgap prediction of two-dimensional materials using machine learning. *PLoS One* 16(8): e0255637 (2021)
- [142] Marian M, Tremmel S. Current trends and applications of machine learning in tribology—A review. *Lubricants* 9(9): 86 (2021)
- [143] Zhang Z N, Yin N, Wu Z S, Pan S H, Wang D A. Research methods of contact electrification: Theoretical simulation and experiment. *Nano Energy* 79: 105501 (2021)
- [144] Wang Z L. Triboelectric nanogenerator (TENG)—Sparking an energy and sensor revolution. *Adv Energy Mater* 10(17): 2000137 (2020)
- [145] Zhou L L, Liu D, Wang J, Wang Z L. Triboelectric nanogenerators: Fundamental physics and potential applications. *Friction* 8(3): 481–506 (2020)
- [146] Wang H D, Ma G Z, Xu B S, Yong Q S, He P F. Design and application of friction pair surface modification coating for remanufacturing. *Friction* 5(3): 351–360 (2017)



Nian YIN. He received his B.S. and M.S. degree in mechanical engineering in 2017 and 2020 from Shanghai Jiao Tong University, Shanghai, China. He is now a Ph.D. student in the School of Mechanical Engineering, Shanghai Jiao Tong University. His research focuses on computational design of materials, triboelectric effect, and development of tribology testing machine.



**Zhiguo XING.** He received his Ph.D. degree in 2010 from Xi'an University of Technology, Xi'an, China. He is now working as an assistant researcher in the State Key Laboratory of Equipment Remanufacturing, Army Armored Forces Institute, China. His research interests are surface engineering and tribology, and remanufacturing products life assessment.



**Ke HE.** He received his B.S. in mechanical engineering in 2019 from Shanghai Jiao Tong University, Shanghai, China. He is now a Ph.D.

student in the School of Mechanical Engineering, Shanghai Jiao Tong University. His research focuses on the development of tribology testing machine and AI assisted tribo-informatics.



**Zhinan ZHANG.** He received his Ph.D. degree in 2011 from Shanghai Jiao Tong University, Shanghai, China. After that he was a post doctor in Shanghai Jiao Tong University. He is now working as a professor at the School of Mechanical Engineering, Shanghai Jiao Tong University. His research interests include computational design and analysis of tribo-systems, tribo-informatics, and design engineering and innovation.