

Received: 24 March 2015 Accepted: 10 July 2015 Published: 19 August 2015

OPEN Unconventional superconductivity in Y₅Rh₆Sn₁₈ probed by muon spin relaxation

Amitava Bhattacharyya^{1,2}, Devashibhai Adroja^{1,2}, Naoki Kase³, Adrian Hillier², Jun Akimitsu³ & Andre Strydom^{2,4}

Conventional superconductors are robust diamagnets that expel magnetic fields through the Meissner effect. It would therefore be unexpected if a superconducting ground state would support spontaneous magnetics fields. Such broken time-reversal symmetry states have been suggested for the high-temperature superconductors, but their identification remains experimentally controversial. We present magnetization, heat capacity, zero field and transverse field muon spin relaxation experiments on the recently discovered caged type superconductor $Y_cRh_6Sn_{18}$ ($T_c=3.0$ K). The electronic heat capacity of $Y_cRh_6Sn_{18}$ shows a T^3 dependence below T_c indicating an anisotropic superconducting gap with a point node. This result is in sharp contrast to that observed in the isostructural Lu_sRh₆Sn₁₈ which is a strong coupling s—wave superconductor. The temperature dependence of the deduced superfluid in density Y_sRh₆Sn₁₈ is consistent with a BCS s—wave gap function, while the zero-field muon spin relaxation measurements strongly evidences unconventional superconductivity through a spontaneous appearance of an internal magnetic field below the superconducting transition temperature, signifying that the superconducting state is categorized by the broken time-reversal symmetry.

Although an enormous amount of progress has been made to understand the unconventional behaviors of superconductors beyond the conventional BCS theory, many obstacles remain to be overcome^{1,2}. BCS superconductors expel magnetic field through the Meissner effect. It would be a very rare phenomenon if a superconducting (SC) ground state would support spontaneous internal fields. Similar kind of broken symmetry states are hitherto proposed for the high-temperature superconductors, but their identification remains experimentally questionable. Broken symmetry can revise the physics of a system and is causal to novel behavior, such as unconventional or magnetic mediated superconductivity. Recently it has been shown that spin-orbit coupling with locally broken symmetry enables a giant spin polarization in a semiconductor3. Time—reversal symmetry (TRS) breaking is exceptional and has been detected directly in only a few unconventional superconductors, e.g., $Sr_2RuO_4^{4,5}$, $(U;Th)Be_{13}^{6}$ and UPt_3^{7} , $PrPt_4Ge_{12}^{8}$, (Pr;La) $(Os;Ru)_4Sb_{12}^{9}$, $LaNiGa_2^{10}$, $LaNiC_2^{11}$, and Re_6Zr^{12} . Zero field muon spin relaxation $(ZF-\mu SR)$ is a powerful technique to search for TRS breaking fields below the superconducting transition temperature (T_c) .

Skutterudites (RT₄X₁₂), β —pyrochlore oxides (AOs₂O₆) and clathrates (Ge/Si-based) are materials classes with cage—like crystal structure and have received considerable research interest in recent years and are the breeding ground of several unusual phenomena such as heavy fermion superconductivity, exciton—mediated superconductivity and Weyl fermions¹³. RT₄X₁₂ and RT₂X₂₀ exhibit a strong interplay between quadrupolar moment and superconductivity^{14,15}. The zero field (ZF)—muon spin relaxation

¹ISIS Facility, Rutherford Appleton Laboratory, Chilton, Didcot Oxon, OX11 oQX, UK. ²Highly Correlated Matter Research Group, Physics Department, University of Johannesburg, PO Box 524, Auckland Park 2006, South Africa. 3Department of Physics and Mathematics, Aoyama-Gakuin University, Fuchinobe 5-10-1, Sagamihara, Kanagawa 252-5258, Japan. 4Max Planck Institute for Chemical Physics of Solids, Nöthnitzerstr. 40, D-01187 Dresden, Germany. Correspondence and requests for materials should be addressed to A.B. (email: amitava. bhattacharyya@stfc.ac.uk) or D.A. (email: devashibhai.adroja@stfc.ac.uk)

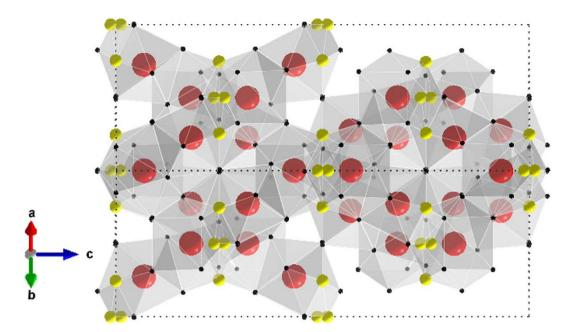


Figure 1. The tetragonal crystal structure of $Y_5Rh_6Sn_{18}$. The red spheres (largest) are Y, black spheres (smallest) are Sn, and the yellow spheres are Rh.

 (μSR) measurements in $PrOs_4Sb_{12}$ (first unconventional superconductor amongst Pr—based metallic compounds) have revealed a significant upturn in the internal magnetic fields below the onset of superconductivity $(T_c = 1.82 \, \text{K})^{16}$. The low—lying crystal field excitations of Pr ions play a vital role in the superconductivity. On the other hand, PrV_2Al_{20} exhibits superconductivity below 50 mK in the antiferro—quadrupole ordered state, is an unusual specimen of a heavy-fermion superconductor based on strong hybridization among conduction electrons and nonmagnetic quadrupolar moments of the cubic Γ_3 ground doublet. For PrV_2Al_{20} , the gapless mode associated with the quadrupole order is reflected in a cubic temperature dependence of electronic heat capacity. Non Fermi liquid behaviors are observed in $PrIr_2Zn_{20}$ and $PrRh_2Zn_{20}$ in the resistivity, specific heat and quadrupole ordering.

R₅Rh₆Sn₁₈ (R = Sc, Y, Lu) compounds also having a cage-like structure, crystallize in the tetragonal structure (see Fig. 1) with the space group $I4_1/acd$ and Z=8, where R occupies two sites of different symmetry¹⁹, exhibit superconductivity²⁰ below 5 K (Sc), 3 K (Y), and 4 K (Lu). The crystal structure is analogous to the skutterudite structure with a Pr—based heavy fermion superconductor²¹. Lu₅Rh₆Sn₁₈ is a conventional BCS type superconductor, the gap structure of Y₅Rh₆Sn₁₈ is found to be strongly anisotropic as exposed from the specific heat (C_p) measurements; the heat capacity coefficient (γ) of $Y_5Rh_6Sn_{18}$ in the mixed state is found to follow a square root field dependence. This is a sign of anisotropic superconducting gapping. The superconducting properties of Y₅Rh₆Sn₁₈ thus have a correspondence with those of the anisotropic s—wave superconductor YNi₂B₂C except for the difference in superconducting transition temperature 22 . On the other hand, the γ of Lu₅Rh₆Sn₁₈ shows linear field dependence, which points to an isotropic superconducting gap. The unconventional superconductivity of nonmagnetic YNi,B2C draws considerable attention from several standpoints, such as high— T_c superconductivity among intermetallics^{23–25} and anisotropic superconducting gap^{26,27}. Numerous measurements indicate that YNi₂B₂C has an anisotropic superconducting gap (point-node type). K. Izawa et al.28 suggest that the superconducting gap structure of YNi₂B₂C has point nodes located along the a and b axes by thermal conductivity measurements. For $Y_5Rh_6Sn_{18}$ the field-angle-resolved specific heat $C_p(\phi)$ measurements in a rotating magnetic field H exposes a clear fourfold angular oscillation of $C_p(\phi)$, signifying that the field—induced quasiparticle density of state is strongly anisotropic²⁹. Additionally no considerable angular oscillation was observed in $C_p(\phi)$ of Lu₅Rh₆Sn₁₈, a reference compound of an isotropic superconducting gap.

We have recently reported superconducting properties of the caged type compound $Lu_5Rh_6Sn_{18}$ using magnetization, heat capacity, and muon spin relaxation measurements³⁰. ZF— μ SR measurements reveal the spontaneous appearance of an internal magnetic field below the superconducting transition temperature, which indicates that the superconducting state in this material is characterized by the broken time-reversal symmetry³⁰. From a series of experiments²² on $R_5Rh_6Sn_{18}$ (R=Lu, Sc, Y and Tm), it was concluded that the superconducting gap structure is strongly dependent on the rare earth atom, but whose origin remains undetermined²⁹. In this work, we address these matters by ZF— μ SR measurements for the $Y_5Rh_6Sn_{18}$ system. The results unambiguously reveal the spontaneous appearance of an internal magnetic field in the SC state, providing clear evidence for broken time reversal symmetry.

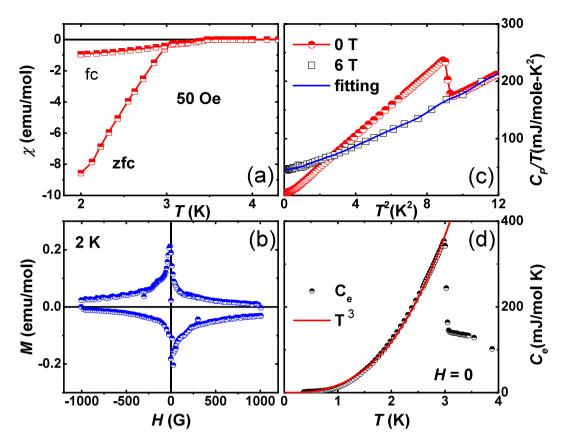


Figure 2. (a) Temperature dependence of the dc susceptibility $\chi(T)$ of $Y_5Rh_6Sn_{18}$ under the field of 50 Oe for zero field cooled (ZF) and field cooled (FC) sequences. (b) Low field part of the magnetization loop at 2.0 K. (c) shows the T^2 dependence of the specific heat divided by T i.e. C_p/T vs. T^2 . The solid line shows the fit (using $C_p/T = \gamma + \beta T^2 + \delta T^4$). (d) temperature dependence of electronic specific heat C_e under zero field after subtracting the lattice contribution for $Y_5Rh_6Sn_{18}$.

Results and Discussion

The bulk nature of superconductivity in $Y_5Rh_6Sn_{18}$ was established by the magnetic susceptibility $\chi(T)$, as shown in Fig. 2(a). The low-field susceptibility displays a robust diamagnetic signal due to a superconducting transition at $T_c=3.0$ K. Figure 2(b) shows the magnetization M(H) curve at 2 K, which is typical for type—II superconductivity. Remarkably, the electrical resistivity $\rho(T)$ of $Y_5Rh_6Sn_{18}$ shows uncommon (not shown here) non-metallic behavior²⁹ on cooling down to just above T_c with a high residual resistivity ρ_0 of 350 $\mu\Omega$ cm. A moderately rare state in which the anisotropic superconductivity persists in an incoherent metallic state is suggested to occur in $Y_5Rh_6Sn_{18}$.

Figure 2(c) displays $C_p(T)$ at H=0 and 6.0 T. Below 3.0 K in zero field a sharp anomaly is detected demonstrating the superconducting transition which matches well with $\chi(T)$ data. Subsequently the normal—state specific heat was found to be invariable under external magnetic fields. The normal-state electronic specific heat coefficient γ and the lattice specific heat coefficient β were deduced from the data in a field of 6.0 T by a least-square fitting of the C_p/T data to $C_p/T=\gamma+\beta T^2+\delta T^4$. This analysis provides a Sommerfeld coefficient $\gamma=38.13(3)$ mJ/(mol-K²) and the Debye temperature $\Theta_D=183(2)$ K. We found the specific heat jump $\Delta C_p(T_c)=223$ mJ/(mol K) and $T_c=3.0$ K, which yields $\Delta C/\gamma T_c=1.95$.

Figure 2(d) shows the electronic specific heat C_e which was obtained after subtraction of the phonon part, to illuminate the superconducting gap symmetry. In case of line-nodes in the superconducting gap structure, T^2 dependence of the C_e is anticipated below T_c . We find a power law $C_e = cT^\alpha$ with an exponent close to 3 ($\alpha = 2.93$) over a comprehensive temperature region. This cubic temperature dependence suggest that $Y_5Rh_6Sn_{18}$ has an anisotropic superconducting gap with a point node, such as has been found for the borocarbides YNi_2B_2C and $LuNi_2B_2C$. Analogous behavior is also detected in the heavy fermion superconductor UBe_{13} , which reveals a $T^{2.9}$ dependence of the specific heat below T_c together with a higher fraction³¹ of the ratio $\Delta C/\gamma T_c = 2.5$. On the other hand, C_e of $Lu_5Rh_6Sn_{18}$ behaves as an exponential dependence. We obtained the specific heat jump $\Delta C_P(T_c) = 397 \pm (3)$ mJ/(mol K) and $T_c = 4.0 \pm (0.2)$ K, which yields $\Delta C/\gamma T_c = 2.06 \pm (0.03)$ for $Lu_5Rh_6Sn_{18}$. From the exponential dependence of C_e , we obtained $2\Delta(0)/k_BT_c$ to be $4.26 \pm (0.04)$ for $Lu_5Rh_6Sn_{18}$. Because this value is relatively larger than that of the theoretical BCS limit of weak-coupling superconductor (3.53), the $Lu_5Rh_6Sn_{18}$ compound is characterized as a strong-coupling superconductor^{29,30}.

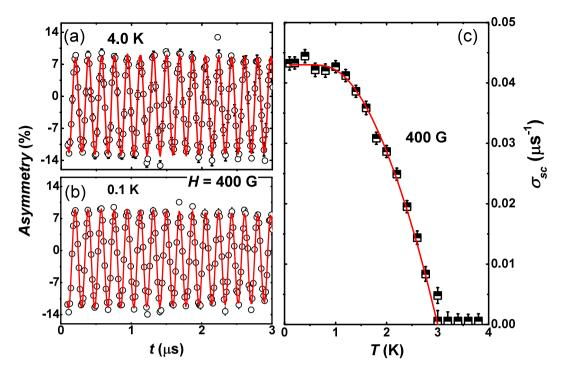


Figure 3. TF—field μ SR spin precession signals of Y₅Rh₆Sn₁₈ taken at applied magnetic field of $H=400\,\mathrm{G}$. Here we have shown only the real component: (a) in the normal state at 4.0 K and (b) in the superconducting state at 0.1 K. Solid lines represent fits to the data using Eq. (1). (c) Temperature dependence of the muon Gaussian relaxation rate $\sigma_{sc}(T)$. The line is a fit to the data using an isotropic model (Eq. (2)).

In order to determine the superfluid density or superconducting gap structure of $Y_5Rh_6Sn_{18}$ we have carried out TF— μ SR measurements at 400 G (well above lower critical field) applied magnetic field at 0.1 and 4.0 K as shown in Fig. 3(a,b). A clear difference is evident in the relaxation rate below and above T_c . Below T_c the TF— μ SR precession signal decays with time due to inhomogeneous field distribution of the flux-line lattice. The analysis of our TF— μ SR asymmetry spectra was carried out in the time domain using the following functional form,

$$G_{osc}(t) = A_0 \cos(2\pi\nu_s t + \phi_1) \exp\left(-\frac{\sigma^2 t^2}{2}\right)$$

$$+ A_{bg} \cos(2\pi\nu_{bg} t + \phi_2)$$

$$(1)$$

where v_s and v_{bg} are the frequencies of the muon precession signal and background signal, respectively with phase angle ϕ_i (i=1, 2). The first term gives the overall sample relaxation rate σ ; there are contributions from both the vortex lattice (σ_{sc}) and nuclear dipole moments (σ_{nm} , which is expected to be constant over the whole temperature region) below T_c [where $\sigma = \sqrt{(\sigma_{sc}^2 + \sigma_{nm}^2)}$]. The contribution from the vortex lattice was determined by quadratically subtracting the background nuclear dipolar relaxation rate obtained from spectra measured above T_c . The relaxation rate from the vortex lattice is directly associated to the magnetic penetration depth, the superconducting gap function can be demonstrated by,

$$\frac{\sigma_{sc}(T)}{\sigma_{sc}(0)} = \frac{\lambda^{-2}(T)}{\lambda^{-2}(0)} = 1 + 2 \int_{\Delta(T)}^{\infty} \left(\frac{\delta f}{\delta E}\right) \frac{EdE}{\sqrt{E^2 - \Delta(T)^2}}$$
(2)

where

$$f = [1 + exp(-E/k_BT)]^{-1}$$
(3)

is the Fermi function 32 . The T dependence of the superconducting gap function is estimated by the expression 33

$$\delta(T/T_c) = \tanh \{1.82 [1.018(T_c/T - 1)]^{0.51} \}. \tag{4}$$

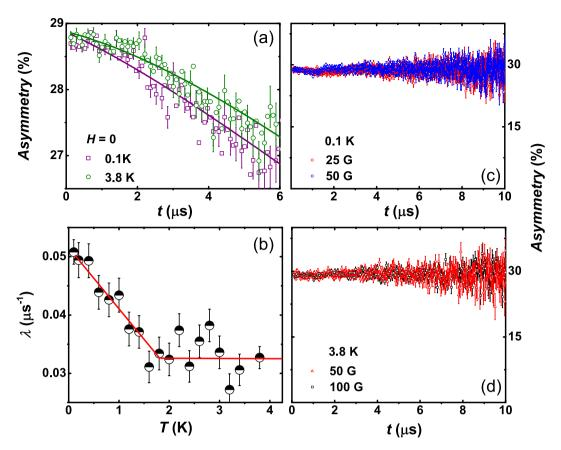


Figure 4. (a) Zero-field μ SR time spectra for Y₅Rh₆Sn₁₈ measured across the superconducting transition temperature 3 K, are shown together with lines that are least squares fits to the data using Eq. (5). (b) shows the temperature dependence of the exponential relaxation rate measured in zero magnetic field of Y₅Rh₆Sn₁₈. The lines are guides to the eye. The extra relaxation below T_c indicates additional internal magnetic fields and, consequently, suggests the superconducting state has broken time reversal symmetry. Longitudinal field μ SR time spectrum taken at (c) 0.1 K and (d) 3.8 K in presence of various applied magnetic fields.

Figure 3(c) shows the T dependence of the term σ_{sc} which can be directly connected to the superfluid density. From this, the nature of the superconducting gap can be determined. The data can be well modeled using a single isotropic s—wave gap of $0.5\pm0.05\,\mathrm{meV}$. This gives a gap of $2\Delta/k_BT_c=3.91\pm0.03$. For $\mathrm{Lu_5Rh_6Sn_{18}}$, the analysis of temperature dependence of the magnetic penetration depth suggest an isotropic s—wave character for the superconducting gap with a gap value $2\Delta/k_BT_c=4.4\pm0.02$, which is significantly higher than the 3.53 expected for BCS superconductors. This is an indication of the strong electron—phonon coupling in the superconducting state. $\mathrm{Y_5Rh_6Sn_{18}}$ is a type II superconductor, supposing that approximately all the normal state carriers (n_e) contribute to the superconductivity (i.e. $n_s \sim n_e$), we have estimated the values of effective mass of the quasiparticles $m^*\approx1.21\,m_e$ and superconducting electron density $\approx2.3\times10^{28}\,\mathrm{m}^{-3}$ respectively. Additional details on these calculations can be found in Ref. 34–36.

Figure 4(a) shows the time evolution of the zero field muon spin relaxation asymmetry spectra in $Y_5 Rh_6 Sn_{18}$ at temperatures above and below T_c . A constant background signal arising from muons stopping in the silver sample holder has been deducted from the data. Below T_c , we observed that muon spin relaxation became faster with decreasing temperature down to lowest temperature, which is indicating the appearance of the spontaneous local field in the superconducting phase. No signature of muon spin precession is visible, which excludes internal fields produced by magnetic ordering as the origin of the spontaneous field. The only possibility is that the muon—spin relaxation is due to static, randomly oriented local fields associated with the nuclear moments at the muon site. The ZF— μ SR spectra for $Y_5Rh_6Sn_{18}$ can be well described by the damped Gaussian Kubo—Toyabe (K—T) function,

$$G(t) = A_1 G_{KT}(t) \exp(-\lambda t) + A_{bg}$$
(5)

where

$$G_{KT}(t) = \left[\frac{1}{3} + \frac{2}{3} \left(1 - \sigma_{KT}^2 t^2 \right) \exp\left(-\frac{\sigma_{KT}^2 t^2}{2} \right) \right]$$
 (6)

is the K—T functional form expected from an isotropic Gaussian distribution of randomly oriented static (or quasistatic) local fields at muon sites. λ is the electronic relaxation rate, A_1 is the initial asymmetry, A_{bg} is the background. The parameters σ_{KTP} A_1 , and A_{bg} [not shown here] are found to be temperature independent all across the phase transition.

Figure 4(b) shows the temperature dependence of λ . In the normal state above T_{α} λ is due to dipolar fields from neighboring nuclear magnetic moments. It is extraordinary that λ shows a substantial rise below T_c , signifying the presence of a spontaneous internal field associated with the superconductivity. Further the temperature dependent λ exhibits nearly linear increase with decreasing temperature below T_c . This observation provides unequivocal sign that TRS is broken in the SC state, below T_c that may suggest a possibility of an unusual superconducting mechanism below 2 K, of Y₅Rh₆Sn₁₈. Such a change in λ has only been detected in superconducting Sr_2RuO_4 , $LaNiC_2$, and $Lu_5Rh_6Sn_{18}^{-4,11,30}$. This rise in λ can be described in terms of a considerable internal field with a very small frequency as conferred by Luke et. al.4 for Sr₂RuO₄. This proposes that the field distribution is Lorentzian in nature analogous to Sr₂RuO₄. The temperature dependence of λ compares quantitatively with that in in Sr₂RuO₄, Lu₅Rh₆Sn₁₈, LaNiC₂ and $Y_5Rh_6Sn_{18}$ and thus we attribute this behavior of λ to the TRS breaking below T_c in $Y_5Rh_6Sn_{18}$. A longitudinal magnetic field of just 25 G [Fig. 4(c)] removes any relaxation due to the spontaneous fields and is sufficient to fully decouple the muons from this relaxation channel. This in turn shows that the associated magnetic fields are in fact static or quasistatic on the time scale of the muon precession. These observations further support the broken TRS in the superconducting state of Y₅Rh₆Sn₁₈. The increase in the exponential relaxation for Lu₅Rh₆Sn₁₈ below T_c is, 0.045 μ s⁻¹, which corresponds to a characteristic field strength $\lambda/\gamma_{\mu} = 0.5$ G. For Y₅Rh₆Sn₁₈, the rise in the exponential relaxation below T_c is, 0.0184 μ s⁻¹, which resembles a characteristic field strength $\lambda/\gamma\mu = 0.21\,\mathrm{G}$, where γ_μ is the muon gyromagnetic ratio = 13.55 MHz/T. This is about half the value as observed in Lu₅Rh₆Sn₁₈, the B phase of UPt₃ and Sr₂RuO₄⁷. No theoretical estimates of the characteristic fields strength in Y₅Rh₆Sn₁₈ are yet presented; however, we presume them to be analogous to those in Sr₂RuO₄ and UPt₃ as the fields should arise from an analogous mechanism.

Time reversal symmetry breaking in the superconducting state has significant consequences for the symmetry of pairing and for the quasi-particle spectrum. A typical symmetry analysis³⁷ carried out under the theory of strong spin orbit coupling, yields two possibilities, one with singlet pairing (d+id character) and additional one triplet pairing (non-unitary). The singlet pairing state has a line node and two point nodes, and the non-unitary triplet state has two point nodes. Below the superconducting transition temperature the thermodynamics of the singlet state would be dominated by the line node, yielding quadratic temperature dependence of the electronic specific heat. Likewise, the non-unitary triplet pairing state would be dominated by the point nodes, which happen to be shallow (a result protected by symmetry) and consequently also lead to $C_e \sim T^{2.38}$. Though, because of the location of the nodes in the triplet case, fully-gapped behavior may be recovered depending on the topology of the Fermi surface. Furthermore certain limiting cases of the triplet state correspond to regular, i.e. linear point nodes (cubic temperature dependence of the electronic heat capacity) as well as to a more unusual state with a nodal surface (gapless superconductivity, $C_e \sim T$). The allowed pairing states and their quasiparticle spectra are discussed in detail in the Supplementary Online Material³⁹.

Conclusions

In summary, we have investigated the vortex state in $Y_5 Rh_6 Sn_{18}$ by using zero field and transverse field muon spin relaxation measurements. Below the superconducting transition temperature, the ZF- μ SR measurements revealed an appreciable increase in the internal magnetic fields which does not coincide with the superconducting phase transition at $T_c=3.0\, K$, and which may indicate different nature of SC below and above 2 K. The appearance of spontaneous magnetic fields in our ZF- μ SR measurements, deliver undoubted evidence for TRS breaking in this material and an unconventional pairing mechanism. TF- μ SR measurements yield a magnetic penetration depth that is exponentially flat at low temperatures, and so our data can be fit to a single-gap BCS model. Symmetry analysis suggests either a singlet d+id state with a line node or, alternatively, nonunitary triplet pairing with point nodes, which may be linear or shallow and can become fully gapped depending on the Fermi surface topology³⁹. The heat capacity below T_c exhibits $\sim T^3$ supporting point nodes scenario.

Methods

An important step to study the intrinsic, particularly anisotropic properties is to grow sizable single crystals. The single crystals of $Y_5Rh_6Sn_{18}$ were grown by liquefying the constituent elements in an excess of Sn—flux in the proportion of Y:Rh:Sn = 1:2:20. The quartz tube was heated up to 1323 K, kept at this temperature for about 3 h, and cooled down to 473 K at a rate of 5 °C/h, taking 168 hr in total. The excess flux was detached from the crystals by spinning the ampoule in a centrifuge²⁰. Several single crystals of $Y_5Rh_6Sn_{18}$ were obtained having typical dimensions of $3\times3\times2$ mm³. Laue patterns were recorded with

a Huber Laue diffractometer. Well defined Laue diffraction spots indicates the high quality of the single crystals. The phase purity was inferred from the powder x—ray patterns, which were indexed as the $Y_5Rh_6Sn_{18}$ phase with the space group²⁰ $I4_1/acd$ [lattice parameters: a=1.375(3) nm, c=2.745(1)]. The magnetization data were measured using a Quantum Design Superconducting Quantum Interference Device. The heat capacity were measured down to 500 mK using Quantum Design Physical Properties Measurement System equipped with a ³He refrigerator.

Muon spin relaxation is a dynamic method to resolve the type of the pairing symmetry in superconductors⁴⁰. The mixed or vortex state in case of type-II superconductors gives rise to a spatial distribution of local magnetic fields; which demonstrate itself in the μ SR signal through a relaxation of the muon polarization. We further employed the muon spin relaxation technique to examine the superconducting ground state. The zero field, transverse field (TF) and longitudinal field (LF) measurements were performed at the MUSR spectrometer at the ISIS Pulsed Neutron and Muon Facility located at the Rutherford Appleton Laboratory, United Kingdom. The ZF-µSR experiments were conducted in the longitudinal geometry. The unaligned single crystals were mounted on a high purity silver plate (99.995%) using diluted GE Varnish for cryogenic heatsinking, which was placed in a dilution refrigerator with a temperature range of 100 mK to 4.4 K. TF $-\mu$ SR experiments were performed in the superconducting mixed state in applied field of 400 G, well above the lower critical field of 18 G of Y₅Rh₆Sn₁₈. Data were collected in the field—cooled mode where the magnetic field was applied above the superconducting transition and the sample was then cooled down to base temperature. Using an active compensation system the stray magnetic fields at the sample position were canceled to a level of 0.01 G. Spin-polarized muon pulses were implanted into the sample and the positrons from the subsequent decay were collected in positions either forward or backwards of the initial muon spin direction. The asymmetry of the muon decay is calculated by, $Gz(t) = [N_F(t) - \alpha N_B(t)]/[N_F(t) + \alpha N_B(t)]$, where $N_B(t)$ and $N_F(t)$ are the number of counts at the detectors in the forward and backward positions and α is a constant determined from calibration measurements made in the paramagnetic state with a small (20 G) applied transverse magnetic field. The data were analyzed using the free software package WiMBDA⁴¹.

References

- 1. Bardeen, J., Cooper, L. N. & Schrieffer, J. R. Theory of superconductivity. Phys. Rev. 108, 1175-1204 (1957).
- 2. Sigrist, M. & Ueda, K. Phenomenological theory of unconventional superconductivity. Rev. Mod. Phys. 63, 239-311 (1991).
- 3. Schaibley, J. & Xu, X. Spintronics: A lucky break. Nature Physics 10, 798799 (2014).
- 4. Luke, G. et al. Time-reversal symmetry-breaking superconductivity in Sr₂RuO₄. Nature 394, 558-561 (1998).
- Xia, J., Maeno, Y., Beyersdorf, P. T., Fejer, M. M. & Kapitulnik, A. High resolution polar kerr effect measurements of Sr₂RuO₄: Evidence for broken time-reversal symmetry in the superconducting state. *Phys. Rev. Lett.* 97, 167002 (2006).
- Heffner, R. H. et al. New phase diagram for (U,Th)Be₁₃: A muon-spin-resonance and H₂₁ study. Phys. Rev. Lett. 65, 2816–2819 (1990).
- 7. Luke, G. M. et al. Muon spin relaxation in UPt₃. Phys. Rev. Lett. 71, 1466-1469 (1993).
- 8. Maisuradze, A. et al. Evidence for time-reversal symmetry breaking in superconducting PrPt₄Ge₁₂. Phys. Rev. B 82, 024524 (2010).
- Aoki, Y. et al. Time-reversal symmetry-breaking superconductivity in heavy-fermion PrO₄Sb₁₂ detected by muon-spin relaxation. Phys. Rev. Lett. 91, 067003 (2003).
- Hillier, A. D., Quintanilla, J., Mazidian, B., Annett, J. F. & Cywinski, R. Nonunitary triplet pairing in the centrosymmetric superconductor LaNiGa₂. Phys. Rev. Lett. 109, 097001 (2012).
- 11. Hillier, A. D., Quintanilla, J. & Cywinski, R. Evidence for time-reversal symmetry breaking in the noncentrosymmetric superconductor LaNiC₂. *Phys. Rev. Lett.* **102**, 117007 (2009).
- Singh, R. et al. Detection of time-reversal symmetry breaking in the noncentrosymmetric superconductor Re₆Zr using muonspin spectroscopy. Phys. Rev. Lett. 112, 107002 (2014).
- Hiroi, Z., ichi Yamaura, J. & Hattori, K. Rattling good superconductor: β—pyrochlore oxides AOs₂O₆. Journal of the Physical Society of Japan 81, 011012 (2012).
- 14. Kuwahara, K. et al. Direct observation of quadrupolar excitons in the heavy-fermion superconductor PrOs₄Sb₁₂. Phys. Rev. Lett. **95**, 107003 (2005).
- 15. Onimaru, T. et al. Antiferroquadrupolar ordering in a pr-based superconductor PrIr₂Zn₂₀. Phys. Rev. Lett. 106, 177001 (2011).
- Koga, M., Matsumoto, M. & Shiba, H. Roles of multipoles and excitons in superconductor PrOs₄Sb₁₂ with th symmetry. *Journal of the Physical Society of Japan* 75, 014709 (2006).
- 17. Tsujimoto, M., Matsumoto, Y., Tomita, T., Sakai, A. & Nakatsuji, S. Heavy-fermion superconductivity in the quadrupole ordered state of PrV₂Al₂₀. Phys. Rev. Lett. 113, 267001 (2014).
- 18. Onimaru, T. et al. Antiferroquadrupolar ordering in a pr-based superconductor PrV₂Al₂₀. Phys. Rev. Lett. 106, 177001 (2011).
- 19. Miraglia, S., Hodeau, J. L., de Bergevin, F., Marezio, M. & Espinosa, G. P. Structural studies by electron and x-ray diffraction of the disordered phases ii': (Sn_{1-x}Tbx)Tb₄Rh₆Sn₁₈ and (Sn_{1-x}Dy_x)Dy₄Os₆Sn₁₈. Acta Crystallographica Section B 43, 76–83 (1987).
- Remeika, J. et al. A new family of ternary intermetallic superconducting/magnetic stannides. Solid State Communications 34, 923–926 (1980).
- Bauer, E. D., Frederick, N. A., Ho, P.-C., Zapf, V. S. & Maple, M. B. Superconductivity and heavy fermion behavior in PrOs₄Sb₁₂. Phys. Rev. B 65, 100506 (2002).
- Kase, N., Inoue, K., Hayamizu, H. & Akimitsu, J. Highly anisotropic gap function in a nonmagnetic superconductor Y₅Rh₆Sn₁₈.
 Journal of the Physical Society of Japan 80 (2011).
- 23. Mazumdar, C. et al. Superconductivity at 12 K in Y₂Ni₂B₂C system. Solid state communications 87, 413-416 (1993).
- 24. Cava, R. et al. Superconductivity in the quaternary intermetallic compounds Ln₂Ni₂B₂C. Nature 367, 252-253 (1994).
- 25. Cava, R. et al. Superconductivity in lanthanum nickel boro-nitride. Nature 372, 245-247 (1994).
- 26. Nohara, M., Isshiki, M., Takagi, H. & Cava, R. J. Magnetic field dependence of the low-temperature specific heat of the borocarbide superconductor Lu₂Ni₂B₂C. *Journal of the Physical Society of Japan* **66**, 1888–1891 (1997).
- 27. Nohara, M., Isshiki, M., Sakai, F. & Takagi, H. Quasiparticle density of states of clean and dirty s-wave superconductors in the vortex state. *Journal of the Physical Society of Japan* 68, 1078–1081 (1999).
- 28. Izawa, K. et al. Gap function with point nodes in borocarbide superconductor YNi₂B₂C. Phys. Rev. Lett. 89, 137006 (2002).

- 29. Kase, N., Kittaka, S., Sakakibara, T. & Akimitsu, J. Anisotropic superconductivity of the caged compound Y₃Rh₆Sn₁₈ with unusual normal-state electrical resistivity. *JPS Conf. Proc.* **3**, 015042 (2014).
- 30. Bhattacharyya, A. et al. Broken time-reversal symmetry probed by muon spin relaxation in the caged type superconductor Lu₅Rh₆Sn₁₈. Phys. Rev. B **91**, 060503(R) (2015).
- 31. Ott, H. R. et al. p-wave Superconductivity in Ube₁₃. Phys. Rev. Lett. 52, 1915-1918 (1984).
- 32. Tinkham, M. Introduction to superconductivity (McGraw-Hill, New York), Chap 2 (1975).
- 33. Carrington, A. & Manzano, F. Magnetic penetration depth of MgB₂. Physica C. Superconductivity 385, 205-214 (2003).
- 34. Hillier, A. & Cywinski, R. The classification of superconductors using muon spin rotation. *Applied Magnetic Resonance* 13, 95–109 (1997).
- Anand, V. K. et al. Physical properties of noncentrosymmetric superconductor LaIrSi₃: A μSR study. Phys. Rev. B 90, 014513 (2014).
- 36. Adroja, D. T. et al. Probing the vortex state of PrRu₄Sb₁₂ through muon spin rotation and relaxation. Phys. Rev. B 72, 184503 (2005).
- 37. Sigrist, M. & Ueda, K. Phenomenological theory of unconventional superconductivity. Rev. Mod. Phys. 63, 239-311 (1991).
- 38. Mazidian, B., Quintanilla, J., Hillier, A. D. & Annett, J. F. Anomalous thermodynamic power laws near topological transitions in nodal superconductors. *Phys. Rev. B* 88, 224504 (2013).
- 39. Bhattacharyya, A. et al. See supplemental material at http://link.aps.org/supplemental/10.1103/physrevb.91.060503 for a grouptheoretical analysis of the allowed pairing states and their quasiparticle spectra. Phys. Rev. B 91, 060503 (2015).
- Sonier, J. E., Brewer, J. H. & Kiefl, R. F. μsr studies of the vortex state in type-II superconductors. Rev. Mod. Phys. 72, 769–811 (2000).
- 41. Pratt, F. Wimda: a muon data analysis program for the windows pc. Physica B: Condensed Matter 289, 710-714 (2000).

Acknowledgements

A.B. would like to acknowledge FRC of UJ, SA-NRF and ISIS-STFC for funding support. D.T.A. and A.D.H. would like to thank CMPC-STFC, grant number CMPC-09108, for financial support. A.M.S. thanks the SA-NRF (Grant 93549) and UJ Research Committee and the Faculty of Science for financial support.

Author Contributions

Research problem was formulated by A.B., D.T.A. and A.M.S. The samples were prepared by N.K. and J.A. Experiments were carrier by A.B., A.D.H., D.T.A., and A.M.S. The data analysis and manuscript was prepared by A.B. All authors reviewed the manuscript.

Additional Information

Supplementary information accompanies this paper at http://www.nature.com/srep

Competing financial interests: The authors declare no competing financial interests.

How to cite this article: Bhattacharyya, A. *et al.* Unconventional superconductivity in $Y_5Rh_6Sn_{18}$ probed by muon spin relaxation. *Sci. Rep.* 5, 12926; doi: 10.1038/srep12926 (2015).

This work is licensed under a Creative Commons Attribution 4.0 International License. The images or other third party material in this article are included in the article's Creative Commons license, unless indicated otherwise in the credit line; if the material is not included under the Creative Commons license, users will need to obtain permission from the license holder to reproduce the material. To view a copy of this license, visit http://creativecommons.org/licenses/by/4.0/