
Center for Economic Institutions Working Paper Series

CEI Working Paper Series, No. 2004-22

Which Accounts for Real Exchange Rate Fluctuations, Deviations from the Law of One Price or Relative Price of Nontraded Goods?

Kentaro Iwatsubo



Institute of Economic Research
Hitotsubashi University
2-1 Naka, Kunitachi, Tokyo, 186-8603 JAPAN

Tel: +81-42-580-8405
Fax: +81-42-580-8333
e-mail: cei-info@ier.hit-u.ac.jp

Which Accounts for Real Exchange Rate Fluctuations, Deviations from the Law of One Price or Relative Price of Nontraded Goods?

Kentaro Iwatsubo*

Institute of Economic Research, Hitotsubashi University, Japan and Policy Research Institute, Ministry of Finance, Japan

December 31, 2004

Abstract

The literature on real exchange rate fluctuations is precisely divided by the views regarding their source. One emphasizes the relative price of nontraded goods to traded goods by assuming nominal rigidities in the nontraded sector or in the factor prices. The other stresses the importance of the traded component or the deviations from the law of one price. In this paper, we use Betts and Kehoe (2001)'s real exchange rate decomposition to explore which component accounts for the bilateral real exchange rate fluctuations among six East Asian countries and the United States. We find that a significant fraction of the variance of real exchange rates is accounted for by the deviations from the law of one price for traded goods, while the relative price of nontraded to traded goods also plays an important role as nominal exchange rate becomes stable.

(Paper prepared for PRI-KIEP Seminar held in Tokyo on 2-3 December 2004)

*Tel.and fax: +81-42-580-8348.

E-email address: iwatsubo@ier.hit-u.ac.jp (K. Iwatsubo).

1. Introduction

The traditional view on real exchange rate determination is that the main source of real exchange rate fluctuations is the changes in the relative price of nontraded to traded goods across countries. There is a substantial amount of modern research that assumes that the real exchange rate is exactly the relative price of nontraded to traded goods across countries, and there is no role for movements in the international relative prices of traded goods. Rebelo and Vegh (1995), Stockman and Tesar (1995) and Fernandez de Cordoba and Kehoe (2000) present models in which sector specific productivity shocks, real demand shocks and changes in the trade regime cause fluctuations in the relative price of nontraded goods across countries that drive fluctuations in the real exchange rate. The fundamental premise of this theory is that deviations from the law of one price among traded goods are small and temporary because of arbitrage activities in the international goods markets.

However, the relevance of the traditional theory has been recently challenged by some empirical work on the deviations from the law of one price. Evidence assembled by Engel (1993), Engel and Rogers (1996), and Knetter (1997) show that there are large deviations from the law of one price for many traded goods in disaggregated price data. Engel (1999) also shows that the variance of changes in the international relative price of traded goods accounts for 90 percent and higher of the overall variance of real exchange rate changes in variance decompositions of selected bilateral exchange rates between the United States and some other OECD countries. The variance decompositions imply that not only are there large deviations from the law of one price for traded goods, but that these deviations are almost as large as the corresponding deviations from the purchasing power parity (PPP). This evidence has generated an

explosion in models of real exchange rates in which deviations from the law of one price among traded goods are the key source of real exchange rate movements (Betts and Devereux, 2000; Chari, Kehoe and McGrattan, 2001).

In response to this challenge, Mendoza (2000) reports that up to 70 percent of the variability of the US dollar–Mexican peso real exchange rate is accounted for by the variability of price of non-traded goods relative to traded goods when Mexico had a managed exchange rate regime. In fact, the studies by Mussa (1986) and Baxter and Stockman (1989) have confirmed that the real exchange rate volatility is very different under different exchange rate regimes.

Betts and Kehoe (2004) study the relation between the United States' bilateral real exchange rate and the associated bilateral relative price of nontraded goods for five of its most important trade partners and find that the relation is stronger the more important is the trade relationship between the United States and a trade partner.

In this paper, we focus on the nominal exchange rate variability and its relationship with the source of exchange rate fluctuations. We explore which component accounts for the bilateral real exchange rate fluctuations among six East Asian countries and the United States, the deviations from the law of one price among traded goods or the relative prices of nontraded to traded goods. In doing so, we examine the relative importance between the two components depends on the nominal exchange rate stability.

The remainder of the paper is organized as follows. Section 2 discusses the theoretical background of Betts and Kehoe (2001)'s variance decompositions. Section 3 presents the estimation results and Section 4 concludes.

2. Variance decomposition of real exchange rates

Following Engel (2000) and Betts and Kehoe (2001), we decompose the real exchange variability into the deviations from the law of one price and the relative price of nontraded goods.

The bilateral real exchange rate between country X and country Y is given by

$$RER_{t} = NER_{t} \times \frac{P_{t}^{X}}{P_{t}^{Y}} \tag{1}$$

where NER_t denotes the nominal exchange rate in terms of country Y currency units per country X currency at date t. P_t^X is a price deflator or index for the basket of goods consumed or produced in country X, and P_t^Y is a price deflator or index for the comparable basket of goods in country Y. Aggregate price levels are thought of a function of the prices of both traded and nontraded goods. We denote by $P_t^{X,T}$ and $P_t^{Y,T}$ price deflators or indices for traded goods in country X and Y, respectively. Multiplying and dividing by the ratio of traded goods prices yields

$$RER_{t} = (NER_{t} \frac{P_{t}^{X,T}}{P_{t}^{Y,T}}) (\frac{P_{t}^{X}}{P_{t}^{Y,T}} / \frac{P_{t}^{X,T}}{P_{t}^{Y,T}})$$
(2)

In this expression, the first factor denotes the bilateral real exchange rate of traded goods, which we denote by RER_t^T . It measures deviations from the law of one price for traded goods. Notice that it also captures the effect for the real exchange rate of traded goods of any differences in the compositions of the baskets of traded goods across the two countries. The second factor is a ratio of internal relative prices, which we denote as RER_t^N . We can write

$$RER_{t}^{N} = \left(\frac{P_{t}^{X,T}}{P_{t}^{X}(P_{t}^{X,T}, P_{t}^{X,N})}\right) / \left(\frac{P_{t}^{Y,T}}{P_{t}^{Y}(P_{t}^{Y,T}, P_{t}^{Y,N})}\right)$$
(3)

Here RER_t^N is the ratio of a function of the relative price of nontraded goods to traded goods in country X to that in country Y. It is this expression that we refer to as the bilateral relative price of nontraded to traded goods.

The functional form of RER_t^N depends on how the aggregate price of indices are constructed by statisticians in each country. In the case where $P_t^X(P_t^{X,T},P_t^{X,N}) = (P_t^{X,T})^{1-\alpha}(P_t^{X,N})^{\alpha}$ and $P_t^Y(P_t^{Y,T},P_t^{Y,N}) = (P_t^{Y,T})^{1-\beta}(P_t^{Y,N})^{\beta}$ (α and β are geometric weights of nontraded goods for country X and Y respectively), for example,

$$RER_t^N = \left(\frac{P_t^{X,N}}{P_t^{X,T}}\right)^{\alpha} / \left(\frac{P_t^{Y,N}}{P_t^{Y,T}}\right)^{\beta}. \tag{4}$$

In what follows, we use equation (3), rather than equation (4), to calculate RER_t^N and we do not need to measure directly the relative price of nontraded goods to capture the its impact on the real exchange rate determination. All we need are data on traded goods price deflators or price indices, and aggregate price deflators or price indices to decompose the real exchange rate.

We now rewrite (2) as

$$RER_{t} = NER_{t}^{T} \times NER_{t}^{N} \tag{5}$$

which, in logarithms, is

$$rer_{t} = rer_{t}^{T} + rer_{t}^{N}. (6)$$

Hence, the real exchange rate is decomposed into the two parts, one due to the deviations from the law of one price and effects due to differences in the compositions of traded goods output, and the other due to cross-country fluctuations in the relative price of nontraded to traded goods.

We use the consumer price index (CPI) as the measure of overall goods prices and the Whole Sale Price Index (WPI) or Producer Price Index (PPI) as the measure of traded goods prices. In logarithms,

$$rer_{t}^{T} = ner_{t} + \ln(WPI_{t}^{X}) - \ln(WPI_{t}^{Y}) \tag{7}$$

$$rer_t^N = \ln(CPI_t^X) - \ln(WPI_t^X) - [\ln(CPI_t^Y) - \ln(WPI_t^Y)]$$
 (8)

This decomposition has the advantage that it covers more countries than any other decomposition. However, there are several problems that seriously damage their worth, as pointed out by Engel (2000).

First, using the aggregate WPI (PPI) as a measure of traded goods prices is crude. Actually the WPI contains a large portion of nontraded intermediate input. Second, the measures of traded goods prices and nontraded goods prices are constructed with different methodologies. The WPI and CPI measures, for example, may have different methods of averaging recordings of disparate prices for the same good; they may survey different location; they may adjust for changes in quality differently. Third, the decomposition allows us to construct an accurate measure of nontraded component only if the aggregate price index is geometric average of traded goods prices and nontraded goods prices. However, the CPI is not constructed this way. Hence, even if the WPI is a good measure of traded goods prices, the decomposition would not give us a good measure of nontraded goods prices. Fourth, the traded and nontraded components are probably negatively correlated by construction since the difference between the logged domestic WPI and the logged foreign WPI appears with a positive sign in the traded component and a negative sign in the nontraded component in the decomposition.

Despite these drawbacks, the decomposition allows us to approximate both traded and nontraded components of real exchange rates in a large sample, since the disaggregated data are not available for most of the emerging markets in the sample. We apply the methodology of decomposition to the real exchange rate series.

3. Empirical results

We first investigate the stationarity of the real exchange rates, the real exchange rates of traded goods and the relative price of nontraded goods for six East Asian economies (Korea, Singapore, Thailand, Indonesia, Malaysia, Japan) and the United States. The price and nominal exchange rate data are monthly and cover the period from January 1975 to December 2003. These periods correspond to the time in which the yen/dollar nominal exchange rate was floating.

We apply unit root tests to these series of the economies. For each series, we perform two unit root test: the Augmented Dickey-Fuller test (Dickey and Fuller, 1979), the Phillips-Perron test (Phillips and Perron, 1988). In each test, test statistics are computed without a time trend.¹ In addition, we select the number of lags by the AIC + 2 criterion in each test.²

Table 1 reports the results of unit root test. One cannot generally reject the null hypothesis that the real exchange rates have a unit root for the East Asian currencies in terms of the U.S. dollar and Japanese yen, while the real exchange rates of some country pairs among the East Asian countries are stationary, such as Korea-Thailand,

¹ Although test statistics are also computed with a time trend, the results are similar to those without a time trend.

² Suppose that j is the number of lags which minimizes AIC (Akaike Information Criterion). Then, the AIC + 2 criterion selects the number of lags which is equal to j + 2. See Pantula et al. (1994) for detail.

Philippines-Thailand, Korea-Singapore, and Korea-Philippines. For the real exchange rates of traded goods, the results are similar. Many country pairs among East Asian countries have stationary real exchange rates of traded goods. On the other hand, the relative prices of nontraded to traded goods are generally nonstationary except for Japan-U.S. and Korea-Singapore.

The results may suggest that nominal exchange stability is conducive to stable real exchange rates and prevents the deviations from the law of one price for traded goods because the nominal exchange rates among East Asian countries were relatively stable when their exchange rate regime was a de facto U.S. dollar peg. If this conjecture is true, however, it is puzzling that the unit root tests of real exchange rates and real exchange rates of traded goods are not rejected between any of East Asian countries and the United States.

We then examine two measures of relative volatility of nontraded goods prices to investigate what accounts for the real exchange rate fluctuations: $\sigma(RER_N)/\sigma(RER)$ and $\sigma(RER_N)/\sigma(RER_T)$. The first measure is the volatility of relative price of nontraded goods relative to overall volatility of real exchange rate, while the second is the relative nontraded goods prices volatility relative to the traded goods prices volatility. In calculating these relative volatility measures, we use the percentage changes in each series since most of the series are nonstationary.

We examine the unconditional volatility measures because they capture the long-term volatility of nontraded goods prices. However, in order to capture the short-to medium-term volatility of nontraded goods prices, we also estimate sixth-order autoregressions for the percentage changes in each series and then use the standard deviation of its forecasting error as a volatility measure.

Table 2-1 and 2-2 show the results of unconditional and conditional volatility ratios for 21 country pairs. The results are similar between Table 2-1 and 2-2. It is worth noting that all ratios are below one, which implies that the variance of nontraded component is lower than that of real exchange rate and that of traded component. Furthermore, the volatility ratios of nontraded goods prices are higher some country pairs with Singapore.

Table 2-1 and 2-2 also display the measures of nominal exchange rate volatility. The first measure is the standard deviation of changes in monthly nominal exchange rates, while the second measure is the probability that the percentage changes in the monthly nominal exchange rates fall outside the 2.5 percent band (Calvo and Reinhart, 2002). We expect that the lower the probability is, the more the countries stabilize their nominal exchange rates. To address the exchange rate regime, the latter measure of nominal exchange rate variability is preferable because the standard deviation of nominal exchange rate may be high under a fixed exchange rate regime when East Asian counties experienced currency turmoil in the late 1990s.

The summary statistics of two measures of relative volatility and two measures of nominal exchange rates are shown in Table 3.

Table 4 reports the results of correlation coefficients between the relative volatility and variability of nominal exchange rates. Clearly, the relative volatility of nontraded goods prices is negatively correlated with nominal exchange rate volatility if we use the probability as a measure of nominal exchange rate variability. This suggests that nontraded component plays an increasingly important role to account for real exchange rate variability if nominal exchange rate becomes stable.

The simple standard deviation of nominal exchange rates is not significantly correlated with the relative volatility measures probably because it is not an accurate measure of nominal exchange rate variability.

Figure 1 illustrates 21 samples of our data to show the negative relationship.

4. Conclusion

This paper tries to reconcile the views on real exchange rate determinations. We use Betts and Kehoe (2001)'s real exchange rate decomposition to explore which component accounts for the bilateral real exchange rate fluctuations among six East Asian countries and the United States, the deviations from the law of one price for traded goods or the relative prices of nontraded to traded goods. We find that a significant fraction of the variance of real exchange rates is accounted for by the deviations from the law of one price for traded goods, while the relative price of nontraded to traded goods also plays an important role as nominal exchange rate becomes stable.

These findings have some implications. First, the behavior of the determinants of the real exchange rate differs between exchange rate regimes. Second, even though the variance of relative prices of domestic nontraded goods accounts for a half of the real exchange rate, there is still a non-trivial fraction accounted for by changes in traded goods prices and nominal exchange rates. These findings partly support the suggestion in Engel (2000) that a full explanation of the behavior of the real exchange rate in the literature is likely to require modification to the dominant approach that considers only the role of changes in the relative price of nontraded to traded goods. However, the results indicating that roughly a half of the variability of real exchange rates is attributed

to movements in nontraded goods prices are in line with the traditional theory on real exchange rate determinations (Mendoza, 2000). Hence, the modeling of real exchange rates requires emphasizing the relative importance between the deviations from the law of one price and the relative price of nontraded goods, depending on nominal exchange rate stability.

Acknowledgements

I would like to thank Prof. Masahiro Kawai, Dr. Jongkyou Jeon, Prof. Giovanni Ferri and participants of the PRI-KIEP Seminar. Any remaining errors are our own.

References

- Baxter, M., Stockman, A., 1989. Business Cycles and the Exchange Rate Regime: Some International Evidence. *Journal of Monetary Economics* 23, 377-400.
- Betts, C. M., Devereux, M. B., 2000. Exchange Rate Dynamics in a Model of Pricing-to-Market. *Journal of International Economics* 50, 215-244.
- Betts, C. M., Koehoe, T. J., 2001. Real Exchange Rate Movements and the Relative Price of Nontraded Goods. Federal Reserve Bank of Minneapolis Research Department Staff Report.
- -----, 2004. U.S. Real Exchange Rate Fluctuations and Relative Price Fluctuations. Federal Reserve Bank of Minneapolis Research Department Staff Report No. 334.
- Burstein, A., Eichenbaum, M., Rebelo, S., 2004. Large Devaluations and the Real Exchange Rate. NBER Working Paper No. 10986.
- Chari, V. V., Kehoe, P. J., McGrattan, E. R., 1996. Can Sticky Price Models Generate Volatility and Persistent Real Exchange Rates? Federal Reserve Bank of Minneapolis, Staff Report 277.
- Cheung, Y., Lai, K. S., 2000. On the Cross-country Differences in the Persistence of Real Exchange Rates. *Journal of International Economics* 50, 375-397.
- Dickey, D., Fuller, W. A., 1979. Distribution of Estimators for Autoregressive Time Series with a Unit Root. *Journal of American Statistical Association* 83, 857-862.
- Engel, C., 1993. Real Exchange Rates and Relative Prices An Empirical Investigation. *Journal of Monetary Economics* 32, 35-50.
- -----, 1999. Accounting for U.S. Real Exchange Rate Changes. *Journal of Political Economy* 107 (3), 507-538.
- Engel, C., Rogers, J. H., 1993. How Wide is the Border? American Economic Review 86,

1112-1125.

- Fernandez de Cordoba, G., Kehoe, T. J., 2000. Capital Flows and Real Exchange Rate Fluctuations Following Spain's Entry into the European Community. *Journal of International Economics* 51, 49-78.
- Fukuda, S., Kano, T., 1997. International Price Linkage within a Region: The Case of East Asia. *Journal of Japanese and International Economies* 11 (4), 643-666.
- Knetter, M., 1997. International Comparisons of Pricing-to-Market Behavior. *American Economic Review* 83, 473-486.
- Mussa, M., 1986. Nominal Exchange Rate Regimes and the Behavior of Real Exchange Rates: Evidence and Implications. *Carnegie-Rochester Conferences Series on Public Policy* 25, 117-214.
- Mendoza, E. G., 2000. On the Instability of Variance Decompositions of the Real Exchange Rate across Exchange-Rate-Regimes: Evidence from Mexico and the U.S. NBER Working Paper No. 7768.
- Pantula, S. G., Gonzarez-Fariaz, G., Fuller, W., 1994. A Comparison of Unit Root Test Criteria. *Journal of Business Economics and Statistics* 12, 449-459.
- Phillips, P. C. B., Perron, P., 1988. Testing for a Unit Root in a Time Series Regression. *Biometrica* 75, 335-346.
- Rogoff, K., 1996. The Purchasing Power Parity Puzzle. *Journal of Economic Literature* 34.
- Rebelo, S., Vegh, C. A., 1995. Real Effects of Exchange Rate-Based Stabilization: An Analysis of Competing Theories. In: Bernanke, B. S., Rotemberg, J. J. (Eds.), *NBER Macroeconomic Annual 1995*. The MIT Press, 125-174.
- Stockman, A. C., Tesar, L. L., 1995. Tasts and Technology in a Two-Country Model of the Business Cycle: Explaining International Comovements. *American Economic Review* 85, 168-185.

Table. 1 Unit root tests of real exchange rates

1 .					RER		RER_T		RER_N	
1 .			Test Stat.	P Value	Test Stat.	P Value	Test Stat.	P Value		
	Japan	US	ADF	-1.881	0.341	-1.847	0.357	-3.349	0.013 **	
			PP	-7.084	0.264	-7.496	0.276	-14.294	0.015 **	
2 I	Indonesia	US	ADF	-1.437	0.564	-1.981	0.295	-1.471	0.548	
			PP	-3.322	0.596	-5.983	0.417	-2.648	0.550	
3 k	Korea	US	ADF	-1.888	0.338	-1.540	0.514	-1.295	0.631	
			PP	-7.914	0.298	-5.034	0.576	-4.068	0.590	
4 F	Philipines	US	ADF	-1.179	0.683	-1.974	0.298	-1.571	0.498	
			PP	-3.512	0.712	-9.642	0.277	-2.594	0.504	
5 5	Singapore	US	ADF	-2.257	0.186	-1.461	0.553	-1.399	0.583	
			PP	-6.830	0.184	-4.595	0.541	-4.848	0.487	
6	Thailand	US	ADF	-1.148	0.696	-1.726	0.418	-0.858	0.801	
			PP	-3.436	0.667	-6.305	0.410	-2.194	0.797	
7 I	Indonesia	Japan	ADF	-1.449	0.559	-1.586	0.491	-1.678	0.443	
		•	PP	-2.753	0.585	-3.754	0.562	-2.856	0.443	
8 H	Korea	Japan	ADF	-1.705	0.429	-1.510	0.529	-1.778	0.392	
		·	PP	-6.298	0.393	-1.498	0.534	-4.898	0.557	
9 F	Philipines	Japan	ADF	-1.599	0.484	-2.396	0.143	-1.969	0.300	
			PP	-5.153	0.439	-14.781	0.084 *	-3.087	0.285	
10 5	Singapore	Japan	ADF	-2.497	0.116	-1.493	0.537	-2.455	0.127	
			PP	-7.339	0.110	-4.577	0.450	-9.705	0.101	
11	Thailand	Japan	ADF	-1.505	0.531	-1.796	0.382	-1.188	0.679	
			PP	-3.997	0.492	-5.934	0.354	-2.397	0.675	
12 I	Indonesia	Thailand	ADF	-1.805	0.378	-2.527	0.109	-1.742	0.410	
			PP	-5.427	0.403	-11.012	0.152	-3.576	0.423	
13 H	Korea	Thailand	ADF	-3.244	0.018 **	-5.258	0.000 ***	-0.313	0.924	
			PP	-13.276	0.039 **	-41.420	0.000 ***	-0.547	0.920	
14 F	Philipines	Thailand	ADF	-3.524	0.007 ***	-2.603	0.093 *	-1.831	0.365	
			PP	-22.981	0.010 ***	-10.564	0.124	-4.532	0.380	
15	Singapore	Thailand	ADF	-1.373	0.595	-3.432	0.010 ***	-0.619	0.867	
			PP	-5.238	0.522	-28.954	0.002 ***	-1.773	0.820	
16 I	Indonesia	Singapore	ADF	-1.327	0.617	-2.936	0.041 **	-0.899	0.788	
			PP	-3.235	0.634	-14.352	0.073 *	-1.272	0.798	
17 H	Korea	Singapore	ADF	-3.708	0.004 ***	-4.289	0.001 ***	-2.954	0.039 **	
			PP	-19.277	0.004 ***	-30.485	0.001 ***	-14.622	0.029 **	
18 F	Philipines	Singapore	ADF	-2.070	0.257	-2.429	0.134	-0.834	0.809	
			PP	-8.625	0.328	-9.742	0.147	-1.492	0.794	
19 I	Indonesia	Philippines	ADF	-1.897	0.334	-2.071	0.257	-1.757	0.402	
		<u> </u>	PP	-4.987	0.430	-5.252	0.430	-5.803	0.406	
20 ł	Korea	Philippines	ADF	-2.984	0.036 **	-2.485	0.119	-1.511	0.528	
			PP	-13.076	0.067 *	-8.981	0.227	-2.178	0.527	
21 I	Indonesia	Korea	ADF	-1.968	0.301	-3.500	0.008 ***	-1.405	0.580	
			PP	-4.157	0.417	-1.881	0.341	-2.076	0.584	

Note: (1) RER = E_t + CPI*_t - CPI_t
(2) RER_T = E_t + WPI*_t - WPI_t
(3) RER_N = (CPI*_t - WPI*_t) - (CPI_t - WPI_t)
(4) P-values of ADF and PP are based on MacKinnon (1994).

Table 2-1. Variance ratios and nominal exchange rate variability (Unconditional)

Country-pairs		σ(RER_N)/σ(RER)	$\sigma(RER_N)/\sigma(RER_T)$	σ(Nominal_E)	Prob(Nominal_E)
Japan	US	0.2394	0.2427	0.0333	0.3937
Indonesia	US	0.3748	0.4787	0.0726	0.1552
Korea	US	0.3018	0.3004	0.0312	0.0977
Philipines	US	0.5011	0.4977	0.0304	0.1580
Singapore	US	0.8216	0.6825	0.0159	0.0891
Thailand	US	0.3306	0.3348	0.0277	0.0862
Indonesia	Japan	0.3620	0.4464	0.0753	0.4397
Korea	Japan	0.2272	0.2275	0.0422	0.3937
Philipines	Japan	0.3535	0.3621	0.0445	0.4540
Singapore	Japan	0.5460	0.5154	0.0283	0.3190
Thailand	Japan	0.2498	0.2525	0.0388	0.3793
Indonesia	Thailand	0.4258	0.5334	0.0634	0.1552
Korea	Thailand	0.2851	0.2850	0.0360	0.1207
Philipines	Thailand	0.5016	0.4987	0.0329	0.1638
Singapore	Thailand	0.6364	0.5717	0.0238	0.0948
Indonesia	Singapore	0.4099	0.5157	0.0676	0.1925
Korea	Singapore	0.5067	0.4606	0.0326	0.1322
Philipines	Singapore	0.6130	0.5724	0.0312	0.1868
Indonesia	Philippines	0.4130	0.5001	0.0719	0.2270
Korea	Philippines	0.4113	0.4165	0.0387	0.1983
Indonesia	Korea	0.3446	0.4194	0.0769	0.1753

Table 2-2. Variance ratios and nominal exchange rate variability (Conditional)

Country-pairs		σ(RER_NT)/σ(RER)	σ(RER_NT)/σ(RER_T)	σ(Nominal_E)	Prob(Nominal_E)
Japan	US	0.2357	0.2385	0.0333	0.3937
Indonesia	US	0.3802	0.4843	0.0726	0.1552
Korea	US	0.2977	0.2958	0.0312	0.0977
Philipines	US	0.5055	0.4998	0.0304	0.1580
Singapore	US	0.7924	0.6626	0.0159	0.0891
Thailand	US	0.3352	0.3370	0.0277	0.0862
Indonesia	Japan	0.3717	0.4554	0.0753	0.4397
Korea	Japan	0.2237	0.2234	0.0422	0.3937
Philipines	Japan	0.3520	0.3624	0.0445	0.4540
Singapore	Japan	0.5285	0.5022	0.0283	0.3190
Thailand	Japan	0.2425	0.2450	0.0388	0.3793
Indonesia	Thailand	0.4286	0.5341	0.0634	0.1552
Korea	Thailand	0.3011	0.3063	0.0360	0.1207
Philipines	Thailand	0.5068	0.5066	0.0329	0.1638
Singapore	Thailand	0.6146	0.5579	0.0238	0.0948
Indonesia	Singapore	0.4110	0.5175	0.0676	0.1925
Korea	Singapore	0.5017	0.4569	0.0326	0.1322
Philipines	Singapore	0.6261	0.5814	0.0312	0.1868
Indonesia	Philippines	0.4222	0.5165	0.0719	0.2270
Korea	Philippines	0.4154	0.4213	0.0387	0.1983
Indonesia	Korea	0.3546	0.4384	0.0769	0.1753

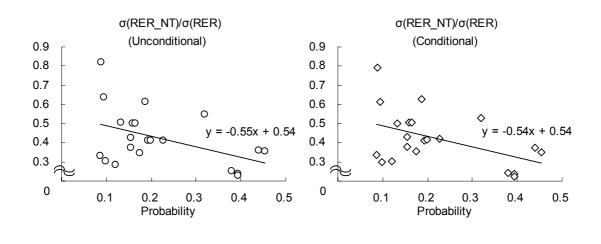
Table3. Summary Statistics

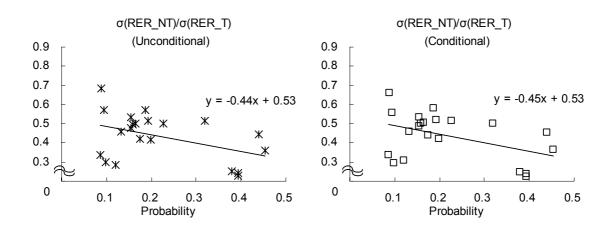
	σ(RER_N	Γ)/ σ (RER)	σ(RER_NT)	/σ(RER_T)	σ(Nominal_E)	Prob(Nominal E)
	Unconditional	Conditional	Unconditional	Conditional	O (NOIIIIIai_E)	Piob(Nominal_E)
Mean	0.422	0.421	0.434	0.435	0.044	0.220
Std. dev.	0.148	0.142	0.124	0.122	0.019	0.123
Max	0.822	0.792	0.683	0.663	0.077	0.454
Min	0.227	0.224	0.227	0.223	0.016	0.086
Sample size	21	21	21	21	21	21

Table4. Correlation coefficients

			σ(Nominal_E)	Prob(Nominal_E)
	Unconditional	Coefficients	-0.3862	-0.4546
σ(RER NT)/σ(RER)		P value	0.0837 *	0.0384 **
O(RER_NT)/O(RER)	Conditional	Coefficients	-0.3578	-0.4691
		P value	0.1113	0.0319 **
	Unconditional	Coefficients	0.0019	-0.441
$\sigma(RER NT)/\sigma(RER T)$		P value	0.9936	0.0454 **
O(RER_NT)/O(RER_T)	Conditional	Coefficients	0.0525	-0.4503
		P value	0.8212	0.0405 **

Figure 1





Center for Economic Institutions Working Paper Series

2000-1	Jean Tirole, "Corporate Governance," January 2000.
2000-2	Kenneth A. Kim and S. Ghon Rhee, "A Note on Shareholder Oversight and the Regulatory Environment: The Japanese Banking Experience," January 2000.
2000-3	S. Ghon Rhee, "Further Reforms after the "BIG BANG": The Japanese Government Bond Market," June 2000.
2000-4	Stijn Claessens, Simeon Djankov^, Joseph Fan, and Larry Lang, "Expropriation of Minority Shareholders in East Asia," July 2000.
2000-5	Stijn Claessens, Simeon Djankov^, Joseph Fan , and Larry Lang, "The Costs of Group Affiliation: Evidence from East Asia," July 2000.
2001-1	Masaharu Hanazaki and Akie Takeuchi, "An International Comparison of Corporate Investment Behavior -Some Implications for the Governance Structure in Japan-," February 2001.
2001-2	Katsuyuki Kubo, "The Determinants of Executive Compensation in Japan and the UK: Agency Hypothesis or Joint Determination Hypothesis?" February 2001.
2001-3	Katsuyuki Kubo, "Changes in Directors' Incentive Plans and the Performance of Firms in the UK," March 2001.
2001-4	Yupana Wiwattanakantang, "Controlling Shareholders and Corporate Value: Evidence from Thailand," March 2001.
2001-5	Katsuyuki Kubo, "The Effect of Managerial Ownership on Firm Performance: Case in Japan," March 2001.
2001-6	Didier Guillot and James R. Lincoln, "The Permeability of Network Boundaries: Strategic Alliances in the Japanese Electronics Industry in the 1990s," March 2001.
2001-7	Naohito Abe, "Ageing and its Macroeconomic Implications-A Case in Japan-," May 2001.
2001-8	Yupana Wiwattanakantang, "The Equity Ownership Structure of Thai Firms," July 2001.

2001-9 Megumi Suto, "Capital Structure and Investment Behaviour of Malaysian Firms in the 1990s-A study of Corporate Governance before the Crisis--," August 2001. 2001-10 Naohito Abe, Noel Gaston, and Katsuyuki Kubo, "Executive Pay in Japan: The Role of Bank-Appointed Monitors and the Main Bank Relationship," September 2001. 2001-11 Colin Mayer, "The Financing and Governance of New Technologies," September 2001. 2001-12 Masaharu Hanazaki and Akiyoshi Horiuchi, "Can the Financial Restraint Hypothesis Explain Japan's Postwar Experience?" September 2001. 2001-13 Shin-ichi Fukuda, "The Role of Long-term Loans for Economic Development: Empirical Evidence in Japan, Korea, and Taiwan," September 2001. 2001-14 S. Ghon Rhee, "Further Reforms of the JGB Market for the Promotion of Regional Bond Markets," September 2001. 2001-15 Stijn Claessens, Simeon Djankov, Joseph P. H. Fan, and Larry H. P. Lang, "The Benefits and Costs of Internal Markets: Evidence from Asia's Financial Crisis," September 2001. 2001-16 Kenneth A. Kim and John R. Nofsinger, "Institutional Herding, Business Groups, and Economic Regimes: Evidence from Japan," September 2001. 2001-17 Mitsuhiro Fukao, "Financial Deregulations, Weakness of Market Discipline, and Market Development: Japan's Experience and Lessons for Developing Countries," September 2001. 2001-18 Akio Kuroda and Koichi Hamada, "Towards an Incentive Compatible Financial System: Accounting and Managing the Non-Performing Loans," September 2001. 2001-19 Randall Morck and Bernard Yeung, "Japanese Economic Success and the Curious Characteristics of Japanese Stock Prices," September 2001. 2001-20 Miguel A. García-Cestona, "Ownership Structure, Banks and the Role of Stakeholders: The Spanish Case," September 2001. 2001-21 Joseph P. H. Fan and T. J. Wong, "Corporate Ownership Structure and the Informativeness of Accounting Earnings in East Asia," September 2001. 2001-22 Heather Montgomery, "The Effect of the Basel Accord on Bank Lending in Japan,"

September 2001.

Naoyuki Yoshino, Sahoko Kaji, and Ayako Suzuki, "The Basket-peg, Dollar-peg 2001-23 and Floating.--A Comparative Analysis of Exchange Rate Regimes," September 2001. 2001-24 Colin Mayer, Koen Schoors, and Yishay Yafeh, "Sources of Funds and Investment Strategies of Venture Capital Funds: Evidence from Germany, Israel, Japan and the UK," September 2001. 2001-25 Yukinobu Kitamura, Megumi Suto, and Juro Teranishi, "Towards a New Architecture for the Japanese Financial System: Participation Costs, Intermediated Ownership and Wealth Distribution,"September 2001. 2002-1 Evgeni Peev, "The Political Economy of Corporate Governance Change in Bulgaria: Washington Consensus, Primitive Accumulation of Capital, and Catching-Up in the 1990," March 2002. 2002-2 Naohito Abe, "Saving, Capital Flows, and the Symmetric International Spillover of Industrial Policies," June 2002. 2002-3 Masaharu Hanazaki and Akiyoshi Horiuchi, "A Review of Japan's Bank Crisis from the Governance Perspective," July 2002. 2002-4 Chutathong Charumirind, Raja Kali and Yupana Wiwattanakantang, "Crony Lending: Thailand before the Financial Crisis," September 2002. 2002-5 Maitreesh Ghatak and Raja Kali, "Financially Interlinked Business Groups," September 2002. 2002-6 Tarun Khanna, Joe Kogan, and Krishna Palepu, "Globalization and Similarities in Corporate Governance: A Cross-Country Analysis," September 2002. 2002-7 Chongwoo Choe, "Delegated Contracting and Corporate Hierarchies," September 2002. 2002-8 Tarun Khanna and Yishay Yafeh, "Business Groups and Risk Sharing around the World," September 2002. Yitae Kim, Kwangwoo Park, Ronald A. Ratti, and Hyun-Han Shin, "Do Main 2002-9 Banks Extract Rents from their Client Firms? Evidence from Korean Chaebol," September 2002.

2002-10	Armen Hovakimian, Edward J. Kane and Luc Laeven, "How Country and Safety-Net Characteristics Affect Bank Risk-Shifting," September 2002.
2002-11	Vidhan K. Goyal and Takeshi Yamada, "Asset Price Shocks, Financial Constraint, and Investment: Evidence from Japan," September 2002.
2002-12	Clive S. Lennox, "Opinion Shopping and Audit Committees," September 2002.
2002-13	Seki Obata, "Pyramid Business Groups in East Asia: Insurance or Tunneling? ," September 2002.
2002-14	Ishtiaq Pasha Mahmood and Will Mitchell, "Two Faces: Effects of Business Groups on Innovation in Emerging Economies," September 2002.
2002-15	Kwangwoo Park, "Foreign Ownership and Firm Value in Japan," September 2002.
2002-16	Adrian van Rixtel, Yupana Wiwattanakantang, Toshiyuki Souma, and Kazunori Suzuki, "Banking in Japan: Will "To Big To Fail" Prevail?" December 2002.
2002-17	Stijn Claessens and Leora F. Klapper, "Bankruptcy around the World: Explanations of its Relative Use," December 2002.
2003-1	Anya Khanthavit, Piruna Polsiri, and Yupana Wiwattanakantang, "Did Families Lose or Gain Control after the East Asian Financial Crisis?" February 2003.
2003-2	Hidenobu Okuda, Hidetoshi Hashimoto, and Michiko Murakami, "The Estimation of Stochastic Cost Functions of Malaysian Commercial Banks and Its Policy Implications to Bank Restructuring," February 2003.
2003-3	Masaharu Hanazaki and Liuqun, "Asian Crisis and Corporate Governance, (in Japanese)" March 2003.
2003-4	
	Fukuju Yamazaki and Hiroyuki Seshita, "Economic Analysis of Bankruptcy law in Japan, (in Japanese)" February 2003.
2003-5	

2003-7 Yukinobu Kitamura, "Corporate Profit and Debt- Panel Data Analysis of The Japanese Firms in the 1990s, (in Japanese)" March 2003. 2003-8 Chaiyasit Aunchitworawong, Toshiyuki Soma, and Yupana Wiwattanakantang, "Do Families Control Banks Prevail after the East Asia Financial Crisis? Evidence from Thailand" March 2003. 2003-9 Junko Maru, Yasuhiro Yonezawa and Yuki Matsumoto, "Corporate Governance by Foreign Investors in East Asia Corporations (in Japanese)" March 2003. 2003-10 Sui Qing-yuan, "Declining Firm's Dependence upon Bank Borrowing and Corporate Performance (in Japanese)" March 2003. 2003-11 Katsumi Matsuura, "Changes in Ownership Structures and Their Impacts upon Corporate Performance in Japan (in Japanese)" March 2003. 2003-12 Kathy S. He, Randall Morck and Bernard Yeung, "Corporate Stability and Economic Growth," May 2003. 2003-13 Robert Dekle and Heajin Ryoo, "Exchange Rate Fluctuations, Financing Constraints, Hedging, and Exports: Evidence from Firm Level Data," June 2003. 2003-14 Tsun-Siou Lee, Yin-Hua Yeh and Rong-Tze Liu, "Can Corporate Governance Variables Enhance the Prediction Power of Accounting-Based Financial Distress Prediction Models?," June 2003. 2003-15 Hideaki Miyajima and Yishay Yafeh, "Japan's Banking Crisis: Who has the Most to Lose?," June 2003. 2003-16 Guifen Pei, "Asset Management Companies in China," June 2003. 2003-17 Takeshi Nagase, "The Governance Structure of IPO Firm in Japan," July 2003. Masaharu Hanazaki and Qun Liu, "The Asian Crisis and Corporate Governance 2003-18 — Ownership Structure, Debt Financing, and Corporate Diversification—," July 2003. 2003-19 Chutatong Charumilind, Raja Kali and Yupana Wiwattanakantang, "Connected Lending: Thailand before the Financial Crisis," July 2003. Gilles Hilary and Tomoki Oshika, "Shareholder activism in Japan: social pressure, 2003-20 private cost and organized crime," August 2003. 2003-21 Sanghoon Ahn, "Technology Upgrading with Learning Cost," September 2003.

Masaharu Hanazaki and Akiyoshi Horiuchi, "Have Banks Contributed to Efficient 2003-22 Management in Japan's Manufacturing?," November 2003. 2003-23 Chongwoo Choe and In-Uck Park, "Delegated Contracting and Corporate Hierarchies," November 2003. 2003-24 Bruno Dallago, "Comparative Economic Systems and the New Comparative Economics: Foes, Competitors, or Complementary?," November 2003. Adrian van Rixtel, Ioana Alexopoulou and Kimie Harada, "The New Basel Capital 2003-25 Accord and Its Impact on Japanese Banking: A Qualitative Analysis," November 2003. 2004-1 Masaharu Hanazaki, Toshiyuki Souma and Yupana Wiwattanakantang, "Silent Large Shareholders and Entrenched Bank Management: Evidence from Banking Crisis in Japan," January 2004. 2004-2 Ming Ming Chiu and Sung Wook Joh, "Bank Loans to Distressed Firms: Cronyism, bank governance and economic crisis," January 2004. 2004-3 Keun Lee, Keunkwan Ryu and Jungmo Yoon, "Corporate Governance and Long Term Performance of the Business Groups: The Case of Chaebols in Korea," January 2004. 2004-4 Randall Morck and Masao Nakamura, "Been There, Done That -The History of Corporate Ownership in Japan," March 2004. 2004-5 Dong-Hua Chen, Joseph P. H. Fan and T. J. Wong, "Politically-connected CEOs, Corporate Governance and Post-IPO Performance of China's Partially Privatized Firms," March 2004. Jae-Seung Baek, Jun-Koo Kang and Inmoo Lee, "Business Groups and Tunneling: 2004-6 Evidence from Private Securities Offerings by Korean Chaebols," March 2004. 2004-7 E. Han Kim, "To Steal or Not to Steal: Firm Attributes, Legal Environment, and Valuation," March 2004. 2004-8 Yin-Hua Yeh and Tracie Woidtke, "Commitment or Entrenchment?: Controlling Shareholders and Board Composition," June 2004. 2004-9 Hugh Patrick, "Thoughts on Evolving Corporate Governance in Japan," June 2004

2004-10	Utpal Bhattacharya and Hazem Daouk, "When No Law is Better than a Good Law", June 2004.
2004-11	Sanghoon Ahn, Utpal Bhattacharya, Taehun Jung and Giseok Nam, "Do Japanese CEOs Matter?", June 2004.
2004-12	Megumi Suto and Masashi Toshino, "Behavioural Biases of Japanese Institutional Investors; Fund management and Corporate Governance", July 2004.
2004-13	Piruna Polsiri and Yupana Wiwattanakantang, "Business Groups in Thailand: Before and after the East Asian Financial Crisis", August 2004.
2004-14	Fumiharu Mieno, "Fund Mobilization and Investment Behavior in Thai Manufacturing Firms in the Early 1990s", August 2004.
2004-15	Chaiyasit Anuchitworawong, "Deposit Insurance, Corporate Governance and Discretionary Behavior: Evidence from Thai Financial Institutions", September 2004.
2004-16	Chaiyasit Anuchitworawong, "Financial fragility under implicit insurance scheme: Evidence from the collapse of Thai financial institutions", September 2004.
2004-17	Chaiyasit Anuchitworawong, "Ownership-based Incentives, Internal Corporate Risk and Firm Performance", September 2004.
2004-18	Jack Ochs and In-Uck Park, "Overcoming the Coordination Problem: Dynamic Formation of Networks", September 2004.
2004-19	Hidenobu Okuda and Suvadee Rungsomboon, "Comparative Cost Study of Foreign and Thai Domestic Banks 1990–2002: Estimating Cost Functions of the Thai Banking Industry," February 2005.
2004-20	Hidenobu Okuda and Suvadee Rungsomboon, "The Effects of Foreign Bank Entry on the Thai Banking Market: Empirical Analysis from 1990 to 2002," March 2005.
2004-21	Juro Teranishi, "Investor Right in Historical Perspective: Globalization and the Future of the Japanese Firm and Financial System," March 2005.
2004-22	Kentaro Iwatsubo, "Which Accounts for Real Exchange Rate Fluctuations, Deviations from the Law of One Price or Relative Price of Nontraded Goods?", March 2005.