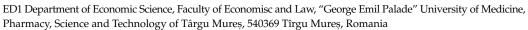


MDPI

Article

Wine Tourism—A Sustainable Management Tool for Rural Development and Vineyards: Cross-Cultural Analysis of the Consumer Profile from Romania and Moldova

Flavia Dana Oltean and Manuela Rozalia Gabor *



^{*} Correspondence: manuela.gabor@umfst.ro or rozalia_gabor@yahoo.com

Abstract: In recent years, tourism products and services have been oriented to offer more experiences than those of classical leisure activities for tourists. More, the COVID-19 pandemic drew a new trend in travel: the tourists are now oriented to internal offers rather than the external ones, to rural regions instead of urban ones. Romania and Moldova are two well-known international countries that are both producers and exporters of Protected Designation of Origin (PDO) and Protected Geographical Indication (PGI) wine. The aim of the paper is to analyze (qualitative and quantitative) the motivation of tourists from Romania and Moldova for wine tourism, to model the motivation according to the socio-demographic characteristics of tourists and the specific elements for travel (accommodation, frequencies of visit, average stay). For quantitative analysis, an online questionnaire by convenience sampling was used to collect the data, and statistical methods were used for analysis. Even if these countries have cultural similarities, our results indicate statistically significant different motivations and different profiles of wine tourists. By using a co-occurrence link between the terms from WoS and Scopus scientific articles with VOSviewer software, our results indicate a link between wine tourism, rural and festivals tourism, and cultural heritage. Our research fills a gap in the literature, being the first comparative research on wine tourism in Romania and Moldova.

Keywords: wine tourism; Romania; the Republic of Moldova; tourist profile; motivation; experience wineries; tourism promotions; food and wine; qualitative analysis; co-occurrence analysis; content analysis; quantitative analysis

Academic Editor: Yishai Netzer

Received: 11 August 2022 Accepted: 3 October 2022 Published: 5 October 2022

https://doi.org/10.3390/ agriculture12101614

check for

updates

Citation: Oltean, F.D.; Gabor, M.R.

Consumer Profile from Romania and

Moldova. Agriculture 2022, 12, 1614.

Wine Tourism—A Sustainable

Management Tool for Rural Development and Vineyards: Cross-Cultural Analysis of the

Publisher's Note: MDPI stays neutral with regard to jurisdictional claims in published maps and institutional affiliations.



Copyright: © 2022 by the authors. Licensee MDPI, Basel, Switzerland. This article is an open access article distributed under the terms and conditions of the Creative Commons Attribution (CC BY) license (https://creativecommons.org/licenses/by/4.0/).

1. Introduction

Wine tourism, development, and the marketing of wine tourism represent a relatively recent phenomenon [1], even in those countries not traditionally considered wine countries [2,3]. Additionally, well known as enotourism, oenotourism, or vinitourism [4], wine tourism has many definitions, dimensions, and significances and it is a relatively new form of tourism that has developed in wine-producing countries and/or regions and found under the shape of the "wine road" for the first time [5]. The definition of wine tourism is not uniform because it can be analyzed from different perspectives, such as marketing or the motivation of travelers [6].

The European Charter on Oenotourism [7] defines enotourism as "the development of all tourists and "spare time" activities, dedicated to the discovery and to the cultural and wine knowledge pleasure of the vine, the wine and its soil" [7]. Getz [8] defined wine tourism as travel related to the appeal of wineries and wine country [8], and Hall and Sharples [9,10] and Hall and Macionis [11] defined it as "visitation to vineyards, wineries, wine festivals and wine shows for which grape wine tasting and/or experiencing the attributes of a grape wine region are the prime motivating factors for visitors" [11]. Charters and Ali-Knight [12] mentioned that the main aim of wine tourism is "to offer the opportunity of experiences wineries and wine regions, including the lifestyles of its

Agriculture **2022**, 12, 1614 2 of 24

people" [12]. Anastasiadis & Alebaki [13] defined wine tourism as an emerging form of tourism that incorporates a wide set of activities and infrastructure.

In Europe, wine tourism was often associated with official wine routes and wine roads [9]. Olaru [1] mentioned three main components for wine tourism: (1) visit of wine connoisseurs and buyers, (2) visit to vineyards, and (3) wine routes. However, most importantly, the research on wine tourism suggests and promotes the idea that food and wine can be, and often are, the primary reason to travel to a certain region and not necessarily a secondary activity of the trip [6].

Wine tourism is a rapidly growing field of industry [14–16] worldwide [15], with more than 40 million tourists visiting wineries each year [17]. A growing area of special interest tourism is in "New World" wine countries [18]. Academic interest has focused on the changes in the consumer markets in recent years, showing an enormous interest in *experiential* travel [10] but also recognizing niche tourism [14,19]. Wine is often associated with relaxation, communication with friends, and hospitality [1,20]. Visiting wineries and attending a wine route is a product of wine tourism [21]. Nowadays, tourists wish to enjoy diverse rather than mono-cultural environments [22], and good gastronomy has turned into a need for modern society [22] together with wine tasting to improve visitors' experience [23–27].

Regarding the producers of wine, there are two important types [28,29]: (1) Old World producers, including the majority of European countries, such as France, Italy, Spain, Portugal, Romania, and Hungary; (2) New World wine regions such as Australia, Argentina, Chile, United States, the Czech Republic, or South Africa [30,31]. At the international level, there are internet pages dedicated to promoting wine regions recognized as wine capitals [32] as follows: Bilbao, Bordeaux, Cape Town, Firenze, Porto, San Francisco, etc.

Wine tourism is a complex activity and an important way to learn about people, culture, and heritage [22], as it is deeply integrated into the local culture [33] at different levels, including luxury private wine tours [34,35], such as in Spain, for example, which ranks second in the world for UNESCO heritage sites, between Italy (rank 1) and France (rank 3), all of these countries are the top wine producers [36] and attract the most wine tourism. More, France, for example, created a national label to promote wine tourism, "Vignobles & Découvertes" [37], to find all the wine tourism activities offered along the wine routes easily. Australia recommends luxury culinary tourism opportunities as tourism experiences, [6,27,35] mentioned the 4E strategies, including education [12], wine tasting and seminars, home wine-making seminars, or even wine-making tourism, such as in Poland's rural areas [2]. Due to the activities linked to wine tourism, the motivation for travel are diverse due to several different factors, and some of these vary by country [12,14,38]:

- For health benefits of wine consumption in moderation for tourists who visit parts of Europe and Asia [15];
- For social, fun activities with friends for tourists in the US and Australia [25,39];
- Festivals [22] and food and drink events [26,38];
- For the architecture or art in the wineries [38];
- To see nature and participate in ecotourism [39];
- For food and wine matching [38];
- For cultural or romantic reasons [39].

For all of these activities related to wine tourism, there are examples in the international literature of the best practices used worldwide for good wine tourism, both for locals and tourists [38]: wine roads, wine community/unique partnerships, special food and wine events and festivals, experiential wine programs, wine and regional tourism/ecotourism/green tourism, wine villages, wine, and art and architecture.

In line with all these particularities and many connections of wine tourism with other leisure activities, it is important to mention the six pillars of European Enotourism [5,14,40]: (1) wine culture, (2) tourism, (3) territory, (4) sustainability, (5) authenticity, and (6) competitiveness. More, the importance of wine tourism was marked by the UNWTO Global

Agriculture **2022**, 12, 1614 3 of 24

Conference on Wine Tourism [41], which declared it a crucial component of gastronomic tourism [41]. In 2018 at the 3rd UNWTO Global Conference on Wine Tourism in Moldova, [42] the stakeholders focused on wine tourism as a tool for rural development [42].

At the same time, there are smaller segments of wine consumers who are motivated to visit wine regions because of the architecture or art in the wineries, to see nature and participate in ecotourism, for food and wine matching, or for cultural or romantic reasons [39]. Motivations that research shows are common to most wine tourists, however, are the desire to taste new wines, learn about them, and see how the wine is made.

In the international scientific literature, there are two attempts to frame wine tourism [8,43]: macroeconomics and microeconomics. Poitras & Getz [44] mentioned the strategic problems of wine tourism research: (1) at the national level when we speak about marketing and branding and (2) at the regional level when we speak about regional identity, image, and branding [23].

As a product, wine tourism implies two dimensions: the wineries and the regions where the wineries are located. Basically, the tourism and wine industries are based on the branding of the area [1]. To resume the infrastructure of Romania and the Republic of Moldova for wine tourism, we take two important references into consideration that describe the development process of wine tourism: (i) the marketing and branding of the wine industry and (ii) the infrastructure and activities to attract the potential tourists for wine tourism (wine roots, food and/or wine festivals, visiting of the winery and/or wine cellars, participating at wine production, etc.).

In Romania and Moldova, there are wines with Protected Designation of Origin (PDO) and wines with Protected Geographical Indication (PGI) [1,6], which are presented in the next section. Each wine route tries to highlight a set of regional features, which provide brand identity and a distinctive note [1].

The base for the development of wine tourism is cultural and historic heritage [39]. A wine destination's potential is expressed by [45]: the country's and/or region's history, folklore, the national drink, and folk crafts. Wine tourism can be developed through [46]: expanding content by including intangible goods and expanding the territorial domain (cities, vineyard landscapes, cultural roots).

There are many international studies regarding wine tourism [4] for countries such as [6] the United States, France, New Zealand, Australia, South Africa, Spain, Chile, Canada, and Italy, but we identified in the literature that there are no comparative studies between two countries (from Old World or New World), especially between countries from top 20 worldwide wine producers and/or exporters.

Therefore, our research fills a gap in the international literature through a cross-cultural comparison [47] between two important countries from the Old World of wine producers. The aim of this paper is to analyze—qualitatively and quantitatively [48]—if there are statistically significant differences between Romanian and Moldavian tourists in regards to wine tourism, to discover their motivations, and to model their motivations by using, as independent variables, the socio-demographic characteristic [22] and specific variables for travel and tourism activities. We want to find out how much wine tourism is considered by the Romanian and Moldavian tourists as a leisure activity or an experiential one. The main motivation to choose these countries for comparison is based on the common cultural elements of these countries, the common history, and the spiritual strengths of the countries, including the gastronomic and wine culture. Additionally, we take into consideration the cultural—touristic route "Voievod Ștefan cel Mare și Sfânt" (Voivode Stephen the Great and Saint) as a common effort to promote common historical elements of these countries with a number of 24 touristic objectives from Romania and 30 from the Republic of Moldova. This paper offers the first comparative profile of wine tourists from Romania and Moldova in the international literature being a small number of papers dedicated to Moldova [49–51] and Romania [52-58].

Agriculture **2022**, 12, 1614 4 of 24

Brief Description of Romania and Republic of Moldova in Wine Tourism Context

The comparative statistical data for wine and tourism industries from Romania and the Republic of Moldova are presented in Table 1. The evolution of wine indicators during the period 1995–2019, according to OIV—the International Organization of Vine and Wine—is presented in Figure 1 [36]. Additionally, the period 2020–2022 is an atypical one for tourism; we will retain only the statistical data for tourism for 2019.

Table 1. V	Vine and	tourism	data for	Romania	and	the Republ	ic of Moldova.

Indicators	Romania *	Republic of Moldova *
Statisti	cal indicators for wine inc	dustry
Vineyard (ha)	191,181	142,800
Wine production (thou hl)	3808	1460
Wine export (thou hl)	266	1509
Wine import (thou hl)	336	2
Wine consumption (thou hl)	3900	454
Wine consumption (1/capita)	23.9	13.4
Number of varieties	230	105
Number of PDO	14	2
Number of PGI	45	4
Stat	istical indicators for touri	sm
Number of establishments	8402	267
Accommodation capacity in use (no of beds)	356,562	24,530
Overnight stays	30,086,091	1,591,275
Number of arrivals	13,374,943	374,765

(Note: * data for 2019). Source: made by the authors based on data from [36,59,60].

According to the OIV Report [36], Moldova has continued its downward trend that started in 2018, reaching a vineyard surface area of 140 kha, explained by the ongoing process of the restructuring and transformation of its vineyards [36]. Romania has also decreased by 190 kha, which is a decrease of 0.4% compared with 2019 [36]. Romania has 2.6% of the total world vineyard surface area, and the Republic of Moldova has 1.9% [36]. In 2018, Romania occupied 10th place at the world level for main vineyards and Moldova placed 13th worldwide for major wine producers, Moldova placed 20th. Romania was in 13th place for major wine consumption in 2018, but Moldova placed 12th worldwide among main wine exporters in 2018 as quantitative but not in billion euros [61].

To create a quality product related to wine, it is necessary to have not only Protected designation of origin (PDOs) and Protected designation of origin (PGIs) but also routes associated with those products [6]. The wine regions for Romania are presented in Figure 1 with the Protected geographical indication (PGI) and Protected designation of origin (PDO) marked on the map. Romania has [1]:

- Seven wine regions are as follows: Podisul Transilvaniei, Dealurile Moldovei, Dealurile Munteniei and Olteniei, Dealurile Banatului, Dealurile Crisanei and Maramuresului, Dealurile Dobrogei, Terasele Dunării
- Nine famous vineyards offering wine tasting itineraries: Murfatlar, Urlățeanu Cellar, Seciu, Ștefănești, Minis, Jidvei, Panciu, Bucium, Recaș.
- There are also museums of wine: Murfatlar, Drăgășani, Ștefănești (Golești Argeș), Huși, Odobești, Minis, Hârlău.

Romania [36], as of 2019, produces 3808 thousand hectoliters, exports 236 thousand hectoliters, has 230 varieties, 45 geographical indication (IG)/appellation of origin (AO), and provides 17 training courses with 191,181 ha of vineyard (Figure 2).

Agriculture 2022, 12, 1614 5 of 24

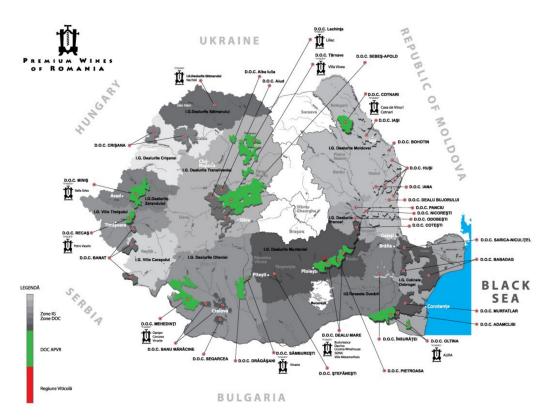


Figure 1. The premium wine, PGI and PDO vineyards map for Romania. Source: [36,62]. (Legend: grey color is for PGI and PDO areas; green color is for DOC APVR—Association for Promoting the Romanian Wine; red color is for wine region; icon symbol for wine press indicates the Romanian premium wine).

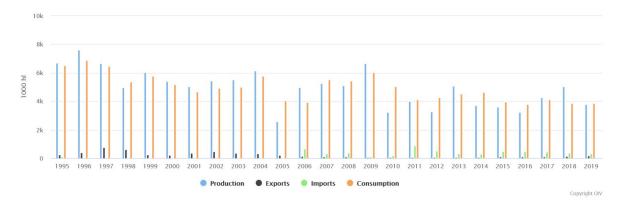


Figure 2. The statistical data for Romanian wine for 1995–2019. Source: [36].

For the Republic of Moldova, a country with a long-standing tradition of wine production [51], the PGI map is presented in Figure 3. Additionally, Moldova has 18 wine roots with dedicated internet pages in English, Romanian and Russian [63]: https://wineofmoldova.com/en (accessed on 11 July 2022)/. According to this site, the Republic of Moldova has four wine regions PGI-Codru wine region, Ştefan Vodă wine region, Valul lui Traian wine region, and the Divine wine region—and two PDO regions—Ciumai and Românești.

Agriculture **2022**, 12, 1614 6 of 24



Figure 3. The PGI wine regions for the Republic of Moldova. Source: [36,63].

As of 2019 [36], the Republic of Moldova produced 1460 thousand hectoliters, exported 1509 thousand hectoliters, had 105 varieties, and six IG/AO with 142,800 ha of vineyard (Figure 4).

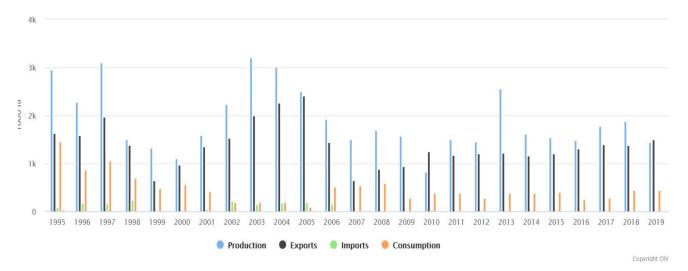


Figure 4. The statistical data for wine for Republic of Moldova 1995–2019. Source: [36].

To promote Romanian wine, there are some dedicated internet pages (in Romanian and English languages) that are as follows: www.crameromania.ro [64] and www.crameromania.ro [65] All of these activities are completed by numerous gastronomic and wine festivals such as Revino Bucharest, RO-Wine Bucharest, WineUp Fair-Cluj Napoca, and Vinvest-Timisoara. Additionally, by using the mobile application Winebook Romania [67] (https://play.google.com), consumers can score wine products based on the ROVINTIS Research Project [53].

Agriculture **2022**, 12, 1614 7 of 24

For the Republic of Moldova, tourism agencies present yearly wine routes and tourist guides due to the positive evolution of this type of tourism activity in recent years. The most visited wine cellars and wineries in the Republic of Moldova are The Mileştii Mici, Purcari, and Cricova.

In Romania, the most visited wine cellars and wineries are Vila Vinea, Rotemberg, and Rasova; Romania is an important European wine producer country [1] from the "Old World".

2. Materials and Methods

According to the aim and the objectives of the research, we applied an online self-administrated questionnaire [22,52,55,57,68–74]. The data were collected from 5 March to 1 June 2021. The questionnaires were distributed in Romania and the Republic of Moldova in the native language of the respondents through convenience sampling [13,22,43,47,75], with a filter question regarding the practicing or not of wine tourism and the possibility to continue only for positive answers. The questionnaire has 14 questions structured in two sections according to the research objectives: section A with 8 questions regarding wine tourism and section B with 8 questions referring to the socio-demographic data describing the wine tourists' profile.

The research sample had 359 respondents—171 from Romania and 188 from the Republic of Moldova. The comparative structure of the samples' socio-demographic characteristics is presented in Table 2. The average age of the Romanian and Moldavian respondents was the same, 31 years old. The average income per person for Romanian tourists was 1700 lei, and for Moldavian tourists, it was 1425 lei. Moreover, the distribution of the samples according to age was approximately the same for the Romanian and Moldavian participants, age being one of the determinant variables of the wine tourists' profiles.

Table 2. Sample description—general socio-demographic data.

Characteristics	Absolute I	requencies	Relative Frequencies			
Characteristics	Romania (<i>n</i> = 171)	Moldova (<i>n</i> = 188)	Romania (<i>n</i> = 171)	Moldova (<i>n</i> = 188)		
Gender						
Female	99	140	58%	74%		
Male	72	48	42%	26%		
Age						
Under 30 years old	93	90	54%	48%		
31–40 years old	60	80	35%	43%		
Over 40 years old	18	18	11%	9%		
Education						
Vocational school	18	38	11%	20%		
High school	93	48	54%	26%		
University studies	60	102	35%	54%		
Occupational status						
Student	39	110	23%	59%		
Employed with	93	8	54%	4%		
higher education	93	ð	34%	470		
Employed with	39	70	23%	37%		
secondary education	39	70	23 /0	37 /0		
Net monthly						
income/person						
Less than 1000 lei	18	20	11%	11%		
1001–1500 lei	45	105	26%	56%		
1501–2000 lei	45	40	26%	21%		
More than 2000 lei	63	23	37%	12%		
Nationality						
Roma-	162	160	95%	85%		
nian/Moldavian	104	100	93 /0	03 /0		
Other	9	28	5%	15%		

Source: own calculations.

Agriculture 2022, 12, 1614 8 of 24

For the horizontal analysis, absolute and relative frequencies were used. A Cronbach's Alpha coefficient [22] was applied to test the internal consistency of the items. The results highlighted an acceptable index to reinforce the validity of the research work conducted, with an acceptance value close to 0.700.

The normal distribution was assessed for the socio-demographic characteristics of the samples, and one sample of the Lilliefors-corrected Kolmogorov–Smirnov test indicated non-normal distributions (p = 0.000). Therefore, non-parametric statistical tests were used.

To analyze if there were statistically significant differences between the Moldavian and Romanian tourists, we applied non-parametrical statistical methods due to the categorical data of the research, respectively, the chi-square bivariate test, Mann–Whitney U test, and Kruskal–Wallis, with p < 0.05.

To model the wine tourists' profiles for Moldova and Romania, we applied linear regression analysis in two situations: (1) with motivation as a dependent variable (effect) and the socio-demographic characteristics as independent variables, and (2) with motivation as a dependent variable (effect) and the specific variables for travel (accommodation, frequencies of visits, average stay) as independent variables, inside of each group, respectively, for Romania and the Republic of Moldova.

All the results are presented in Section 3.

For the qualitative analysis [15,24,76,77] of the co-occurrence link between terms from Web of Science (WoS) and Scopus scientific articles, the VOSviewer software version 1.6.18 (retrieved from https://www.vosviewer.com/) [78] was used to create the map of the keywords from title and abstracts of the scientific indexed articles [79–81] selected base on "wine tourism" search. Several (880) articles from WoS and 698 articles from Scopus were found. For Romania, 25 articles from WoS and 26 articles from Scopus were found, and for Moldova, only 3 articles from Wos and 8 were found from the Scopus database. The results of the analysis are presented in the next section of the paper. The motivation for this analysis is to demonstrate the lack of scientific research for Romania and the Republic of Moldova for wine tourism and to justify the necessity of our study.

For the quantitative analysis based on statistical methods of the collected data through questionnaire, the SPSS 23.0 (licensed) software was used, and Microsoft Excel for graphical representations. In the Results section of the article, all the research results are presented comparatively, not separately, for Romania and the Republic of Moldova.

3. Results

3.1. Results for Qualitative Analysis (Co-Occurrence Link between Terms with VOSviewer)

For the analysis based on the co-occurrence link between the terms linked to "wine tourism", we decided only to use the Web of Science (Clarivate Analytics) and Scopus database. For this analysis, the VOSviewer software was used to create a map for each scientific database based on network data. As inputs, the bibliographic database files from WoS and Scopus were used as inputs to VOSviewer. The items were created starting with the keywords/term "wine tourism" in the topic field of the publication from these databases. We opted to retain the main fields of the results, that is, the title and the abstracts, respectively, due to the full text of the articles not being freely available. We followed all recommendations of the VOSviewer software's authors [79–81], which are described in the software manual.

Figure 5 shows the results for the WoS articles. Several (880) articles were identified. The terms were grouped into three clusters as follows:

- Cluster 1 (red color) that includes terms such as vineyard, resources, tourism development, culinary tourism, rural area, rural tourism, hotel identity, history, and long tradition; these terms define, in fact, all of the complementary activities and specific products and services related to wine tourism;
- Cluster 2 (green color), including terms such as visitors, wine tourist, satisfaction, motivation, behavior, intention, wine tasting, wine festivals, and authenticity. These terms practically define the wine tourists;

Agriculture **2022**, 12, 1614 9 of 24

• Cluster 3 (blue color) includes terms that refer to the methodology used for this research, most of them by using the interview with representative firms/companies.




Figure 5. Map based on Web of Science articles for "wine tourism".

Figure 6 shows the results for the Scopus abstracts of the articles, and, this time, the terms were grouped into four clusters, as follows. Several (698) articles were identified.

- Cluster 1 (red color) includes terms such as industry (refer to wine industry), economy,
 producer, tourism development, resources, territory, rural area, wine route, attraction,
 gastronomic tourism, cultural heritage, and tradition; these terms define in fact all the
 complementary activities and specific products and services related to wine tourism
 and to the wine producers directly linked to the wine routes;
- Cluster 2 (green color) includes terms such as visitors, group, motivation, segmentation, behavior, tasting, visit, attitude, emotion, loyalty, inside;
- Cluster 3 (blue color) includes terms that refer to sustainability, hospitality, and sustainable practice;
- Cluster 4 (yellow color) includes terms such as visitors, wine tourist, satisfaction, motivation, behavior, intention, wine tasting, wine festivals, and authenticity. These terms practically define wine tourists.

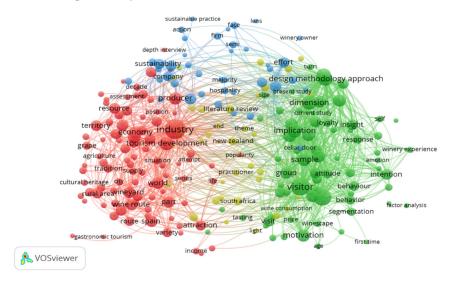


Figure 6. Map based on Scopus articles for "wine tourism".

Agriculture **2022**, 12, 1614 10 of 24

After this stage, we filter the articles by country, respectively, for Romania and Moldova. For Romania, 25 articles from WoS and 26 articles from Scopus were found, and for Moldova, only three articles from Wos and eight from the Scopus database. We also proceeded with the VOSviewer for articles that refer to Romania and Moldova, but the software does not return a significant map.

3.2. Results for Quantitative Analysis Based on Questionnaire (The Horizontal Analysis)

Cronbach's Alpha coefficient for reliability analysis of items and scales indicates a satisfactory level of overall reliability (0.677) for most items, according to the results from Table 3.

Table 3.	[tem-tota]	statistics—	Cron	bach'	s Alp	bha	coefficients.
----------	------------	-------------	------	-------	-------	-----	---------------

	Scale Mean If Item Deleted	Scale Variance If Item Deleted	Corrected Item-Total Correlation	Cronbach's Alpha If Item Deleted
Travel frequencies	15.77	17.586	0.493	0.619
Length of stay	15.84	19.652	0.505	0.643
Travel motivation	14.87	15.293	0.503	0.604
Visited wine cellars	15.06	16.553	0.332	0.664
Regional promoting	15.32	15.897	0.693	0.564
Valued elements	14.82	16.578	0.649	0.582
Accommodation	14.03	20.059	-0.006	0.783

Source: own calculations.

For the frequency with which they travel to the wine regions per year, the distributions are presented in Figures 7 and 8. The structure is symmetrical with the exception of more than five times per year; 9% of Moldavian tourists travel more than five times per year, while for Romanian tourists, only 2% travel to wine regions more than five times per year.

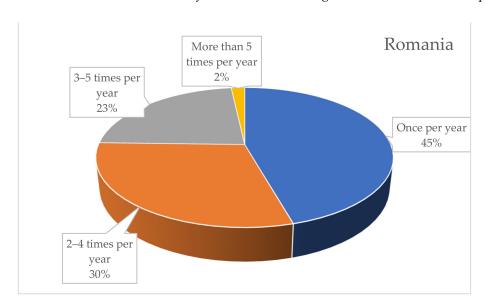
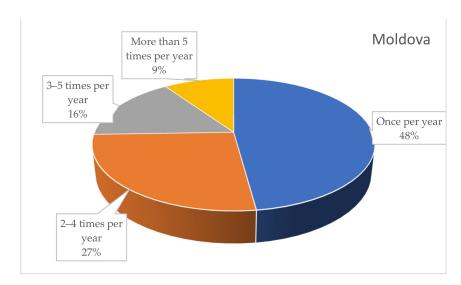


Figure 7. Frequencies travel for Romania.

Regarding the average stay, the answer's structure is presented in Figure 9 for Romania and Figure 10 for Moldova. Even the structure is different for Romania and Moldova, with 32% of Moldavian tourists staying 1 day, and only 23% of Romanian tourists and 10% of Romanian compared with only 4% of Moldavian staying more than 3 days for wine tourism, on average both the Romanian and Moldavian tourists stay 2 days (after own calculations based on weighted average).

Agriculture **2022**, 12, 1614 11 of 24



 $\textbf{Figure 8.} \ \textbf{Frequencies travel for Moldova}.$

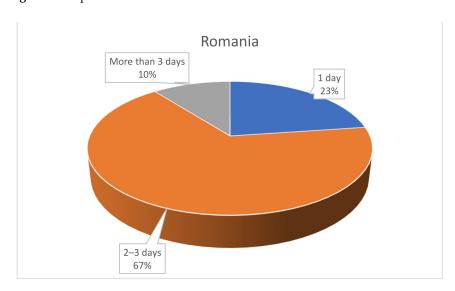


Figure 9. Average stay for Romanian tourists.

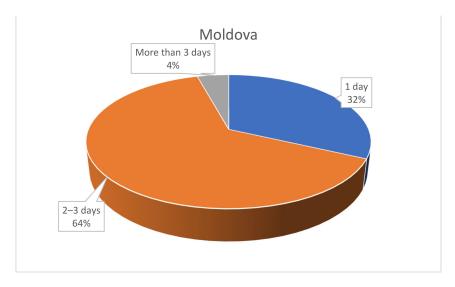


Figure 10. Average stay for Moldavian tourists.

Agriculture **2022**, 12, 1614 12 of 24

Regarding the motivation for wine tourism, the comparative structure of the answers is presented in Figure 11. There is clearly a difference between the motivations for wine tourism for the respondents from the two countries. The Romanian wine tourists travel for: pleasure (37%), knowledge (32%), and wine tasting (19%), the last motivation being for relaxation and rest (11%). The Moldavian wine tourists travel for relaxation and rest (42%) and knowledge (27%). For the rest of the motivations, the percentages are equal: 11% for wine tasting, 11% for other motivations, and 10% for pleasure. The motivations, with the exception of knowledge, are opposite for Romania and the Republic of Moldova; Romanian tourists travel for pleasure, and the Moldavians travel to relax and rest.

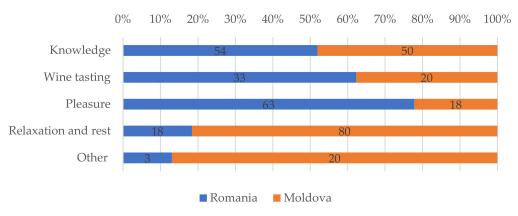


Figure 11. Motivation for wine tourism for Romania and Moldova.

The most visited Romanian wine cellars are Villa Vinea, Mureş (39%); Avincis, Drăgășani (23%); Clos de Colombes, Constanța (19%); Știrbey, Drăgășani (11%); Rottenburg, Ceptura Dealu Mare (9%); and others (3%). All of these wine cellars are from PGI and/or PDO vineyards with premium wine. The Villa Vinea wine cellar is in the Târnave region of Transylvania, with some of the best white grapes in Romania, producing quality crops and an excellent lot of Pinot Noirs and Fetească Neagră. The AVINCIS wines are an expression of the Drăgășani terroir. Clos de Colombes has a proper dedicated internet page for oenotourism with specific mention of the "clos experience", which combines food and wine tasting and the advantage of the Black Sea neighborhood. The Știrbei and Rottenburg wine cellars are in the Dealu Mare vineyard.

For Moldova, the most visited wine cellars are Cricova (46%), Mileştii Mici (27%), both from the Codru PGI region, Purcari (19%) from Ştefan—Vodă PGI wine producers—and others wine cellars from the rest of the Moldavian regions, such as Valul lui Traian and/or Divine (9%). It can be observed that the most visited wine cellars are from well-known wine brands, such as Cricova, Purcari, and Bostavan, with the following type of wine: Cabernet Sauvignon, Chardonnay, Merlot, Riesling de Rhein, and Sauvignon Blanc. The predominant varieties in Ştefan—Vodă PGI are Cabernet Sauvignon, Chardonnay, Merlot, Sauvignon Blanc, Pinot Gris, Rara Neagră, and Malbec.

Regarding the opinion referring to the type and/or place of promotion of a wine region, the distribution of the answers is presented in Figure 12. So, the Romanian tourists first suggest the websites of tourism agencies (37%), organizing dedicated events (33%), participation in international competitions (21%), and other (7%). The Moldavian tourists first suggest the organization of special events (49%), followed by the websites of tourism agencies (27%), participation in international competitions (15%), and other (10%). It is thus observed that, also for promotion, the opinions of Romanian and Moldavian tourists are quite the opposite regarding the first two suggestions.

Agriculture **2022**, 12, 1614 13 of 24

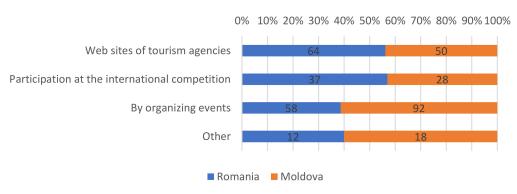


Figure 12. Tourists' suggestions for promotion of wine region in Romania and Moldova.

The elements appreciated by the Romanian tourists at a wine cellar are the possibility of an integrated service (46%), accommodation–food–entertainment (32%), rural region (12%), and wine quality (11%). For the Moldavian tourists, these elements are quite different and are as follows: accommodation–food–entertainment (48%), the possibility of an integrated service (30%), wine quality (12%), and interaction with local people (11%).

The preferred accommodation for wine tourism in Romania are rural guest houses (28%), apartments and rooms for rent (26%), hotels (23%), tourist villas (19%), and bungalows (4%). The Moldavian tourists prefer tourist villas (29%), apartments and rooms for rent (19%), no accommodation needed (16%), rural guest houses (15%), hotels (14%), and bungalows (7%).

3.3. Results for Quantitative Analysis Based on Questionnaire (The Vertical Analysis)

According to the results of the horizontal analysis presented in Section 3.2. there are differences between Romania and the Republic of Moldova. Therefore, we applied statistical tests to know if there are statistically significant differences between wine tourists from these countries. In Table 4, the results are presented according to the chi-square bivariate test with the statistical hypothesis indicated in the table. H_0 = There are no statistically significant differences between the Romanian and Moldavian tourists regarding all the aspects mention in the Table 4.

Table 4. Results for chi-square test.

Variables/Item	Value	df	Asymptotic Significance (2-Sided)							
H_0 = There are no statistically significant differences between Romanian and Moldavian tourists regarding:										
Overall motivation	31.294	4	0.000							
Motivation knowledge	0.433	1	0.511							
Motivation pleasure	16.572	1	0.000							
Motivation relaxation and rest	17.182	1	0.000							
Travel frequencies	4.346	3	0.226							
Length of stay	3.185	2	0.203							
Visited cell wine	59.030	4	0.000							
Perception of type and/or place of promotion of a wine region	4.289	3	0.232							
The elements appreciated by tourists at a wine cellar	22.394	4	0.000							
Preferred type of accommodation	16.867	5	0.005							
C										

Source: own calculations.

According to the results in Table 4, we can conclude that there are statistically significant differences between wine tourists from Romania and the Republic of Moldova for overall motivation for travel, and when we split this variable into specific motivations

Agriculture **2022**, 12, 1614 14 of 24

(according to the specific responses from the questionnaire) and separated dichotomous variables, we find that: (i) both the Romanian and Moldavian tourists travel for knowledge (p > 0.05); (ii) there are statistical differences between them referring to the pleasure and the results of chi-square test, confirming the horizontal analysis that Romanian tourists travel for pleasure (p < 0.05), and (iii) referring to the relaxation and rest and the results of chi-square test, confirming the horizontal analysis that Moldavian tourists are motivated by relaxation and rest (p < 0.05).

There are no statistically significant differences between the Romanian and Moldavian regarding the frequency of travel, length of stay, and the perception of the type and/or place of promotion of a wine region (p > 0.05).

There are statistically significant differences between Romanians and Moldavians regarding the visited cell wine, the elements appreciated by tourists at a wine cellar, and the preferred type of accommodation. All of these results confirm the results of the horizontal analysis that indicate the differences between the absolute and relative frequencies of the answers.

Due to the above-mentioned results, we applied statistical tests to analyze if inside each sample of wine tourists (Romanian/Moldavian), there are statistically significant differences according to the socio-demographic characteristics of the tourists from Table 2. The results are structured in Table 5.

	p	p-Value for Romanian Tourists				p-Value for Moldavian Tourists				
Variables/Items	Gender *	Age **	Education **	Income **	Occupation ***	Gender *	Age **	Education **	Income **	Occupation **
Overall motivation	0.000	0.000	0.000	0.000	0.000	0.100	0.000	0.000	0.000	0.000
Motivation knowledge	0.000	0.000	0.000	0.000	0.000	0.461	0.000	0.000	0.000	0.000
Motivation pleasure	0.000	0.000	0.000	0.000	0.000	0.000	0.000	0.000	0.000	0.000
Motivation relaxation and rest	0.009	0.000	0.000	0.000	0.063	0.000	0.000	0.000	0.000	0.000
Travel frequencies	0.000	0.000	0.000	0.000	0.000	0.000	0.000	0.000	0.000	0.000
Length of stay	0.009	0.000	0.000	0.000	0.060	0.000	0.000	0.000	0.000	0.000
Visited cell wine	0.000	0.000	0.000	0.000	0.000	0.000	0.000	0.000	0.000	0.000
Perception of type and/or place of promotion of a wine region	0.000	0.000	0.000	0.000	0.000	0.197	0.000	0.000	0.000	0.000
The elements appreciated by tourists at a wine cellar	0.000	0.000	0.000	0.000	0.000	0.000	0.000	0.000	0.000	0.003
Preferred type of accommodation	0.000	0.000	0.000	0.000	0.000	0.000	0.000	0.000	0.000	0.015

Table 5. Results for non-parametric tests for Romanian and Moldavian tourists.

(Notes: * Independent Samples Mann—Whitney U test, ** Kruskal–Wallis test, *** Median test). Source: own calculations.

According to the results from Table 5, there are statistical differences inside each sample as shown: (a) for Romania, only according to the occupational status for relaxations and rest as motivation for wine tourism and length of stay; (b) for the Republic of Moldova, only according to gender for the overall motivation for wine tourism, knowledge as motivation for travel, and the perception of type or place for promoting wine tourism in Moldova.

To better understand the motivation for travel for wine tourism in Romania and the Republic of Moldova, we applied the linear regression model with the Enter method and collinearity diagnosis for each sample. We conducted this twice, as shown in the following:

 Model 1 with overall motivation as a dependent variable and socio-demographics characteristics of tourists as independents variables; Agriculture **2022**, 12, 1614 15 of 24

 Model 2 with overall motivation as a dependent variable and specific variables for wine tourism as independent variables.

For both samples and models of tourists, the model summary (Table 6) indicates a good R square coefficient (>0.800) and a significant statistic model according to ANOVA results (p < 0.05) from Table 7.

Table 6. Model Summary.

Romania/Moldo	ova Model	R	R Square	Adjusted R Square	Std. Error of the Estimate
Model 1					
Romania Moldova	1 1	0.951 ^a 0.895 ^a	0.904 0.801	0.894 0.789	0.360 0.656
Model 2					
Romania Moldova	2 2	0.956 ^b 0.929 ^b	0.914 0.863	0.905 0.856	0.338 0.543

^a Predictors: (Constant): sex, age, occupation, education, net income/person/month; ^b Predictors: (Constant): accommodation, length of stay, travel frequency, type and/or place of promotion of a wine region, the elements appreciated by tourists at a wine cellar.

Table 7. ANOVA.

Romania/Mo	oldova N	⁄lodel	Sum of Squares	df	Mean Square	F	Sig.
		Regression	59.411	5	11.882	91.919	0.000
Romania	1	Residual	6.334	49	0.129		
		Total	65.745	54			
		Regression	152.149	5	30.430	70.747	0.000
Moldova	1	Residual	37.851	88	0.430		
		Total	190.000	93			
		Regression	60.516	5	12.103	106.193	0.000
Romania	2	Residual	5.699	50	0.114		
		Total	66.214	55			
		Regression	164.046	5	32.809	111.243	0.000
Moldova	2	Residual	25.954	88	0.295		
		Total	190.000	93			

Dependent Variable: overall motivation; Predictors: (Constant), accommodation, length of stay, travel frequency, type and/or place of promotion of a wine region, the elements appreciated by tourists at a wine cellar.

The regression coefficients are presented in Table 8 for the socio-demographic variables as independent variables from Model 1 and for the specific travel for wine tourism from Model 2. According to the results of the collinearity statistics, there are two variables for Romania for Model 1 with a value outside of a [1.00–10.00] interval for age and education. For Model 2, only one variable for the Republic of Moldova is collinear, the dependent variable, the appreciated elements of a visited wine cellar.

According to the values of the standardized coefficients Beta, the most important variables for the overall motivations of Romanian and Moldavian tourists in Model 1, are for Romania: education (0.500), occupational status (0.496), and for Moldova: age (0.726), gender (0.659), monthly income (0.498), and education (0.157);

For **Model 2**, for Romanian tourists, the key factors are linked to the type of promotion of a wine region (0.436), travel frequency (0.301), and the length of stay (0.242). For Moldavian ones, in first place remains the type of promotion of a wine region (0.436), followed by the accommodation (0.329), travel frequency (0.218), and the length of stay (0.151).

Agriculture **2022**, 12, 1614 16 of 24

		Unstandardized Model Coefficients			Standardized Coefficients	t	Sig.	Collinearity	Collinearity Statistics	
		-	В	Std. Error	Beta	=	0.009	Tolerance	VIF	
		(Constant)	-0.605	0.221		-2.732	0.009			
.e		Gender	-0.262	0.229	-0.118	-1.143	0.258	0.184	5.441	
ar.	4	Age	0.091	0.214	0.063	0.427	0.671	0.089	11.212	
Romania	1	Education	0.801	0.255	0.500	3.137	0.003	0.077	12.946	
		Monthly income/pers	0.131	0.120	0.100	1.094	0.279	0.233	4.286	
		Occupational status	0.654	0.093	0.496	7.063	0.000	0.399	2.503	
		(Constant)	-4.420	0.863		-5.120	0.000			
'n.		Gender	2.150	0.250	0.659	8.590	0.000	0.384	2.603	
Moldova	4	Age	1.115	0.077	0.726	14.445	0.000	0.895	1.117	
olo	1	Education	0.293	0.169	0.157	1.733	0.087	0.274	3.647	
\mathbf{z}		Monthly income/pers	0.693	0.156	0.498	4.437	0.000	0.180	5.566	
		Occupational status	-0.381	0.241	-0.155	-1.578	0.118	0.236	4.238	
		(Constant)	-0.329	0.173		-1.907	0.062			
.e		Travel frequencies	0.384	0.126	0.301	3.037	0.004	0.175	5.724	
an	_	Length of stay	0.462	0.165	0.242	2.804	0.007	0.232	4.315	
Romania	2	Promotion of a wine region	0.477	0.128	0.436	3.735	0.000	0.126	7.927	
		Appreciated elements	-0.043	0.138	-0.033	-0.313	0.756	0.152	6.569	
		Accommodation	0.059	0.087	0.080	0.681	0.499	0.125	8.032	
		(Constant)	1.280	0.589		2.174	0.032			
va		Travel frequencies	-0.309	0.098	-0.218	-3.143	0.002	0.323	3.093	
qo	2	Length of stay	0.403	0.137	0.151	2.933	0.004	0.582	1.718	
Moldova	-	Promotion of a wine region	0.736	0.125	0.509	5.906	0.000	0.209	4.779	
		Appreciated elements	0.315	0.203	0.203	1.554	0.124	0.091	10.998	
		Accommodation	-0.297	0.073	-0.329	-4.057	0.000	0.236	4.244	

Table 8. Regression coefficients ^a for Model 1 and Model 2.

Therefore, for **Model 1**, the regression coefficients for Romania and the Republic of Moldova are ((Equations (1) and (2)), with bold text showing statistically significant variables (p < 0.1) for the regression models:

Overall motivation (RO, M1) =
$$-0.605 - 0.262$$
 Gender + 0.091 Age + 0.801 Education + 0.131 Monthly income + 0.654 Occupational status (1)

Overall motivation (MD, M1) =
$$-4.6420 + 2.150$$
 Gender + 1.115 Age + 0.293 Education + 0.693 Monthly income – 0.381 Occupational status (2)

So, increasing education by one unit (from vocational school to university), the motivation moves from knowledge to relaxation and rest for Romanian tourists, with 0.801. Additionally, increasing the occupational status by 1 unit leads to an increase in motivation, with 0.654 in the same direction, respectively, from knowledge to pleasure and/or relaxation and rest. For the profile of Romanian wine tourists, education and occupational status are the most important characteristics of their profile.

For the Moldavian tourists, the profile of wine tourists is more detailed, and more specifically: increasing with 1 unit of gender (practically from female to male according to the SPSS software codification of variables), the overall motivation increases by 2.150. When increasing age by 1 unit, the overall motivation increases by 1.115, practically from knowledge to relaxation and rest. It is evident that, for Moldavian tourists, there are the most important variables for the profile of wine tourists, but it is completed with an educational level.

For **Model 2**, the regression coefficients for Romania and the Republic of Moldova are ((Equations (3) and (4) with bold text for statistically significant variables (p < 0.1) for regression models):

(3)

^a Dependent Variable: overall motivation.

Agriculture **2022**, 12, 1614 17 of 24

Overall motivation (MD, M2) = 1.280 - 0.309 Travel frequencies + 0.403 Length of stay + 0.736 Promotion of wine region + 0.315 Appreciated elements - 0.297 Accommodation (4)

For Romanian tourists, the results from Model 2 indicate that by increasing travel frequencies by one unit, the overall motivation increases by 0.384; by increasing the length of stays by one unit, the overall motivation increases by 0.462, and increasing the type of promotion by one unit for the wine region, the overall motivation increases by 0.477.

For Moldavian tourists, the results from Model 2 indicate that by increasing travel frequencies by one unit, the overall motivation increases by 0.309; increasing the length of stays by one unit, the overall motivation increases by 0.403; increasing the type of promotion suggested by one unit for wine region the overall motivation increase by 0.736, and increasing the type of preferred accommodation by one unit, the overall motivation increases by 0.297.

4. Discussion

Our results could be considered a representative one, taking into consideration the education of the respondents, 34% from Romania and 54% from Moldova are tourists that have university degrees, which confirms the results from the Tendencies Enotur report [82]. Additionally, the distribution of respondents according to their age is close to the sample of the cited report, with an increasing interest of young tourists in wine tourism in Romania and the Republic of Moldova.

The present results validate the international one regarding the preferred type of accommodation for wine tourists [82], respectively, villas, bungalows, and apartments. The resulting distribution of accommodation is relatively equal to all types of accommodation and close to the specific accommodation of rural areas which have been in high demand by tourists during the pandemic [6,18,83,84] and practically emphasizes that wine tourism sustains the rural development and is a very good strategic tool for sustainable management. Both countries have the potential for rural tourism and could use wine tourism as an instrument to promote an integrative tourism service and product. Therefore, tourism development in general, and wine tourism, in particular, has received increasing recognition as a tool for encouraging regional and national economies [85].

Regarding the length of stay for wine tourism, our results confirm the results from Tendencies Enotur [82] report, an important percent of Romanian and Moldavian tourists stay only 2 or 3 days for wine tourism (67% for Romania and 64% for Moldava). Only 32% of Moldavians and 23% of Romanians prefer trips without spending the night in a wine region. These results are in line with the allocated budget for wine tourism, Romanian but especially the Moldavian tourists being practically from medium to low-income countries dedicated to leisure and relaxing activities.

The motivations for wine tourism of Romanian and Moldavian tourists are quite different. Romanian tourists visit wine regions for pleasure (similar to French visitors according to Atout France [86]) and Moldavian tourists for relaxation and rest predominantly, but both Romanian and Moldavian tourists for knowledge [19,87]. They mention wine tasting [88] as one of the main motivations to visit wine regions, and learning about wine is one of the specific motivations from Bruwer [89] to visit the wine route. These results confirm the research conducted by Tendencies Enotur [82] that indicates that the Italian, Spanish, French, and American tourists have, as the main motivations for wine tourism, visiting the winery (and therefore the knowledge), the quality of the region, discovering the region, and wine tasting. The present research emphasizes and confirms the significant differences in the wine tourism motivations and values remarked by the Tendencies Enotur report [82]: Italy and France have a more global outlook on wine tourism as part of the countryside, and Spain and the USA appreciate the tangible and concrete relationship with the wine more [82]. Motivations are key to modeling the event to satisfy visitors [22], and they must be identified first before designing a destination management strategy.

We can conclude that, according to Hall and Macionis [11], for the segmentation of wine tourists, Romanian tourists are "wine lovers", the main motivation being pleasure,

Agriculture **2022**, 12, 1614 18 of 24

and the Moldavian tourists are "wine interested" [1], according to their main motivation for relaxation and rest [20] near to knowledge and wine tasting.

Based on the present results of the qualitative and quantitative analyses and starting with the new domestic wine tourism from two East European countries, both countries being producers and exporters from the "Old World" of wine, we suggest some recommendations for the development of wine tourism. Our first recommendation is to increase the demand for wine tourism worldwide [90] by using wine tourism as an instrument for direct sales [91]. Additionally, it is important for vineyard and tourism agencies to reorient wine tourism from the "service economy" to the "experience economy" [6,22,24,25,92–94] together with highlighting tourist attractions and animating and offering authentic national specificities In wine tourism, due to the links to cultural and local aspects of the vineyards region, especially in rural areas, it is important to diversify the tourist products and offer themed tourist products in the field of wine tourism. Increasing the role of innovation and information technology, a decisive factor in the competitiveness of the tourism industry could be conducive to increasing worldwide competition and configure Europe as the main tourist destination, with new emerging destinations, such as those in Romania and Moldova. Before the COVID-19 pandemic, but especially after the end of this period, increasing competition in the quality of tourist services and the use of the Q symbol/label was observed [6,82], and strategies could be used to promote wine tourism in studied countries. More, the internet, and especially the network [85], could be a helpful solution for wine producers and tourism agencies that promote wine tourism. For the promotion of wine tourism, we recommend the approach used by Correira and Brito [95] for wine tourism as a territorial experience to emphasize the intangible components (tradition, authenticity, environment, culture, and interactions with locals) together with tangible components (wine producers, cellars, restaurants, landscapes, and touristic actors).

Considering gastronomy as the basic element of wine tourism, such as in Spain, where gastronomic routes have been created that include wine routes [6,69,95–97], these gastronomic routes can be created based on the influence of multiculturalism in Romania and Moldova (Hungarian, Turkish, Russian, Serbian, Austrian, German, etc.). By using the common effort to promote the cultural and local heritage of Romania and Moldova through the cultural–touristic route "Voievod Ștefan cel Mare și Sfânt" (Voivode Stephen the Great and Saint), these countries must develop a national strategy for wine tourism similar to Australia, which was a pioneer in this direction [1]. Building a strategy by inserting wine tourism into part of the wine value chain between producers and consumers (B2C) or/and producers and traders (B2B) based on the model of Anastasiadis & Alebaki [13], Romania and Moldova must promote and integrate the PDO and PGI products in tourism offers because of tradition and the specialization of high-quality products [6].

Wine is one of those goods that builds its brand on its geographical origin [98]. Therefore, another recommendation for Romania and the Republic of Moldova, based on the present research results, is to develop and intensively promote the initiative of the cultural-touristic route "Voievod Ștefan cel Mare și Sfânt" (Voivode Stephen the Great and Saint) [99] as a common effort to promote the common historical elements of these countries. This route includes 24 touristic objectives from Romania and 30 from the Republic of Moldova.

Wine tourism offers a lot of opportunities for local development [76], especially for regions with vineyards, UNESCO heritage, multiculturalism, and landscapes [4], being a sustainable tool for tourism. A good strategy for promoting wine tourism is combining it with culinary tourism [20] by slow food [56], the combination of food and drink being the base of tourism packages. Today, in the tourism industry, the knowledge of sensory dimensions of a tourist's experience is relevant for the improvement of tourism destinations [22]. The present research results allowed, based on the new tourist patterns, the development of strategies and policies for destination management in Romania and Moldova related to promotional activities and destination branding development. Understanding the relationship between the experience dimensions of satisfaction–destination loyalty could help to better develop wine destinations [100].

Agriculture **2022**, 12, 1614 19 of 24

Wine tourism is complex due to (1) the nature of the visited vineyards, (2) the culture of the visited UNESCO and/or historical and cultural heritage of the regions, and (3) local/regional gastronomy. Both the wine and tourism industries rely on regional branding for market leverage and promotion [85], which are compatible with predominantly rural areas looking for sustainable development [95]. Based on the present results, and according to Boatto et al. [101], both the Romanian and Moldavian wine markets (and wine tourism, too) are between the second and third stage of the life circle, winery recognition, and regional prominence [101], with an important emphasis on the rural component of them.

5. Conclusions

Based on the present research results, we can conclude that the main tools to promote wine tourism in Romania and Moldova:

- Applying a new communication model based on social networks [102] despite traditional communication methods [82,103];
- E-marketing [104] and events [86], E-WOM [6];
- Using virtual reality experience for a memorable, emotional, and immersive experience [105].

Both Romania and Moldova could follow the example of Australia, a New World wine producer that recommends increasing efforts to overcome the cottage industry mentality of wine tourism and creating an overall tourist experience [25,94] rather than a cellar door experience [22] and developing infrastructure that is suitable for luxury offerings [35]. In a single word, the 4E strategy: entertainment, education, esthetics, and escapist. For Romania and Moldova, wine tourism can become a reference in sustainable rural tourism due to its focus on economic, environmental, and social sustainability [4,6,53,83]. The top ten countries in the tourism industry, for example, Spain, act according to the recent changes in travel due to the COVID-19 pandemic and create new destinations, generating complementary routes for tourists [6]. Therefore, Romania and Moldova must act in the same direction because the tourism sector is changing its profile [6].

Determining factors in the relationship of wine tourism are the diversity and possibility of an integrated service based on the following elements: wine tasting, the environment, cultural activities, recreation, and food [6]. Taking France as an example [86], Romania and Moldova could integrate services, such as scenic wine routes with UNESCO world heritage sites, walking and biking, trade exhibitions, and consumer fairs. Therefore, wine tourism offers economic and social benefits thanks to sensorial experiences [92–94]. Due to the fact that over-tourism is a real problem in large urban centers, wine tourism can become a powerful alternative, providing a new perspective and enlarging and diversifying the touristic offerings in large destinations [14].

Both Romania and Moldova must promote the uniqueness of certain areas and unify marketing synergies [6]. More, wine tourism in rural areas that provide a wide range of complementary activities throughout the year means that it is possible to reduce the seasonality and create more stable jobs [6]. Tourists seeking nature during the pandemic can help mitigate the socioeconomic gap in rural areas and provide endogenous development [6].

As is known and applied in many aspects of the world industry, wine tourism strictly requires the existence of a body that effectively unites the main government departments, especially those with attributions in the field of finance, land use, environmental protection, transport, and tourism, in the joint effort to develop the sector [106]. Additionally, continuing from the above-mentioned recommendations for Romania and Moldova, an integrated approach [13] must be applied to wine tourism in these countries; wine tourism is a sub-system of the tourism sector with both tangible and intangible components, and it is a complex resource (human, industrial, environmental, and institutional). Wine tourism is located at the intersection of agribusiness-oriented wine production and hedonic service/experience-oriented tourism activities [100].

Agriculture **2022**, 12, 1614 20 of 24

The limits of this research refer to (1) the survey's methodology due to the COVID-19 pandemic, (2) the geographic area of research performed, (3) the cultural similarities of the Romanian and Moldavian tourists, and (4) the good commercial changes for wine between Romania and the Republic of Moldova and the influence of already tested wine brands.

For future research in the wine tourism field, the authors intend to extend this comparison and include other European countries to analyze the efficiency of the different communication systems used by the old and new world wine destinations and to include samples of other nationalities who visited Romania and Moldova.

Author Contributions: Conceptualization, F.D.O. and M.R.G.; methodology M.R.G.; software, M.R.G.; validation, F.D.O. and M.R.G.; formal analysis, F.D.O. and M.R.G.; investigation, F.D.O. and M.R.G.; resources, F.D.O. and M.R.G.; data curation, M.R.G.; writing—original draft preparation, F.D.O. and M.R.G.; writing—review and editing, F.D.O. and M.R.G.; visualization, F.D.O. and M.R.G.; supervision, F.D.O. and M.R.G. All authors have read and agreed to the published version of the manuscript.

Funding: This research received no external funding.

Informed Consent Statement: Informed consent was obtained from all subjects involved in the study.

Conflicts of Interest: The authors declare no conflict of interest.

References

1. Olaru, O. Wine tourism—An opportunity for the development of wine industry. *An. Ser. Știinte Econ. Timiș.* **2012**, *18*, 158–165. Available online: http://fse.tibiscus.ro/anale/Lucrari2012_2/AnaleFSE_2012_2_024.pdf (accessed on 15 June 2022).

- 2. Kubal, M.; Piaziak, B. Wine tourism on rural areas—Polish conditions after the transformation. *J. Settl. Spat. Plan.* **2010**, 1, 135–144.
- 3. Hojman, D.E.; Hunter-Jones, P. Wine tourism: Chilean wine regions and routes. J. Bus. Res. 2012, 65, 13–21. [CrossRef]
- 4. Conțiu, L.C.; Gabor, M.R.; Kardos, M.; Oltean, F.D.; Ștefănescu, D.; Varga, I.E. *Turismul—Componentă a Dezvoltării Județului Mureș* (*Tourism—Component of Developing Mures County*); Petru Mayor University Press: Târgu Mures, Romania, 2016; Volume 2.
- 5. Bibicioiu, S.; Creţu, R.C. Enotourism: A niche tendency within the tourism market. Scientific papers series management. *Econ. Eng. Agric. Rural. Dev.* **2013**, *13*, 31–40.
- 6. Cava Jimenez, J.A.; de la Torre, M.G.M.V.; Millán, M.G.D. Enotourism in Southern Spain: The Montilla-Moriles PDO. *Int. J. Environ. Res. Public Health* **2022**, *19*, 3393. [CrossRef] [PubMed]
- 7. European Charter on Oenotourism. 2006. Available online: http://www.recevin.net/userfiles/file/VINTUR/Charte_EN.pdf (accessed on 21 February 2021).
- 8. Getz, D.; Carlsen, J.; Anderson, D. Critical Success Factors for Wine Tourism. Int. J. Wine Mark. 1999, 11, 20–43. [CrossRef]
- 9. Hall, C.M.; Sharples, L.; Cambourne, B.; Macionis, N. Wine Tourism around the World; Butterworth-Heinemann: Oxford, UK, 2000.
- 10. Hall, C.M.; Sharples, L.; Cambourne, B.; Macionis, N. Wine Tourism around the World: Development, Management and Markets; Routledge: London, UK, 2002.
- 11. Hall, C.M.; Macionis, N. Wine Tourism in Australia and New Zealand. In *Tourism and Recreation in Rural Areas*; Butler, R.W., Hall, C.M., Jenkins, J.M., Eds.; John Wiley& Sons: Chichester, UK, 1998; pp. 197–221.
- 12. Charters, S.; Ali-Knight, J. Who is the wine tourist? Tour. Manag. 2002, 23, 311–319. [CrossRef]
- 13. Anastasiadis, F.; Alebaki, M. Mapping the Greek wine supply chain: A proposed research framework. *Foods* **2021**, *10*, 2859. [CrossRef]
- 14. de la Barrera, E.A. Exploring Circular Economy as Innovative Approach through a Wine Tourism Itinerary. Master's Thesis, University of Porto, Porto, Portugal, 2019. Available online: https://sigarra.up.pt/ (accessed on 7 July 2022).
- 15. Santos, V.; Ramos, P.; Sousa, B.; Valeri, M. Towards a framework for the global wine tourism system. *J. Organ. Change Manag.* **2022**, *35*, 348–360. [CrossRef]
- 16. Vicente, G.V.; Barroso, V.M.; Jimenez, F.J.B. Sustainable Tourism, Economic Growth and Employment-The Case of the Wine Routes of Spain. *Sustainability* **2021**, *13*, 7164. [CrossRef]
- 17. Sun, Y.Y.; Drakeman, D. The double-edged sword of wine tourism: The economic and environmental impacts of wine tourism in Australia. *J. Sustain. Tour.* **2022**, *30*, 932–949. [CrossRef]
- 18. Bruwer, J. South African wine routes: Some perspectives on the wine tourism industry's structural dimensions and wine tourism product. *Tour. Manag.* **2003**, *24*, 423–435. [CrossRef]
- 19. Santos, V.R.; Ramos, P.; Sousa, B.B. Is Wine Tourism a Niche Tourism? Antecedents and Consequences of Wine as a Niche Tourism, a Conceptual Model. Inter-national Conference on Tourism, Technology and Systems (ICOTTS). In *Advances in Tourism, Technology and Systems*; Springer: Singapore, 2021; Volume 1, pp. 353–362.

Agriculture **2022**, 12, 1614 21 of 24

20. Pastor, E.L.V. *El Turismo del vino—Otra Experiencia de Ocio*; Universidad de Deusto Bilbao: Bilbao, Spain, 2006; Available online: http://www.deusto-publicaciones.es/ud/openaccess/ocio/pdfs_ocio/ocio30.pdf (accessed on 11 April 2021).

- 21. Hall, C.M.; Weiler, B. Introduction. What's special about special interest tourism? In *Special Interest Tourism*; Weiler, B., Hall, M., Eds.; Belhaven Press: London, UK, 1992; pp. 1–14.
- 22. Castillo-Canalejo, A.M.; Sánchez-Cañizares, S.M.; Santos-Roldán, L.; Muñoz-Fernández, G.A. Food Markets: A Motivation-Based Segmentation of Tourists. *Int. J. Environ. Res. Public Health* **2020**, *17*, 2312. [CrossRef] [PubMed]
- 23. Gomez, M.; Pratt, M.A.; Molina, A. Wine tourism research: A systematic review of 20 vintages from 1995 to 2014. *Curr. Issues Tour.* **2019**, 22, 2211–2249. [CrossRef]
- 24. Santos, V.R.; Ramos, P.; Almeida, N.; Santos-Pavon, E. Wine and wine tourism experience: A theoretical and conceptual review. *Worldw. Hosp. Tour. Themes* **2019**, *11*, 718–730. [CrossRef]
- 25. Gu, Q.S.; Qiu, H.Q.; King, B.E.M.; Huang, S.S. Understanding the wine tourism experience: The roles of facilitators, constraints, and involvement. *J. Vacat. Mark.* 2020, 26, 211–229. [CrossRef]
- Manzin, A.; Dusevic, R. Wine tourism: An opportunity to increase a tourist offer in Istrian county. In Proceedings of the 24th Biennial International Congress on Tourism and Hospitality Industry (THI), Tourism & Hospitality Industry 2018: Trends and Challenges, Opatija, Croatia, 26–27 April 2018; pp. 214–229.
- 27. Kotur, A.S. Exploring the wellness dimensions of wine tourism experiences: A netnographic approach. *Int. J. Wine Bus. Res.* **2022**. Available online: https://doi.org/10.1108/IJWBR-07-2021-0040. [CrossRef]
- 28. Wines of Balkans. Available online: http://www.winesofbalkans.com/wine-tourism.html (accessed on 20 March 2022).
- 29. Hernandez, R.A. Turismo y Vino en el Mundo-el Caso de Bodegas Enrique Mendoza. Master's Thesis, Universidad de Alicante, Instituto Universitario de Investigaciones Turísticas, Alicante, Spain, 2010; p. 19. Available online: http://hdl.handle.net/10045/15168 (accessed on 12 June 2022).
- 30. Wine Tourism South Africa. Marketing The Atmospherics of Wine Tourism. Available online: http://winetourismsouthafrica.co. za/2014/02/13/marketing-the-atmospherics-of-wine-tourism/ (accessed on 2 October 2018).
- 31. Hanykova, J.; Schneider, J.; Lampartova, I. Wine tourism in Chile and Czech Republic. In Proceedings of the International Scientific Conference on Region in the Development of Society, Addis Ababa, Ethiopia, 3–6 December 2014; pp. 261–272.
- 32. Great Wine Capitals. Best of Wine Tourism Winners. Available online: http://greatwinecapitals.com/best-of/landing (accessed on 20 March 2022).
- 33. Wikitravel. Enotourism. Available online: http://wikitravel.org/en/Enotourism (accessed on 20 March 2022).
- 34. Wine Tourism Spain. Luxury Private Wine Tours in Spain. Available online: http://winetourismspain.com/luxury-private-wine-tours (accessed on 20 March 2022).
- 35. Government of South Australia, Department of Primary Industries and Regions. Functional and Luxury Foods Research Project. Available online: www.pir.sa.gov.au/functionalandluxuryfoods (accessed on 7 July 2022).
- 36. OIV 2020 Report—International Organization of Vine and Wine. Available online: https://www.oiv.int/ (accessed on 1 March 2021).
- 37. The Burgundy Wine Tourism. Available online: http://www.burgundy-wines-tourism.fr/ (accessed on 2 October 2018).
- 38. Paulangelo, N. 12 Best Practices in Global Wine Tourism. 2015. Available online: https://nicopaulangelo.wordpress.com/2015/0 1/08/12-best-practices-in-global-wine-tourism/ (accessed on 20 March 2022).
- 39. Jose, M.L.G.S. Wine Tourism and Sustainable Environments. Arbor-Ciencia Pensamiento y Cultura. *Crisis Incert. Vulnerabilidades Soc.* **2017**, 193, 784.
- 40. European Enotourism. VINTUR—El Espacio Europeo del Enoturismo; European Enotourism Handbook. 2005. Available online: https://www.culturaydeporte.gob.es/dam/jcr:18c703e4-32f5-42f5-90c0-8b4eea8c5c53/enoturismo-ruta-del-vino-europea.pdf (accessed on 15 June 2019).
- 41. UNWTO—World Tourism Organization. Georgia Declaration on Wine Tourism—Fostering Sustainable Tourism Development through Intangible Cultural Heritage. 2016. Available online: https://www.e-unwto.org/doi/abs/10.18111/unwtodeclarations. 2016.25.02 (accessed on 1 March 2021).
- 42. UNWTO—World Tourism Organization. 3rd UNWTO Global Conference on Wine Tourism: Wine Tourism as a Tool for Rural Development—Conclusions. 2018. Available online: https://www.unwto.org/europe/event/3rd-unwto-global-conference-wine-tourism (accessed on 1 March 2021).
- 43. Getz, D.; Brown, G. Critical success factors for wine tourism regions: A demand analysis. *Tour. Manag.* **2006**, 27, 146–158. [CrossRef]
- 44. Poitras, L.; Getz, D. Sustainable Wine Tourism: The Host Community perspective. J. Sustain. Tour. 2006, 14, 425–448. [CrossRef]
- 45. Alexis Project Association Filiași. Development Strategy of Boutique Tourism Ed. Karpat, Bucharest. 2018. Available online: https://www.thepathoftheclay.eu/images/pdf/STRATEGY-FOR-DEVELOPMENT-OF-BOUTIQUE-TOURISM--RO.pdf (accessed on 11 July 2022).
- 46. BASF (2021) Winelist 2021/2022. Available online: https://www.basf.com/global/en/who-we-are/organization/locations/europe/german-sites/ludwigshafen/neighbor-basf/gastronomy/wine-cellar.html (accessed on 1 July 2022).
- 47. Szolnoki, G.; Bail, S.; Tefel, M.; Feher, A.; Veith, C. A Cross-Cultural Comparison of New Implemented Sustainable Wine Tourism Strategies during the COVID-19 Crisis. *Sustainability* **2022**, *14*, 4688. [CrossRef]
- 48. Coros, M.M.; Pop, A.M.; Popa, A.I. Vineyards and Wineries in Alba County, Romania towards Sustainable Business Development. *Sustainability* **2019**, *11*, 4036. [CrossRef]

Agriculture **2022**, 12, 1614 22 of 24

49. Iatisin, T.; Colesnicova, T. Analysis of obstacles on wine tourism development in the republic of Moldova. *Sci. Pap.-Ser. Manag. Econ. Eng. Agric. Rural. Dev.* **2017**, *17*, 173–176.

- 50. Iatisin, T.; Colesnicova, T.; Ciobanu, M. International experience in the field of supporting the wine tourism. *Sci. Pap.-Ser. Manag. Econ. Eng. Agric. Rural. Dev.* **2018**, *18*, 233–240.
- 51. Svetlana, G. Wine tourism as component of service of the wineries product policy in the republic of Moldova: Marketing analysis of the situation and opportunities. In Proceedings of the 8th International Scientific Conference on Finance and Performance of Firms in Science, Education and Practice, Zlín, Czech Republic, 26–27 April 2017; pp. 201–215.
- 52. Tănase, M.O.; Dina, R.; Isac, F.L.; Rusu, S.; Nistoreanu, P.; Mirea, C.N. Romanian Wine Tourism—A Paved Road or a Footpath in Rural Tourism? *Sustainability* **2022**, *14*, 4026. [CrossRef]
- 53. Lupu, M.; Cismaru, L.; Padureanu, V.; Canja, C.; Mazarel, A. Developing the organic Romanian wine tourism industry through a mobile application for scoring wine products. In Proceedings of the 3rd International Multidisciplinary Scientific Conference on Social Sciences and Arts, SGEM 2016, Albena Resort, Bulgaria, 22–31 August 2016; Volume IV, pp. 253–260.
- 54. Canja, C.M.; Mazarel, A.; Cismaru, M.; Lupu, M.I. Padureanu, V Romania and its oenotouristic potential. In Proceedings of the 3rd International Multidisciplinary Scientific Conference on Social Sciences and Arts, SGEM 2016, Albena Resort, Bulgaria, 22–31 August 2016; Volume IV, pp. 565–572.
- 55. Coros, M.M.; Popa, A.I. Study regarding the potential of wine businesses and tourism to contribute to sustainable development in Alba county. *J. Environ. Prot. Ecol.* **2018**, *19*, 727–737.
- 56. Muntean, M.C.; Nistor, C.; Nistor, R.; Sarpe, R.D. Oeno-gourmet tourism—A new way of Romanian tourism boost. In Proceedings of the 3rd WSEAS International Conference on Cultural Heritage and Tourism (CUHT 10), Corfu Island, Greece, 22–25 July 2010; pp. 241–246.
- 57. Mann, S.; Stefan, P. Wine Farms between Specialisation and Diversification—Empirical Insights from Switzerland and Romania. *Ger. J. Agric. Econ.* **2018**, *67*, 176–184.
- 58. Stoian, R.; Ladaru, G.R. A recent (after 2009) global panoramic view over the wine market. In Proceedings of the 24th International-Business-Information-Management-Association Conference, Milan, Italy, 6–7 November 2014; Volume I-IV, pp. 1896–1905.
- 59. Biroul Național De Statistică al Republicii Moldova Home Page. Available online: www.statistica.gov.md (accessed on 7 June 2022).
- 60. Institutul Național de Statistică—România Home Page. Available online: www.insse.ro (accessed on 8 June 2022).
- 61. OIV 2019 Report—International Organisation of Vine and Wine. Available online: https://www.oiv.int/ (accessed on 1 March 2021).
- 62. Premium Wines of Romania Home Page. Available online: https://premiumwinesofromania.com/map/ (accessed on 15 March 2021).
- 63. Wine of Moldova Home Page. Available online: https://wineofmoldova.com/en/ (accessed on 1 March 2021).
- 64. Crame Romania Home Page. Available online: www.crameromania.ro (accessed on 1 March 2021).
- 65. Crame Romania. Romania—Wine Map—Wines of Romania. Available online: https://www.crameromania.ro/en/regions (accessed on 15 March 2021).
- 66. Revino Gourmet Home Page. Available online: www.revino.ro (accessed on 1 March 2021).
- 67. WineBook—Application on Google Play. Available online: https://play.google.com/store/apps/details?id=com.avanquest. winebook&hl=ro&gl=US (accessed on 1 March 2021).
- 68. Alonso, A.D.; Kok, S.K. Identifying key wine product and wine tourism attributes in an ultra-peripheral wine region: Implications for wine consumers and wine tourism. *Tour. Recreat. Res.* **2020**, *45*, 469–484. [CrossRef]
- 69. Stavrinoudis, T.A.; Tsartas, P.; Chatzidakis, G. Study of the major supply factors and business choices affecting the growth rate of wine tourism in Greece. *Curr. Issues Tour.* **2012**, *15*, 627–647. [CrossRef]
- 70. Bernier, E.T.; Valduga, V.; Gabaldo, V.O.; Gandara, J.M.G. Wine tourism in greater Curitiba: The realities and challenges faced by a new wine region. *Pasos-Rev. Tur. Patrim. Cult.* **2020**, *18*, 39–56.
- 71. Vukojevic, D.; Tomic, N.; Marcovic, N.; Masic, B.; Banjanin, T.; Bodiroga, R.; Dordevic, T.; Marjanovic, M. Exploring Wineries and Wine Tourism Potential in the Republic of Srpska, an Emerging Wine Region of Bosnia and Herzegovina. *Sustainability* **2022**, 14, 2485. [CrossRef]
- 72. Varese, E.; Buffagni, S.; Tibiletti, L. Industrial tourism and Piedmontese (Italy) wineries: A statistical study. In Proceedings of the International Multidisciplinary Scientific Conferences on Social Sciences and Arts (SGEM 2014), Albena, Bulgaria, 2–7 September 2014; Volume III, pp. 277–284.
- 73. Varese, E.; Buffagni, S.; Tibiletti, L. Industrial tourism related to wine: Comparative analysis between wineries located along three wine routes of piedmont (Italy). In Proceedings of the 2nd International Multidisciplinary Scientific Conference on Social Sciences and Arts (SGEM 2015), Varna, Bulgaria, 26 August–1 September 2015; Volume III, pp. 425–432.
- 74. Trisic, I.; Stetic, S.; Privitera, D.; Nedelcu, A. Wine Routes in Vojvodina Province, Northern Serbia: A Tool for Sustainable Tourism Development. *Sustainability* **2020**, *12*, 82.
- 75. Persurie, A.S.F.; Damijanie, A.T.; Sergo, Z. The wine tourism teIroir: Experiences from Istria. In Proceedings of the 5th International Scientific Conference on Tourism in Southern and Eastern Europe (ToSEE 2019), Opatija, Croatia, 16–18 May 2019; pp. 319–333.
- 76. Febianti, F.; Arcana, K.T.P. Development of Wine Tourism and It's Impact for Local Community in North Bali. In Proceedings of the 1st International Conference on Tourism Gastronomy and Tourist Destination (ICTGTD), South Jakarta, Indonesia, 14–15 November 2016; Volume 28, pp. 57–60.
- 77. Brochado, A.; Stoleriu, O.; Lupu, C. Wine tourism a multisensory experience. Curr. Issues Tour. 2019, 24, 597–615. [CrossRef]
- 78. VOSviewer Home Page. Available online: https://www.vosviewer.com/ (accessed on 1 March 2021).

Agriculture **2022**, 12, 1614 23 of 24

79. van Eck, N.J.; Waltman, L. Software survey: VOSviwer, a computer program for bibliometric mapping. *Scientometrics* **2010**, *84*, 523–538. [CrossRef] [PubMed]

- 80. van Eck, N.J.; Waltman, L. Vizualizing bibliometric networks. In *Measuring Scholarly Impact: Methods and Practice*; Ding, Y., Rousseau, R., Wolfram, D., Eds.; Springer: Berlin/Heidelberg, Germany, 2014; pp. 285–320. [CrossRef]
- 81. van Eck, N.J.; Waltman, L.V.O. Sviewer Manual. In *Manuela for VOSviewer Version 1.6.18*; Universiteit Leiden: Leiden, The Netherlands, 2022.
- 82. Tendencies Enotur. Newsletter May—December 2012, Issues 3 and 4. 2012. Available online: http://www.pct-turisme.cat/intranet/sites/default/files/Tendencies_ENOTUR_3_4_eng_web.pdf (accessed on 1 March 2021).
- 83. Meler, M. Wine tourism as a centripetal force in the development of rural tourism. In Proceedings of the 3rd International Scientific Conference "Tourism in Southern and Eastern Europe, Opatija, Croatia, 13–16 May 2015; pp. 197–209.
- 84. Alonso, A.D.; Liu, Y. Old wine region, new concept and sustainable development: Winery entrepreneurs' perceived benefits from wine tourism on Spain's Canary Islands. *J. Sustain. Tour.* **2012**, *20*, 991–1009. [CrossRef]
- 85. Hall, C.M.; Johnson, G.; Mitchell, R. Wine tourism and regional development. In *Wine Tourism around the World*; Routledge: London, UK, 2009; pp. 196–225.
- 86. Atout France. Wine and Tourism in France—Workshop. 2010. Available online: https://franceuncovered.com/ (accessed on 1 March 2021).
- 87. Tommasetti, A.; Festa, G. An Analysis of Wine Tourism in Italy from a Strategic Service-Based Perspective. *Serv. Sci.* **2014**, *6*, 122–135. [CrossRef]
- 88. Petroman, C.; Mirea, A.; Lozici, A.; Constantin, E.C.; Marin, D.; Merce, I. The Rural Educational Tourism at the Farm. In Proceedings of the 3rd Global Conference on Business, Economics, Management and Tourism (BEMTUR), Rome, Italy, 26–28 November 2015; Volume 39, pp. 88–93.
- 89. Mitchell, R.; Charters, S.; Albrecht, J.N. Cultural systems and the wine tourism product. *Annals Tour Res* **2012**, *39*, 311–335. [CrossRef]
- 90. Jones, M.F.; Singh, N.; Hsiung, Y. Determining the Critical Success Factors of the Wine Tourism Region of Napa from a Supply Perspective. *Int. J. Tour. Res.* **2015**, *17*, 261–271. [CrossRef]
- 91. Rudiger, J.; Hanf, J.H. Wine tourism as an instrument of direct sales in the wine sector. Ber. Uber Landwirtsch. 2017, 95, 53.
- 92. Wei, M.; Yang, J. A research on the wine tourism experience based on experience economy. In Proceedings of the 2007 International Conference on Management Science And Engineering Management, Harbin, China, 20–22 August 2007; pp. 309–313.
- 93. Novo, G.; Osorio, M.; Sotomayor, S. Wine tourism in Mexico: An initial exploration. *Anatolia-Int. J. Tour. Hosp. Res.* **2019**, *30*, 246–257. [CrossRef]
- 94. Sigala, M. The Transformational Power of Wine Tourism Experiences: The Socio-Cultural Profile of Wine Tourism in South Australia. In *Social Sustainability in the Global Wine Industry: Concepts and Cases*; Springer: Berlin/Heidelberg, Germany, 2020; pp. 57–73.
- 95. Correia, R.; Brito, C. Wine tourism and regional development. In *Wine and Tourism—A Strategic Segment for Sustainable Economic Development*; Springer: Cham, Switzerland, 2016; pp. 27–39.
- 96. Dorofeeva, A.A. Directions for the Development of Wine Tasting Tourism in the South of Russia. In Proceedings of the IEEE International Conference on Quality Management, Transport and Information Security, Information Technologies (IT and QM and IS), St. Petersburg, Russia, 24–28 September 2018; pp. 839–841.
- 97. Contreras, D.D.; Ortiz, H.T. Wine Tourism and Wine Routes in Mexico. *State of Knowledge and Case Studies. Rivar-Rev. Iberoam. Vitic. Agroind. Rural.* **2019**, *6*, 27–44.
- 98. Merrett, D.T.; Whitwell, G. The Empire strikes back: Marketing Australian beer and wine in the United Kingdom. In *Adding Value: Brands and Marketing in Food and Drink*; Jones, G., Morgan, N., Eds.; Routledge: London, UK, 1994; pp. 162–188.
- 99. Natura. Ruta cultural-turistică "Voievodul Ștefan cel Mare și Sfânt" ar putea deveni un traseu international. Available online: www.natura.md/ruta-cultural-turistica-voievodul-stefan-cel-mare-si-sfant-ar-putea-deveni-un-traseu-international (accessed on 10 July 2022).
- 100. Kastenholz, E.; Cunha, D.; Eletxigerra, A.; Carvalho, M.; Silva, I. The Experience Economy in a Wine Destination—Analysing Visitor Reviews. *Sustainability* **2022**, *14*, 9308. [CrossRef]
- 101. Boatto, V.; Galletto, L.; Barisan, L.; Bianchin, F. The development of wine tourism in the Conegliano Valdobbiadene area. *Wine Econ. Policy* **2013**, *2*, 93–101. [CrossRef]
- 102. Musso, F.; Francioni, B. Agri-Food Clusters, Wine Tourism and Foreign Markets. The Role of Local Networks for SME's Internationalization. In Proceedings of the 22nd International Economic Conference of Sibiu (IECS), Sibiu, Romania, 15–16 May 2015; Volume 27, p. 334.
- 103. Torres, J.P.; Barrera, J.I.; Kunc, M.; Charters, S. The dynamics of wine tourism adoption in Chile. *J. Bus. Res.* **2021**, 127, 474–485. [CrossRef]
- 104. Soos, G.; David, L. Wine Marketing—Tools for Innovation, Creativity and Sustainability. In Proceedings of the International Conference on New Trends in Sustainable Business and Consumption (BASIQ), Bucharest, Romania, 18–19 June 2015; pp. 473–480.

Agriculture **2022**, 12, 1614 24 of 24

105. Martins, J.; Goncalves, R.; Branco, F.; Barbosa, L.; Melo, M.; Bessa, M. A multisensory virtual experience model for thematic tourism: A Port wine tourism application proposal. *J. Destin. Mark. Manag.* **2017**, *6*, 103–109. [CrossRef]

106. Giacosa, E.; Rossi, M.; Festa, G.; Ferraris, A. Wine and the "spirit" of the territory: The Langhe case as a successful wine tourism destination "system". *Tour. Anal.* **2019**, 24, 291–304. [CrossRef]